
# 2022/2023 Mid-Atlantic Commercial Vegetable Production Recommendations



# If you are having a medical emergency after using pesticides, call 911 immediately.

If you have any of the following symptoms during or shortly after using pesticides: headache, blurred vision, pinpoint pupils, weakness, nausea, cramps, diarrhea, and discomfort in the chest, call a physician and the National Poison Control Center hotline (1-800-222-1222).

#### Your call will be routed to your State Poison Control Center.

Anyone with a pesticide exposure poisoning emergency can call the toll-free telephone number for help. Personnel at the Center will give you first-aid information and direct you to local treatment centers if necessary.

For immediate medical attention call 911. Prompt action and treatment may save a life.



#### In Case of an Accident

- Remove the person from exposure.
- Get away from the treated or contaminated area immediately.
- Remove contaminated clothing.
- Wash with soap and clean water.
- Call a physician and the Poison Control Center (1-800-222-1222) or agency in your state.
- Have the pesticide label with you! Follow the First Aid Precautionary Statements.
- Be prepared to give the EPA registration number to the responding center/agency.

## **Preface**

### NOT TO BE USED BY HOME GARDENERS

This copy of the 2022/2023 Mid-Atlantic Commercial Vegetable Production Recommendations replaces all previous editions of the Commercial Vegetable Production Recommendations published individually for Delaware, Maryland, New Jersey, Pennsylvania, Virginia, and West Virginia. Information presented in this publication is based on research results from the University of Delaware, the University of Maryland, Rutgers - The State University of New Jersey, The Pennsylvania State University, Virginia Polytechnic Institute and State University, West Virginia University, and the U.S. Department of Agriculture, combined with industry and grower knowledge and experience.

This publication will be revised biennially. In January 2023, a Critical Update with important updates for this publication will be communicated through local Extension Agents and Vegetable Specialists. The editors welcome constructive criticism and suggestions from growers and industry personnel who may wish to help improve future editions of this publication.

These recommendations are intended for the commercial vegetable grower who has to make numerous managerial decisions. Although the proper choices of variety, pesticides, equipment, irrigation, fertilizer, and cultural practices are the individual vegetable grower's responsibility, it is intended that these recommendations will facilitate decision-making. Recommended planting dates will vary across the six-state region. Local weather conditions, grower experience, and variety may facilitate successful harvest on crops planted outside the planting dates listed in this guide. This can be evaluated in consultation with the local agents and state specialists. Government agencies and other organizations administrating crop insurance programs or other support programs should contact local Extension agents and/or vegetable specialists for guidance.

#### **Disclaimer**

- The label is a legally-binding contract between the user and the manufacturer.
- The user MUST follow all rates and restrictions as per label directions.
- The use of any pesticide inconsistent with the label directions is a violation of Federal law.

#### **Pesticide User Responsibility**

Always follow the label and use pesticides safely. For Special Local Needs Label 24(c) registrations or Section 18 exemptions, do not use the material without a copy of the special label or written instructions from your Extension Agent or another recognized authority. The user is always responsible for the proper use of pesticides, residues on crops, storage, and disposal, as well as for damage caused by drift.

State and federal pesticide regulations are constantly under revision. Be sure to determine if such changes apply to your situation. Using pesticides inconsistent with label directions is illegal.

#### **Days Between Last Application and Harvest**

The minimum number of days between the last application and harvest (**PHI**, Pre-Harvest Interval, in days) and reentry information (**REI**, Restricted Entry Interval, in hours) are listed in the herbicide, insecticide and fungicide recommendation tables in chapter F Commodity Recommendations. Always follow the label to avoid the occurrence of deleterious chemical residues on harvested crops.

#### **Trade or Brand Names**

The trade or brand names given herein are supplied with the understanding that no discrimination is intended, and no endorsement is implied. Furthermore, in some instances the same compound may be sold under different trade names, which may vary as to label clearances. For the convenience of our users, both product names and active ingredients are provided, and any product name omissions are unintended.

# **Coordinators and Editors**

# 2022/2023 Mid-Atlantic Commercial Vegetable Production Recommendations

#### **Coordinators**

C.A. Wyenandt, Ph.D. Extension Specialist in Vegetable Pathology (Rutgers University) M.M.I. van Vuuren Ph.D. (Rutgers University)

### Discipline Editors Entomology

David Owens, Ph.D. (University of Delaware)

#### Horticulture

Gordon C. Johnson, Ph.D. (University of Delaware)

#### **Pesticide Safety**

George C. Hamilton, Ph.D. (Rutgers University) Patricia D. Hastings (Rutgers University)

#### **Plant Pathology**

C.A. Wyenandt, Ph.D. (Rutgers University)

#### **Weed Science**

Mark J. VanGessel, Ph.D. (University of Delaware)

#### **Front Cover Illustration**

Kyla Chasalow

The U.S. Department of Agriculture (USDA) prohibits discrimination in all its programs and activities on the basis of race, color, national origin, age, disability, and where applicable, sex, marital status, familial status, parental status, religion, sexual orientation, genetic information, political beliefs, reprisal, or because all or a part of an individual's income is derived from any public assistance program. (Not all prohibited bases apply to all programs.) Persons with disabilities who require alternative means for communication of program information (Braille, large print, audiotape, etc.) should contact USDA's TARGET Center at (202) 720-2600 (voice and TDD). To file a complaint of discrimination, write to USDA, Director, Office of Civil Rights, 1400 Independence Avenue, S.W., Washington, D.C. 20250-9410 or call (800) 795-3272 (voice) or (202) 720-6382 (TDD). USDA is an equal opportunity provider and employer.

# **Contributors by State**

These recommendations were prepared and reviewed by the following individuals from respective institutions with the purpose of providing up to date information for commercial vegetable growers in the mid-Atlantic states of Delaware, Maryland, New Jersey, Pennsylvania, Virginia, and West Virginia.



#### **University of Delaware**

#### Horticulture

E. Ernest

G.C. Johnson

Irrigation

J. Adkins

**Weed Science** 

M.J. VanGessel

**Entomology** 

D. Owens

#### **Pathology**

J. Jones

A.M. Koehler



#### **Rutgers University**

#### Horticulture

M. Infante-Casella

W. Kline

P. Nitzsche

R.W. VanVranken

#### **Weed Science**

T. Besançon

#### **Entomology**

K. Holmstrom

J. Ingerson-Mahar

#### **Pathology**

C.A. Wyenandt

#### **Pesticide Safety**

G.C. Hamilton

P.D. Hastings



#### Virginia Tech

#### Horticulture

M.S. Reiter

J.B. Samtani

E. Torres Quezada

#### **Weed Science**

V. Singh

#### **Entomology**

H.B. Doughty

T.P. Kuhar

K.L. Sutton

J.M. Wilson

#### **Pathology**

D.B. Langston

S.L. Rideout

#### Wildlife

J.A. Parkhurst

**Food Science** 

L.K.Strawn



#### University of Maryland

Horticulture

B.R. Butler

**Weed Science** 

K. Vollmer

**Entomology** G.E. Brust

Pathology

M.J. Hu



#### **PennState**

Horticulture

K. Demchak

T.E. Elkner

E. Sánchez

#### Weed Science

D. Lingenfelter

J.M. Wallace

Entomology

S.J. Fleischer

Pathology

B.K. Gugino



#### **West Virginia University**

Horticulture

L.W. Jett

Weed Science

R.S. Chandran

**Entomology** 

C.R. Quesada

**Pathology** 

M.M. Rahman

#### **DELAWARE**

#### **University of Delaware**

University of Delaware Cooperative Extension: https://www.udel.edu/canr/cooperative-extension/

Mid-Atlantic Commercial Vegetable Production Recommendations: publication EB137

Vegetable Program Trial Reports, Publications, and Budgets:

https://www.udel.edu/academics/colleges/canr/cooperative-extension/sustainable-production/commercial-crops/vegetable-crops/

Weekly Crop Update Newsletter: https://sites.udel.edu/weeklycropupdate/

Delaware Insect Pest Management, Trial Reports, Insect Trapping Program:

https://www.udel.edu/academics/colleges/canr/cooperative-extension/sustainable-production/pest-management/UD Plant Diagnostic Clinic: https://www.udel.edu/academics/colleges/canr/cooperative-extension/sustainable-production/plant-diagnostic-clinic/

University of Delaware Weed Science:

https://www.udel.edu/academics/colleges/canr/cooperative-extension/sustainable-production/weed-science/

#### Statewide

Gordon Johnson, Fruit and Vegetable Crops Specialist, 302-856-7303, gcjohn@udel.edu Emmalea Ernest, Associate Scientist, Vegetables, 302-856-7303, emmalea@udel.edu Mark VanGessel, Extension Specialist, Weed Science, 302-856-7303, mjv@udel.edu Alyssa Koehler, Extension Specialist, Plant Pathology, 302-856-7303, akoehler@udel.edu David Owens, Entomology/IPM Specialist, 302-698-7125, owensd@udel.edu Jill Pollok Plant Diagnostician, 302-831-1390, jillp@udel.edu

#### **County Offices**

New Castle County: Carrie Murphy, 302-831-2506, cjmurphy@udel.edu New Castle County: Dan Severson, 302-831-2506, severson@udel.edu Kent County: Jake Jones, 302-730-4000, jgjones@udel.edu

Sussex County: Tracy Wootten, 302-856-7303, wootten@udel.edu Sussex County: Cory Whaley, 302-856-7303, whaley@udel.edu

#### **MARYLAND**

#### University of Maryland

Maryland Vegetables: https://extension.umd.edu/mdvegetables University of Maryland Extension: https://extension.umd.edu/

#### **University of Maryland Extension Vegetable Specialists**

Gerald E. Brust, IPM Vegetable Specialist, *jbrust@umd.edu*, Central Maryland REC-Upper Marlboro Kurt Vollmer, Weed Management Specialist, *kvollmer@umd.edu*, Wye Research and Education Center

Cerruti R. R. Hooks, IPM and Insect Ecology crrhooks@umd.edu, Dept of Entomology

Robert J. Rouse (Emeritus), Horticulture

Galen Dively (Emeritus), Entomology and IPM

#### University of Maryland College of Agriculture & Natural Resources

Bryan R Butler, Vegetables High Tunnels, Small Fruit, bbutlers@umd.edu Mengjun Hu, Small Fruit Disease Management, mjhu@umd.edu

#### University of Maryland Plant Diagnostic Lab

https://extension.umd.edu/plantdiagnosticlab Karen Rane, Director, Department of Entomology, 4112 Plant Sciences Building, College Park, MD 20742 301-405-1611. rane@umd.edu

#### **NEW JERSEY**

#### Rutgers, The State University of New Jersey

New Jersey Agricultural Experiment Station: https://njaes.rutgers.edu/ag/

Fact Sheets and Bulletins: https://njaes.rutgers.edu/pubs/

Plant & Pest Advisory: https://plant-pest-advisory.rutgers.edu

Mid-Atlantic Commercial Vegetable Production Recommendations: publication E001

https://njaes.rutgers.edu/pubs/publication.asp?pid=E001

Rutgers Pest Management Office: https://pestmanagement.rutgers.edu/

#### **Rutgers NJAES Extension Specialists and IPM Program Personnel**

For a complete listing see: https://njaes.rutgers.edu/extension-specialists/service.php

Albert Ayeni (Vegetables), Thierry Besançon (Weed Science), A.J. Both (Controlled Environmental Engineering), George Hamilton (Pest Management), Pat Hastings (Pesticide Safety Education Program Coordinator), Joseph Heckman (Soil Fertility), Kris Holmstrom (Vegetable IPM Research Project Coordinator), Joseph Ingerson-Mahar (Vegetable IPM Sr. Program Coordinator), Jim Simon (Plant Biology), C.A. Wyenandt (Vegetable Pathology)

# Rutgers Cooperative Extension County Agricultural Agents/Program Associates with Vegetable Responsibilities

For a complete listing of county offices and agents see: https://njaes.rutgers.edu/county/

Atlantic County, Richard Van Vranken, 609-625-0056, vanvranken@njaes.rutgers.edu

Burlington County, Kate Brown, 609-265-5050, kbrown@njaes.rutgers.edu

Cape May County, Jennifer Sawyer, 609-465-5115, sawyer@njaes.rutgers.edu

Cumberland County, Wesley Kline, 856-451-2800, wkline@njaes.rutgers.edu

Gloucester County, Michelle Infante-Casella, 856-224-8040, minfante@njaes.rutgers.edu

Mercer County, Meredith Melendez, 609-989-6830, melendez@njaes.rutgers.edu

Middlesex County, Bill Hlubik, 732-398-5262, hlubik@njaes.rutgers.edu

Morris County, Peter Nitzsche, 973-285-8304, nitzsche@njaes.rutgers.edu

#### **Rutgers Vegetable Working Group Directory**

For complete listing and contact information see:

https://nj-vegetable-crops-online-resources.rutgers.edu/ and go to "members" section.

#### Rutgers NJAES Plant Diagnostic Lab and Nematode Detection Service

https://njaes.rutgers.edu/plantdiagnosticlab/; clinic@njaes.rutgers.edu

20 Indyk-Engel Way, North Brunswick, NJ 08902, phone: 732-932-9140, fax: 732-932-1270

**Rutgers Soil Testing Lab** https://njaes.rutgers.edu/soiltestinglab/

57 US Highway 1, New Brunswick, NJ 08901, phone: 848-932-9295, soiltest@njaes.rutgers.edu

#### **Rutgers NJAES Pesticide Safety Education Program**

https://pestmanagement.rutgers.edu/PAT (pesticide manuals, record forms, regulations, and safety) https://pestmanagement.rutgers.edu/worker-protection (WPS training videos and regulations), phone 848-932-9802

#### Rutgers NJAES OCPE Pesticide Applicator Certification Exam Registration (PACER)

https://pacer.rutgers.edu/index.php, phone: 848-932-9271 Option 7; email: pacer@njaes.rutgers.edu

#### PENNSYLVANIA

#### The Pennsylvania State University

Penn State Extension, including publications, fact sheets, and more: <a href="http://extension.psu.edu">http://extension.psu.edu</a>
Mid-Atlantic Commercial Vegetable Production Recommendations: publication AGRS-028
Penn State Vegetable Production: <a href="https://extension.psu.edu/forage-and-food-crops/vegetables">https://extension.psu.edu/forage-and-food-crops/vegetables</a> (click on the "News" button to see recent articles related to vegetable and small fruit production)

#### **Penn State Vegetable Team Directory**

For complete listing and contact information see:

https://extension.psu.edu/forage-and-food-crops/vegetables/vegetables-experts

**Plant Disease Clinic**: http://plantpath.psu.edu/facilities/plant-disease-clinic 220 Buckhout Laboratory, University Park, PA 16802, 814-865-2204

#### **Insect Identification Laboratory**:

https://ento.psu.edu/about/contact/instructions-for-insect-identification-requests 501 Agricultural Sciences and Industries Building, University Park, PA 16802, 814-865-1895

**Agricultural Analytical Services Laboratory**: https://agsci.psu.edu/aasl 111 Ag Analytical Services Lab, University Park, PA 1682, 814-863-4540, aaslab@psu.edu

#### **VIRGINIA**

#### Virginia Tech & Virginia State University

Virginia Cooperative Extension (VCE): https://ext.vt.edu/

VCE Publications and Educational Resources

Mid-Atlantic Commercial Vegetable Production Recommendations: publication 456-420

https://resources.ext.vt.edu/, and https://ext.vt.edu/agriculture.html

Virginia Tech Pesticide Programs (VTPP): https://vtpp.ento.vt.edu/

#### **Virginia Extension Specialists**

Thomas P. Kuhar, Professor, Entomology, 540-231-6129, tkuhar@vt.edu

David B. Langston, Jr., Professor, Plant Pathology, 757-657-6450, dblangston@vt.edu

Lorena Lopez, Postdoctoral Associate, Entomology, 954-529-9042, lorelopezq257@vt.edu

James A. Parkhurst, Associate Professor, Wildlife, 540-231-9283, jbparkhur@vt.edu

Mark S. Reiter, Professor, Nutrient Management, 757-807-6576, mreiter@vt.edu

Steve L. Rideout, Professor, Plant Pathology, 540-231-3197, srideout@vt.edu

Jayesh Samtani, Assistant Professor, Small Fruit, 757-363-3901, jsamtani@vt.edu

Vijay Singh, Assistant Professor, Weed Science and Precision Agriculture, 757-807-6579, vijaysingh@vt.edu

Laura K. Strawn, Associate Professor, Food Science, 540-315-4925, lstrawn@vt.edu

Emmanuel Torres Quezada, Assistant Professor, Horticulture, 352-682-0708, etorres@vt.edu

James Wilson, Apiculturist, 540-231-2168, keepbees@vt.edu

#### **Plant Disease Clinic**

106 Price Hall, 170 Drillfield Drive, Virginia Tech Blacksburg, VA 24061-0331

Phone: 540-231-6758, Fax: 540-231-7477, clinic@vt.edu https://spes.vt.edu/affiliated/plant-disease-clinic.html

Or contact the local VCE office

#### **Insect Identification Lab**

205A Price Hall, 170 Drillfeld Drive, Virginia Tech Blacksburg, VA 24061-0319

Phone: 540-231-4899, *idlab@vt.edu* https://www.ento.vt.edu/idlab.html
Or contact the local VCE office

#### WEST VIRGINIA

#### West Virginia University Extension Service:

https://extension.wvu.edu/agriculture/horticulture

#### West Virginia University Extension Specialists

Lewis W. Jett, Ph.D., Extension Horticulture Specialist, 304-293-2634, *Lewis.Jett@mail.wvu.edu* Rakesh S. Chandran, Ph.D., Extension Weed Specialist and IPM Coordinator, 304-293-2603, *RSChandran@mail.wvu.edu* 

Mahfuz M. Rahman, Ph.D., Extension Plant Pathology Specialist, 304-293-8838, MM.Rahman@mail.wvu.edu Carlos R. Quesada, Ph.D., Extension Entomology Specialist, 304-293-8835, carlos.quesada@mail.wvu.edu

#### **Plant Diagnostic Clinic**

https://extension.wvu.edu/lawn-gardening-pests/plant-disease/plant-diagnostic-clinic G102 South Ag. Sciences Building, PO Box 6108, Morgantown, WV 26506-6108 Phone: 304-293-8838/288-9541, mm.rahman@mail.wvu.edu

#### **Soil Testing Lab**

https://soiltesting.wvu.edu

1309-B Agricultural Sciences Bldg., P.O. Box 6108, Morgantown, WV 26506-6108,

Phone: 304-293-6023, infoplantsoil@mail.wvu.edu

# **Table of Contents**

| Preface                     | i    |
|-----------------------------|------|
| Coordinators and Editors    | ii   |
| Contributors by State       | iii  |
| State Extension Information | iv   |
| Table of Contents           | viii |
| Figures                     | X    |
| Tables                      | xi   |
| Abbreviations and Acronyms  | xii  |

| Chapter                    | Section                  | Title  | Page |
|----------------------------|--------------------------|--|------|
| A                          | 1                        | Varieties  | 1    |
| General Production         | 2                        | Seed Storage and Handling                                  | 2    |
| Recommendations 3          |                          | Specialty Vegetables                                       | 2    |
| Recommendations            | 4                        | Organic Production   | 7    |
|                            | 5                        | Transplant Production                                      | 8    |
|                            | 6                        | Conservation Tillage Crop Production (No-Till, Strip-Till) | 12   |
|                            | 7                        | Mulches and Row Covers                                     | 13   |
|                            | 8 Staking and Trellising |  | 16   |
|                            | 9                        | High Tunnels   | 16   |
|                            | 10                       | Greenhouse Production                                      | 18   |
|                            | 11                       | Wildlife Damage Prevention                                 | 19   |
|                            | 12                       | Pollination  | 27   |
|                            | 13                       | Food Safety Concerns                                       | 33   |
| В                          | 1                        | Soils  | 36   |
| Soil and Nutrient          | 2                        | Liming Soils   | 36   |
| Management                 | 3                        | Plant Nutrients  | 40   |
| - Wallage Inchie           | 4                        | Nutrient Management  | 44   |
|                            | 5                        | Soil Improvement and Organic Nutrient Sources              | 50   |
| $\mathbf{C}$               | 1                        | Basic Principles   | 55   |
| Irrigation Management  2 3 |                          | Drip (Trickle) Irrigation                                  | 57   |
|                            |                          | Fertigation  | 62   |
| Management                 | 4                        | Subsurface Drip Irrigation Systems                         | 63   |
|                            | 5                        | Chemigation  | 63   |
| D                          | 1                        | General Information  | 65   |
| Pesticide Safety           | 1.1                      | Pesticide Registration                                     | 65   |
| 1 esticide safety          | 1.2                      | Pesticides and Food Safety                                 | 65   |
|                            | 2                        | Certification of Pesticide Applicators                     | 66   |
|                            | 3                        | The Pesticide Label  | 67   |
|                            | 3.1                      | Labels and Labeling  | 67   |
|                            | 3.2                      | Label Statements   | 67   |
|                            | 3.2.1                    | Restricted Use Classification Statement                    | 68   |
|                            | 3.2.2                    | Signal Words   | 68   |
|                            | 3.2.3                    | First Aid Statements                                       | 70   |
|                            | 3.2.4                    | Other Label Statements                                     | 71   |

Table of Contents - continued next page

Table of Contents - continued

| Chapter                | Section | Title  | Page |
|------------------------|---------|--|------|
| D                      | 3.3     | Significant Labeling Changes                               | 72   |
| Pesticide Safety 3.3.1 |         | Soil Fumigants   | 72   |
| (continued)            | 3.3.2   | Paraquat Dichloride (Paraquat)                             | 72   |
| (commuca)              | 3.3.3   | Chlorpyrifos   | 73   |
|                        | 4       | Handling Pesticides  | 74   |
|                        | 4.1     | Prior to Pesticide Application                             | 74   |
|                        | 4.2     | Pesticide Application and Record Keeping                   | 75   |
|                        | 4.3     | Pesticide Transport  | 77   |
|                        | 4.4     | Pesticide Storage  | 77   |
|                        | 4.5     | Disposal of Pesticides                                     | 79   |
|                        | 4.6     | Disposal of Pesticide Containers                           | 80   |
|                        | 5       | Reducing Risks to Handlers and Workers                     | 80   |
|                        | 5.1     | EPA's Worker Protection Standard                           | 80   |
|                        | 5.2     | Personal Protective Equipment (PPE) for Pesticides         | 84   |
|                        | 5.3     | Respiratory Protection for Pesticide Handlers              | 86   |
|                        | 6       | Protection of the Environment                              | 88   |
|                        | 6.1     | Protection of Pollinators                                  | 88   |
|                        | 6.2     | Protection of Groundwater                                  | 90   |
|                        | 6.3     | Pesticide Spills   | 92   |
| E                      | 1       | How to Improve Pest Management                             | 93   |
| Pest Management        | 1.1     | Recommendations for More Effective Pest Control            | 93   |
| 1 est Management       | 1.2     | Calibrating Field Sprayers                                 | 97   |
|                        | 1.3     | Calibrating Granular Applicators                           | 98   |
|                        | 1.4     | Pesticide Drift and Misapplication                         | 99   |
|                        | 1.5     | Soil Fumigation  | 100  |
|                        | 1.6     | Nematode Control   | 100  |
|                        | 2       | Weed Control   | 104  |
|                        | 2.1     | Postharvest Perennial Weed Control                         | 104  |
|                        | 2.2     | Herbicide Mode of Action:                                  | 104  |
|                        |         | Reducing the Risk of Herbicide Resistance Development      |      |
|                        | 2.3     | Herbicide Effectiveness on Common Weeds in Vegetables      | 107  |
|                        | 2.4     | Crop Rotation Planting Restrictions                        | 110  |
|                        | 2.5     | Prepackaged Herbicide Mixtures                             | 119  |
|                        | 3       | Insect Control   | 121  |
|                        | 3.1     | Soil Pests - Detection and Control                         | 121  |
|                        | 3.2     | Insecticide Mode of Action:                                | 123  |
|                        |         | Reducing the Risk of Insecticide Resistance Development    |      |
|                        | 3.3     | Insect Pest and Mite Control for Greenhouse Production     | 123  |
|                        | 3.4     | Insect Pest and Mite Control for Chemigation               | 127  |
|                        | 4       | Disease Control  | 128  |
|                        | 4.1     | Fungicide Mode of Action:                                  | 128  |
|                        |         | Reducing the Risk of Fungicide Resistance Development      |      |
|                        | 4.2     | How Biofungicides Work                                     | 128  |
|                        | 4.3     | Disease Control in Seeds, Plant Growing Mix and Plant Beds | 129  |
|                        | 4.4     | Fungicides Registered for Vegetables                       | 130  |
|                        | 4.5     | Disease Control for Greenhouse Production                  | 137  |

Table of Contents - continued next page

| Chapter                 | Section | Title                                | Page |
|-------------------------|---------|--------------------------------------|------|
| $\overline{\mathbf{F}}$ |         | Pesticide Use Disclaimer             | 142  |
| Commodity               |         | Asparagus                            | 143  |
| Recommendations -       |         | Beans (Snap and Lima)                | 152  |
| Recommendations         |         | Beets (Garden)                       | 166  |
|                         |         | Carrots                              | 171  |
|                         |         | Celery                               | 177  |
|                         |         | Cole Crops                           | 184  |
|                         |         | Cucumbers                            | 201  |
|                         |         | Edamame                              | 215  |
|                         |         | Eggplant                             | 222  |
|                         |         | Garlic                               | 231  |
|                         |         | Greens (Mustard, Turnip)             | 237  |
|                         |         | Horseradish                          | 243  |
|                         |         | Leeks                                | 248  |
|                         |         | Lettuce, Endive and Escarole         | 253  |
|                         |         | Muskmelons and Mixed Melons          | 261  |
|                         |         | Okra                                 | 275  |
|                         |         | Onions                               | 281  |
|                         |         | Parsley                              | 290  |
|                         |         | Parsnips                             | 295  |
|                         |         | Peas (Succulent)                     | 298  |
|                         |         | Peppers                              | 305  |
|                         |         | Potatoes                             | 320  |
|                         |         | Pumpkins and Winter Squash           | 333  |
|                         |         | Radishes, Rutabagas and Turnips      | 347  |
|                         |         | Spinach                              | 353  |
|                         |         | Strawberries                         | 359  |
|                         |         | Summer Squash                        | 377  |
|                         |         | Sweet Corn                           | 389  |
|                         |         | Sweet Potatoes                       | 404  |
|                         |         | Tomatoes                             | 410  |
|                         |         | Watermelons                          | 430  |
| G                       | 1       | Vegetable Seed Sizes                 | 448  |
| _                       | 2       | Plant Spacing and Populations        | 448  |
| Resources               | 3       | Frequently Used Weights and Measures | 449  |
|                         | 4       | Making a Plant-Growing Mix           | 449  |

# **Figures**

| Figure | Title   | Page |
|--------|---|------|
| A-1    | The Environmental Protection Agency Bee Advisory Box                                | 32   |
| B-1    | Nutrient Application Rates Vary in Relation to Soil Test Category                   | 41   |
| B-2    | Petiole Delineation for Several Plant Species                                       | 48   |
| B-3    | Changes in Soil Test Levels over Time under Different Nutrient Management Scenarios | 50   |
| E-1    | Droplet Size and Surface Coverage, and Trade-off Between Spray Coverage and Drift   | 95   |
|        | Reduction   |      |

# **Tables**

| Table  | Title  | Page |
|--------|--|------|
| A-1    | Common Ethnic Vegetable Crops for Mid-Atlantic Growers   | 4    |
| A-2    | Baby and Miniature Vegetable Varieties and Harvest Stage   | 4    |
| A-3    | Potherbs and Salad Greens  | 6    |
| A-4    | Temperature and Planting Recommendations for Transplant Production                                 | 9    |
| A-5    | Planting and Harvesting Schedule for Freestanding High Tunnel Vegetable Crop Production            | 18   |
| A-6    | State Apiarist Contact Information   | 28   |
| B-1    | Target Soil pH Values for Vegetable Crops  | 37   |
| B-2    | Pounds of Calcium Carbonate Equivalent (CCE) Recommended per Acre                                  | 39   |
| B-3    | Conversion of Recommended Calcium Carbonate Equivalent to Recommended Limestone                    | 40   |
| B-4a,b | Soil Test Categories for Nutrients Extracted by Mehlich 3 and 1                                    | 42   |
| B-5    | Composition of Principal Macronutrient Fertilizer Materials  | 45   |
| B-6    | Chemical Sources of Secondary and Micronutrients   | 46   |
| B-7    | Boron Recommendations Based on Soil Tests for Vegetable Crops                                      | 47   |
| B-8    | Recommendations for Correction of Vegetable Crop Nutrient Deficiencies                             | 49   |
| B-9    | Sufficiency Ranges for Fresh Petiole Sap Concentrations in Vegetable Crops                         | 49   |
| B-10   | Plant Nutrient Value Credits to Be Allowed for Manure Applications and Crop Residues               | 53   |
| B-11   | Status for Organic Production, Mineral Nutrient Value, and Relative Availability of                | 54   |
|        | Various Materials  |      |
| C-1    | Most Critical Periods of Water Needs by Crops  | 55   |
| C-2    | Available Water Holding Capacity Based on Soil Texture   | 56   |
| C-3    | Soil Infiltration Rates Based on Soil Texture  | 56   |
| C-4    | Irrigation Applied per Hour per Cropped Acre (Inches)  | 58   |
| C-5    | Maximum Number of Hours per Application for Drip Irrigated Vegetables                              | 58   |
| C-6    | Irrigation Guidelines for Tensiometers   | 59   |
| C-7    | Equivalent Injection Proportions   | 62   |
| D-1    | EPA Signal Words According to Toxicity Categories (I, II, III, IV) of Pesticide Products           | 69   |
| D-2    | K <sub>d</sub> , K <sub>oc</sub> , Water Solubility and Persistence Values for Selected Pesticides | 91   |
| E-1    | Ground Speed Conversion  | 97   |
| E-2    | Important Herbicide Groups for Commercial Vegetables   | 105  |
| E-3    | Herbicide Effectiveness on Common Weeds in Vegetables  | 107  |
| E-4    | Crop Rotation Planting Restrictions:   | 110  |
|        | Months After Herbicide Application Until Planting New Crop   |      |
| E-5    | Prepackaged Herbicide Mixtures and the Components of the Mixtures Available for                    | 119  |
|        | Various Vegetable Crops  |      |
| E-6    | Insecticides and Miticides Labeled for Use on Greenhouse Vegetables                                | 124  |
| E-7    | Insecticides with Labels for Chemigation   | 127  |
| E-8    | FRAC Codes and Corresponding Chemical Groups for Commonly Used Fungicides                          | 128  |
| E-9    | Effective Seed Treatment Temperature Protocols (2 <sup>nd</sup> Bath) for Pathogen Eradication     | 130  |
| E-10   | Commonly Used Fungicides Registered for Vegetables   | 131  |
| E-11   | Selected Fungicides Labeled for Greenhouse Use   | 137  |
| G-1    | Vegetable Seed Sizes   | 448  |
| G-2    | Plant Spacing and Populations  | 448  |
| G-3    | Frequently Used Weights and Measures   | 449  |
| G-4    | Simple Plant-Growing Mix   | 450  |
| G-5    | Preferred Plant-Growing Mix  | 450  |

# **Abbreviations and Acronyms**

| Units o  | Units of Measurement Product Formulations (continued) |          |   |  |  |
|----------|---|----------|---|--|--|
| /A       | per acre  | L        | liquid                                  |  |  |
| bu       | bushel(s)   | LC       | liquid concentrate                      |  |  |
| °C       | degrees Celsius                                       | LF       | liquid flowable                         |  |  |
| сс       | cubic centimeter(s)                                   | LFR      | liquid fertilizer ready                 |  |  |
| cu ft    | cubic foot (feet)                                     | LV       | low volatile                            |  |  |
| cu yd    | cubic yard(s)   | ME       | micro-encapsulated                      |  |  |
| cwt      | hundredweight   | OF       | oil formulation                         |  |  |
|          |   | SC       |   |  |  |
| d<br>°F  | day(s)  | SE<br>SE | spray concentrate, soluble concentrate  |  |  |
| г<br>ft  | degrees Fahrenheit                                    | SE<br>SG | suspoemulsion                           |  |  |
|          | foot (feet)   |          | soluble granules                        |  |  |
| fl oz    | fluid ounce(s)  | SL       | soluble liquid                          |  |  |
| g        | gram(s)   | SP       | soluble powder                          |  |  |
| gal      | gallon(s)   | W        | wettable                                |  |  |
| gpm      | gallons per minute                                    | WBE      | water-based emulsion                    |  |  |
| h        | hour(s)   | WDG      | water-dispersible granules              |  |  |
| in       | inch(es)  | WDL      | water-dispersible liquid                |  |  |
| lb       | pound(s)  | WP       | wettable powder                         |  |  |
| min      | minute(s)   | WS       | water soluble                           |  |  |
| mph      | miles per hour  | WSB      | water-soluble bag                       |  |  |
| OZ       | ounce(s)  | WSP      | water-soluble packet                    |  |  |
| ppm      | parts per million                                     | ZC       | CS and SC mixture                       |  |  |
| psi      | pounds per square inch                                |          |   |  |  |
| pt       | pint(s)   | Other    |   |  |  |
| qt       | quart(s)  | ae       | acid equivalent                         |  |  |
| sq ft    | square foot (feet)                                    | ai       | active ingredient                       |  |  |
| tbs      | tablespoon(s)   | AMS      | ammonium sulfate                        |  |  |
| tsp      | teaspoon(s)   | AP       | at planting                             |  |  |
| wk       | week(s)   | COC      | crop oil concentrate                    |  |  |
| yr       | year(s)   | FRAC     | Fungicide Resistance Action Committee   |  |  |
| •        | •   | HRAC     | Herbicide Resistance Action Committee   |  |  |
| Produc   | t Formulations  | IRAC     | Insecticide Resistance Action Committee |  |  |
| A        | acid  | K        | potassium                               |  |  |
| CS       | capsulated suspension                                 | $K_2O$   | available potash                        |  |  |
| D        | dust  | MoA      | mode of action                          |  |  |
| DF       | dry flowable  | MSO      | methylated seed oil                     |  |  |
| DP       | dry prill   | N        | nitrogen                                |  |  |
| DS       | dry salt  | NIS      | non-ionic surfactant                    |  |  |
| E<br>E   | emulsion  | OLF      | other labeled formulations              |  |  |
| EC EC    | emulsifiable concentrate                              | OLF      |   |  |  |
| EC<br>ES |   |          | Organic Materials Research Institute    |  |  |
|          | emulsifiable suspension                               | P<br>P O | phosphorus                              |  |  |
| EW       | emulsion in water                                     | $P_2O_5$ | available phosphoric acid               |  |  |
| F        | flowable  | PHI      | Pre-Harvest Interval (in days)          |  |  |

REI

TR

WSSA

Restricted Entry Interval (in hours)

Weed Science Society of America

Toxicity Rating

FC

FL

FM

G

flowable concentrate

granule

flowable micro-encapsulated

# A. General Production Recommendations

#### 1. Varieties

New varieties are constantly being developed throughout the world and it is impossible to list and describe all; only those that are available and adapted to the mid-Atlantic region are listed in this publication (see crop sections in chapter F). While all efforts are made to have comprehensive lists, not all varieties may be listed. New varieties or varieties with a limited release will have the designation "trial"; they should be evaluated in smaller plantings first. The ultimate value of a variety for a particular purpose is determined by the grower: performance under his or her management adaptation to specific environmental conditions, as well as having desired horticultural characteristics.

#### **Some Variety Selection Criteria:**

<u>Yield</u>: The variety should have the potential to produce crops at the same or better yield and quality to those already grown. Harvested yield may be much less than potential yield depending on markets and quality factors.

<u>Days to Harvest</u>: Choose varieties that meet market requirements based on days to harvest. Earliness is a major selection factor for first spring plantings and days to harvest is a critical selection factor for late summer and fall maturing crops, especially in shorter season areas of the region. Days to harvest in seed guides are based on the most common planting date and may be considerably longer in cooler periods or shorter in warmer periods. A more accurate guide to maturity will be Growing Degree Days (GDD), which are calculated for a specific crop using daily highs and lows and a base temperature. GDD information for different vegetable crops such as peas and sweet corn are available from seed suppliers and breeders.

<u>Disease and Insect Resistance</u>, <u>Herbicide Resistance</u>: The most economical and effective means of pest management is through the use of varieties that are resistant or tolerant to diseases caused by fungi, bacteria, viruses, or nematodes. When all other factors are equal, select a variety with needed disease resistance or tolerance. In some vegetables, such as sweet corn, insect resistant varieties are also available and should be considered where they fit your requirements. Herbicide resistant varieties of sweet corn are also available to allow for the use of post emergence non-selective herbicides for weed control. The continuous or intense production of herbicide or pest-resistant varieties can potentially lead to herbicide-tolerant weeds and new, more virulent pest strains. Adherence to vender or Extension recommendations and a long-term crop rotation plan should minimize this risk.

<u>Resistance to Adverse Environmental Conditions</u>: Choose varieties that are resistant to environmental conditions that are likely to be encountered. This includes heat or cold tolerance (disorders such as tuber heat necrosis or frost tolerance); drought tolerance; resistance to wet weather (disorders such as cracking and edema); and resistance to nutrient disorders such as blossom end rot, leaf tip burn and hollow stem.

<u>Horticultural Quality</u>: Choose varieties that meet market quality requirements. Quality attributes such as taste, texture, size, shape, color, uniformity, and defects will often dictate variety selection. Grades, percentage by grade, or pack-outs are key quality attributes for some markets. Variety test data such as soluble solids (sugars or sweetness), acidity, pungency, fiber content and consumer taste panel information can assist in variety selection where available. Processing performance is of major concern for frozen, canned or pickled vegetables. Other considerations include the ability to handle mechanical harvest or the ability to be packed and shipped distances with minimum damage in contrast to vegetables that are adapted only to hand harvest and local sales or short distance shipping. Other quality characteristics to consider include holding or storage ability, ripening characteristics, nutritional content, and culinary qualities.

<u>Plant Characteristics</u>: Plant characteristics that may be considered in variety selection include plant form such as bush, upright, or vining; plant height; plant size; location of harvested part on the plant (such as top set in beans); and ease of harvest.

<u>Adaptability</u>: Successful varieties must perform well under the range of environmental conditions and production practices commonly encountered on individual farms. Seasonal adaptation is another selection consideration. Note that varieties listed under the "Recommended Varieties" section for individual crops in chapter F may not be adapted to all areas of the Region (*e.g.*, mountain vs coastal growing areas).

#### A. General Production Recommendations

Market Acceptability: The harvested plant product must have characteristics desired by both you and your buyers. Consider the requirements or desires of consumers, packers, shippers, wholesalers, retailers, or processors. Included among these qualities are flavor, pack out, size, shape, color, culinary qualities, nutritional quality, or processing quality. Specialty markets such as ethnic markets, restaurants, or gourmet sales will have very specific variety requirements. Many vegetable seed companies offer varieties that are transgenic or "GMO" (genetically modified organism). GMO varieties feature a small amount of DNA from a source outside of the crop species gene pool: another plant species, bacterium, virus, or even animal. This foreign DNA is either the direct source of a new trait such as herbicide, or disease or insect resistance or is needed to assist the gene insertion process. GMO products in the food chain are of concern to some consumers and buyers. Be aware of potential adverse public sentiment before growing and marketing GMO varieties of vegetable crops.

Variety selection is a very dynamic process. Some varieties retain favor for many years, whereas others might be used only a few seasons. Companies frequently replace varieties with newer ones. In the mid-Atlantic, variety selection often requires special regional consideration due to the wide range of climatic variations. There are many sources of information for growers to aid in choosing a variety. University trials offer unbiased comparisons of varieties from multiple sources. Commercial trials from seed distributors also offer multiple source comparisons. Seed company test results offer information about that company's varieties. Check results from replicated trials and multiple sites, if available. Trials conducted in similar soils and environments and local trials are the most reliable indicators of what will have the potential to perform well on your farm. Visits to local trials can provide good visual information for making decisions. Where quality is a prime concern, look for trials with quality data. Small trial plantings for 2 to 3 years on a grower's farm are suggested for any variety or strain not previously grown. For a true comparison, always include a standard variety, one with proven consistent performance in the same field or planting.

#### **Plant Resistance or Tolerance Listed in Tables**

If a specific disease (or insect) is a serious threat to a vegetable crop, genetic resistance is an effective and often low-cost strategy of disease avoidance. Pathogens are highly changeable, and a resistant variety that performs well in one year may not necessarily continue to do so. There are cases where purported resistance to pathogens breaks down. This may be due to genetic shifts in the pathogen, the development of different strains and races of disease-causing organisms or environmental conditions that favor the organism or reduce natural plant resistance. In the chapter F variety tables, disease and insect resistances and tolerances are listed in the tables and footnotes. The disease, insect or insect reactions listed in this book are from source seed companies or from university trials as noted and are not necessarily verified by Cooperative Extension.

### 2. Seed Storage and Handling

Both high temperature and high relative humidity will reduce seed germination and vigor over time. Do not store seeds in areas that have a combined temperature and humidity value greater than 110, for example 50°F + 60% relative humidity. Ideal storage conditions for most seeds are at a temperature of 35°F (2°C) and less than 40% relative humidity. In addition, primed seeds pretreated with salt or another osmoticum do not usually store well after shipment to the buyer. Seed coating/pelleting may or may not reduce germination rate. When storing coated/pelleted seed, perform a germination test to assess viability before using in subsequent seasons.

Corn, pea, and bean seeds are especially susceptible to mechanical damage due to rough handling. Seed containers of these crops should not be subjected to rough handling since the seed coats and embryos can be damaged, resulting in nonviable seeds. If you plan to treat seeds of these crops with a fungicide, inoculum, or other chemical application, apply the materials gently to avoid seed damage.

### 3. Specialty Vegetables

#### **Niche Marketing**

The term 'specialty vegetables' refers to a broad range of crops that are sold in niche markets. They are sometimes called 'exotic' as they represent a class of vegetables unlike standard tomatoes, peppers, beans, peas, sweet corn, etc.; 'alternative' because they represent new enterprises that traditional vegetable growers might try; or 'designer veggies' that allow the consumer to be creative with their presentation. Recently, the term 'ultra-niche crops' was

created to describe very high value specialty crops that provide opportunities to help beginner/small farmers get established. Most fresh-market specialty vegetables and herbs fit this description.

Specialty vegetables can be described as **new or unusual manner in which they are grown** (aeroponic, hydroponic); by the **color, shape or flavor** of the varieties grown (red and oakleaf lettuces, pear tomatoes, heirloom varieties, or unusual greens like radicchio); by their **size** (baby, miniature, micro); or by their **diverse origins and demand** (Asian crucifers and cucurbits, Hispanic peppers, African greens and eggplants).

#### **Specialty Vegetable Markets**

Developing a marketing plan for specialty vegetables is essential. Important points to consider include:

- Before planting, know where you will be selling your crop.
- Understand all the quality, grading and packaging requirements, and costs for various market outlets (similar ethnic groups may want different varieties/types of the same crop, use the same/similar names for different types of crops, or different names for the same crop).
- Determine consumers will want it when you can produce it.
- Assess the costs of production, especially the time and labor required. Conduct on-farm trials to help determine varieties and production systems. Small plantings can help work out problems that can be resolved easily. Accurate records of small plantings can be used to estimate costs and returns for full-scale plantings.
- Increase production as demand grows, but be aware of competitors entering the market (prospective buyers, state and federal crop reporting agencies, and local Extension workers can be good sources of information);
- Project the impact that various levels of competitive supply will have on price to determine if returns will pay for any required capital costs over a specified time period.
- Understand that a specialty crop enterprise may not be limited to a single vegetable but may include a group of
  complimentary crops that fill a market niche. Several different crops may be a required to gain a foothold in the
  market.

A successful specialty produce business requires knowledge and experience. It is advisable to start small and build the business gradually. Understanding marketing for specialty crops is the first step toward making profitable production decisions. The following sections describe production practices for specialty vegetables grouped by the general market outlets for the specific crops directing the producer's attention to that critical part of the decision process.

#### **Organic and Hydroponic Production**

Organic and hydroponic production which, in and of themselves, create niche-market specialty crops are not the focus of this guide, but most, if not all of the crops described, can be grown using 'organic' practices, *i.e.*, those approved under the USDA National Organic Program. Where appropriate, organic practices and pest control options are provided under each crop throughout this guide (see also section A 4. Organic Production). Using 'hydroponic' techniques to grow crops in a nutrient solution, usually within a controlled environment such as a greenhouse, is also suitable for many vegetable crops where there is sufficient market demand to justify the capital investment. Both production systems require selling to specific niche markets where demand provides the greatest return. 'Hydroponic' specialties should be marketed on their own unique qualities. If producing crops organically check with the certifying organization for requirements.

#### **Ethnic Vegetables**

New immigrant populations throughout the Mid-Atlantic and Northeast have created opportunities for specialty produce farmers to cater to these ethnically diverse consumers. Major retailers are responding to these population shifts creating sales opportunities for both retail and wholesale growers.

It is critical to understand the ethnic community for which you will be growing in order to make the correct crop and variety selections, harvest at the correct stage, and package in appropriate containers. The worldcrops.org website is designed to help growers exploring ethnic crop markets understand the nuances of marketing to such diverse groups (Table A-1). For example, Hispanic cultures consume many types of peppers/chiles, but assuming every ethnic group wants one type of pepper would be a mistake.

Similarly, eggplant is very popular among Asian Indian people, but they prefer a small, egg size, pink 'brinjal' eggplant, while Chinese consumers look for long, slender fruit, and people in various African countries consume a white or pale green, medium size eggplant (a little smaller than the traditional Italian eggplant) that most call 'Bitter Ball'. West Africans also use a pea-sized, red eggplant for medicinal purposes, known as the 'Ghanan pea' in most countries. That unusual eggplant is called 'Kiteley' in Liberia, while 'Kitley' describes 'Bitter Ball' in Ghana.

Table A-1. Common Ethnic Vegetable Crops for Mid-Atlantic Growers

(see https://worldcrops.org/ for more information)

| Vegetable Types | <b>Ethnic Community</b> | Ethnic Crop Name                            |
|-----------------|-------------------------|---|
| Solanaceous     | Brazil                  | Gilo  |
| Eggplant        | West Africa             | Bitter Ball, Kiteley, Ghanan Pea            |
|                 | India                   | Brinjal                                     |
|                 | France                  | Aubergine                                   |
| Pepper          | Mexico                  | Habanero                                    |
|                 | Dominican Republic      | Aji Dulce                                   |
| Husk Tomato     | Mexico                  | Tomatillo                                   |
| Cruciferous     | China, Southeast Asia   | Napa/Chinese Cabbages, Pak Choys, Mustards, |
|                 |                         | Flowering Broccoli                          |
| Other Greens    | West Africa             | Jute  |
|                 | India                   | Fenugreek (Methi)                           |
|                 | Mexico                  | Purslane (Verdolaga)                        |
|                 | Universal               | Amaranth, Roselle, Malabar Spinach          |

#### "Designer Veggies"

Coined to describe unusual produce used by creative chefs to decorate gourmet plates with more than a traditional garnish, "designer veggies" can be any crop grown for its size, shape, color, texture, or flavor. Types of "designer veggies" may include, but are not limited to, any/all the crops described in the following sections. They are usually 'trendy' crops that help celebrity chefs stand out from the crowd, so one year's hot item may be a slow mover a year or two later, especially if several growers add more plantings. Radicchio can be considered one of the original "designer veggies". When it appeared in produce aisles in the mid-1980s there was nothing like its bright red leaves with contrasting white veins and strong bitter flavor. Today, while radicchio leaves are common ingredients in many salad mixes, recent studies show that it qualifies as a nutrient-dense 'super food'. Coupling nutritional qualities with its ability to stand up to cooking in a variety of ways and increasing attention by food marketers, radicchio may once again be propelled into "designer veggie" status.

Success in the "designer veggie" business requires working closely with chefs and gourmand customers, paying close attention to food and trade publications and TV, attending produce and gourmet food shows, and being able to grow and deliver small quantities of labor-intensive produce.

# **Baby, Miniature and Micro Vegetables** Variety Selection

Though the publicity is perhaps not as great as during the late 1980's when they were faddish, demand continues for smaller vegetables among gourmet and specialty food outlets. Today, **micro-greens** may be the most popular type in highest demand. **Micro-greens** are seedling plants consumed at a stage (stem and cotyledon as 1 or 2 true leaves appear - smaller than transplant seedlings) between **sprouts** (roots and unopened cotyledons) and **baby** sizes (immature root vegetables or the first few true leaves of many greens). **Micro-greens** are cut above the soil line, so no roots or seed coats typically found in sprouted crops are included. Many types of vegetables can be harvested at these immature stages and sold as **baby** or **micro-vegetables** (Table A-2). There are other cultivars of vegetables which mature smaller than standard types of the same vegetable. These are referred to as **miniatures** and are grown to full maturity. Most seed companies offering specialty vegetables also recommend certain varieties for immature harvest in addition to listing miniature varieties.

Table A-2. Baby and Miniature Vegetable Varieties and Harvest Stage

| Vegetable<br>Type | Harvest<br>Stage <sup>1</sup> | Baby Harvest Varieties  | Miniature Varieties            |
|-------------------|-------------------------------|---|--------------------------------|
| Beans             | IF                            | Filet bean types  | Maxibel                        |
| Beets             | IR                            | Any beet harvested at a small stage   | Baby Beet                      |
| Carrots           | IR                            | Round types, short types  | Adelaide, Atlas, Aranka, Mokum |
| Corn              | IF                            | Any sweet corn variety harvested within 3 days of silk emergence - supersweet varieties with tendencies to produce multiple ears/plant will increase yields | Baby Asian Corn                |
| Eggplant          | IF                            | Fingerling eggplant   |                                |

Table A-2. Baby and Miniature Vegetable Varieties and Harvest Stage - continued next page

Table A-2. Baby and Miniature Vegetable Varieties and Harvest Stage

| Vegetable | Harvest            | Baby Harvest Varieties   | Miniature Varieties  |
|-----------|--------------------|--|--|
| Type      | Stage <sup>1</sup> |  |  |
| Greens    | G                  | Most greens, including mustards, cabbages (European and Oriental), chicories, amaranth, etc. can be harvested at the 4-6" stage. A mixture of baby greens and lettuces can be sold as "Mesclun" salad mix. |  |
| Lettuce   | G                  | Leaf types harvested before heading, Salanova varieties, one cut types   | Little Gem types, Baby bibb types,<br>Mini romaine types       |
| Onions    | Bulb               | High density plantings of white, yellow, and red onions for pearl onions   |  |
| Peppers   | IF                 |  | Miniature Baby Bell peppers, "snack" peppers, lunchbox peppers |
| Radish    | IR                 | Early harvested radishes   |  |
| Squash    | IF                 | Scallop or patty pan types, ball types, early harvested zucchini or yellow squash with blossom   |  |
| Tomatoes  | IF                 |  | Cherry, grape, and mini-pear tomatoes                          |
| Turnips   | IR                 | White Asian types  |  |

<sup>&</sup>lt;sup>1</sup>IF=immature fruit, IR=immature roots (usually ½ to 1-inch diameter), G=greens (usually 4-6 inches and before head formation).

#### Culture

**Micro-greens** can be grown in protected culture for year-round, continuous harvesting. Typically, microgreens are planted in the containers in which they will be shipped and/or sold, leaving the 'harvesting' to the end user (chef or consumer). For wholesale customers, plastic transplant trays are lined with rock-wool/coir mats or a thin layer of soilless mix upon which the seeds are spread. Similarly, consumer packages such as clamshells or lidded trays can be used. Germination and 1 or 2 days of growth without light will cause the seedlings to stretch taller for easier harvest. This is followed by 2-3 days in full light which will allow the plant to produce chlorophyll and a dark green color. Un-cut micro-greens can then be delivered directly to chefs/consumers within a week to 10 days. Wheatgrass is grown in a similar manner using untreated wheat seed.

Baby and miniature vegetables are planted and grown much the same as standard varieties. Plant spacing is one major exception because miniatures are physically smaller and baby leaf and root crops are often harvested at the stage a standard variety would be thinned. Higher plant densities are desirable to maximize production. Baby leaf and some root crops can be grown in a solid bed by broadcast seeding since they will be harvested before crowding becomes a factor, or they may be drilled in rows 4-6 inches apart and as many across a bed as will fit. Spacing of miniature varieties will depend on the final size of the dwarfed plant. On the other hand, vegetables grown for their fruit (seeds or pods) such as beans, corn and squash should be grown at standard plant spacing to maximize output per plant. Crowding can affect the production of fruit reducing yields even if those fruit are to be harvested at an immature stage.

Field fertility may be modified depending on the crop and harvest stage. Immature, baby vegetables are harvested before they begin drawing significant amounts of nutrients from the soil. Most will perform with little additional fertilizer beyond the reserves left from previous crops. Baby and miniature vegetables production can be scheduled to provide continual year-round harvests by using high tunnels or greenhouses.

Harvesting baby and miniature fruiting vegetables is laborious and time-consuming as many are hand harvested specially for small producers. Conversely, specialty equipment manufacturers, especially in Europe, have developed efficient mechanical harvesters for baby greens. These tools may need to be used in conjunction with matched bed shapers and other implements, so careful analysis of the market and size of production is required to justify the added expense. Smaller scale manual and semi-mechanical harvest tools have been developed for smaller operations.

#### **Post-Harvest Handling**

Baby vegetables are immature crops at harvest-time and as such, both fruit and leafy crops tend to have higher respiration rates and are more tender than when they reach maturity. Proper post-harvest handling procedures are critical to maximize shelf-life. Gentle handling and special packaging from harvest on are required to reduce bruising and dehydration. Rapid post-harvest cooling removes field heat and extends shelf-life. This may be combined with triple washing to remove soil and field debris followed by spin-drying as a method of adding value. Plastic-lined cardboard boxes, clear plastic food-service containers and inflated, resealable, plastic bags are some of the innovative packages tried in early tests. The industry has settled on 3-pound plastic-lined, or wax treated,

#### A. General Production Recommendations

cardboard boxes for the wholesale trade. Larger bulk boxes may be suitable to send these products to fresh-cut processors who eventually repackage their finished products in the consumer-oriented plastic bags or clamshell boxes. This packing system allows modified atmosphere treatment to reduce decay while providing support throughout the bulk package to reduce bruising/injury caused by the weight of the product itself. Micro-greens that are harvested at the farm are offered the most protection by use of clamshell boxes. Determine the appropriate package for the intended market.

#### Mesclun (French)/Misticanza (Italian)

Mesclun usually refers to mixed young/baby salad greens and herbs. Ingredients in mesclun blends vary, consisting of many varieties of the crops listed in Table A-3. Seed companies sometimes sell pre-mixed selections for mesclun production, but since different species emerge and grow at different rates, it is recommended to grow each separately and mix after harvest. This allows the grower to create unique blends, as well as timing production to allow harvest of similar stages of growth of each species.

#### Table A-3. Potherbs and Salad Greens

Leafy greens can be described simply as any plant grown for consumption of its fleshy leaves, petioles and/or stems, either raw (salad greens) or cooked (potherbs) (see also Greens section in chapter F).

| Arugula                      | Arugula, Astro, Darkita, Esmee  |
|------------------------------|---|
| Asian Mustards               | Mibuna, Misuna, Mizuna, Pak Choy; Flowering Broccoli                            |
| Cabbages                     | Red, Green and Savoy, Chinese Napa  |
| <b>Edible Flowers</b>        | Nasturtium, Viola, Violets, Pansy   |
| Herbs                        | Parsley, Basils, Borage, Chervil, Chives, Fennel, Salad Burnet                  |
| Lettuces                     | Iceberg, Romaine, Crisphead/Batavia, Leaf, Bibb, Boston                         |
| Other Composites             | Endive and Frisee, Escarole, Radicchio, Dandelion                               |
| Miscellaneous                | Beet tops and Chard, Belgian Endive, Mache/Corn Salad, Orach, Claytonia/Miner's |
|                              | Lettuce, Sorrel, Purslane, Pea tips, Nasturtium leaves                          |
| Mustards                     | Cress, Mustard, Turnip tops, Watercress   |
| <b>Other Oriental Greens</b> | Tricolor Amaranth, Shungiku Chrysanthemum                                       |
| Spinach                      | Usually Flat leaf varieties   |

#### **Pest Control**

**Under Protected Culture** Specialty vegetable production can be extended in the field using floating row covers or grown nearly year-round using high-tunnels in most of the mid-Atlantic states. Pests likely to be encountered in high density plantings growing in high humidity are slugs, white flies, and botrytis. Slugs can be trapped and there are parasites for controlling white flies. Maintaining constant air circulation and adequate ventilation to reduce humidity within the plant canopy will reduce the incidence of botrytis. If making multiple harvests, carefully remove all dropped cut leaves as botrytis and bacterial soft rot get started on injured tissue.

#### **Weed Control**

Weed control may be the most difficult aspect of baby leafy green and herb production. Selecting fields with low levels of weed seedbanks and free of perennial species is important. Preventing weeds from producing seeds will help with control in subsequent seasons. Herbicides must be labeled for the specific greens and herbs grown; consult the weed control sections in this publication for herbicide recommendations for specific crops. Consult the herbicide label to determine if the time between herbicide use and harvest is equal to or exceeds the required pre-harvest interval (PHI).

Use cultural weed control methods such as stale seedbeds or plastic mulch when applicable. Mechanical weed control must be done in a planned, timely fashion. Most crops relying on mechanical weed control will require multiple cultivations, which will be more difficult in high density plantings. Resort to hoeing and hand weeding when necessary.

#### **Insect Control**

Careful crop monitoring is required to produce insect-free greens. Timing production and using physical insect barriers such as floating row covers can effectively control insects on many of the shortest season crops. Longer season crops usually require insecticides of some type to protect them from an array of root maggots, lepidopteran larvae, aphids, thrips, flea beetles, and more. Additionally, crop rotation and prompt destruction of crop residue help prevent buildup of flea beetles and other localized insect pests. Effective IPM scouting can identify pest

population changes and alert the grower when a pest control application may be required. Given the diversity of crops within this group, there may be unexpected pests occurring on small plots of crop plants, making control even more difficult. Read pesticide labels carefully to ensure that a product is registered for use on a specific specialty crop. Many specialty vegetables fall under Crop Grouping labels. Consult the crop specific guidelines in this book for pest control recommendations.

#### **Disease Control**

Scout plantings on a regular basis and adopt IPM practices that will help produce a disease-free crop. Use genetic resistance to help limit potential losses due to disease. Many specialty vegetables fall under Crop Grouping labels, therefore consult the fungicide label and crop guidelines in this book for disease control recommendations.

Many specialty vegetables, especially heirloom/ethnic types of eggplants and tomatoes, are not resistant to common diseases that most modern hybrids have been bred to resist. Therefore, sanitation is critical to avoid building up populations of these pests. Solanaceous crops are especially susceptible to soil borne root diseases such as Verticillium and Fusarium, rarely seen in today's hybrid crops, but quickly re-emerging as serious pests in heirloom/ethnic crops. In addition to sanitation, **grafting** may be an alternative that allows a susceptible plant to be attached to a resistant rootstock allowing the desirable, but susceptible plant to be grown in infested soils. More information on grafting can be found in "Grafting Vegetables" in section A 5. Transplant Production.

#### 4. Organic Production

Organic sales in the U.S. continue to rise creating an opportunity for certified organic farmers. Upfront costs can be high, due mainly to certification costs, but returns can be higher than for conventional vegetables. The United States Department of Agriculture (USDA) regulates the term "organic" to ensure uniform standards are used and protect the industry from dishonesty. To become certified organic, you must follow production and handling practices contained in the National Organic Standards (NOS; see https://www.ams.usda.gov/rulesregulations/organic) and be certified by a USDA-accredited agency such as the New Jersey Department of Agriculture (https://www.nj.gov/agriculture/), Maryland Department of Agriculture (https://mda.maryland.gov/foodfeedquality/pages/certified\_md\_organic\_farms.aspx), or Pennsylvania Certified Organic (PCO; https://paorganic.org/). If annual gross income from organic products is \$5,000 or less, a farm can be exempted from certification, but production and handling practices must follow the NOS and some restrictions regarding labeling and combination with other organic products apply. Certified organic production typically begins with a 3-year transition phase during which soil and farming practices are adapted to the NOS.

Successful organic production is a long-term proposition. It usually takes a couple of years, and may take as many as four years, for a site managed organically to reach full potential for profitability. Organic production is knowledge- and management-intensive. Organic certification can increase market access. However, becoming certified organic may require learning new production methods and documenting practices and materials used through careful record keeping is mandatory. However, when implemented well, organic methods can improve soil quality and tilth through increased numbers of soil microorganisms and improved organic matter recycling. Test new products and methods on a small scale prior to large-scale adoption. Consider the following questions before initiating organic production:

- Does a market for organic vegetables exist?
- Are adequate resources available?
- Would you be able to ride out possible reduced yields without premium prices during the 3-year transition phase?
- Are you willing to devote more time to monitoring pests?
- Are you willing to devote more time to managing soil fertility?
- Are you willing to devote more time to record keeping?

If you answered "yes" to all the above questions, organic production may be for you. If you are beginning the transition phase from non-organic to organic production, consider a pre-transition phase if pest pressures are high in the planting area. A pre-transition phase is intermediate between organic and non-organic production. During the pre-transition phase conventional pest management tactics are used along with organic tactics to reduce pest pressures. Once pest pressures are reduced, organic pest management tactics are used exclusively.

The steps for becoming certified organic can be found in the publication "Organic Vegetable Production" at https://extension.psu.edu/organic-vegetable-production.

#### 5. Transplant Production

These recommendations apply only to plants grown under controlled conditions in greenhouses or hotbeds. Field-grown plants are covered under the specific crop in chapter F.

Producing quality transplants starts with disease free seed, a clean greenhouse and clean planting trays. Many vegetable disease problems including Bacterial Spot, Bacterial Speck, Bacterial Canker, Gummy Stem Blight, Bacterial Fruit Blotch, Tomato Spotted Wilt Virus, Impatiens Necrotic Spot Virus, and Alternaria Blight can start in the greenhouse and be carried to the field. A number of virus diseases are transmitted by greenhouse insects.

Buy disease-indexed seeds if available. To reduce bacterial seed-borne diseases in some crops (*e.g.*, tomatoes, peppers, cabbages), seeds can be hot water treated. For some crops, chlorine treatment can also be useful, but this will not kill pathogens inside the seed. For more detailed seed treatment recommendations, see section E 4.3. Disease Control in Seeds, Plant Growing Mix, and Plant Beds.

Prior to seeding in greenhouse areas, remove any weeds and dead plant materials and clean floors and benches thoroughly of any organic residue. Irrigation systems should also be cleaned to remove dirt and microorganism buildup (biofilms). Growing benches can be washed with a detergent to remove soil and residues. Growing areas should then be sanitized with an antimicrobial compound.

#### Sanitizing Greenhouse Surfaces and Treatment of Flats and Trays:

There are several different groups of sanitizers that are recommended for plant pathogen and algae control in transplant greenhouses. Alcohol is often used to disinfect grafting tools. All these products have different properties:

- Quaternary ammonium chloride salts (Q-salts such as Green-Shield®, Physan 20®, KleenGrow™) are labeled for control of fungal, bacterial, and viral plant pathogens, and algae. They can be applied to floors, walls, benches, tools, pots, and flats as sanitizers.
- Hydrogen Dioxide, Hydrogen Peroxide, and Peroxyacetic Acid containing products (ZeroTol® 2.0, OxiDate® 2.0, SaniDate®12.0) kill bacteria, fungi, algae, and their spores on contact. They are labeled as disinfectants for use on greenhouse surfaces, equipment, benches, pots, trays, and tools.
- Chlorine bleach may be used for pots or flats, but is not recommended for application to walls, benches or flooring. When used properly, chlorine is an effective disinfectant. A solution of chlorine bleach and water is short-lived and the half-life (time required for 50 percent reduction in strength) of a chlorine solution may be as little as a few hours.

New flats and plug trays are recommended for the production of transplants to avoid pathogens that cause damping-off and other diseases. If flats and trays are reused, they should be thoroughly cleaned and disinfested as described below. Permit flats to dry completely prior to use. Styrofoam planting trays can become porous over time and should be discarded when they no longer can be effectively sanitized.

• Sanitizing trays with Chlorine: Dip flats or trays in a labeled chlorine sanitizer at recommended rates (3.5 fl oz. of a 5.25% sodium hypochlorite equivalent product per gal of water) several times. Cover treated flats and trays with a tarp to keep them moist for a minimum of 20 minutes. Wash flats and trays with clean water or a Q-salts solution to eliminate the chlorine. It is important that the bleach solution remains in the pH 6.5-7.5 range and that a new solution is made up every 2 h or whenever it becomes contaminated (the solution should be checked for free chlorine levels at least every hour using test strips). Organic matter will deactivate the active chlorine ingredients quickly.

<u>Transplant Production</u>: Transplant growth is affected by many factors including temperature, fertilization, water, and spacing. A good transplant is grown under the best possible conditions. A poor transplant usually results in poor crop performance. Transplant production includes germination, growth, and hardening off phases. Table A-4 presents optimum and minimum temperatures for seed germination and plant growth, the time and spacing (area) required to produce a desirable transplant, and number of plants per square foot. Seedless watermelon transplant production has specific requirements (see Watermelons in chapter F). Details on sweet potato plant production can be found in chapter F Sweet Potatoes.

<u>Making a Plant-Growing Mix</u>: Pre-mixed growing media are available commercially (see below), but a good, lightweight, disease-free, plant-growing material can also be made from peat and vermiculite/perlite. The main challenge of making one's own mix is having uniform and consistent composition, but it can also be less costly. Formulas for simple mixes can be found in chapter G Resources (Tables G-4 and G-5).

Table A-4. Temperature and Planting Recommendations for Transplant Production

| Crop                             | Optimum Day<br>Temperature | Minimum Night<br>Temperature | Weeks<br>to Grow | Square Inch<br>per Plant | Number of<br>Plants per | 1020 tray<br>size cells |
|----------------------------------|----------------------------|------------------------------|------------------|--------------------------|-------------------------|-------------------------|
|                                  | (F)                        | (F)                          | to Grow          | per runt                 | Square Foot             | SIZE CCIIS              |
| Broccoli                         | 65-70                      | 60                           | 4-7              | 2-3                      | 48                      | 72                      |
| Cabbage                          | 65                         | 60                           | 6-7              | 2-3                      | 48                      | 72                      |
| Cauliflower                      | 65-70                      | 60                           | 6-8              | 2-3                      | 48                      | 72                      |
| Celery                           | 65-70                      | 60                           | 9-12             | 2-3                      | 48                      | 72                      |
| Cucumber <sup>1</sup>            | 70-75                      | 65                           | 2-4              | 4                        | 36                      | 50 or 72                |
| Eggplant                         | 70-85                      | 65                           | 6-9              | 4                        | 36                      | 50 or 72                |
| Endive, Escarole                 | 70-75                      | 70                           | 5-7              | 2                        | 72                      | 72 or 96                |
| Lettuce                          | 60-65                      | 40                           | 4-6              | 1                        | 144                     | 96 or 128               |
| Melon <sup>1</sup>               | 70-75                      | 65                           | 2-4              | 4                        | 36                      | 50 or 72                |
| Onion                            | 65-70                      | 60                           | 9-12             | 0.5-0.65                 | 220-288                 | 288 or 312              |
| Pepper                           | 70-75                      | 60                           | 7-9              | 2-3                      | 48                      | 72                      |
| Summer squash <sup>1</sup>       | 70-75                      | 65                           | 2-4              | 4                        | 36                      | 50 or 72                |
| Tomato                           | 65-75                      | 60                           | 5-6              | 2-3                      | 48                      | 72                      |
| Watermelon (seeded) <sup>1</sup> | 70-75                      | 65                           | 3-4              | 4                        | 36                      | 50 or 72                |

<sup>&</sup>lt;sup>1</sup>Seed directly in container; do not transplant prior to setting in the field.

Commercial Plant Growing Mixes: Commercial media are available for growing transplants and are generally recommended to grow vegetable transplants. Most of these mixes will produce high quality transplants when used with good management practices. However, these mixes can vary greatly in composition, particle size, pH, aeration, nutrient content, and water-holding capacity. Commercial growing media will have added lime and may or may not have a starter nutrient charge (added fertilizer). Plants grown in mixes without fertilizer will require supplemental liquid feedings after seedling emergence. Plants grown in mixes with added fertilizers will require liquid feeding starting 3-4 weeks after emergence. If you experience problems with transplant performance, the growing medium should be sent to a testing laboratory. It is recommended to mix 3 to 4 bags of commercial product together before filling trays. Baled commercial mixes must be loosened before mixing. Before filling trays media should be moistened so that it feels slightly damp but not wet. Media should be used in the growing season it is purchased.

Transplant Trays and Containers: Most transplants are grown in plastic trays with individual cells for each plant. Standard 10 x 20-inch plug trays (or more commonly 11 x 22-inch) can have 32 to over 500 cells. Larger cell sizes (32, 50, or 72) are best used for vine crops and for rooting strawberry tips. 72-cell and 128-cell trays are suitable for tomatoes, peppers, eggplant, and cole crops. Smaller cell sizes (128, 200, 288) may be appropriate for lettuce and onions. Larger Styrofoam and heavy plastic transplant trays are also available in similar cell sizes. Larger cells hold more growing mix/soil and result in better transplant survival in the field but use more greenhouse space and it takes longer to produce the root ball. Individual plant-growing containers may also be used for vine crops and early market crops of tomatoes, peppers, and eggplant. Various types of fiber or plastic pots or cubes are available for this purpose. If plastic pots or trays are reused, disinfest as described previously.

Seed Planting and Germination: Seeds that are over-sown in flats without cells to be "pricked out" (thinned or transferred bare rooted at a later date) should be germinated in 100% vermiculite (horticultural grade, coarse sand size) or a plant growing mix. It is recommended that no fertilizer is included in the mix or the vermiculite until the seed leaves (cotyledons) are fully expanded, and the true leaves are beginning to unfold. Fertilization should be in liquid form and at one-half the rate for any of the ratios listed in the "Liquid Feeding of Transplants" paragraph below. Seedlings can be held for 3 to 4 weeks if fertilization is withheld until 3 to 4 days before "pricking out." These then can be transplanted into individual cell trays or grown on to use as bare-root transplants. This system can be used for tomatoes, peppers, eggplant, cole crops, and lettuce. Do not use for cucurbit crops.

More commonly, one seed is planted per cell directly in planting trays. Seed that is sown in tray cells, pots or other containers can be germinated in a mix that contains fertilizer.

For earlier, more uniform emergence, germinate and grow seedlings on benches with bottom heat or in a floor-heated greenhouse. Minimum growing temperatures are listed in Table A-4. Germination rooms or chambers also insure even germination where higher temperatures can be maintained for the first 48 h. Trays may be stacked in germination rooms during this period but must be moved to the greenhouse prior to seedling emergence.

<u>Plant Growing Facilities</u>: Good plant-growing facilities (greenhouses) provide maximum light to the seedling crop. The greenhouse cover material (glass, rigid polycarbonate, and polyethylene film) should be clean, clear, and

#### A. General Production Recommendations

in good repair. The ideal greenhouse will provide good heating and ventilation systems for effective environmental control. For hot air heating systems, place thermostats at plant level to maintain proper growing medium temperature. Combustion heating units located inside the greenhouse must be vented and have outside fresh-air intake and exhaust systems to provide air to and from the heater. Ventilation units must be adequate in size, providing 1.2 to 1.4 sq ft of opening for each 1,000 cubic feet per minute (cfm) fan capacity. Bottom-heating systems using circulating hot water, either on the benches or on the floor, are better than hot air systems for germinating seeds and growing uniform transplants. This system heats the area around the plants, not the whole greenhouse and can also result in reduced heating costs.

Liquid Feeding of Transplants: In most instances, additional nutrients will be needed by growing transplants. Commercially available 100% water soluble greenhouse fertilizer formulations are recommended (see also chapter C Irrigation Management, section C 3. Fertigation). For most crops use a formulation with lower P than N and K levels (e.g., 21-5-20, 13-2-13, 20-10-20, 17-5-17, 18-9-18). If you plan to fertilize with every watering, begin with N concentrations in the 30 to 50 ppm range and modify the concentration as needed. Use higher rates for tomato, pepper and cole crops and lower rates for cucurbits (e.g., watermelon, squash). Use higher rates when temperatures are high (late spring and summer) and lower rates when temperatures are cooler. Fertilizer requirements may vary substantially with crop and growing conditions. For example, if fertigation is scheduled only once a week, N concentrations of 200 to 250 ppm may be required. Some growers may use a growing medium with no starter fertilizer. If that is the case, use 50 ppm N from emergence to first true leaf every 3 days, and 200 ppm N every other day from first true leaf to second true leaf.

For a less sophisticated way of applying nutrients, the following materials can be used for general use on transplants. Over an area of 20 sq ft, use 1 to 2 oz of 20-20-20 dissolved in 5 gal of water, or 2 oz of 20-10-15 dissolved in 5 gal of water. Rinse leaves after liquid feeding. Applications should be made weekly using these rates.

When using starter solutions for field transplanting, follow manufacturer's recommendation. If concentrations are above recommended levels, they can cause excessive growth and reduce transplant quality. Highly concentrated nutrient solutions often can cause plant salt injury and leaf burning. Over-fertilized transplants will often "stretch" and have impaired field survival. Caution: High rates of starter solution can become concentrated and burn transplant roots when the soil becomes dry.

<u>Watering</u>: Keep mix moist but not continually wet. Water less in cloudy weather. Watering in the morning allows plant surfaces to dry before night and reduces the possibility of disease.

<u>Transplant Height Control</u>: One of the most important considerations is managing "stretch" or height of transplants. The goal is to produce a transplant with a size that can be handled by mechanical transplanters or hand without damage, and that is tolerant to wind.

Most growth regulators that are used for bedding plants are not registered for vegetable transplants. One exception is Sumagic® which is currently registered for use as a foliar spray on tomato, pepper, eggplant, ground cherry, pepino and tomatillo transplants. The recommended label rate is 0.52 to 2.60 fl oz/gal (2 to 10 ppm) and 1 gal should be sprayed so it covers 200 sq ft of transplant trays (use 2 qt per 100 sq ft). The first application can be made when transplants have 2 to 4 true leaves. One additional application may be made at the low rate, 0.52 fl oz/gal (2 ppm), 7-14 days later, but do not exceed 2.60 fl oz per 100 sq ft for a season. Growers are advised to perform small-scale trials on a portion of their transplants under their growing conditions before large scale use.

For other crops alternative methods for height control must be used, e.g., the use of temperature differential or DIF, the difference between day and night temperatures in the greenhouse. In most heating programs, a greenhouse will be much warmer during the day than the night. The critical period during a day for height control is the first 2-3 hours after sunrise. By lowering the temperature during this 3 hour period, plant height in many vegetables can be modulated. Drop air temperature to  $50-55^{\circ}F$  for 2-3 hours starting just before dawn, and then return to  $60-70^{\circ}F$ . Crops vary in their response to DIF, e.g., tomatoes are very responsive, while cucurbits are much less responsive.

Mechanical movement can also reduce transplant height. This may be accomplished by brushing over the tops of transplants twice daily with a pipe or wand made of soft or smooth material. Crops responding to mechanical height control include tomatoes, eggplant, and cucumbers. Peppers are damaged by this method.

For some vegetables, managing water can be a tool for controlling stretch. After plants have reached sufficient size, expose them to stress cycles, allowing plants to approach the wilting point before watering again. Be careful not to stress plants so much that they are damaged.

Managing greenhouse fertilizer programs is another method for controlling transplant height. Most greenhouse

growing media come with a starter nutrient charge, good for about 2 to 3 weeks after emergence. After that, apply fertilizers, usually with a liquid feed program. Fertilizers that are high in phosphorus will promote transplant stretch.

<u>Hardening</u>: It is recommended that transplants be subjected to a period of "hardening" prior to transplanting to the production field. Reducing the amount of water, lowering temperatures, and limiting fertilizers causes a check in growth (hardening) which prepares plants for field settings. When hardening vine crops, tomatoes, peppers, or eggplants, do not lower temperature more than 5°F (3°C) below the recommended minimum growing temperatures listed in Table A-4. Too low temperature may injure plants and delay regrowth after transplanting. Exposing plants to outside conditions is used for the hardening off process prior to transplanting. You can also use this for transplant height control during the production period. Roll-out benches or wagons that can be moved outside of the greenhouse for a portion of the day can be used for this purpose (see below).

A new tool is available for reducing transplant shock. The chemical 1-methylcyclopropene (1-MCP) which is marketed as the product LandSpring reduces ethylene production and stress on young plants. Ethylene is the plant hormone released when plants are injured or under stress, as is common during transplanting. Excess ethylene can cause leaf drop and wilting and can increase transplant losses. 1-MCP blocks ethylene from causing damage. LandSpring is labelled on broccoli, Brussels sprouts, cabbage, cantaloupe, cauliflower, cucumber, eggplant, muskmelon, bell pepper, non-bell pepper, summer squash, tomato and watermelon. Apply to seedlings 1-5 days before transplanting,

<u>Common Problems</u>: Poor growth and yellow or stunted plants may be attributable to the greenhouse growing medium. Greenhouse media manufacturers use good quality control measures, but things can go wrong, *e.g.*, through inadequate mixing, missing or the wrong proportions of critical components (wetting agents, fertilizers, lime), or defective components (poor quality). Media can also be affected by poor handling and storage, most commonly when media are stored outside and bales or bags get wet, or if stored past the shelf life. Old media often are dried out and hard to rehydrate. If the medium is over a year old or possibly compromised, it should not be used (contact your supplier for inspections and tests on any suspect media). Avoid using overly dry or caked media, media that are difficult to loosen, media with a bad odor, waterlogged media or media that are resistant to wetting.

Most (but not all) media include a starter lime and fertilizer charge. The fertilizer is designed to provide 3-4 weeks of nutrients. If the fertilizer is missing, improperly mixed, or in the wrong proportions, seeds will germinate but seedlings will remain stunted. In this case, liquid fertilizer applications should start early.

Peat-based media are acidic in nature. Plants will perform well from pH 5.4 to 6.4. Lime is added to peat-based media and reacts over time with water to increase pH. Above pH 6.4, iron deficiencies in transplants are common. This also occurs if irrigation water is alkaline (has high carbonate concentrations).

In high pH situations (over 7.5), use an acidifying fertilizer (high ammonium content) for liquid feeds. Use of iron products such as chelated iron as a foliar application on transplants can accelerate plant recovery prior to the pH drop with the acid fertilizer. In cases with very high media pH, use of iron sulfate solutions may be needed to drop the pH more rapidly. Addition of dilute acid solutions to greenhouse irrigation water may also be considered in cases of excess alkalinity (*e.g.*, diluted muriatic acid).

If lime is missing or inadequate from the growing medium, and pH is below 5.2, plants may exhibit magnesium deficiencies or iron or manganese toxicities. This also occurs in media that have been saturated for long periods of time. To correct this situation, apply a liquid lime solution to the medium and irrigate liberally.

Media that are difficult to hydrate may not have sufficient wetting agent or the wetting agent may have deteriorated; additional greenhouse grade wetting agent may be needed.

If the initial medium fertilizer charge is too high, or if excessive liquid or slow-release fertilizer feed is used, high salt concentrations can build up and stunt or damage plants (possible symptoms: leaf edge burn, "plant burn", plant desiccation). Test the media for electrical conductivity (EC) to see if salt levels are too high. The acceptable EC will depend on the type of test used (saturated paste, pour through, 1:1, 1:2) so the interpretation from the lab will be important. If salt concentrations are too high, leaching the growing media with water will be required. Poor transplant growth or injury can also result from the following:

- Heater exhaust in the house caused by cracked heat exchanger, inadequate venting, use of non-vented heaters.
- Phytotoxicity from applied pesticides.
- Use of paints, solvents, wood treatments, or other volatiles inside the greenhouse.
- Use of herbicides in the greenhouse or near greenhouse vents.

#### A. General Production Recommendations

 Low temperatures due to inadequate heater capacity or heater malfunction or excessively high temperatures due to inadequate exhaust fan capacity or fan malfunction.

Grafting Vegetables: Utilizing rootstocks for grafting has resulted in increased yields, fruit quality, and tolerance to abiotic and biotic stresses. Research on annual vegetable crops was limited until the last decade when the grafting movement started in Asia and Europe. Grafting is used extensively in the production of watermelon, cucumber, melon, tomato, and eggplant. Grafting can overcome tissue damage and/or plant mortality caused by the soil-borne diseases Fusarium and Verticillium Wilt, Bacterial Wilt, and Nematodes. Grafting may reduce or eliminate the use of certain pesticides (especially soil fumigants) because the appropriate rootstocks will provide tolerance to many soil insect and disease pests. Grafting is also used to impart additional vigor to plants and to increase yields. Specific rootstocks have been developed for grafting the vegetables listed above. Selection of rootstocks will depend on the specific goals for grafting. There are often many rootstocks available. Consult your seed suppliers for more information.

Some commercial nurseries are starting to feature grafted transplants. As a rule, they are substantially more expensive than conventional transplants, so there should be reasonable assurance of the economic benefit. Any grower seeking to perform large-scale grafting should first consult technical resources, such as the websites in this section. Upgraded facilities and employee training will likely be necessary.

Two successful and easily performed grafts are the tube and cleft graft. The tube graft uses a 45° cut in the rootstock and the scion. The two pieces are subsequently joined together with the angles complementing each other and held together with a clip. The cleft graft utilizes a 90° cut in the rootstock perpendicular to the soil surface. The rootstock stem is then cut in half down the center; this cut should be around ½ inch depending on the size of the rootstock stem and scion. The base of the scion is then cut to form a "V" that will fit the notch that was cut into the rootstock. A grafting clip is secured around the graft junction. This type of graft often requires a larger grafting clip than the tube graft. It is important that both the scion and rootstock stem diameter are similar. Several trial seedlings should also be grown prior to any large grafting operation to ensure that the rootstock and scion seedlings grow at the same rate; if not, the stem diameters may not coincide, which can lead to a poor graft union.

Cucurbits such as watermelons, cucumbers, and muskmelons are often grafted using the one-cotyledon splice graft method. In this method, rootstock seedlings should have at least one true leaf and scion seedlings should have one or two true leaves. With a single angled cut, remove one cotyledon with the growing point attached. It is important to remove the growing point and the cotyledon together so that the rootstock seedling is not able to grow a new shoot of its own after being grafted. Cut the scion and match the rootstock and scion cut surfaces and hold in place with a grafting clip.

One of the most crucial aspects of producing grafted seedlings is healing the graft junctions. After the grafts are clipped back together, they need to be placed in a high humidity environment known as a healing chamber. A healing chamber can be constructed in various ways using wooden or metal frames and a plastic covering. The goal is to create a closed environment in which the humidity can be increased, and the temperature can be controlled. Open water pans or commercial humidifiers can be used to increase humidity. Propagation heat mats can be placed on the floor to control temperature and warm water pans to increase humidity. For the first several days in the healing chamber, light should be excluded as much as possible. The increase in humidity and decrease in light slow transpiration to keep scions from desiccating while vascular tissue reconnects the scion and rootstock. After 5 to 7 days in the healing chamber, seedlings can harden off in a greenhouse for several weeks before moving to the field. Grafting generally adds 2 weeks to seedling production. Grafting can be performed at various plant growth stages ranging from the 2 true leaf stage on.

### 6. Conservation Tillage Crop Production (No-Till, Strip-Till)

Conservation tillage crop production systems are beneficial for a variety of reasons, but they require different management than conventionally tilled soils. Some benefits from no tillage can be observed quickly, such as reduced soil erosion, conservation of soil moisture, and reduction in fuel and labor costs. Others benefits occur over time, such as reduction in soil compaction, improved soil structure, and increased soil organic matter. Eliminating tillage can also influence weed and disease severity and produce cleaner harvested products in vegetables growing on the ground.

Conservation tillage crop production systems can also pose several crop management challenges. Soil temperatures do not warm up as quickly in the spring and this can affect seed germination, nutrient cycling from

crop residues, and transplant vigor. Type of crop residue, amount of residue, and desiccation timing all impact soil temperature and should be taken into consideration. Modifications to planters and heavier equipment may be needed to accommodate no-till production. Small-seeded crop species may be more difficult to plant in no-till systems.

Conservation tillage systems eliminate mechanical weed control. Since tillage used for seedbed preparation is eliminated, fields receive additional herbicide treatments to control emerged weeds and vegetation prior to or at planting. Thermal weed control (such as flamers) may be an option, but most other tactics (*e.g.*, mowing) are not effective. Interrow cultivation with no-till cultivators has been used with some success in conservation tillage programs for weed management, but these implements are not readily available.

Nitrogen fertilizer must be managed properly when utilizing a conservation tillage production system. Crop residues typically contain an enzyme (urease) which can increase nitrogen volatilization from urea-containing fertilizer sources such as urea, liquid urea ammonium nitrate, or a variety of blends currently available. Management practices such as banding or incorporating nitrogen fertilizer with irrigation or rainfall should be considered to reduce urea-containing fertilizer contact with urease.

Nitrogen management in conservation tillage systems must account for microbial "tie-up". High levels of crop residue, cover crops, or weed vegetation on the soil surface will result in microbes assimilating nitrogen and immobilizing it (*i.e.*, it is unavailable to the crop). Research has shown that 25% or more nitrogen fertilizer may be necessary in the initial conversion years from conventional to conservation tillage until the soil reaches an equilibrium. Previous crop residue (type and amount), current soil nitrogen concentrations, fertilizer sources, application timing, and application methods all need to be considered when making necessary nitrogen rate calculations.

Maintaining proper soil pH is one of the most important crop production considerations in conservation tillage and has significant impact on nutrient availability and toxicity. Mixing lime into the soil with tillage is not an option with no-till systems, so consider adjusting pH to the optimal level prior to initiating a continuous conservation tillage system. Lime has relatively low water solubility and leaches slowly through the soil profile. Eventually, fertilizer, organic matter decomposition, and rain will lower soil surface pH, but changes to subsoil pH will take a longer time. Continued liming based on soil test recommendations will maintain the proper pH.

Strip-till is a blend of tillage and no tillage within the same field. A narrow strip of soil is mechanically tilled with specialized tools to incorporate fertilizers and plant residues, warm soils, and improve soil to seed contact. The area between the crop rows is managed as no-till.

No-till and strip-till production systems often use cover crops to provide a mulch that the vegetable crops are grown on. Rye, hairy vetch, crimson clover, and mixtures of theses crops provide biomass that forms this mulch. Hairy vetch and crimson clover also provide nitrogen in the system. These mulches are often rolled with a roller-crimper prior to planting to provide the mulch base.

Under conventional tillage the plant residue is incorporated into the soil. However, in no-till systems, the cover crops may add additional plant residue that needs to be considered with management decisions such as pre-plant vegetation control, slower soil warming, plant residue management at planting, and fertility management. The amount of cover crop biomass (determined by when the cover crop is terminated) will dictate whether additional management is necessary.

#### 7. Mulches and Row Covers

A favorable environment for plant root systems can be achieved by using plastic mulches and drip irrigation. Additional advantages of using row covers early in the season include increasing day time air temperatures and holding ground heat over night. This improvement in temperature can speed plant growth resulting in an earlier harvest. Mulches may discourage weeds and insect pests depending on the type.

<u>Plastic Mulches</u>: Black and white-on-black polyethylene film (0.75-1.25 mil) are the most popular mulches. Other mulches include blue, red, green IRT and metalized. Black mulches are used to warm the soil and white-on-black mulches are used to cool the soil. Different mulch colors and compositions impart new functional properties to mulch. Green 'IRT' types increase soil temperatures more than black plastic and suppresses most weeds including nutsedge. Results for other colored mulches such as red and blue have been inconsistent. Metalized or aluminized mulches repel certain insect pests (aphids, thrips, whiteflies) early in the crop growing cycle due to the reflectance of UV rays, but this benefit is lost once the crop canopy covers the mulch. This can be useful in cucurbit and tomato crops to delay the onset of certain virus diseases vectored by thrips, aphids, and whiteflies. Yellow mulches attract

#### A. General Production Recommendations

cucumber beetles and may also attract other insect pests. Note that planting date and environmental conditions influence crop responses to mulch color.

Soil fumigation may be used in conjunction with any type of plastic for weed, disease, and insect management, depending on the fumigant label. As the cost of soil fumigation increases, growers will likely need to reduce application rates to maintain profitability. New mulches have been developed that have decreased permeability to fumigants. These "virtually impermeable film" (VIF) mulches keep the fumigant in the ground longer which allows for reduced application rates while maintaining efficacy. VIF mulches come in various colors for fall and spring plantings. Consult the fumigant label for the allowable reduction in use rate under VIF mulch and plant back restrictions. The cost of VIF mulches is higher than that of low-density mulches but this increase is usually offset by the savings gained from reduced fumigant rates. Another mulch type has been developed that is more retentive than VIF mulch, *i.e.*, "totally impermeable film" or TIF. Soil fumigant use rates may be further decreased if used in combination with TIF, consult the fumigant label (see also section E 1.5. Soil Fumigation).

<u>Fertilization</u>: Measure soil pH before considering a fertilization program for mulched crops. If a liming material is needed to increase the soil pH, the material must be applied and incorporated into the soil as far ahead of mulching as practical. For most vegetables, the soil pH should be at or near 6.5. If the pH is below 5.5 or above 7.5 nutrients may be present in the soil, but not available to the plants.

Ideally a drip irrigation system is used with plastic mulch. When using plastic mulch **without** drip irrigation, all plant nutrients recommended for standard cultural practices should be incorporated in the top 5 to 6 inches of soil before laying the mulch. If equipment is available, apply all the fertilizer required to grow the crop to the soil area that will be covered with mulch. This is more efficient and effective than a broadcast application over the entire field. Non-localized nutrients may promote weed growth.

All essential plant nutrients, including major nutrients (N, P, K) as well as secondary and micronutrients, should be applied according to needs from soil test results and incorporated in the manner described above. Placing some of the required N under the mulch and then side dressing the remainder of the needed N along the edge of the mulch or in the row alleys after the crop becomes established has been found to be ineffective.

Applying some of the required N under the mulch and the remainder through the drip irrigation system is an effective way to fertilize. If using drip irrigation, see "Drip/Trickle Fertilization" in the crop sections in chapter F (*i.e.*, eggplants, muskmelons, peppers, and tomatoes) for specific application rates.

<u>Soil Conditions for Laying Mulch</u>: Soil texture should be similar, and plastic should be laid so that it is tight against the soil in a firm bed for effective heat transfer. Prepare the soil by incorporating crop residues, minimizing large soil clods, and removing rocks and other debris that could interfere with good contact between the soil and plastic. Plastic can be laid flat against the ground or on raised beds. Raised beds offer additional soil drainage and early warming. Use of a bed shaper prior to laying plastic allows for fertilizer and herbicide incorporation and can assist in forming a firm bed. Combination bedder-plastic layers are also widely used.

Before any mulch is applied, check the soil moisture level. Optimally the soil moisture level is at or near field capacity (field capacity is the amount of moisture left after a rain or irrigation event after surplus water has moved out of the root zone by gravity). Being at field capacity is extremely important when drip irrigation is not used because this moisture is critical for early growth of the crop plants as soil moisture cannot be effectively supplied by rain or overhead irrigation to small plants growing on plastic mulch.

Biodegradable Mulches: Biodegradable plastic mulches have many of the same properties and provide comparable benefits as conventional plastic mulches. They are made from plant starches such as corn or wheat. These mulches are weakened by exposure to sunlight but are designed to degrade into carbon dioxide and water by soil microorganisms when soil moisture and temperatures are favorable for biological activity. Soil type, organic matter content, and weed pressure are other factors affecting breakdown. Unlike petroleum-based mulches, biodegradable mulches will usually be retained on the surface of the soil rather than be blown away from the application site. Most of the biodegradable mulch will eventually degrade or fragmentize, including the buried tucked edges. However, biodegradation is often unpredictable and incomplete. It is recommended that biodegradable mulch be incorporated into the soil at the end of the harvest or growing season. Cover crops can be planted the day after biodegradable mulch has been disked into the soil. In 2012, the National Organic Standards Board passed a motion allowing the use of 'biodegradable bio-based mulch film' provided that the mulch is 'produced without organisms or feedstocks derived from excluded methods' and meet certain degradation standards (at least 90% degraded in 2 years or less). However, currently only certain paper mulch products meet the organic requirements.

Field research has demonstrated that crop yields are comparable between biodegradable and non-degradable plastic mulches. Growers may be apprehensive about the cost of biodegradable mulch and the unpredictability of degradation rate. However, the initial cost is offset because disposal costs are eliminated. Below are some tips on using biodegradable mulch (excerpted from A. Rangarajan, Cornell University):

- **Storage:** Buy what you need each year. Product performance will be best with new product; more rapid degradation may be seen with older products. Store mulch rolls upright, on ends; pressure created from stacking may lead to mulch binding together or to degradation. Store mulch rolls in a cool, dark, and dry location; these products will start to degrade if stored warm, in sunlight and if rolls get wet.
- **Application**: Do not stretch biodegradable mulch as tightly over the bed as standard plastic mulches (contrary to recommendations for standard plastic that performs best when laid tightly over the bed). Stretching starts the breakdown of the biodegradable mulch. and will increase the rate of breakdown. The product will mold to the bed like commercial food wrap soon after application. Apply immediately prior to planting. If applied too far in advance of planting, the mulch may not last as long as needed. Sunlight and moisture will start breakdown.
- Incorporation into Soil: Chisel or till the mulch into the soil as soon as possible after harvest to maximize breakdown; breakdown requires warm soil temperature and moisture. If mulch is incorporated after soil temperatures have dropped it may still be visible in the spring. However, as the soil warms, the product will further degrade and fragment. Rototilling will result in smaller mulch pieces that breakdown faster. Mulches will break down more quickly in soils with higher organic matter content.

<u>Floating Row Covers and Low Tunnels</u>: These systems are being used for frost, hail, and wind protection, to hasten the maturity of the crop and to effectively exclude certain insect pests. Vented clear and translucent plastic covers are being used in low tunnels, supported by wire hoops placed at 3 to 6 feet intervals in the row. Porous floating row covers are made of lightweight spun fibers (polyester or polypropylene). They may be supported with wire hoops, PVC pipes or metal conduit hoops for plants that require a higher volume to grow, or they can be placed loosely over the plants without wire hoops for low growing plants such as vine crops and strawberries. Upright plants have been injured by abrasion when the floating row covers rub against the plants.

Clear plastic can increase air temperatures under the row cover on warm sunny days, resulting in a danger of heat injury to plants. Therefore, vented materials are recommended. Even with vents, clear plastic has produced heat injury, especially when plants have filled a substantial portion of the air space in the tunnel. Heat injury has not been observed with translucent materials.

Row covers are usually installed over plastic mulch using a combination of mechanical application and hand labor. Equipment that will cover the rows in one operation is available. However, farmer-made equipment in conjunction with hand labor is currently the most prevalent method used.

When considering mulches, drip irrigation, and/or row covers weigh the economics involved. Does the potential increase in return justify the additional costs? Are the odds of getting the most benefit in terms of earliness and yield from the mulch, drip irrigation, or row covers favorable? Does the market usually offer price incentives for the targeted earlier time window? Are you competing against produce from other regions? Determine the costs for your situation, calculate the potential return, and come to a decision as to whether these strategies are beneficial.

<u>Plastic Mulch Removal</u>: Several methods of plastic mulch removal have been tried, but on small acreages it is removed by hand by running a coulter down the center of the row and picking it up from each side. Commercial tractor mounted mulch removal equipment is also available. High-quality, plastic mulch can be used for two successive crops during the same season when care is taken to avoid damage to the film. Thin wall (4 to 8 mil) drip irrigation tape cannot be removed and reused. However, high-quality, 16-mil drip tubing can be used a second season if damage is minimal, and emitters do not become clogged. Crop foliage and weeds may hamper mulch removal. Prior to replanting or removing mulch, vegetation may be eliminated by using herbicides (see specific crop sections in chapter F), or delay removal until after frost.

<u>Plastic Mulch Disposal</u>: Dispose of plastic in an environmentally responsible manner. Disposal regulations vary between states and municipalities. Contact your local solid waste authority for recommended methods of disposal in your area. Some states have developed recycling programs for agricultural plastics; consult state authorities.

#### 8. Staking and Trellising

Many vegetable crops benefit from the addition of structural supports in the field. The benefits include: 1) better use of the available space and light; 2) improved air flow and more rapid drying of foliage; 3) reduction in certain disease pathogens; 4) protection against plant breakage; 5) protection of developing fruits and other plant parts against rain, dew, and sun; 6) ease of harvest, and 7) possible higher net yields. The disadvantages include the cost of materials, installation, and disposal. Assess on a case-by-case basis if a structural support system is desirable.

Structural support systems have been used successfully for fresh market slicing, cluster, grape and cherry tomatoes, peppers, eggplants, cucumbers, climbing beans, and peas. The types of materials and how they are assembled differ for each crop. Specifics of the design and installation are included in chapter F. If materials fail during the growing phase, the resulting damage can be catastrophic. Use high quality construction materials and adhere to minimum size and spacing recommendations. For wooden stakes, it is recommended that a clear hard wood source be used.

It is a common practice to re-use wooden stakes over many seasons. Because stakes are in contact with the environment and plant material, there is a significant probability that surfaces will become infested with pathogens, especially bacteria. If left untreated, infested stakes may re-introduce diseases into the field, although the extent of this problem has not been determined. It is recommended that stakes are thoroughly disinfested before re-use.

The preferred (and most expensive) method of stake disinfestation is heat treatment. Pathogens are eliminated from wooden stakes with exposure to  $\geq 220^{\circ}F$  for  $\geq 15$  minutes. This can be accomplished in a large capacity autoclave, or seed dryer. It is unlikely that most growers will have access to such equipment. Alternatively, therefore, stakes may be exposed to disinfectants such as commercial chlorine solutions (sodium hypochlorite) or Oxidate® (hydrogen dioxide; see below). Research has shown that a 20-minute soak in a solution made of 5 to 20 parts by volume sodium hypochlorite (commercial bleach) to 80 to 95 parts by volume water is effective in eliminating pathogens **only from the surface** of wooden stakes. It is crucial to maintain the pH of the bleach solution within the 6.0 to 6.5 range, as effectiveness decreases at lower and higher pH levels.

Studies on stakes treated with bleach solutions show that pathogens may still be present beneath the surface at depths  $\geq 1/16^{th}$  inch. Pathogens embedded within the stake may be able to migrate back to the surface and re-infest plants, although this has not yet been demonstrated. To improve the effectiveness of procedures for removing microbial pathogens from stakes, consider the following: Add a non-ionic surfactant to the disinfesting solution; increase the soaking time to  $\geq 1$  h; apply a vacuum during the stake soak; use a higher concentration or more potent source of hypochlorite (such as "heavy duty" or swimming pool grade chlorine); or use stakes comprised of non-absorbent stake materials (such as plastic or metal). Many growers have successfully used the commercial product Oxidate® or chlorine dioxide to disinfest stakes. Oxidate® is OMRI listed and had been demonstrated to be an effective control agent for several important plant pathogens. However, data on the efficacy of this treatment as compared to using heat or commercial chlorine solutions are not available.

### 9. High Tunnels

High tunnels are low-cost, plastic-covered structures which extend the traditional growing season and protect the crop from stress. In the mid-Atlantic region, year-round production of specialty crops is possible using freestanding high tunnels (Table A2). High tunnels are either freestanding or connected at the gutters to cover larger areas. Freestanding tunnels are generally between 14-36 ft wide and up to 120 ft long. High tunnels are typically tall enough for a person to stand straight up in at least part of the structure. While high tunnels are not greenhouses (generally no heat or automatic ventilation), the greenhouse principle is the basis for their function and design.

Taking the time to level the tunnel site prior to construction will make subsequent steps much easier. Spacing between high tunnels should be approximately 1.5 times the height of the nearest structure to facilitate snow removal, to provide for cross ventilation, and to reduce mutual shading. For freestanding high tunnels, metal bows approximately 1.75-2 inches in diameter are used as the support frame for a single or double layer of polyethylene covering (typically 6 mil greenhouse plastic that lasts 3-4 years; a double layer of plastic with an air gap between layers is especially recommended in colder areas and for growers wishing to grow produce in winter). The metal bows are spaced 4 feet apart and are connected to metal posts, which are driven at least 2 feet deep into the ground. End walls can have removable framing to allow the use of power tillage and bed maker/mulch layer equipment within the tunnel.

A soil nutrient test should be conducted prior to constructing the high tunnel. Once the high tunnel is covered with plastic film, prepare the soil, apply, and incorporate lime and pre-plant fertilizer as recommended for the intended crop or crops (See chapter F). Avoid using excessive levels of organic amendments at one time such as animal manure composts to avoid high concentrations of soluble salts and other nutrients such as phosphorus.

High tunnels can considerably increase yield potential, thereby increasing nutrient requirements. Plant tissue testing should be conducted at important growth stages during the season to ensure adequate fertility requirements are maintained. See chapter B Soil and Nutrient Management for more details. Make beds, if needed, and install drip irrigation to supply moisture. Using a small bed maker/mulch layer, cover soil or beds with black or clear polyethylene to warm soil for spring crops. When transplanting crops into tunnels during July and August, use white or silver polyethylene mulch on the soil or beds rather than black polyethylene to reduce soil temperature and excessive heat buildup in tunnels. Shade fabric may be needed in areas with high summer temperatures.

For freestanding high tunnels, snow removal from the top of the tunnels may be necessary after heavy snowfalls. Snow may need to be removed from the sides of the tunnels as well to reduce/eliminate outside water intrusion into tunnels and collapse of tunnel sidewalls. Gutter-connected high tunnels are constructed with much lighter posts and bows and cannot be used for crop production during the winter. During the winter season, the plastic on gutter-connected high tunnels must be bundled and moved to the gutters for storage. Hence, freestanding high tunnels allow for year-round production while gutter-connected tunnels do not.

The keys to successful production of vegetable and other horticultural crops in high tunnels are crop scheduling, fertilization, ventilation, and irrigation. Table A-5 provides a relative planting and harvesting schedule for some vegetable crops produced using freestanding high tunnels in the mid-Atlantic region. When planting high tunnel crops in the spring, it is generally recommended to transplant vegetable crops 2-4 weeks earlier than the earliest planting date in the field on bare ground. If unusually cold night temperatures are experienced several days to weeks after planting vegetable crops in high tunnels, floating row covers, low tunnels, thermal blankets and/or portable clean burning propane heaters (11,000 to 44,000 Btu per hour) can be placed in high tunnels until more seasonal temperatures return.

The most critical component of the system is ventilation. In freestanding high tunnels, ventilation is accomplished by rolling up the side walls to the batten boards, approximately 5-6 ft above the ground on each side of the tunnel. In gutter-connected high tunnels, ventilation is accomplished by sliding the plastic covering aside creating ventilation openings in the roof bows, as well as by opening the end walls. The use of a ridge vent may significantly reduce relative humidity and temperature fluctuations. Maintaining optimum growing conditions inside high tunnels without having extreme fluctuations in temperature and/or high humidity conditions can lead to early, high yielding and high quality crops. Checking and adjusting high tunnel internal temperature and humidity conditions several times a day will help ensure increased crop yields and profitability.

Depending on the crop to be grown, there are several production systems that can be used in high tunnels. Conventional tillage and establishment of crops may be efficient for cool season crops that can be direct seeded or transplanted such as, lettuce, onions, Swiss chard, spinach, collards, or kale. For warm season crops, especially cucurbits (cucumbers, squash, cantaloupe, and watermelon) and solanaceous crops, (potato, tomato, pepper and eggplant) use of raised beds with plastic mulch and drip irrigation is required for optimum yield, maturity and quality. Warm season vegetable crops dramatically benefit from higher soil temperatures in early spring in high tunnels. In addition, multiple cropping is possible from the initial raised bed/plastic mulch – drip irrigation system established in the spring. Permanent raised beds with a width of 24-48 inches may also be constructed in high tunnels using wooden boards measuring 2 by 12 inches. Use of permanent raised beds may limit crops grown on them depending on the distance between raised beds (center-to-center) within the high tunnel. Some growers successfully use 30-36 quart potting soil bags that are drip irrigated to grow high tunnel crops. These bags are placed end-to-end in rows and on a landscape fabric. Either one or two drip irrigation lines are inserted in planting holes in each bag. Additionally, small holes are cut on the bottom of the bags for drainage. Warm season vegetables can be grown using conservation or no till production practices within high tunnels. A winter cover crop is established the previous fall and terminated with silage tarps or mowing. The cash crop can be planted directly in the mulch or planted using woven ground cover as the mulch. High tunnel culture minimizes some diseases by reducing splash dispersal. In addition, appropriate adjustment of the plastic sides also will minimize leaf wetness duration.

Some diseases are prevalent in high tunnel environments. Leaf Mold, Powdery Mildew, Timber Rot and Fusarium Wilt can become problematic. Cultural practices such as sanitation (removal of plant refuse), grafting and compost amendment can minimize disease. Fumigants can be used to reduce levels of soil borne pathogens. Conventional fungicides and several fungicides approved for organic production are available for in-season

#### A. General Production Recommendations

management. When high tunnel sides are raised, fungicides and bactericides labeled for field use are allowed. When sides are lowered, fungicides and bactericides labeled for greenhouse use should be used (see Table E-11 "Selected Fungicides Labeled for Greenhouse Use" for specific disease and crop recommendations). See also Rutgers Cooperative Extension Fact Sheet No. 358 titled: "Important Diseases of Tomatoes Grown in High Tunnels and Greenhouses in New Jersey" (https://njaes.rutgers.edu/fs358/). This information is applicable to all states in the mid-Atlantic U.S. region.

Table A-5. Planting and Harvesting Schedule for Freestanding High Tunnel Vegetable Crop Production

| Crop                   | Method <sup>1</sup> | <b>Average High Tunnel Planting Dates</b>   | Average High Tunnel Harvest Dates |
|------------------------|---------------------|---|-----------------------------------|
| Beet                   | TRP or DS           | February-April; August-October 15           | October-May                       |
| Bean (Snap)            | TRP or DS           | April-September 1                           | June-October                      |
| Bok Choi               | TRP or DS           | February-November                           | Year-round                        |
| Broccoli               | TRP or DS           | March-April; August                         | May-June; October- November       |
| Cabbage (Chinese)      | TRP or DS           | February 15-April 15; August 1-September 30 | April-June; October-December 10   |
| Cabbage (Green)        | TRP or DS           | March 15-May 15; August-September           | May-December                      |
| Cantaloupe             | TRP or DS           | March 21-May                                | June-August                       |
| Carrot                 | DS                  | February 1-April 15; August-October         | March-June; November-April        |
| Cauliflower            | TRP or DS           | March 15-April 15; August                   | May-June; October-December 10     |
| Chard                  | TRP or DS           | Year-round                                  | Year-round                        |
| Cucumber               | TRP or DS           | April-September 1                           | May-October                       |
| Eggplant               | TRP                 | April 15-August 15                          | July-October                      |
| Garlic                 | DS                  | October-November                            | June-August                       |
| Kale                   | TRP or DS           | January-April 15; August-November 1         | February-June; September-January  |
| Kohlrabi               | TRP or DS           | March-April; August-September               | May-June; October-December        |
| Leek                   | TRP or DS           | February 15-November 15                     | April-May; November-April         |
| Lettuce                | TRP or DS           | Year-round                                  | Year-round                        |
| Onion (Bulb)           | TRP                 | February-March; October-November            | May-July                          |
| Onion (Bunching Green) | TRP or DS           | September-December; February-June           | March-December                    |
| Pea                    | TRP or DS           | February-April                              | May-June                          |
| Pepper (Bell)          | TRP                 | April-July 20                               | June-November                     |
| Potato (Irish)         | DS                  | February 14-March 15; August                | May-June; October-December        |
| Radish                 | DS                  | February-April; September-December          | February-May; November-January    |
| Spinach                | DS                  | January 1-May 1; August-December            | January-May; October-December     |
| Summer Squash          | TRP or DS           | April-May                                   | May-June                          |
| Tomato                 | TRP                 | March 15-July 15                            | June 1-December 5                 |
| Turnip                 | DS                  | February-April; September-December          | February-May; November-January    |

<sup>&</sup>lt;sup>1</sup>TRP=Transplanting, DS=Direct Seeding.

#### 10. Greenhouse Production

Many growers have an interest in increasing productivity as well as having a seasonal product such as tomato, sweet pepper, cucumber, lettuce, arugula, and herbs in the off seasons or year-round. To do this in the mid-Atlantic U.S., a temperature-controlled greenhouse structure is needed. Greenhouse production requires a much greater level of and often entirely different strategies of management compared to field production. Greenhouse production generally requires different varieties, nutrient sources, plant training, and pest management than field production. Hydroponic systems are commonly used. Other fully lighted "warehouse" or vertical production systems under artificial light have been developed.

The extensive differences between greenhouse and field production preclude the inclusion of these techniques in this guide. There are many complete guides for the production of vegetables in greenhouses that have been developed and distributed through the cooperative extension service in various states. Links to some guides are provided below. This list is not all-inclusive and does not endorse these guides exclusively.

https://edis.ifas.ufl.edu/entity/topic/book\_florida\_greenhouse\_vegetable\_production\_handbook https://ceac.arizona.edu/resources/intro-hydroponics-cea

#### 11. Wildlife Damage Prevention

#### **Philosophy of Damage Management**

To wildlife, farms constitute viable, and often attractive, habitat; as such, these lands frequently provide food and shelter for a variety of wildlife species. Although many wildlife species do not damage agricultural crops, some can inflict serious economic losses on growers. However, resolution of wildlife conflicts can be difficult for growers because they often have little direct control over what happens on surrounding lands, areas that provide refuge for the wildlife causing damage on their farms.

At some point in time, interactions with wildlife on agricultural lands are inevitable. Therefore, having a well-designed **wildlife damage management plan** is recommended, one that proactively (not reactively) attempts to prevent or reduce damage to a tolerable level if implemented appropriately. Initially your plan should delineate areas of the property where zero tolerance for damage exists as well as areas where you realistically can tolerate some level of damage; this allows one to prioritize allocation of resources to areas of highest value or concern. Growers should recognize that eliminating all damage attributed to wildlife is not realistic and that some level of wildlife damage simply represents another of the basic costs of doing business; it's those severely damaging or repetitive episodes of wildlife inflicted loss that we seek to avoid. Additionally, this management plan should identify the suite of legally compatible techniques and strategies germane to the type of conflicts being experienced and establish when or under what conditions those identified options would be employed.

Wildlife damage management practices fall into 3 major categories: husbandry methods, non-lethal techniques, and lethal techniques. This categorization also represents the hierarchical order in which these methods should be implemented - start with the simple, less costly, and easy-to-implement behavioral or operational modification approaches while leaving lethal techniques as methods of last resort, not options of first choice. Different damage abatement strategies will have varying levels of effectiveness and inherent risks. Generally, an integrated wildlife damage management approach that proactively employs several damage abatement techniques will be more effective than a reactive strategy that relies on only a single approach. Although a variety of damage management options exists, not all may be suitable for use in all cases or on all wildlife species. By design, some options are more effective for temporary, short-term, or localized use, whereas others are better suited to permanent, long-term needs. Each situation of human-wildlife conflict can be unique, so management options usually need to be tailored to the needs of a specific site.

Acquisition and implementation costs associated with each management option also can vary substantially. Before deciding on a particular management technique, estimate both the direct and indirect costs you actually experience from wildlife damage. A direct cost would be the estimated annual loss of value from reduced yield or production through consumption or ruin of the crop by wildlife. An indirect cost would be the annual monetary investment (in time and/or labor) expended in monitoring or detecting damage. Calculating this estimated total annual cost, in terms of the actual economic loss due only to wildlife, will help you decide which, if any, strategies are cost-effective. Remember, if you are spending more in your attempts to acquire and implement preventive techniques than you are experiencing in actual damage, you likely are losing money. In some instances, it may be more practical and economically feasible to simply tolerate some damage than to attempt to manage it. To determine if control is needed, to aid your selection of appropriate control techniques, and, importantly, to evaluate the effectiveness of any techniques you may have utilized, you should always conduct pre- and post-treatment economic assessments to gather good estimates of the amount of damage experienced and to assess whether the technique you employed actually provided a cost-effective reduction in damage.

Prior to employing any damage abatement practice, you must assure that you have correctly identified the species doing the damage. Do not assume that, simply because you see an animal on your farm, it is the culprit responsible for the damage. Wildlife populations are regarded as a public resource and many of the animals that can cause damage on your farm likely are protected by state and/or federal laws. In addition, many damage management practices (e.g., trapping, shooting, pesticide applications) are species-specific and based on established regulation or code. If you mistakenly assign blame for damage to the wrong wildlife species and employ a technique that is not authorized for use on that species, you can be cited for violation. Therefore, before employing any management practices, check with your county extension agent, local conservation police officer/game warden, or your district wildlife biologist to review depredation permit requirements and/or legal issues related to "take" or use of wildlife.

Below you will find information on managing conflict situations involving some of the more commonly recognized wildlife species known to be responsible for agricultural damage. This presentation is not intended to be a comprehensive summary of all possible options - the objective is to provide sufficient understanding that can assist decision-making of affected growers. Because this presentation purposefully takes a generic overview approach, given the breadth of the geographic region covered, the best and most legally accurate advice will come from authorities in your local area.

#### **Bears**

Damage caused by black bears to field crops often is characterized by localized, circular patches where nearly all stems or plants have been trampled, pulled down, or broken. In corn fields, bears usually will consume most of the kernels on an ear of corn before moving on to another ear. Scat (feces) and footprints typically are present in the area of feeding activity. There are no guaranteed bear management strategies that offer complete protection against crop damage, but several strategies used in combination may offer some relief.

Cultural practices and habitat modification can help to deter bears from entering fields. Restricting access to potential food resources, such as storing feed in bear-resistant containers, properly disposing of animal carcasses (deep burial), and removing organic wastes, often reduce the attractiveness of the site to bears. Containing livestock in pens away from wooded areas may reduce negative interactions, particularly during calving/lambing season. Because bears generally avoid open areas away from protective cover, maintaining a mowed buffer approximately 50 yards wide around crop fields, particularly where fields are adjacent to the woods, may reduce bear activity. Alternating or strip planting row crops may help reduce protective cover afforded to bears.

**Fencing** is effective in reducing bear damage; however, fencing can be expensive and may not be cost-effective for all farmers. Electric fencing is the most effective design to deter bears and would be recommended in most instances, where allowed by law. Electric fences should utilize high voltage (~6,000 volts), low-impedance (short-pulsed) charger systems. When first installed, all electric fences should be baited with an attractant (*e.g.*, peanut butter, sardines) to lure bears close so they learn to associate the fence with a negative consequence. These attractants should be placed at the bear's head height (approximately 3 ft.) along the entire perimeter to better deliver the shock to the bear's muzzle.

Sensory deterrents or harassment techniques have been used to deter black bears from crop fields. Pyrotechnics, horns, bright lights, propane cannons, and other devices provide both visual and auditory stimulation. When damage coincides with the "bear chase season," allowing a local bear hunt club to run dogs through a field often provides temporary relief against bears that are using those fields. The success of these techniques is highly variable. Bears can become habituated to constant or repetitive disturbance, so a rotation of several types of sensory deterrents should be used and their position in a field should be relocated frequently. Where bears have become tolerant of human activity, sensory deterrents often will not be effective. Human-conditioned bears can be dangerous, and caution is advised.

**Aversive conditioning techniques** are intended to more forcibly change or eliminate undesirable bear behavior. Options that potentially may be available to harass a troublesome bear include techniques such as paint balls, projected bean bags, or rubber bullets, all of which are intended to send a strong message, but not injure or maim the animal. These approaches may not be allowed in all states, so check with your state wildlife department before use.

**Shooting** problematic black bears is viewed as a last resort management practice, but one that may be necessary to reduce persistent crop damage caused by a single returning individual or family group. Special "kill permits" are required to shoot a bear outside the regulated open season, so farmers need to work closely with their state wildlife agency. Farmers having persistent damage should develop relationships with local bear hunters or chase clubs to increase the level of pursuit activities on or adjacent to the farm as a means of reducing future losses. **This practice is not permitted in some jurisdictions. Consult your local Wildlife Management Authority.** 

#### **Birds**

Bird damage often takes the form of the total consumption of grains and/or small fruits or the creation of holes or other surface blemishes inflicted from the birds' pecking at ripening fruits and vegetables or on woody stems. Proper identification of the offending bird species is necessary before implementing any management strategy because many species are protected under federal statutes (*e.g.*, the Migratory Bird Treaty Act). That said, growers who face serious damage events may be allowed certain latitude under special nationwide permits to use certain techniques that might otherwise be prohibited. For example, managing damage inflicted by flocking blackbirds often falls

within the provisions of a Nationwide Permit. "Blackbirds" generically refers to a group of about 10 species, often including Common Grackles (*Quiscalus quiscula*), Brown-headed Cowbirds (*Molothrus ater*), and European Starlings (*Sturnus vulgaris*). However, growers need to apply for and receive authorization from the U.S. Fish and Wildlife Service before any lethal action is taken. Starlings, House Sparrows (*Passer domesticus*), and Common Pigeons (*Columba livia*) also are common to farms, where they inhabit the rafters of barns, warehouses, and other structures; these species are considered exotic or introduced species and typically do not have legal protection under these statutes. Birds inside packinghouses represent a serious source of fecal contamination, which may violate USDA food standard guidelines. Fecal contamination of fruits and vegetables in the field can occur if fields are located near a bird roost where large numbers of birds congregate. It is imperative to check with the state Fish and Wildlife authority before implementing any management to ensure compliance with state and federal wildlife laws.

Cultural practices and habitat modification may provide some reduction of crop damage. Because the most severe instances of blackbird damage commonly occur within 5 miles of a roost, planting highly attractive crops outside this radius is recommended wherever established roosts are known to exist. Blackbirds generally do not prefer soybeans, hay, wheat, or potatoes. Planting multiple smaller crops at the same time in nearby fields, as opposed to large fields of a single crop, may reduce damage overall. Modifying the physical structure of roosts or encouraging birds to abandon existing roosts may reduce the number of birds in the area. For example, eliminating stands of introduced bamboo or thinning dense stands of conifer trees have been shown to reduce crop damage by removing favored roosting spots. Removal of about 1/3 of a tree's crown or 1/3 of a stand of trees has been successful in reducing or dispersing birds from a roost. Keep in mind, though, that you also will modify habitat used by other non-destructive and potentially desirable bird species. Providing hunting perches for raptors that feed on other birds may reduce blackbird numbers as a result of the threat of predation.

**Exclusion** (*e.g.*, netting) typically is practical only on small acreages or for high-value crops. Lightweight netting has been used successfully to prevent bird damage either by draping it over individual plants or constructing a frame and stretching netting over an entire block of plants. To prevent birds from entering packinghouses, netting or some other type of barrier, should be placed over openings larger than 1/2 inch. In doorways where frequent pedestrian, vehicle, or machinery traffic occurs, hang heavy plastic or rubber strips, or install self-closing doors to prevent birds from accessing the building.

**Repellents** can be used to mitigate bird damage. Methyl anthranilate, the primary ingredient of artificial grape flavoring, is registered by EPA for use as a bird repellent for certain species. However, methyl anthranilate remains viable for only short periods of time as it loses efficacy when exposed to UV radiation and weathering. Sucrose solutions may be applied to fruits to deter birds, but the efficacy of this method is not well documented and actually may attract other pests, such as Japanese beetles.

**Scare tactics** usually are effective only when providing short-term protection for crops, often immediately just before peak harvest would occur. Blackbirds are intelligent animals and quickly will habituate to repetitive or predictable patterns and disturbances. Frightening methods must be changed and/or relocated often to maintain the desired effect. Frightening devices include both visual and auditory deterrents. Pyrotechnics (*e.g.*, propane cannons and shotguns), Mylar balloons and reflective metallic tape, raptor-shaped kites, scarecrows, flashing lights, water sprayers, and tape-recorded bird-distress calls or predator attack calls all represent examples of harassing techniques; success among these devices varies substantially. In general, scare tactics should be activated early to mid-morning and mid- to late afternoon, when birds are most active. For maximum effectiveness, it is best to use two or more devices in combination with each other, vary the times and places these devices are employed, and be persistent.

Chemical frightening agents mixed into bait piles may be applicable in specific situations. Birds that ingest the treated bait fly in an erratic fashion, produce distress calls, and usually die. This unusual behavior triggers an alarm response among the remaining birds in the flock, causing them to vacate the area. Dead birds should be collected and disposed of properly. NOTE: use of such chemicals typically is restricted only to certified applicators (usually representatives of USDA APHIS-WS), so check with your local pesticide program agent about the legality and possibility of employing chemical frightening agents on your farm.

**Miscellaneous notes:** Some states allow growers to shoot crows that are in the act of damaging crops, but this may not be universal in all states. Farmers may be allowed to shoot other species without the need for a permit or further authorization, but it is recommended that farmers check with local wildlife authorities before doing any shooting. Also, it helps to maintain good working relations when farmers alert authorities and/or abutting neighbors about the intention to conduct a shooting strategy to avoid having unsuspecting individuals make unnecessary calls to the local "911" Emergency Dispatch system when the shooting starts.

#### Deer

Deer damage may occur in the form of foraging, antler rubbing, and/or trampling of crops. Foraging damage from deer is characterized by a torn, jagged appearance on vegetation or a ragged break on woody stems. Most browsing damage occurs from ground level and up to a height of about 6 ft. Residual damage may occur from the trampling or matting down of vegetation as deer travel through crop fields or bed down to rest. Antler rubbing damage occurs as males try to shed the velvet coating from their antlers each autumn and typically leaves behind scarred saplings, broken limbs, bruised bark, and/or exposed wood. Rubs usually are located about 2-3 ft. above the ground on the trunks of small trees.

Effective management of deer damage often requires the use of several alternative deterrent strategies and should embrace options from within the full suite of available husbandry, non-lethal, and, where warranted, lethal options. Each method carries with it certain benefits and inherent drawbacks; therefore, an accurate assessment of management needs and desired outcomes is critical to selecting the most appropriate techniques.

**Habitat modification** is a form of husbandry that involves changing the landscape to make an area less attractive to deer. White-tailed deer are creatures of edge habitats; they prefer locations where two or more vegetation types or age classes meet. Habitat modification usually involves eliminating preferred types of vegetation, planting non-palatable ("deer-resistant") species, or creating alternative foraging areas to attract deer away from crops. Although these strategies have been used to reduce incidences of deer-vehicle collisions and browsing on residential vegetation and commercial landscaping, habitat manipulation alone is unlikely to significantly reduce damage in agricultural fields.

Harassment or scare tactics are intended to persuade deer to leave an area where they are not desired. Examples of hazing and scare techniques include dogs, auditory deterrents (such as propane cannons and sonic devices), and visual deterrents (such as bright lights). An increase in the use of dogs contained within invisible fencing has brought some success to farms but is dependent on the number and aggressiveness of dogs used relative to the size of the area needing protection. Dogs tied to chains or ropes are not effective because deer can detect that the dog's movement is restricted. Hazing campaigns generally are better suited to areas where damage from deer is minor or where other strategies (*e.g.*, hunting) may be prohibited.

Fencing can be an effective management tool for eliminating or reducing deer damage and, in many cases, may be the most effective damage abatement option. When attempting to protect large areas, permanent high-tensile wire (HTW) fences are recommended. These fences consist of a series of electrified smooth wires spaced about 8 inches apart that extend to an overall height of 10 ft. HTW fences are durable and long-lived but do require regular monitoring (to check voltage) and periodic maintenance (e.g., removal branches or other material that may shortout the flow of current). Temporary HTW electric fencing or fences that use polytape strands are available, but usually are better suited for use on smaller acreages or where protection is needed for only a short period of time. When using any form of electrified fencing, it should be charged at all times to prevent deer from becoming emboldened or gaining confidence from its lack of shocking during down times. Electric fences that have been baited with an attractant (e.g., peanut butter) demonstrate noticeable enhanced success over non-baited fences, as deer are more likely to develop an immediate association between the fence and its negative consequence when drawn in by baiting. The addition of cloth strips, flagging, and reflectors certainly increase the visibility of a fence, but these additions display only marginal improvement in efficacy over fences lacking such visual cues. Although other fencing alternatives exist, such as double-barrier fencing (2 rows of fence placed approximately 4 ft apart), heavy plastic fencing, and strands of monofilament line decorated with flagging tape streamers, none provide the level of protection or cost-effectiveness of a well-designed and properly installed and maintained electric HTW fence. It is important to note that no type of HTW fence will eliminate all penetration by deer. If absolute protection from deer is desired, the only fence design that can guarantee that outcome is a 10-ft tall (minimum) woven wire fence. However, in most situations, producers typically cannot justify the costs of procurement and installation of such a fencing system.

**Repellents** are products that have strong or repugnant tastes, odors, or a combination of both taste and odor. Those that animals find most offensive will encourage them to avoid the area being protected. There are 2 types of repellents: contact repellents and area repellents. Contact repellents are applied directly to vegetation or objects via spray, shakable powder, or brush. Area repellents are applied in the general vicinity of the object for which protection is desired and repellency is derived primarily by odor. Repellents can be expensive, based on initial cost of materials, but more so by the need for frequent reapplication. Rain eventually will wash a repellent off vegetation, even if a "sticker" is used. The level of attractiveness of a food resource to deer, the density of deer in the area, and

the availability of other natural foods in the area all will influence the effectiveness of repellents. Many repellents are labeled for use only on dormant vegetation or on non-consumable products, so growers must be sure to follow the manufacturer's instructions. Repellents used during the growing season must be applied frequently to keep pace with the emergence of new, but as yet unprotected, growth. Regardless of the type of repellent used, all repellents are intended to reduce, rather than eliminate, deer damage; repellents should be used in conjunction with other damage abatement techniques to maximize overall success.

**Reproductive abatement:** Although there is great interest in and much research being conducted on the use of contraceptives (chemicals given to female deer to disrupt reproductive behaviors), only specially trained wildlife professionals are permitted to administer this treatment (typically through use of a dart gun). To date, no effective reduction in population numbers, and thus a concurrent reduction in damage, has been achieved using contraceptives in free-roaming populations of deer. Success has been realized only in isolated contained populations where access to nearly all members of the population can be attained (*e.g.*, on islands, in confined city parks, etc.). This is a labor-intensive and costly strategy, and because individuals consistently move into and out of a population, it is extremely difficult to treat a sufficient number of individuals or to know which individuals already may have been treated. Research to improve fertility control methods is ongoing.

Trap and transfer involve trapping deer in a specific area and physically moving them to another location. There are several techniques for trapping deer, including box traps, Clover traps, netted cage traps, drive nets, drop nets, rocket nets, corral traps, net guns, and immobilization drugs delivered through a dart. This strategy is labor-intensive, costly, and impractical at large scales due to potentially poor survival of translocated individuals, a lack of suitable relocation sites, and the risk of spreading disease. Most states ban the translocation of deer due to concern about the spread of disease and the potential for injury to trapped animals. This practice may not be permitted in some jurisdictions (e.g., Virginia). Consult your local Wildlife Management Authority.

Trap and euthanasia involve trapping deer and euthanizing the animal according to methods approved by the American Veterinary Medical Association. Deer are baited to a trap site and captured using box traps, Clover traps, drop nets, or rocket nets. Once captured, deer are anesthetized and immobilized prior to euthanasia. Trap and euthanasia methods are labor intensive and more expensive than other management strategies. This practice may not be permitted in some jurisdictions (e.g., Virginia). Consult your local Wildlife Management Authority.

Because deer populations range over multiple parcels or farms, management of deer numbers often cannot be implemented effectively on a single property. Research clearly indicates that greater success in attaining population objectives can be achieved by developing and implementing a comprehensive **Community-Based Deer Management Program**, especially in environments where traditional population management methods are not an option. Under this program, the state Fish and Wildlife authority cooperates with municipal, county, and, if applicable, other federal agencies to provide technical assistance in developing alternative deer management options. Some options include employing baiting and sharpshooting, use of noise-suppressed firearms, and other methods that otherwise would not be legal under traditional hunting approaches. State authorities can issue permits to conduct special deer management activities in areas where regulated hunting is not possible or deemed safe. **This practice may not be permitted in some jurisdictions. Consult your local Wildlife Management Authority.** 

Regulated hunting involves the use of hunters to harvest deer in accordance with defined seasons, bag limits, and population objectives. Hunting legally takes place during any of the various deer hunting seasons (archery, muzzleloaders, shotguns, and general firearms) established by the state Fish and Wildlife authority. Regulated hunting is the most cost-effective and efficient method to manage deer populations and is the only effective means to manipulate deer numbers statewide. See your state Fish and Wildlife authority for details on when the regulated season is open. Many states offer additional deer tags ("bonus tags") to farmers who then distribute them to hunters who offer to harvest additional deer beyond what normally would be allowed on an individual's hunting license. Check with your local wildlife authority to see if this option is available.

**Permits to Shoot**, commonly referred to as a "Depredation Permit" or "Kill Permit," are issued by the state Fish and Wildlife authority to owners or lessees of land who are experiencing crop damage. These special permits are highly variable among jurisdictions, but, where available, allow growers a mechanism to manage damage situations during times of the year when the regulated hunting season is closed and "take" normally would not be allowed. Depredation permits can help regulate local deer populations, particularly in areas that receive only limited hunting pressure (*i.e.*, farms surrounded by residential properties). For more information or to apply for a depredation permit, contact your state Fish and Wildlife authority.

**Controlled hunts** combine conventional deer hunting methods with more stringent controls and restrictions on hunter activities. Participants in controlled hunts are chosen by various methods, ranging from selection by random

#### A. General Production Recommendations

lottery of interested licensed hunters to a more rigorous process involving assessment of hunting skill and weapon proficiency. Specific restrictions and controls applied to hunting activities depend upon the needs and concerns of landowners, elected officials, and other stakeholders, but usually will be similar to hunting regulations imposed during the normal deer hunting season.

### **Feral Hogs**

The appearance of feral hogs on the landscape likely is an unfamiliar threat that many commodity producers in the mid-Atlantic region have never experienced before. However, new populations of hogs are appearing and spreading rapidly and may prove to be one of the most serious vertebrate threats producers will face. Whether from direct foraging or rooting behavior, the amount of damage inflicted can be extensive and devastating in a short period of time, depending on the size of the sounder (*i.e.*, the family or social grouping) that takes up residence in the area.

Being an introduced, non-native species, the feral hog has no protection under wildlife or game laws in most states, so hogs may be taken by legal methods at any time where such restrictions do not exist. However, it can be difficult to distinguish true feral animals from domestic swine that recently may have escaped and still constitute the swine owner's property. Thus, in some states, population management and damage mitigation has become complicated by questions of ownership and the legalities related to the take of property - caution is urged before any hog removal action is implemented.

That said, growers confronted by the presence of feral hogs immediately should contact the USDA-APHIS Wildlife Services Office that serves their state and request assistance in devising an effective hog eradication plan. Trap and bait techniques currently have proven to be the most reliable and successful approach to manage hog populations, but such operations take time and persistence to achieve the desired outcome. Shooting alone often proves ineffective in that only a small number of hogs in a social group can be taken at once and those that escape quickly learn to avoid hunters in the future. Although on-going research on potential toxicants has been encouraging, registration of an approved material remains years away. At this time, keen observation, and attentiveness to the first sign of hog presence is imperative to stay ahead of the threat.

### Groundhogs

The most obvious signs of groundhog presence, aside from actually seeing the animal, are the entrances to a groundhog burrow system. Groundhog burrow systems are characterized by a large mound of excavated earth distributed about the main entrance and several discretely located secondary exits. The diameter of the main entrance may measure 10-12 inches. There are usually 2 or more additional entrances to a burrow system, and these secondary entrances usually will be well hidden. Although groundhogs prefer leafy green vegetable crops, they will utilize many different crops throughout the growing season. Seasonal or cyclic reproductive patterns may influence groundhog abundance and the extent of damage.

**Habitat modification**, such as thinning or removing dense vegetation that serves as protective cover, typically is not a feasible strategy for minimizing groundhog damage at the commercial scale of most farms, and rarely proves to be cost-effective.

**Exclusion** with fencing can be an effective short- or long-term strategy, depending on the type of fence and the size of the area to be protected. An electric wire placed 3-4" above the ground can deter groundhogs from entering a protected area. However, a determined groundhog eventually will dig under the wire and gain access to the area.

Woven mesh or chicken wire fencing provides a more permanent solution. Mesh openings should be < 2 inches, and the fence should extend at least 3 ft. above the ground. The top 15 inches of the fence should extend outward at a 45° angle to prevent individuals from climbing over the top. To prevent groundhogs from digging under the fence, the bottom edge of the fence should be buried at least 10 inches beneath the ground, with an additional 6-8" section bent outward at the bottom of the trench. Groundhogs are excellent climbers, so fence posts should be placed on the inside of the fence and greater deterrence has been achieved where the fence material is not drawn taut or rigid, but instead left somewhat loose.

**Fumigants** are effective in reducing groundhogs. Gas cartridges (sodium nitrate) currently are registered for this purpose. Ignited gas cartridges are placed in the burrow system after all but the primary entrance are sealed. As the cartridge burns, thick fumes are emitted and fill the burrow system. Burrows can be treated with gas anytime of the year, but this method is most effective in the spring before the first litter of young emerges. Gas cartridges are a General Use Pesticide (GUP) and can be purchased at most farm supply stores. A note of caution when using gas cartridges — because the gas cartridge must be ignited for proper use, a fire hazard does exist. Therefore, gas cartridges should not be used in burrows located under wooden sheds, buildings, or near combustible materials.

New resident animals may recolonize an empty or recently vacated burrow system, so continued vigilance is recommended.

Aluminum phosphide tablets, placed deep inside the main burrow entrance, are another type of fumigant that can provide effective groundhog control. The tablets react with the moisture in the soil, creating hydrogen phosphide gas. Soil moisture and tightly sealed burrow entrances are important for the fumigant to be used effectively. The tablets are approved for outdoor use on non-cropland and orchards. Aluminum phosphide should not be used within 15 ft of any occupied building or in areas where gas could escape into areas occupied by animals or humans. Aluminum phosphide is a Restricted Use Pesticide (RUP) and can be applied only by a certified pesticide applicator.

**Trapping** is effective in removing particularly problematic individuals. However, new groundhogs from the surrounding area quickly will reoccupy the territory. Steel leg-hold traps are illegal in some states, so check with your state wildlife agency to determine what is legal. However, a medium-sized live trap baited with a variety of baits (*e.g.*, lettuce, apples, or fresh beans) can attract a groundhog's attention if placed close to the burrow entrance. Traps should be placed at main entrances or along major travel corridors and checked at least once every 24 hours. Once captured, the groundhog may be killed humanely or released elsewhere on the property. If the groundhog is to be released, many states regulate where and how the live animal is to be handled. No releases are allowed on federal, state, county, or municipal land. **This practice may not be permitted in some jurisdictions** (*e.g.*, **Virginia**). **Consult your local Wildlife Management Authority.** 

**Shooting** groundhogs that are damaging crops or farmland is approved at any time of the year. Although groundhogs are considered a game species in some states (it is a "nuisance species" in VA), farmers do not need a valid hunting license to shoot nuisance groundhogs on their own property. Growers should verify with the state wildlife agency which weapons are legal for this purpose in your state.

### **Rabbits**

Rabbits can damage vegetation by clipping branches, stems, and buds. Damage may become especially pronounced during periods of heavy snow or in the spring when plants are emerging from the ground. Vegetation that has been clipped by rabbits is characterized by a cleanly snipped, 45° angle cut at the point of damage. Rabbit tracks and their pelleted scat often are found in areas of recent damage.

Growers should adopt **cultural practices** and conduct **habitat modification** to maintain well-groomed plots and eliminate brush piles, heavy vegetation, and other cover in and adjacent to crop production sites that serve as nesting and hiding sites. However, removal of such cover may be detrimental to other desirable wildlife species that also depend on brush piles for protection or shelter. Habitat modification techniques that enhance the success of rabbit predators (*i.e.*, fox, coyote, and raptors) will help regulate rabbit numbers. Planting alternative crops in adjacent tracts has been suggested as a means to deter rabbits from high-value crops, but this approach typically serves to attract or support higher numbers of rabbits.

**Exclusion** of rabbits through use of fencing can be effective. A 2-foot high fence consisting of 1-inch or smaller mesh and constructed of any metal (rabbits will gnaw through plastic) will eliminate most rabbit damage. To prevent rabbits from accessing snow-covered fields, consider increasing the height of the fence to accommodate the effect of deep snow. The bottom of the fence should be buried 12 inches in the ground and bent outward away from the crops at a 90° angle. Larger areas can be protected with "hot" double-strand electric fencing, with the lower strand set close to the ground (*i.e.*, within 2-3 inches) and the second strand 2-4 inches above.

Rabbit guards made of metal wire with ¼- to ¾-inch mesh may be effective in protecting individual high value specimens. Hardware cloth can also be used. Rabbit guards should be placed 1-2 inches away from the plant. Do not allow debris to accumulate inside these screen guards as this creates an ideal environment for borer infestation and may attract voles. All guards should be anchored to the ground.

**Miscellaneous methods:** Harassment techniques, such as dogs and motion detector activated water sprayers, provide only short-term protection. Contact (*e.g.*, thiram-based) and area (*e.g.*, naphthalene) repellents have been used for rabbit control with variable effectiveness; however, most rabbit repellents are not approved for use on foods grown for human consumption, so check the product label and active ingredients before use. Rabbits are classified as a game species and, as such, can be hunted during open rabbit seasons. Finally, trapping rabbits (but excluding relocation and release of captured animals on property not owned) may be a viable option if damage is not too extensive. Consult the state Wildlife agency prior to implementing any hunting or trapping program to assure compliance with existing regulations.

### **Voles**

It is important to determine which species of vole occurs in your crop production sites. Vole species most associated with depredation issues in the Mid-Atlantic region are the **meadow vole** (*Microtus pennsylvanicus*) and the **woodland vole** (*Microtus pinetorum*). Meadow voles, also called meadow mice, are about 5½ to 7½ inches long, with fur that ranges from gray to yellow-brown with black-tipped hairs; they also display a bi-colored tail. Woodland voles are about 4-6 inches long, have red-brown fur, and a tail about the same length as the hind foot. Vole populations are cyclic, where cycle peaks last approximately 1 year before the population abruptly crashes. It is during these peak times where the potential for significant crop damage is greatest.

Because voles remain active year-round, the damage they cause to crops can occur at any time, depending upon the crop. In vegetable crops, damage usually occurs in spring, as young plants are emerging. Voles are generalist herbivores, so they feed on roots, shoots, tubers, leaves, and seeds of many different plants. Meadow voles spend more time above ground than do woodland voles, but both species inflict serious damage by feeding on the subsurface root systems of plants. Above ground damage frequently consists of gnawing and girdling of the main stems of woody perennial plants or the sprouts and suckers that emerge from the base of such plants. Meadow voles construct surface runways (approx. 1½ to 2 inches wide) under or within the accumulated organic matter and duff layer that exists in fields; these runs often terminate at a 1" diameter wide hole that drops into an underground burrow network. In contrast, pine voles remain underground and inflict damage in the form of root girdling, which often goes unnoticed until severe damage already has occurred, and the plant is in rapid decline. Both species are known for constructing burrows that follow trickle irrigation lines or areas where the soil has been loosened by mechanical planters.

Cultural practices and habitat modification measures are helpful in deterring vole populations. Voles avoid areas with few food resources and little protective cover. Control of ground vegetation with herbicides, mowers, or disking is effective, although voles will travel under snow cover in these areas. Herbicides are the preferred method to eliminate sod. Cultural practices that reduce the amount of organic litter around plants are essential. All areas should be kept clear of debris, stored objects (such as bags, boxes, pruned branches) because these items provide protection to voles and can hinder mowing and proper bait placement. Plastic or synthetic weed barriers will encourage the establishment of vole populations, so use of these materials should be avoided. A final close mowing of the row middles, after harvest, should be utilized annually to further reduce habitat and cover for rodents and to enhance the effectiveness of natural predators (such as hawks and owls).

**Exclusion methods** are feasible only at small scales and to protect high-value crops. Hardware cloth or woven wire fences ( $\leq \frac{1}{4}$  inch) can be installed to a height of 1 ft. above ground and buried to completely contain the rooting system of the plant. There are some newer products composed of sharp-edged rock or pumice granules that can be used to line the planting hole and will act much like a barrier against digging. This requires significant hand installation, so an analysis of cost-effectiveness is necessary before considering such methods.

**Repellents** that contain predator urine (coyote and fox) have demonstrated limited effectiveness in reducing vole numbers, primarily through the effects of stress on production rates. However, repellents are expensive and offer only short-term relief from damage. Repellents that contain thiram and capsaicin are not approved for use on plants grown for human consumption.

**Trapping** may be useful only where vole damage is localized (<1 acre). Place snap traps perpendicular to the runway with triggers in the runway at a frequency of 2 to 3 traps per runway. All traps should be covered by a weighted box or pail to prevent non-target captures. Multiple-catch mouse traps also have been used to trap voles. Because the trap holds multiple individuals, fewer traps are necessary. In addition, non-target animals can be released unharmed. Bait multiple-catch trap entrance points with seed. If a trap is unsuccessful for 2 consecutive nights, move the trap to another location.

**Toxicants** often are the preferred method used to control large vole populations and such strategies typically use toxicants that are classified as Restricted Use Pesticides (RUP); these products can be applied only by a pesticide applicator who possesses both a general applicator certification and the advanced certification for vertebrate application (Category 7D). In most cases, voles must feed on treated baits multiple times to sustain a lethal dose. Therefore, properly located bait stations (*i.e.*, within an area of current infestation) must be stocked and maintained to ensure success.

Zinc phosphide is a single-dose RUP available as a concentrate or in pelleted or grain bait applications. Because of its noticeable garlic odor and taste, voles eventually may shy away from or avoid bait stations stocked with ZP. Pre-baiting stations with untreated food for 2 to 3 days prior to applying the pesticide may increase success.

Anticoagulants also can be effective in controlling vole damage. However, anticoagulant baits are slow acting and may take up to 15 days to be successful. Furthermore, most anticoagulants require more than one feeding for maximum effectiveness.

To avoid danger to non-target species, the use of bait stations is recommended and may be required in some states. Broadcasting toxicant baits across the ground surface, or placing these baits in piles on bare soil, is not allowed. Placing bait beneath asphalt shingles or tires cut in half and used as bait stations may be an acceptable practice under some state Pesticide Laws. However, bait rarely stays dry and can lose efficacy when coming in contact with moist soil. In-furrow placement of zinc phosphide pellets is recommended for corn and soybeans under a no-till management system. Hand placement of baits directly in enclosed runways and burrow openings within the tree drip line is essential for woodland vole control because of their subterranean behavior.

To ensure the legality of using a particular toxicant in your state, contact your state's Pesticide Control Program. As with all use of toxicant products, follow the product's labeling guidelines explicitly.

### 12. Pollination

Seed and fruit production in many vegetable crops is dependent on pollen transfer within or between flowers. In most cases, pollen transfer is accomplished by insects such as bees or flies, and it is often beneficial to release pollinating insects into the crop during the flowering stage to achieve desirable fruit set and mature quality. Some crops like cucurbits require multiple pollination events for normal fruit development. The size and shape of a mature fruit is usually related to the number of seeds, and each seed is the result of a pollination event. Generally, as the number of bee visits increases there will be an increase in fruit set, number of seeds per fruit, fruit weight, and improved fruit shape. In strawberries, sufficient pollination also results in fruits with a longer shelf life and better color. Delay in pollination affects the timing of fruit set, while lack of adequate pollination usually results in small or misshapen fruit in addition to low yields. Even some crops that are capable of self-pollination (*e.g.*, eggplant, lima beans, okra, peppers) often benefit from pollen transfer by insects.

### **Integrated Crop Pollination**

Bees are the most important group of insects for crop pollination. Today's approach integrates managed and wild bee species. More information is available in several online resources, *e.g.*, "What is Integrated Crop Pollination<sup>1</sup>", "The Integrated Crop Pollination Project<sup>2,3</sup>", "Integrated Crop Pollination for Squashes, Pumpkins and Gourds<sup>4</sup>", "Ensuring Pumpkin Pollination<sup>5</sup>", and Penn State College of Agricultural Sciences Center for Pollinator Research<sup>6,7</sup>. [1https://youtu.be/yMP5dTDRi6g, 2http://icpbees.org/tools-for-growers/, 3https://vimeo.com/101962669,

<sup>4</sup>http://icpbees.org/wp-content/uploads/2014/05/Integrated-Crop-Pollination-for-Cucurbita-crops.pdf,

European honey bees (*Apis mellifera*) and commercial bumble bees are most used for managed pollination services because they can be moved. Populations of wild bees can also be important for vegetable pollination. Wild bees include bumble bees (*Bombus* species), the squash bee (*Eucera pruinosa*), orchard bees (*Osmia* species), and many species of solitary bees, most of which nest in soil. Surveys of wild bees reveals over 500 species in the mid-Atlantic U.S., but not all will necessarily be visiting any given crop. The community of managed or wild bees visiting a crop varies among crops and can be influenced by other flowering plants competing for these same bees.

Activity of managed or wild bees on crop flowers at the correct time will greatly enhance pollination. Individual cucurbit and strawberry flowers are usually open and attractive to bees for a day or less. The opening of the flower, release of pollen, and commencement of nectar secretion normally precede bee activity, and the timing is coordinated with receptivity of the stigma. Pumpkin, squash, and watermelon flowers normally open around daybreak and close by noon, whereas cucumber, strawberry, and muskmelon flowers generally remain open the entire day. Pollination usually takes place on the day the flowers open due to the short periods of pollen viability and stigmatic receptivity.

Activity and behavior vary with the species of pollinator. Bumble bees are active over a wide range of weather conditions and can tolerate foraging in cooler temperatures. Honey bee activity is determined to a great extent by weather and conditions outside the hive. Honey bees rarely leave the hive when the outside temperature is below 55°F (13°C). Flights seldom intensify until the temperature reaches 70°F (21°C). Wind speed in excess of 15 mph seriously impedes bee activity. Cool, cloudy weather and threatening storms greatly reduce honey bee flights.

<sup>&</sup>lt;sup>7</sup>https://ento.psu.edu/research/centers/pollinators/resources-and-outreach/resources-for-growers]

#### A. General Production Recommendations

Squash bees are active soon after sunrise in July and August. Most of the feeding of female squash bees is completed by midmorning (9 or 10 AM) after which they return to their nests in the soil. Male squash bees will continue to feed on flowers for a longer time frame, often overnight.

Populations of wild bee species vary in their abundance from year to year. Regular pesticide applications may reduce the abundance and diversity of these pollinators, and some agricultural practices such as tillage may destroy wild bees that nest in the soil. The implementation of conservation tillage practices may reduce nest damage.

Some states have completed or are in the process of implementing State Managed Pollinator Protection Programs (MP3s) (see section D 6.1.). Consult your State Apiarist (Table A-6) or the Department of Agriculture for your State requirements.

**Table A-6. State Apiarist Contact Information** The state regulatory agency, state apiarist and the web link to the managed pollinator protection plan made available by each state agency. New Jersey has recognized previous pollinator protection measures that can be found on the bee inspection site linked below.

### **Delaware Department of Agriculture,**

Emily Wine (emily.wine@delaware.gov),

https://agriculture.delaware.gov/wp-

content/uploads/sites/108/2017/12/DelawarePollinatorPlan2016.pdf

### **Maryland Department of Agriculture**,

**Cybil Preston** (cybil.preston@maryland.gov),

https://mda.maryland.gov/plants-pests/Documents/MP3-Pollinator-Plan.pdf

### New Jersey Department of Agriculture,

Meghan McConnell (Meghan.McConnell@ag.nj.gov),

https://www.nj.gov/agriculture/divisions/pi/prog/beeinspection.html

### Pennsylvania Department of Agriculture,

Karen Roccasecca (kroccasecca@pa.gov),

https://ento.psu.edu/pollinators/publications/p4-introduction

Virginia Department of Agriculture and Consumer Services,

**Keith Tignor** (*keith.tignor*@vdacs.virginia.gov),

https://www.vdacs.virginia.gov/pdf/BMP-plan.pdf

### West Virginia Department of Agriculture,

**Shanda King** (*sking@wvda*)

https://agriculture.wv.gov/SiteCollectionDocuments/WVPollinator.pdf

### **Commercially Available Honey Bees**

For crops readily visited by honey bees, the most reliable way to ensure pollination is to own or rent strong colonies of European honey bees from a reliable beekeeper. European honey bees are the primary managed pollinators because colonies with large populations can be easily moved to the field each year. With the arrival of parasitic honey bee mites (mainly *Varroa destructor*) along with likely impacts of pathogens, insecticides, and fungicides, the numbers of overwintering European honey bee colonies has significantly decreased in the last 20 years. Abundant colonies of feral honey bees (wild colonies nesting in trees or other cavities) are now uncommon to rare in most areas, and beekeepers are losing large numbers of colonies to mites, disease, and other stress factors. As a result, fewer beekeepers are providing honey bee colonies for pollination services, and some colonies may be of marginal quality for pollination. The Mid-Atlantic Apiculture Research and Extension Consortium is a regional group focused on addressing the crisis facing the beekeeping industry (https://canr.udel.edu/maarec/about-2/). Additional relevant websites are the Bee Informed Partnership (https://beeinformed.org/), the Center for Pollinator Research (http://ento.psu.edu/pollinators), and the Honey Bee Health Coalition (https://honeybee healthcoalition.org/).

A brief introduction to best management practices for honey bees can be found at <a href="https://honeybeehealthcoalition.org/hivehealthbmps/">https://honeybeehealthcoalition.org/hivehealthbmps/</a>. Best practices include: (1) Locating colonies in areas with sufficient flower forage and protected from exposure to sunlight (an east or southeast hive entrance encourages bee flights); (2) Elevating the colony to have the front entrance free of grass and weeds; (3) Allowing a clean water supply within a quarter mile of the hive.

The number of colonies per acre for adequate pollination varies with location, attractiveness of the crop, density of flowers, and length of blooming period, colony strength, and competitive plants in the area. In vine crops and

strawberries, recommendations are 1 to 2 colonies per acre, with more hives required for higher density plantings. **To ensure adequate quality and numbers of honey bee colonies, growers should:** 

- Contact beekeepers early. Colonies may be in short supply. If you do not have a past relationship, make initial contact with the beekeeper the previous fall. Beekeepers usually assess the survival and strength of their colonies from mid-February to mid-March. Requests for hive relocation should be given 48 hours or more in advance. Some states have employed a hive registration program or an online registration tool that can help applicators locate and contact nearby beekeepers. Check with the appropriate agency in your state, or contact you state apiarist for more information (Table A-6).
- Have a written and signed contract between the grower and the beekeeper. This will ensure that enough pollinators are provided and that beekeepers are protected from pest control practices that may injure bees. The contract should specify the number and strength of colonies, rental fee, time of delivery, and distribution of bees in the field, as well as a plan to manage weeds that may act as competitive bloom. A sample contract is at <a href="http://edis.ifas.ufl.edu/aa169">http://edis.ifas.ufl.edu/aa169</a>.
- Obtain an adequate number of colonies. This varies among crops, location, attractiveness of the crop, density of the flowers, length of the blooming period, colony strength, and competitive plants in the area. A rule of thumb is to start with one colony per acre and adjust from there. Areas well populated with wild bees will not need as many rented honey bee hives.
- Obtain bees at the appropriate time. For melons, cucumbers, squash and strawberries, honey bees should be moved in when the crop is flowering adequately to attract bees. Competing food sources from other flowers (*e.g.*, dandelions), should be eliminated by mowing, cultivation, or herbicides (prior to bees being moved there).
- Locate colonies for maximum effect. Place colonies in groups of 4 to 8 in favorable locations throughout the farm or field to provide an even distribution of the bees. In large fields, pollination is effective if groups of 10 to 20 hives are distributed in sunny, wind-protected spots. Bales of straw or packing boxes stacked behind colonies offer wind protection. Be aware of the pollination requirements of your specific varieties. Some varieties may require "pollenizers" (sources of viable pollen for sterile varieties) to achieve adequate fruit set. Bees must be located to that they will encounter the pollenizers and carry their viable pollen to the production varieties.
- Rent honey bee colonies that are healthy and contain a large enough population to do the job. Packaged bees (bees purchased through the mail) and small hives are inferior to strong, overwintered colonies. Two weak colonies are not equal to one strong colony. However, in some areas, colony loss has been so high that it may not be realistic to exclusively rely on overwintered colonies for pollination services. More information is available at: <a href="https://beeinformed.org/citizen-science/loss-and-management-survey/">https://beeinformed.org/citizen-science/loss-and-management-survey/</a>.
- Consider the use of bee attractants. Sugar-based attractant sprays are generally ineffective. Bees collect the sugar off the leaves, usually without visiting flowers. Although this brings more bees into the field, supplemented pollination does not necessarily occur, and the sugar may serve as a medium for sooty molds. Other attractants containing bee derived communication pheromones, such as geraniol, have proven more successful, but further testing is needed. One of the most promising attractants, "Fruit Boost", contains honey bee queen mandibular pheromone. U.S. distributors of "Fruit Boost" are in the Pacific Northwest. For more information, contact Phero Tech, Inc., 7572 Progress Way Delta, BC, Canada V4G 1E9; phone: 604-940-9944; fax: 604-940-9433.

### Honey bee colony size and strength can be assessed in several ways:

1. Inspect hives: This method is most time-consuming, but also most accurate. Colonies used for springtime pollination should have at least: a laying queen, 1½ or 2 stories (hive bodies or boxes) and 4 to 6 frames of brood, and enough adult bees to cover 6 to 8 frames. These are minimum requirements. Stronger colonies with larger populations make superior pollination units and may command a higher price. As these stronger colonies are opened, bees will "boil out" or cover the tops of the frames. When smoked, however, the bees move down onto the frames and may not cover the frame tops. In this case, the frames themselves should be covered with bees. Note that there will be some variability in the quality of the colonies you rent. Generally, a group of colonies where 10% fall below the minimum standard is acceptable if also 10% are above the minimum standard. Also, for a variety of reasons, some colonies may become queenless for a time; however, if these colonies meet all the other minimum requirements, they still will be effective pollination units.

You can request hives to be inspected. In most states this is a general requirement for sale, and interstate transport, see Table A-6 for your state apiarist contact information. Requests should be made as early as possible to facilitate scheduling. The beekeeper will be informed if an evaluation is requested by the grower. Colonies are inspected to determine the colony size (number of supers), the presence of a laying queen, the number of frames of

#### A. General Production Recommendations

brood and adult bees, and the presence of disease and parasites. At least 10% of the colonies in an apiary, or a minimum of 5 colonies, are selected at random for inspection. Inspected colonies are identified by sticker. If selected colonies are banded or stapled, these are not refastened by the inspector. A copy of the evaluation report is given to both the grower and the beekeeper.

**2. Assess traffic at hive entrance**: This method is less time-consuming but also less accurate. On a calm, warm (70-80°F, 21-27°C) day between 11 AM and 3 PM, bee traffic at hive entrances should be heavy. During a one-minute observation period, strong colonies should have 50-100 or more bees arriving and leaving the hive. Bees also should be seen arriving with pollen pellets on their back legs. In weak colonies, fewer than 40 bees will be seen arriving and leaving per minute. Colonies that are being used for summer pollination should have heavier traffic at the hive entrance.

Another crude way to assess colony strength is to observe entrances when temperatures are cool (55-60°F, 13-16°C). In strong colonies, flights will be observed at these cool temperatures, but in weaker colonies bees rarely fly when temperatures are below 60°F. Honey bees very rarely fly when the temperature is below 55°F.

**3.** Assess bee density on the crop: This method allows you to assess the contribution of feral or other honey bee colonies in the area in addition to rented bees. If you are using rented colonies, however, this method tells you little about the quality of the bees. We suggest that if you use this technique and find that the number of bees on the crop is small, you then use options (1) or (2) to assess colony strength before renting additional bees.

**4 Additional information:** Other sources of information for bee guides in your area are:

- State of NJ Department of Agriculture at: http://www.state.nj.us/agriculture/divisions/pi/
- The Virginia Fruit Web site at: http://www.virginiafruit.ento.vt.edu/VAFS-bees.html
- NCAT ATTRA Sustainable Agriculture at: https://attra.ncat.org/
- Farm Management for Native Bees, A Guide for Delaware at: https://agriculture.delaware.gov/wp-content/uploads/sites/108/2017/12/FarmManagementforNativeBees-AGuideforDelaware.pdf
- Managing Alternative Pollinators, A handbook for Beekeepers, Growers and Conservationists, SARE Outreach at: https://www.sare.org/resources/managing-alternative-pollinators/

### **Commercially Available Bumble Bees**

Common Eastern bumble bee (*Bombus impatiens*) colonies may be purchased commercially to use as pollinators in vegetables and small fruits. The behavior, physiology and morphology of bumble bees make them ideal pollinators because of the speed at which they transfer pollen, the efficiency with which they gather pollen within various crops, and their ability to fly in adverse weather for longer periods of time. Bumble bees can also "buzz" pollinate, vibrating their wing muscles at a frequency that dislodges pollen from the flower, a technique not seen in honey bees. Due to their robust body size bumble bees begin foraging earlier and end later in the day and at lower temperatures. Bumble bees are effective in greenhouse and high tunnel settings to pollinate tomatoes and strawberries. They also have been successfully used for field pollination in blueberries and watermelon. However, in pumpkins, efforts to increase pollination by adding commercial bumble bee colonies is not always successful, perhaps due to the presence of adequate wild bee (wild bumble bee or squash bee) populations.

Place bumble bee colonies in the field after crops have begun to bloom. Bees that have found unintended forage in the beginning of the season are likely to continue to forage on this unintended source, especially if it is more favorable than the intended crop.

Follow instructions provided by the supplier. Give the allotted time before opening up the colonies for the first time. Although bumble bees will need to excavate from natural enclosures in order to begin foraging, colonies should be given at least 30 minutes to settle after being handled during shipment and placement. Check each colony 2-3 hours later to ensure that the bees have successfully released and exited the nest. On occasion, bees are not released successfully and will need to be cut out.

Growers are urged to reduce each bumble bee colony entrance to one open hole at least two hours before each pesticide application. This will allow bumble bees to return to the hive and be kept in the colony to decrease exposure to pesticides. Bumble bees accumulate pesticides very easily within the wax and their bodies.

Place bumble bee colonies under shade to increase their productivity and longevity. Units placed in natural shade (along forest/field edges) or fitted with a shade structure last longer and are significantly more productive than those in full sunlight, especially during the warm summer months. Bumble bees constantly and actively strive to keep their colony temperature at around 86°F (30°C). Colonies exposed to direct sunlight use more energy for colony cooling.

Bumble bee colonies should be placed as far from honey bee hives as possible, especially when crops are not in bloom. When forage is low, colonies of pollinators should be more than 1 mile apart. Honey bees are very resourceful, and a bumble bee colony is a great source of pollen and nectar. If surrounding forage is low or not agreeable to honey bees, bumble bees will be susceptible to honey bee pollen theft resulting in weakened honey and bumble bee colonies. Bumble bees may be transferred to another field for additional pollination services throughout a season. Before moving, close the plastic opening tab to the one-hole open position. Allow forager bees at least two hours to return to the colony. The bumble bee colony may then be transferred to another site.

Follow the supplier's recommendations for number of hives to use in a particular crop. Commercial bumble bee hives live for of 6 to 12 weeks and must be replaced each year. Dispose of bumble bee colonies in a timely and humane fashion. There is a risk of commercial bees breeding with native populations. Commercial bumble bees are mass reared, and therefore have less genetic diversity than the wild bees. The genetic integrity of wild bees is important because it allows for adaptation to a wide variety of environmental conditions and various pathogens that they may encounter. Disposal of commercial colonies may also minimize potential transmission of pathogens.

#### Wild Bees

Many wild bees, including squash bees (*Eucera pruinosa*), multiple bumble bee species (*Bombus* sp., predominantly *Bombus impatiens*), orchard bees (*Osmia* sp.) and an assortment of other solitary bees (sweat bees, mining bees) are excellent crop pollinators. In the mid-Atlantic regions, wild pollinators have provided sufficient pollination for small, diversified farms located in complex landscapes that include wood lots and unmanaged (fallow) lands in close proximity. The landscape can strongly influence bee populations through the availability of nesting substrates (open soil, fallen logs, abandoned rodent burrows). In diversified farmscapes with a history of growing cucurbits, bumble bees and/or squash bees have provided sufficient pollination to pumpkins regardless of whether managed commercial bees were present. Landscapes utilizing conservation tillage tend to have higher populations of squash bees, presumably due to less habitat disruption.

Availability of additional food resources in nearby wild lands or a diverse (flowering) cropping system can help support wild bee populations throughout the growing season. The USDA National Resources Conservation Service is building efforts to supplement farms with perennial plantings (pollinator strips) or cover cropping schemes designed to provide timely floral resources.

Wild bumble bees live in colonies founded by a queen. The workers, who are daughters of the queen, do the foraging, brood-rearing and defend the nest. New queen bumble bees (called gynes) emerge from their natal nest in late summer or autumn. Each gyne will mate, forage, and then hibernate through the winter in a small, insulated cavity. In the spring the gyne will emerge and search for a larger cavity to establish her nest in such as an old rodent nest or beneath clumps of bunchgrass. Colonies will increase in numbers over the spring and summer, reaching a peak of 250-450 individuals (in *Bombus impatiens*) before producing new gynes and males. These new reproductive individuals will disperse and start the cycle over, while their natal colony dies out, leaving the gynes as the only carry-overs to the next year.

Most native bees do not live in groups like honey and bumble bees. Each female solitary bee establishes her own nest which may be in the ground, an old beetle burrow in wood, or in a pithy stem (elderberry or brambles). Each female gathers pollen and nectar and feeds nest cells, making a pollen ball and laying a single egg in each cell. She repeats this process many times over the duration of her life and will die before her offspring mature. The offspring overwinter in the cell within the nest, emerging the following spring or summer. Female solitary bees are reliable pollinators, visiting many flowers in their lifetime.

Snags or brush piles, along with undisturbed tall grassy areas, provide nesting sites for tunnel-nesting bees and bumble bees. Hedgerows, shelterbelts, and windbreaks containing flowering trees and shrubs can provide nesting habitat for bees as well as food. Deep soil tillage can block or harm ground-nesting bees.

Bees can vary greatly in their foraging range depending on body size and resource availability. Large species like bumble bees can fly long distances, but probably forage within 1 to 3 miles from the colony. Most species stay closer to their nest, no farther than about 0.5 mile. When resources are plentiful, bees are more likely to forage over shorter distances. It may be advantageous to manage farmscapes with these pollinators in mind, reserving bee habitat to benefit the crops and surrounding landscape.

### Information for managing wild bees, along with the biology of relevant species can be downloaded at:

• Farm Management for Native Bees, A Guide for Delaware at: https://agriculture.delaware.gov/wp-content/uploads/sites/108/2017/12/FarmManagementforNativeBees-AGuideforDelaware.pdf

#### A. General Production Recommendations

- Using integrated crop pollination for pumpkins and squash:
- http://icpbees.org/wp-content/uploads/2014/05/Integrated-Crop-Pollination-for-Cucurbita-crops.pdf.
- Squash Bees: https://www.fs.fed.us/wildflowers/pollinators/pollinator-of-the-month/squash\_bees.shtml,
- and https://content.ces.ncsu.edu/squash-bees-in-the-home-garden
- Squash Bee Biology, Biology and Pollination Services of the Squash Bee, *Eucera (Peponapis) pruinosa* at: https://lopezuribelab.com/squash-bee-biology/
- Managing Alternative Pollinators, A handbook for Beekeepers, Growers and Conservationists, SARE
   Outreach at: https://www.sare.org/resources/managing-alternative-pollinators/

#### Collections of resources are compiled at:

- The Integrated Crop Pollination Project, Resources for Growers: http://icpbees.org/tools-for-growers/
- The Center for Pollinator Research: http://ento.psu.edu/pollinators/information-for-growers

There is ongoing research to determine whether reliance on wild bees will be adequate for pollination of large acreages grown for commercial production. The Xerces Society provides guidelines for developing landscapes and farmscapes that encourage conservation of communities of pollinators at:

http://www.xerces.org/pollinator-conservation/.

#### **Recommendations Related to Pesticides and Bees**

All bees are vulnerable to many chemicals used to control insects, pathogens, and weeds. If insecticides are applied, select those that give effective control but pose the least danger to bees (see chapter F Insect Control tables in this guide, or Tables D1-D3 in the Mader handbook listed above). **Apply pesticides at dusk when the bees are not actively foraging and avoid spraying crops adjacent to foraging bees.** Give the beekeeper a 48 hour notice so that precautions can be taken to protect the hives.

#### READ THE LABEL AND FOLLOW THE LABEL DIRECTIONS

- Know the pesticides you are using and their toxicity to bees. Check the bee advisory box (**Figure A-1**).
- Systemic seed treatments may result in residues in nectar and pollen. However, residues tend to be much lower from seed treatments compared to foliar treatments.
- Never use an insecticide on a flowering crop or on flowering weeds if bees are present.
- Flowering time varies among varieties. Bees pollinating one variety or crop may be at risk while another postbloom crop or variety is being treated. Also, bees may be visiting flowering weeds in and around crops. Be aware of these situations and avoid the pesticide application if there is risk of drift onto blooming crops and weeds if bees are present. If a spray must be applied, use the least toxic material and apply late in the day or at night when bees are not foraging
- Avoid pre-bloom pesticides just before bees are brought onto a crop. If one is needed pre-bloom, select a material with lower bee toxicity and apply only when bees are not foraging, preferably late evening.
- Do not apply pesticides post bloom until after managed colonies are removed.
- Honey bees need water for temperature regulation and brood production. Provide a clean water supply near
  the hives. Keep wheel ruts and areas around the sprayer fill point drained to eliminate a possible insecticideladen water source.
- Many fungicides are known to interact antagonistically with insecticides, which can lead to higher toxicity to bees. Avoid fungicide application on flowering crops when bees are present.
- Give beekeepers 48 hours' notice to allow for the movement of bees onto or off the crop.
  - Online resources about pesticides and bees can be found at the following website:

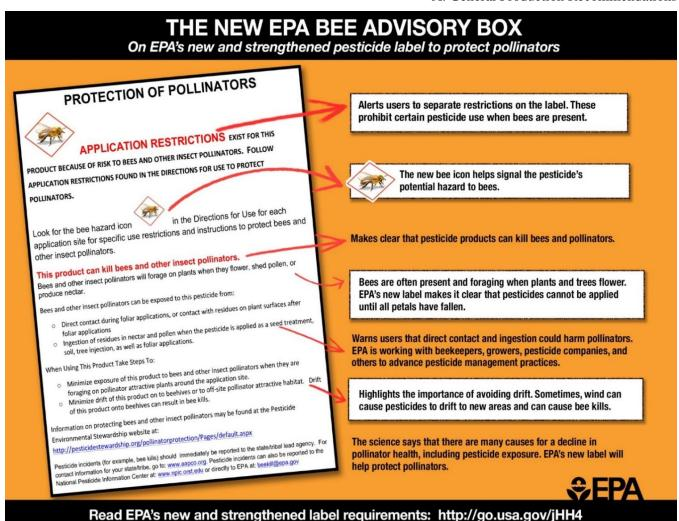
https://pesticidestewardship.org/pollinator-protection/.

Information about toxicity of organic pesticides to bees can be found at the following website:

http://www.xerces.org/publications/guidelines/organic-pesticides

#### Figure A-1. The Environmental Protection Agency Bee Advisory Box. (next page)

All growers should become familiar with EPA's new pollinator protection labeling guidelines and bee advisory box which can be found at <a href="https://www.epa.gov/pollinator-protection/new-labeling-neonicotinoid-pesticides">https://www.epa.gov/pollinator-protection/new-labeling-neonicotinoid-pesticides</a>.



## 13. Food Safety Concerns

Reports of foodborne illness attributed to consumption of fresh fruits and vegetables have increased. Unlike processed foods, fresh fruits and vegetables are not heat-treated to eliminate potentially harmful microorganisms. Larger and more centralized farming and improved storage methods have resulted in the distribution of produce over vast geographic areas. Raw fruits and vegetables are also handled more frequently in the distribution chain. Cases of foodborne illness that once were limited to localized areas can now be spread over many states or countries. In addition, new minimal processing technologies have brought to the marketplace, for example fruits and vegetables that have been washed, peeled, and cut into convenient ready-to-eat products. Since these products are subject to more handling and typically are not heat-processed to eliminate harmful bacteria, they are at a greater risk of becoming contaminated and subsequently leading to foodborne illness. Most fresh fruits and vegetables are grown, harvested, and packed under safe and sanitary conditions. However, several highly publicized cases of foodborne illness have been associated with consumption of lettuce, salad mixes, green onions, tomatoes, sprouts, cantaloupe, cabbage, cucumbers, herbs and carrots. Implicated in most of these outbreaks have been the human pathogens: Salmonella enterica, Escherichia coli O157:H7, Listeria monocytogenes, and Shigella bacteria; Cryptosporidium and Cyclospora parasites; and Hepatitis A and Norovirus viruses.

In response to increasing concerns about the safety of fresh produce grown in the United States, the Food and Drug Administration (FDA) published "The Guide to Minimize Microbial Food Safety Hazards for Fresh Fruits and Vegetables" in 1998. This guide is intended to assist growers, packers, and shippers of unprocessed or minimally processed fresh fruits and vegetables by increasing awareness of potential food safety hazards and

#### A. General Production Recommendations

providing suggestions for practices to minimize those hazards. Many Internet resources on food safety are also available that feature updated information from this guide and other sources.

In 2002, the United States Department of Agriculture (USDA) developed an audit/certification program known as "Good Agricultural Practices" (GAPs) to verify conformance to the 1998 guide. This is a voluntary program, although an increasing number of distribution networks are mandating GAPs or Harmonized Audit certification from each participating grower.

More recently, in 2011, the Food Safety Modernization Act (FSMA) was signed into law. There are seven sections to FSMA with the Produce Safety Rule applying to many growers and packers. The final Produce Safety Rule (under FSMA) was released November 2015, with the first compliance date began in January 2018 with complete compliance required by 2020 except for sections under review, *i.e.*, water. The Produce Safety Rule (https://www.fda.gov/food/food-safety-modernization-act-fsma/fsma-final-rule-produce-safety) establishes mandatory practices operations must take to prevent microbial contamination of fresh produce. Whether a produce operation needs to comply with the Produce Safety Rule depends on whether it produces fresh fruits and vegetables and sales volume. To help operations prepare for an inspection, state departments of agriculture and cooperative extension in each state are providing individual farm assessments (On Farm Readiness Review). These assessments are free, confidential and take on average 2 hours to complete.

In the current food safety climate, increased record-keeping, and adherence to strict procedures of human hygiene are inevitable. All three resources (the 1998 guide, GAPs and FSMA Produce Safety Rule) identify potential hazards and discuss possible control methods in various aspects of pre-harvest, harvest, and post-harvest production, including: 1. Water, 2. Manure and Municipal Biosolids, 3. Wild and Domesticated Animals, 4. Worker Health, Hygiene and Training, 5. Field Sanitation, 6. Packing Facility Sanitation, 7. Transportation, and 8. Product Trace-back. Each section is summarized below.

1. Water: Water has the potential to be a source of microbial contamination. Growers and packers should be aware of the source and quality of water that contacts fresh produce and consider practices that will protect water quality. Growers should periodically test irrigation water for the quantity of fecal indicator organisms specifically generic E. coli (often represented by colony forming unit (CFU) or most probably number (MPN) of generic E. coli per 100 ml water). Groundwater should be tested at least once per year and surface water three times per year (additionally testing may be required under the FSMA Produce Safety Rule if water is directly applied to the harvestable portion of the crop). If irrigation water exceeds the agricultural water standards, water treatment with effective disinfectants will be necessary before continuing to use the water source. Application of SaniDate 5.0 or 12 and calcium hypochlorite tablets (Accutab) have been shown to be effective on the decontamination of bacterial foodborne pathogens. These products are approved by the Organic Materials Review Institute (OMRI) for use in irrigation water. Check the label to make sure the product can be used for this purpose; the label is the law! Growers often irrigate field crops using water obtained from rivers, lakes, ponds, or irrigation ditches. However, surface water can become contaminated by upstream animal operations, sewage discharge, or runoff from fields. Drip, trickle, underground, or low volume spray irrigation techniques are ways to minimize irrigation water contact with harvestable portions of the crop. Groundwater is less likely to become contaminated, although wells should be maintained in good working condition including proper backflow devices and be constructed and protected so that surface water or runoff from manure storage areas cannot enter the system.

During harvest and post-harvest operations, only water that meets the standard of no detectable generic *E. coli* based on a 100 ml water sample can be used. Untreated surface water cannot be used for harvest and post-harvest activities. Water in dump tanks and flume systems should be changed regularly to prevent the buildup of organic materials. Contact surfaces should be cleaned and sanitized to help prevent cross-contamination. Sanitizers, such as chlorine and peroxyacetic acid may be added to water but should be routinely monitored and recorded to ensure they are maintained at appropriate levels (*e.g.*, water should be monitored for proper chlorine efficacy; 100 to 150 ppm of free chlorine, and a pH in the range of 6.5 to 7.5).

2. Manure and Municipal Bio-solids: Manure may be contaminated with human pathogens and should be properly treated and stored before field application. Store manure and compost away from produce fields and packinghouses to protect the produce crop from seepage and runoff. Physical barriers such as ditches, mounds, grass/sod waterways, diversion berms, and vegetative buffer areas may also help to prevent runoff. Current recommendations are to maximize the time between application of manure to production areas and harvest. For non-composted or raw manure, the recommendation is to wait at least 120 days (4 months) between manure application and harvest and at a minimum two weeks before planting. Growers should be aware that the FSMA Produce Safety Rule

regulations for manure of animal origin has not yet been finalized. The Food and Drug Administration allows the use of the National Organic Standards for manure application until the final regulations are written. The National Organic Standards are 1. Incorporated into the soil a minimum of 120 days prior to harvest when the edible portion of the crop has soil contact; OR 2. Incorporated into the soil a minimum of 90 days prior to harvest of all other food crops. Recommendations, guidance, regulations may change; growers are encouraged to consult relevant online resources or county extension offices about up-to-date manure recommendations and regulations.

Although municipal bio-solids (sewage sludge) are approved for certain agricultural uses, they are not recommended for application to soils used for vegetable production. This is due to the potential for human health issues. See "Sewage Sludge" in section B 4 Nutrient Management.

- 3. Wild and Domesticated Animals: Wild animals, although more difficult to control, should be discouraged from entering fields; especially where crops are destined for fresh markets. Wildlife prevention may include noise makers, decoys, hunting, fencing or netting. However, the FDA does not authorize farms to take action(s) that would violate the Endangered Species Act or other federal, state, or local animal protection requirements (check with county extension on animal protection requirements). Domestic animals (including livestock and pets) may be a source of contamination and should be excluded from fields during the growing and harvesting season. Growers who use animals (such as horses) during production are advised to do a risk assessment of their operation and have a written plan in place to address possible sources of contamination.
- 4. Worker Health and Hygiene: Human pathogens can be transferred to produce by workers who harvest or pack fresh produce. Growers should provide sanitary facilities that are accessible, clean, and well equipped (bathrooms or portable toilets with an adequate supply of toilet paper; handwashing stations with basin, microbially safe water, soap, disposable paper towels or other appropriate hand drying devices, and a waste container). All employees (field workers to office administration) should be trained in good hygiene practices, such as toilet use and proper handwashing. Any worker who shows signs of an illness including diarrhea, coughing, fever, sneezing, sores, or infected wounds should not be allowed to handle produce.
- **5. Field Sanitation**: Fresh produce can become contaminated through contact with soils, pests, equipment, and chemicals, such as fertilizers and pesticides. Growers should clean and or sanitize harvest equipment including knives, pruners, machines, containers, bins, etc. prior to use. Additionally, all equipment should be regularly serviced and inspected for general maintenance.
- **6. Packing Facility Sanitation**: In packing facilities, pallets, containers, or bins should be cleaned and sanitized before use and discarded if damaged or in poor condition. Equipment, packing and storage areas should be kept clean; empty or unused pallets, bins, or containers should be kept in a covered location to prevent contamination. Sanitizers, such as chlorine or peroxyacetic acid, may be added to water to prevent cross-contamination of produce during washing or transporting in dump tanks and flumes. If using a sanitizer, monitor the concentration on a regular schedule. It is recommended that the water be changed when it becomes excessively soiled or saturated with organic material. Food contact surfaces should be cleaned and sanitized at the end of each day. A pest control program must be established to prevent or limit rodents, birds, and insects from entering the packing and storage facilities/areas.
- **7. Transportation**: Fresh produce can become contaminated during loading, unloading, and shipping. Inspect transportation vehicles for cleanliness, pests, odors, and obvious dirt or debris before loading. Make sure that fresh produce is not shipped in trucks that have previously been used to transport animals, fish, chemicals, or waste. Refrigeration units in trucks should be turned on before loading to ensure that proper temperatures are maintained during loading and transport.
- **8.** Trace-back: Traceability is defined as a procedure which tracks where a food product came from (for example farm, field, row, date harvested) to where a food product is going (market, distribution center, consumer). Usually adequate trace-back procedures require a grower to track one step backwards and forwards. Growers should be able to trace each lot with the date of harvest, farm identification, and who handled the produce from grower to receiver. The ability to trace the distribution history of food items from grower to consumer will not prevent a foodborne outbreak or recall from occurring; however, traceability procedures may limit the public health and economic impacts of an outbreak or recall.

Additional information to help vegetable growers adopt Good Agricultural Practices on the farm and in the packinghouse; as well as information on the FSMA Produce Safety Rule can be obtained from extension offices or the governmental agriculture authority in your state.

### 1. Soils

The best soils for growing vegetables have well-drained, deep mineral topsoil with a relatively high organic matter (> 2%) content. Soil pH has been fine-tuned through adjustments with lime as needed and fertility levels (N-P-K) have been improved as needed. Sandy loam or loamy sand soil textures are generally best suited for growing early market crops since they are easier to work with machinery and by farm employees during periods of high moisture. Loam and silt loam soils are generally better suited for growing crops for later fresh market use or for processing. Deep, well-drained muck soils are ideally suited for growing leafy vegetables, bulb, and root crops. The better suited the crop is to your soil, the greater chance of producing a successful crop. If you plant crops that require well-drained soils on poorly drained soils, your chances of failure are high regardless of your growing skills.

Typical BMPs (Best Management Practices) include a good soil management program, proper liming and fertilization, good tillage practices, crop rotation, annual additions of organic matter, and adequate irrigation. Using winter cover crops and periodically resting the land with the use of summer cover crops or rotations with grain, oilseed, or fiber crops between vegetable plantings are essential to maintain good soil structure, to retain topsoil, and promote system diversity for other production problems (*i.e.*, disease). Note: BMPs are similar to Good Agricultural Practices (GAPs) and share many elements. BMPs are aimed at consistently high crop yields and quality, whereas GAPs are focused on avoidance of food safety problems (see section A 13. Food Safety Concerns).

#### **Soil Tests**

The best way to determine the lime, phosphorus, potassium, calcium, and magnesium needs of your soil is to have it tested. Soil testing should be performed for every field every 1 to 3 years. You can obtain soil sample kits or containers and instructions through your local Extension Office or a private lab.

If you do not know the present fertility level of the soil in a field, your application rates of lime and fertilizer materials are likely to be inaccurate. Application rates of lime and fertilizer materials should consider the current soil fertility level, past cropping and soil management practices, and the crop you will grow. Taking a scientific approach minimizes the potential for plant damage, reduces water pollution potential, and can save money.

Lime and fertilizer recommendations from soil testing laboratories are based on soil test results, the crop to be grown, past cropping, past liming, and fertilization practices. This is information you supply on the soil sample questionnaire when submitting the sample. For this reason, it is very important to supply accurate information about the history and future use of the field along with the soil sample.

If you have a special problem related to soil drainage, tillage, or past history, inform laboratory personnel or your Extension Agent/Educator when you pick up the soil sampling kit or container, so they can advise you if any special tests are needed. They will also be aware of the cost of the various soil testing services performed by the soil testing laboratory.

# 2. Liming Soils

Most soils in the mid-Atlantic region are naturally acidic or become acidic under crop production systems and with rainfall. If soils become too acidic (generally pH less than 6.0), crop performance is hindered by many factors, including reduced availability of plant nutrients. A regular liming program is required to neutralize soil acidity and to supply crops with calcium and magnesium. The first step in a liming program is knowing the optimum or target soil pH value of the crop to be grown. Many crops will grow over a wide range of soil pH, but most vegetable crops perform best when soils are in the 6.0 to 6.8 pH range. Plan rotations such that all crops grown on a given field have similar pH and nutrient requirements. The target pH values and the low pH limits suitable for vegetable crop production are listed in Table B-1.

Soil pH alone cannot be used to determine the amount of liming material needed to adjust soil pH. Soil test results provide all the data needed (*i.e.*, soil texture, total acidity, calcium and magnesium levels) to determine the lime requirement and type of lime to use. Many state and private labs use buffer solutions to extract active and reserve acidity for pH determination. Buffer solutions reduce interference that commonly occurs when substantial amounts of soluble salts are in the soil solution. When using buffer pH, calibrated charts along with the buffer pH for that particular test can solely be used for lime requirement determination.

Table B-1. Target Soil pH Values for Vegetable Crops

| Стор                    | Target<br>pH | Apply lime when pH falls below |
|-------------------------|--------------|--------------------------------|
| Asparagus               | 6.8          | 6.2                            |
| Beans - lima, snap      | 6.2          | 6.0                            |
| Beets                   | 6.5          | 6.2                            |
| Broccoli                | 6.5          | 6.2                            |
| Brussels sprouts        | 6.5          | 6.2                            |
| Cabbage                 | 6.5          | 6.2                            |
| Carrot                  | 6.0          | 5.5                            |
| Cauliflower             | 6.5          | 6.2                            |
| Collards                | 6.5          | 6.2                            |
| Cantaloupes             | 6.5          | 6.0                            |
| Celery                  | 6.5          | 6.0                            |
| Cucumber                | 6.5          | 6.0                            |
| Eggplant                | 6.5          | 6.0                            |
| Endive - escarole       | 6.5          | 6.0                            |
| Horseradish             | 6.5          | 5.5                            |
| Kale                    | 6.5          | 6.2                            |
| Kohlrabi                | 6.5          | 6.2                            |
| Leeks                   | 6.5          | 6.0                            |
| Lettuce - leaf, iceberg | 6.5          | 6.0                            |
| Mixed vegetables        | 6.5          | 6.0                            |
| Muskmelons              | 6.5          | 6.0                            |

| Стор                               | Target<br>pH | Apply lime when pH falls below |
|------------------------------------|--------------|--------------------------------|
| Okra                               | 6.5          | 6.0                            |
| Onions - green, bulb, scallions    | 6.5          | 6.0                            |
| Parsley                            | 6.5          | 6.0                            |
| Parsnips                           | 6.5          | 6.0                            |
| Peas                               | 6.5          | 6.0                            |
| Peppers                            | 6.5          | 6.0                            |
| Potatoes, sweet                    | 6.2          | 5.5                            |
| Potatoes - white, scab susceptible | 5.2          | 5.0                            |
| Potatoes - white, scab resistant   | 6.2          | 5.5                            |
| Pumpkins                           | 6.5          | 6.0                            |
| Radish                             | 6.5          | 6.2                            |
| Rhubarb                            | 6.5          | 5.5                            |
| Rutabaga                           | 6.5          | 6.2                            |
| Spinach                            | 6.5          | 6.0                            |
| Squash - winter, summer            | 6.5          | 6.0                            |
| Sweet corn                         | 6.5          | 6.0                            |
| Strawberries                       | 6.2          | 5.8                            |
| Tomatoes                           | 6.5          | 6.0                            |
| Turnips                            | 6.5          | 6.0                            |
| Watermelon                         | 6.2          | 5.5                            |
|                                    |              |                                |

### **Lime Requirement**

Most soil testing laboratories provide recommendations for increasing soil pH with lime. These recommendations take into account that the lime requirement of a soil depends on total acidity that must be neutralized to raise the pH to the desired level. It is important to understand that a water-soil pH measurement only indicates the concentration of active acidity in soil solution. Total acidity represents the active acidity in solution plus exchangeable acid cations bound to clay and organic matter (reserve acidity). For the purpose of lime recommendations using soil-water pH, total acidity is estimated from soil texture plus soil pH or it is measured directly by titration (which is referred to as buffer pH or lime requirement index). Buffer pH or lime requirement index measurements that appear on soil test reports are used to determine lime requirements and should not be confused with soil-water pH. The interpretation of buffer pH is specific to the buffer method employed by the laboratory and the properties of the soils in the region.

Lime requirement is also commonly determined by soil pH measurement and soil texture classification. Soil texture (*e.g.*, loamy sand) may be considered a fixed soil property because it is not readily changed. Portable pH meters or colorimetric paper strip kits (less expensive but also less precise) may be helpful for planning your liming program. Once soil texture and pH are known, the lime requirement can be determined by referring to the appropriate table for the crop to be grown. Consult Table B-2 for lime requirements for crops with a target soil pH of 6.3 to 6.5 (the majority of crops), for crops with a target soil pH not exceeding 6.2 (*e.g.*, snap beans grown on sandy Coastal Plain soils), and crops with a target soil pH of 5.2 (*e.g.*, scab susceptible potatoes). Note: On soils with high organic content (> 6%) many crops with a desired soil pH of 6.5 can tolerate a lower soil pH (typically pH 5.6) than on mineral soils.

Typical soil test results will include pH and relative availability of magnesium (Mg) and calcium (Ca) to help determine what lime type should best be used. While most vegetables grow best in soils that are slightly acid (pH 6.0-6.8), some (e.g., sweet potato and some white potato varieties) are best grown at soil pH of 5.2. Soil test reports will usually report Mg and Ca levels as "above optimum" or "exceeds crop needs", "optimum", and "below optimum" or "deficient", and may further specify "low/high" and "very low/very high". These qualifications indicate relative need to remediate the soil by adding or withholding supplements of the indicated nutrient and by recommending a specific lime (i.e., dolomitic lime for more Mg and calcitic lime for more Ca). Note: Excessively high soil pH increases the possibility of nutrient deficiency in sensitive crops (i.e., Mn, P, etc.).

### **Calcium Carbonate Equivalent**

Calcium carbonate is a popular form of liming material. Soil test recommendations for liming should be given in pounds of calcium carbonate equivalent per acre (lb CCE/A). Pure calcium carbonate (CaCO<sub>3</sub>) has a CCE of 100% and is the standard against which all liming materials are measured. Since the CCE of liming materials may vary from 40 to 179%, the amount of liming material needed to supply a given quantity of CCE will vary considerably. By law, the CCE of a liming material must be stated on the product label. To determine the application rate of liming material in CCE, refer to Table B-3 or use the following calculation:

Actual amount of liming material required = Soil test CCE recommendation  $\div$  % CCE of liming material x 100 **Example:** A soil test recommends applying 2,000 lb CCE/A and the liming material purchased has 80% CCE. Actual amount of liming material required per acre =  $2,000 \div 80 \times 100 = 2,500 \text{ lb/A}$ 

Table B-3 may be used instead of the formula to convert soil test recommendations for lb CCE/A to lb of the actual liming materials to be applied. Find your soil test limestone recommendation in the left-hand column, then read across the table on the line until you come to the column headed by the percent CCE nearest to that of your liming material. Application rates may be rounded off to the nearest 500 lb/A practical for spreading equipment. Although liming recommendations should now be given in lb CCE/A, recommendations that are given as total oxides can be converted to CCE by multiplying by 1.79.

**Example**: If the recommendation calls for 2,000 lb/A of total oxides, the recommendation for lb CCE/A is:  $2,000 \times 1.79 = 3,580$  lb CCE/A.

### **Selection of Liming Material**

Liming materials neutralize soil acidity, supply calcium (Ca) and supply or increase available magnesium (Mg). Selection of the appropriate liming material based on its Ca and Mg concentrations is a key to furnishing crops and soils with sufficient amounts of these nutrients. The goal of a liming program is to establish the desired soil pH and to maintain the soil fertility levels for Mg and Ca in the *optimum* range.

Fine-sized liming materials are recommended when rapid neutralization of soil acidity is desired. Medium and coarse-sized liming materials are best suited for maintenance of soil pH once the desired soil pH range has been attained using fine-sized liming material. When soil pH is low, soil test levels of Ca and Mg may be *below optimum* or *deficient*. It is important to choose a liming material that contains a significant concentration of Mg; these liming materials are commonly referred to as dolomitic type or dolomite. If the soil Mg level is expressed as *below optimum-very low* or *-low*, use a liming material that has a minimum concentration of 9% Mg. If the soil Mg level is *below optimum -medium*, use a dolomitic liming material that has 3.6 to 9% Mg. If the soil Mg level is *optimum or above optimum or exceeds* crop needs, use a calcitic or calcite liming material that has less than 3.6% Mg.

Occasionally soils test *below optimum* or *deficient* in Mg or Ca, but do not need lime for pH adjustment. For soils needing Mg, apply Epsom salt (9.9% Mg) or sulfate of potash magnesia (21.8% Mg). If soil pH is appropriate for the crop, but the soil test Mg level is expressed as *below optimum-very low*, apply 30 lb/A of Mg from a Mg fertilizer. If Mg is *below optimum-low*, apply 15 lb/A of Mg. If soil pH is satisfactory for the crop, but the Ca level is *below optimum-very low*, apply 350 lb/A of Ca (=1500 lb/A of gypsum). If the pH is satisfactory, but Ca is *below optimum--low*, apply 175 lb/A of Ca (=750 lb/A of gypsum).

### **Timing of Application**

Lime is slow to react in soil. It may take several months after application for soil pH to reach desired levels. Thus, it is important to plan ahead and apply lime several months in advance of planting. Lime can be applied at any time of the year. Apply lime well in advance of planting crops that are sensitive to soil acidity. Fall applications have the advantage of allowing the lime to react in the soil prior to the start of the next growing season.

Careful attention to liming prior to planting perennial crops, such as asparagus, or laying polyethylene mulch is important. Once the plastic mulch is installed or the crop is established, it is virtually impossible to correct a soil pH problem using surface applications of lime. Lime should be applied at least six months to a year in advance of planting perennial crops to ensure that the target pH has been achieved.

Soils naturally become more acidic over time. The frequency of prescribed lime application varies with soil characteristics, cropping system, and fertilizer practice. Heavy use of ammonium and urea N fertilizers accelerates soil acidification. Test your soil pH every 1 to 3 years. Relime soils before pH drops below the desired range to avoid development of excess acidity.

#### **Lime Placement**

Lime applications are most effective at neutralizing acidity when they are spread uniformly and thoroughly mixed with the soil by plowing, disking, and harrowing. When applying large amounts of lime, it is best to use split applications. Apply half the lime and plow it under. Next, apply the other half to the plowed surface and disk it into the soil as deeply as possible up to 24 inches.

Whenever conventional tillage is not practiced (*e.g.*, perennial crops, conservation tillage systems), surface applications are recommended but pH will change much slower than for conventionally tilled soils. Monitor soil pH change and the need for lime to avoid higher lime requirements. Surface lime application rates should not exceed 3,000 lb CCE/A.

For crops using plastic or organic mulches, lime should be applied and incorporated prior to bedding rows. It is ineffective and not recommended to apply lime after plastic mulch has been laid.

#### **Special Considerations**

#### Potato scab

Potato scab is caused by the soil-inhabiting fungus *Streptomyces scabies*. The disease is suppressed in acid soils (pH <5.2), so increasing soil pH with lime favors development of scab. When lime is needed, it is best to apply the lime after potato harvest and before other crops are grown in rotation. The optimum soil pH for growing scab susceptible potato varieties is about 5.0 to 5.2. Scab resistant potato varieties may be grown at pH 5.5 to 6.2.

Cabbage, broccoli, and leafy greens are subject to infection by the clubroot fungus *Plasmodiophora brassicae*. If clubroot has been a problem in the past, cole crops should be grown at pH 6.5 to 7.0. The disease is also suppressed at pH 7.2 to 7.4 but crop production and/or quality may be decreased at the higher pH range.

#### **Spinach**

Spinach requires an initial pH of 6.5 to 6.7 for good growth and leaf quality. Soil Ca levels should be medium or optimum and in balance with Mg. Plan ahead and adjust pH, Ca, and Mg the season before planting spinach.

#### **Lime and Fertilizer**

Lime and fertilizer work together to produce high yields and better crops. Lime is not a substitute for fertilizer, and fertilizer is not a substitute for lime. Proper use of the two together creates optimal nutrient availability for vegetables. The rate and frequency of their use depends on the crop to be grown, type of soil, soil acidity, and past use of fertilizer materials. The availability of nutrients is adversely affected by pH less than 5.0 or greater than 7.0.

Table B-2. Pounds of Calcium Carbonate Equivalent (CCE) Recommended per Acre

| For Crops with  | a Target Soil pl | H of 6.5                   |       |           |           |  |  |
|-----------------|------------------|----------------------------|-------|-----------|-----------|--|--|
|                 | Soil Texture and | Soil Texture and Fertility |       |           |           |  |  |
| Initial Soil pH | Loamy Sand       | Sandy Loam                 | Loam  | Silt Loam | Clay Loam |  |  |
| 4.1-4.4         | 4,500            | 5,400                      | 9,800 | 11,600    | 23,300    |  |  |
| 4.5-4.8         | 3,600            | 4,500                      | 8,100 | 9,800     | 18,800    |  |  |
| 4.9-5.2         | 2,700            | 3,600                      | 6,300 | 8,100     | 15,200    |  |  |
| 5.3-5.6         | 1,800            | 2,700                      | 4,500 | 6,300     | 12,500    |  |  |
| 5.7-6.0         | 900              | 1,800                      | 3,600 | 4,500     | 8,100     |  |  |
| 6.1-6.4         | 500              | 900                        | 1,800 | 3,600     | 5,400     |  |  |
| Above 6.5       | 0                | 0                          | 0     | 0         | 0         |  |  |
| For Crops with  | a Target Soil pl | H of 6.2                   |       |           |           |  |  |
|                 | Soil Texture and | l Fertility                |       |           |           |  |  |
| Initial Soil pH | Loamy Sandy      | Sandy Loam                 | Loam  | Silt Loam | Clay Loam |  |  |
| 4.1-4.4         | 4,000            | 4,500                      | 8,000 | 8,900     | 20,600    |  |  |
| 4.5-4.8         | 3,100            | 3,600                      | 6,300 | 7,100     | 16,100    |  |  |
| 4.9-5.2         | 2,200            | 2,700                      | 4,500 | 5,400     | 12,500    |  |  |
| 5.3-5.6         | 1,300            | 1,800                      | 2,700 | 3,600     | 9,800     |  |  |
| 5.7-6.0         | 500              | 900                        | 1,200 | 1,800     | 5,400     |  |  |
| Above 6.5       | 0                | 0                          | 0     | 0         | 0         |  |  |

Table B-2. Pounds of Calcium Carbonate Equivalent (CCE) Recommended per Acre-continued next page

Table B-2. Pounds of Calcium Carbonate Equivalent (CCE) Recommended per Acre - continued

| For Potato Var  | For Potato Varieties with a Target Soil pH of 5.2 |            |       |           |  |  |  |
|-----------------|---|------------|-------|-----------|--|--|--|
|                 | Soil Texture and Fertility                        |            |       |           |  |  |  |
| Initial Soil pH | Loamy Sandy                                       | Sandy Loam | Loam  | Silt Loam |  |  |  |
| 4.5             | 630   | 990        | 1,350 | 1,790     |  |  |  |
| 4.6             | 540   | 810        | 1,160 | 1,520     |  |  |  |
| 4.7             | 450   | 630        | 940   | 1,250     |  |  |  |
| 4.8             | 360   | 540        | 760   | 990       |  |  |  |
| 4.9             | 270   | 450        | 540   | 760       |  |  |  |
| 5.0             | 180   | 270        | 400   | 490       |  |  |  |
| 5.1             | 90  | 100        | 180   | 270       |  |  |  |
| 5.2             | 0   | 0          | 0     | 0         |  |  |  |

**Table B-3. Conversion of Recommended Calcium Carbonate Equivalent to Recommended Limestone.** Find your soil test limestone recommendation in the left-hand column, then read across the table on the line until you come to the column headed by the percent CCE nearest to that of your liming material. Application rates may be rounded off to the nearest 500 lb/A practical for spreading equipment.

| CCE (lb/A)                  | CCE (lb/A) Percent Calcium Carbonate Equivalent (% CCE) of Liming Materia |             |           |                            |        |        |        |        |
|-----------------------------|---|-------------|-----------|----------------------------|--------|--------|--------|--------|
| Recommended<br>by Soil Test | 70  | 75          | 80        | 85                         | 90     | 95     | 100    | 105    |
|                             | Actual Li   | imestone Re | commendat | tion (lb/A) <sup>1,2</sup> | 2      |        |        |        |
| 1,000                       | 1,400   | 1,300       | 1,200     | 1,200                      | 1,100  | 1,100  | 1,000  | 1,000  |
| 2,000                       | 2,900   | 2,700       | 2,500     | 2,400                      | 2,200  | 2,100  | 2,000  | 1,900  |
| 3,000                       | 4,300   | 4,000       | 3,700     | 3,500                      | 3,300  | 3,200  | 3,000  | 2,900  |
| 4,000                       | 5,700   | 5,300       | 5,000     | 4,700                      | 4,400  | 4,200  | 4,000  | 3,800  |
| 5,000                       | 7,100   | 6,700       | 6,200     | 5,900                      | 5,600  | 5,300  | 5,000  | 4,800  |
| 6,000                       | 8,600   | 8,000       | 7,500     | 7,100                      | 6,700  | 6,300  | 6,000  | 5,700  |
| 7,000                       | 10,000  | 9,300       | 8,700     | 8,200                      | 7,800  | 7,400  | 7,000  | 6,700  |
| 8,000                       | 11,400  | 10,700      | 10,000    | 9,400                      | 8,900  | 8,400  | 8,000  | 7,600  |
| 9,000                       | 12,000  | 12,000      | 11,200    | 10,600                     | 10,000 | 9,500  | 9,000  | 8,600  |
| 10,000                      | 14,300  | 13,300      | 12,500    | 11,800                     | 11,100 | 10,500 | 10,000 | 9,500  |
| 11,000                      | 15,700  | 14,700      | 13,700    | 12,900                     | 12,200 | 11,600 | 11,000 | 10,500 |
| 12,000                      | 17,100  | 16,000      | 15,000    | 14,100                     | 13,300 | 12,600 | 12,000 | 11,400 |
| 13,000                      | 18,600  | 17,300      | 16,200    | 15,300                     | 14,400 | 13,200 | 13,000 | 12,400 |
| 14,000                      | 20,000  | 18,700      | 17,500    | 16,500                     | 15,600 | 14,700 | 14,000 | 13,300 |

<sup>1</sup>The amounts of CCE recommended in the table are for increasing the pH of an **8-inch soil layer** to the desired pH value. Multiply the numbers in the table by 1.25 to adjust a 10-inch plow layer to the desired pH. <sup>2</sup>It is not advisable to apply more than the following lb/A of CCE as a topdressing: loamy sand 2,000, sandy loam 3,000, loam 4,000, and silt loam 5,000. If fields are to be plowed and the CCE recommendation exceeds 3,000 lb/A, plow under half the needed amount and apply the other half after plowing and then disk in as deeply as possible.

### 3. Plant Nutrients

Many factors influence the nutrient requirements for optimum yield and quality of a given vegetable crop. The original source of soil particles, texture, cation exchange capacity, organic matter content, and drainage are important soil properties that influence the rates of nutrients applied to vegetables. In addition, rainfall amounts and distribution, irrigation types and management, and soil and air temperatures during the growing season can affect retention, availability, and uptake of nutrients. Varieties of the same crop often differ significantly in their nutrient requirements. Test soils to determine the kinds and amounts of phosphorus, potassium, calcium, and magnesium required for optimum production. During the growing season, sap and tissue testing should be used, when they have been shown to be effective, to adjust nutrient applications to current growing conditions and the nutrient status of the crop.

Pennsylvania growers will receive soil test results directly from the Agricultural Analytical Services Laboratory, College of Agriculture, The Pennsylvania State University; <a href="https://agsci.psu.edu/aasl">https://agsci.psu.edu/aasl</a>. In years when soil tests are not taken, growers in Pennsylvania should use Tables B-4a, as described below. Growers in New Jersey, Virginia, and West Virginia should use Table B-4a, as described below. Growers in Delaware should use Table B-4b. Growers in Maryland should use Table B-4b with adjusted FIV values (see

https://extension.umd.edu/sites/default/files/publications/74.%20%28reposting%29%20SFM-

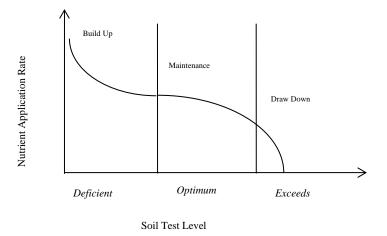
4\_Soil%20Fertility%20Management\_1.pdf). See important notes and discussion in the Plant Nutrient Recommendations section below to adjust nutrient rates and timing based on soil type, cation exchange capacity, cropping and manure history, and soil temperatures.

### **Soil Test Categories**

The basic soil test categories for management of soil Calcium (Ca), Magnesium (Mg), Phosphorus (P) and Potassium (K) are: "below optimum" or "deficient", "optimum", and "above optimum" or "exceeds crop needs". For limestone recommendations, these categories indicate the concentrations of Ca and Mg most suitable for use as a liming material. Soil test categories, along with crop nutrient requirements, are the basis for nutrient recommendations. For example, when the soil test category for K is below optimum -low or deficient, the recommendation will indicate how much K to apply. The amount of K recommended however, depends on the crop.

Various crops accumulate different amounts of nutrients. Generally, crops that produce large yields of harvestable material will remove large amounts of nutrients from the soil and will have a higher nutrient recommendation. If the soil fertility category is *below optimum* or *deficient*, the nutrient recommendation for a particular crop is designed to achieve its full crop yield potential and to build the soil fertility level into the *optimum* range over time. If the soil fertility level is already in the *optimum* range, the nutrient recommendation is designed to replace the amount of nutrient removed by the crop to maintain optimum soil fertility. In general, no nutrient application is recommended if the soil test category is *above optimum* or *exceeds crop needs*. This allows "drawdown" of the nutrient level to the *optimum* range. However, certain crops (*e.g.*, potatoes and tomatoes) still benefit from low fertilizer applications of root stimulating nutrients (*e.g.*, phosphorus) that should be applied as a "starter" fertilizer. These concepts are illustrated in Figure B-1.

Figure B-1. Nutrient Application Rates Vary in Relation to Soil Test Category



### Soil Test Method and Interpretation

A common misconception is that a soil fertility test is a direct measurement of the total nutrient content of a soil that is available to the plant. Soil test values have historically been expressed in units of pounds per acre (lb/A), but they have no meaning in terms of actual quantity of nutrients available to crop plants. A soil test only provides an index of soil nutrient availability that is correlated with plant response. This correlation is determined by soil test calibration research and is the foundation for soil test interpretation.

Many different types of soil test extraction methods are in use, but only a few are appropriate for our local soils. The Mehlich-1 and Mehlich-3 soil tests are most appropriate for soil types found in the mid-Atlantic region. Soil test results and interpretations are specific for the soils of a region and for the particular soil test method used. The soil test values for the Mehlich-1 and Mehlich-3 categories (Tables B-4a and B-4b) were established based on research conducted on soils in the mid-Atlantic region. The categories were developed from crop yields that were observed during nutrient response studies conducted over a range of soil test levels.

Reading and understanding the soil report from any particular laboratory depends on knowing what soil test

method is being used and what units are used to express the soil nutrient levels. If the soil test report does not state the method used, call the laboratory to find out. This information is needed before interpreting the soil test results.

Table B-4a. Soil Test Categories for Nutrients Extracted by Mehlich 3 and 1 (for growers in Pennsylvania, New Jersey, Virginia, and West Virginia)

| Soil Test Category             | Phosphorus         | Potassium                      | Magnesium | Calcium           |
|--------------------------------|--------------------|--------------------------------|-----------|-------------------|
|                                | <b>(P)</b>         | ( <b>K</b> )                   | (Mg)      | (Ca) <sup>1</sup> |
|                                | Mehlich 3 Soil Tes | st Value (lb/A) <sup>2,3</sup> | •         | ·                 |
| Deficient (very low)           | 0-24               | 0-40                           | 0-45      | 0-615             |
| Deficient (low)                | 25-45              | 41-81                          | 46-83     | 616-1007          |
| Deficient (medium)             | 46-71              | 82-145                         | 84-143    | 1008-1400         |
| Optimum (high)                 | 72-137             | 146-277                        | 144-295   | 1401-1790         |
| Exceeds Crop Needs (very high) | 138+               | 278+                           | 296+      | 1791+             |
|                                | Mehlich 1 Soil Tes | st Value (lb/A) <sup>2</sup>   |           |                   |
| Below Optimum (very low)       | 0-3                | 0-15                           | 0-24      | 0-240             |
| Below Optimum (low)            | 4-11               | 16-75                          | 25-72     | 241-720           |
| Below Optimum (medium)         | 12-35              | 76-175                         | 73-144    | 721-1440          |
| Optimum (high)                 | 36-110             | 176-310                        | 145-216   | 1441-2160         |
| Above Optimum (very high)      | 111+               | 311                            | 217+      | 2161+             |

<sup>&</sup>lt;sup>1</sup> Calcium values are for sandy loam soils. Multiply the calcium values in the table above by 0.625 to use for loamy sand soils; by 1.25 for loam soils; by 1.5 for silt loam soils, and by 1.75 for clay loam soils.

**Table B-4b. Soil Test Categories for Nutrients Extracted by Mehlich 3 and Mehlich 1, University of Delaware (UD) (for growers in Delaware and Maryland).** Note: growers in Maryland should use adjusted FIV values (see https://extension.umd.edu/sites/default/files/publications/74.%20%28reposting%29%20SFM-4\_Soil%20Fertility%20Management\_1.pdf).

| <b>UD Fertility</b> | Phosphorus   | Potassium  | Magnesium                        | Calcium                                   |  |  |
|---------------------|--|--|----------------------------------|---|--|--|
| Index Value         | (P)  | ( <b>K</b> )   | (Mg)                             | (Ca)                                      |  |  |
| (FIV)               |  |  |                                  |   |  |  |
|                     | Mehlich 3 Soil Test V  | Value (lb/A)   |                                  |   |  |  |
| 0 - 25              | 0 - 50   | 0-50 $0-91$ $0-65$ $0-500$   |                                  |   |  |  |
| 26 – 50             | 51 – 100   | 92 – 182   | 66 – 131                         | 501 – 1000                                |  |  |
| 51 – 100            | 101 - 200  | 183 – 364  | 123 – 262                        | 1001 - 2000                               |  |  |
| 101+                | 201+   | 365+   | 263+                             | 2001+                                     |  |  |
|                     | Mehlich 1 Soil Test V  | /alue (lb/A)   |                                  |   |  |  |
| 0 - 25              | 0 - 25   | 0 - 70   | 0 - 55                           | 0 - 450                                   |  |  |
| 26 – 50             | 26 - 50  | 71 – 140   | 56 – 110                         | 451 – 900                                 |  |  |
| 51 – 100            | 51 – 100   | 141 - 280  | 111 – 220                        | 901 – 1800                                |  |  |
| 101+                | 101+   | 281+   | 221+                             | 1801+                                     |  |  |
|                     |  |  |                                  |   |  |  |
| UD FIV              | Soil Test Category In  | terpretation - Univers   | ity of Delaware (UD)             |   |  |  |
| 0-25                | The nutrient concentra   | tion in the soil is inadeq   | uate for the growth of m         | ost plants and will very                  |  |  |
|                     |  | likely limit plant growth and yield. There is a high probability of a favorable economic |                                  |   |  |  |
|                     |  |  |                                  |   |  |  |
| 26-50               |  | -  |                                  |   |  |  |
|                     | increased into the optimum range to ensure that plant growth and yield are not limited. There    |  |                                  |   |  |  |
| <b>71</b> 100       | is a low to moderate probability of a favorable economic response to additions of the nutrient.  |  |                                  |   |  |  |
| 51-100              | The nutrient concentration in the soil is in the range recommended for the growth of all plants. |  |                                  |   |  |  |
|                     |  |  |                                  |   |  |  |
| 101 :               |  |  |                                  |   |  |  |
| 101+                |  |  |                                  |   |  |  |
|                     |  |  |                                  |   |  |  |
|                     |  |  |                                  | iis tiiat aie excessive iii               |  |  |
|                     | Index Value (FIV)  0 - 25  26 - 50  51 - 100  101+  0 - 25  26 - 50  51 - 100  101+  UD FIV      | Index Value (FIV)  | Mehlich 3 Soil Test Value (lb/A) | Mehlich 3 Soil Test Value (lb/A)   0 - 25 |  |  |

<sup>&</sup>lt;sup>2</sup> Values are reported in elemental forms.

<sup>&</sup>lt;sup>3</sup> Soil tests that are based on Bray-1 extractable P and neutral, 1N ammonium acetate extractable, K, Ca, and Mg are very similar to the Mehlich-3 extractable concentrations of these nutrients.

#### **Plant Nutrient Recommendations**

To obtain the highest yields with the least negative environmental impacts, ALWAYS base plant nutrition decisions on a current soil test and current recommendations. Fertilizer is expensive and soil tests are relatively cheap and the only indicator of true nutrient needs.

Refer to Tables B-4a or b to interpret the relative levels of P and K in the soil based on the soil test report from the laboratory. When a current soil test is available, use recommendations for the specific commodity listed in Recommended Nutrients Based on Soil Tests tables in chapter F.

# The following adjustments to the nutrient recommendations in chapter F are recommended based on soil type and cation exchange capacity.

- 1. For most vegetables grown on mid-Atlantic soils, apply the total recommended P<sub>2</sub>O<sub>5</sub> and K<sub>2</sub>O together with 25 to 50% of the recommended N before planting. The remaining N can be sidedressed or applied with drip irrigation using a fertilizer containing N only. Sidedressing or topdressing potash (K<sub>2</sub>O) is recommended only on extremely light sandy soils with very low cation exchange capacities.
- 2. It may be desirable to build up the P and K levels in very low-fertility loam and silt loam soils more rapidly than provided by these recommendations. In such instances, add an additional 40 to 50 lb/A of P<sub>2</sub>O<sub>5</sub> and K<sub>2</sub>O, respectively, to the recommendations listed in the table for soils testing low in P and K. Apply additional amounts in broadcast and plow down or broadcast and disk-in application.

Plant nutrient recommendations listed in tables in chapter F (Recommended Nutrients Based on Soil Tests tables) are expressed in terms of nitrogen (N), phosphate  $(P_2O_5)$ , and potash  $(K_2O)$ , rather than in specific grades and amounts of fertilizer. When soil test results are available, the phosphate  $(P_2O_5)$  and potash  $(K_2O)$  needs for each cropping situation can be determined by selecting the appropriate values under the relative soil test levels for phosphorus and potassium: low, medium, optimum, or very high.

The cropping and manuring history of the field must be known before a fertilization program can be planned. This history is very important in planning a N fertilization program. Certain crop residues and animal manures release nutrients into the soil over a long period of time as they are degraded.

Plant nutrient recommendations listed in the Recommended Nutrients Based on Soil Tests tables in chapter F were developed for fields where no manure is being applied and where no legume crop residue is being incorporated prior to planting a new crop. If manure and/or legume crops are being used, the plant nutrient recommendations for the specific crop should be reduced by the amounts of nitrogen (N), phosphate (P<sub>2</sub>O<sub>5</sub>), and potash (K<sub>2</sub>O) being contributed from these sources, see Table B-10.

When warm season crops, such as sweet corn, tomatoes, peppers, eggplants, and vine crops are seeded or transplanted and soil temperatures are below 65°F (18°C), 20 lb/A of P<sub>2</sub>O<sub>5</sub> may be applied to replace phosphorus removed by the crop when soil test levels for phosphorus are *above optimum* or *exceeds crop needs*.

Once final fertilizer nutrient needs are determined, it will be necessary to determine the grade and rate of fertilizer needed to fulfill these requirements. For example, if the plant nutrient requirements that need to be added as a commercial fertilizer are 50 lb of N, 100 lb of  $P_2O_5$ , and 150 lb of  $K_2O$ , you would need a fertilizer with a 1:2:3 ratio, *e.g.*, a 5-10-15, 6-12-18, or 7-14-21. Once you have selected the grade of fertilizer, the amount needed to fulfill the plant nutrient requirement can be determined by dividing the amount of the nutrient needed per acre by the respective percentage of N,  $P_2O_5$ , or  $K_2O$  in the fertilizer, and multiplying the answer by 100. For example, if you choose a 5-10-15 fertilizer grade to supply the 50 lb of N, 100 lb of  $P_2O_5$ , and 150 lb of  $K_2O$  needed, you can calculate the amount of 5-10-15 fertilizer needed as follows: Divide the amount of N needed per acre (50 lb) by the percentage of N in the 5-10-15 fertilizer (5%), and multiply the answer by 100; the answer is 1,000 lb.

This same system can be used for converting any plant nutrient recommendations into grades and amounts of fertilizer needed. When you use this system, it is possible for you to select fertilizers based on the least costly fertilizer grades available. In cases where the preferred grade is not available, it is also possible to change from one fertilizer grade to another, providing the plant nutrient ratio is the same. This flexibility may be necessary because of a shortage of some fertilizer materials.

## 4. Nutrient Management

Plants remove substances from the soil and air to enable them to grow and reproduce. The specific substances they remove are termed nutrients. Certain nutrients (**macronutrients**) are generally required in larger quantities. Nutrients needed in smaller quantities (**micronutrients**) are often as important as macronutrients for achieving desired results. Most commercial fertilizers contain the macronutrients N, P, and K, expressed as a weighted percentage ( $N-P_2O_5-K_2O$ ). Micronutrients may be supplied along with macronutrients.

### Nitrogen Management

Nitrogen (N) is one of the most difficult nutrients to manage in vegetable production. N is readily leached or can be tied-up by soil microbes, can be lost to the atmosphere if not quickly incorporated, and is lost under water-saturated soil conditions. Due to the numerous N loss pathways, N is not routinely tested by state soil testing laboratories for making crop recommendations. Instead, N recommendations are based on years of fertilizer research and yield potential. N application timings, application methods, and sources are also commonly researched and have resulted in recommendations for splitting N fertilizer applications for increased fertilizer use efficiency.

Heavy rainfall, higher than normal yield, and following non-legume cover crops are just a few examples of situations where N fertilizer may be tied-up, lost from the production system, or another application of N is needed. Tissue testing is the best option when deciding if and how much more N is needed to meet expected yields. Soil testing laboratories can provide N concentrations of plant materials with quick turnaround times to aid in N application decisions.

### **Phosphorus Management**

In general, crops are very likely to respond to phosphorus (P) fertilization if found to be needed by soil testing. Soil test P levels of *deficient* or *below optimum-very low*, *low*, or *medium* indicate a strong response to adding P fertilizer. Crops in soils testing *optimum* may or may not respond to further additions, but P may be applied to maintain the fertility level in the *optimum* range (P fertilizer applied at crop removal rates). Crops in soils with levels in the *exceeds crop needs* or *above optimum-very high* categories may also respond to P fertilizer if conditions are favorable for high yields or plants have slow growing and/or shallow root systems. Tomato and potato are classic examples of crops benefiting from P fertilizer additions on very high soil test P concentrations.

It is often recommended that a band of P fertilizer be placed near the seed/transplant as a starter fertilizer regardless of the P fertility level. Banded P is especially helpful at low soil test P levels; however, overall field rates should not be decreased. When the soil test level is *deficient* or *below optimum*, P should generally be applied as a combination of broadcast and banded methods. Even at P soil test levels that are *very high-above optimum* or *exceeds crop needs*, a small amount of banded P may benefit crop establishment. Many test results describe soils as *above optimum* or *exceeds crop needs* due to previous fertilizer and manure applications. When applied in excess of crop removal, P accumulates in the soil. P is strongly adsorbed to soil particles and very little is subject to loss via leaching. In high concentrations, soil P will also interact with ionic micronutrients, such as zinc, to alter availability of P to the plant. If the soil test report indicates that P levels are *above optimum* or *exceeds crop needs*, crop and site-specific factors will determine if P fertilizer should still be applied, but the general recommendation under those circumstances is that soils should receive very little or no P fertilizer.

### **Potassium Management**

Crops are very likely to respond to K fertilizer when the soil test indicates that K is *deficient or below optimum*, *-very low* or *low*. A soil testing *below optimum-medium* in K may or may not respond to K fertilizer. Soils testing *optimum*, *above optimum* or *exceeds crop needs* are unlikely to respond to K fertilizer, but it may be recommended to apply K to maintain the soil fertility level in the *optimum* range.

In general, most of K fertilizer should be broadcast. When the fertility level is *below optimum* or *deficient*, it may be advantageous to apply a portion of the total K application as a band. There is generally no benefit to applying banded K when soil fertility levels are *optimum* or *above optimum* or *exceeds crop needs*. In loamy sand and sand textured soils, split applications of K may be beneficial and may be applied using sidedress applications or applied through drip-irrigation.

Crops remove larger amounts of K than P from the soil during a growing season. In addition, sandy soils have low reserves of K, and K is susceptible to leaching. Therefore, frequent applications of K are needed to maintain K at optimum levels.

### **Secondary and Micronutrient Management**

Calcium (Ca), magnesium (Mg), and sulfur (S) are included in the secondary element group. Ca may be deficient in soils that were not properly limed, where excessive amounts of potash fertilizer were used, and/or where crops are subjected to drought stress. Dolomitic or high-Mg limestone should be used for liming soils that are low in Mg. On low-Mg soils where lime is not needed, Mg should be applied in fertilizer. Magnesium may be applied as a foliar spray to supply Mg to crops in emergency situations. Contact your county Extension Agent/Educator for recommendations regarding scenarios that do not conform to these common soil nutrient ranges.

Sulfur is an important plant nutrient, especially for the onion family and cole crops. S may become deficient on light, sandy soils. S deficiencies may develop as more air pollution controls are installed and with the continued use of high-analysis fertilizers with low S content. S concentrations greater than 5 ppm are associated with increased pungency in sweet Spanish onions, and low soil S will result in reduced pungency. S can be supplied by application of S-containing fertilizers, *e.g.*, Gypsum (Calcium Sulfate) or Epsom Salt (Magnesium Sulfate), see Table B-5.

#### **Micronutrients**

**Boron (B) is the most widely deficient micronutrient in vegetable crop soils.** Deficiencies of this element are most likely to occur in the following crops: asparagus, most bulb and root crops, cole crops, and tomatoes. See Table B-7. for B recommendations for various crops based on soil or plant tissue test results. Use of excessive amounts of B can be very toxic to plant growth. **DO NOT** exceed recommendations listed in Table B-7. and in the Recommended Nutrients Based on Soil Tests tables for specific commodities in chapter F (note: in chapter F, Boron recommendations may be listed in a footnote under the Recommended Nutrients Based on Soil Test table).

Manganese (Mn) deficiency often occurs in plants growing on soils that have been over-limed with a pH above 7.0. A broadcast application of 20 to 30 lb/A or a band application of 4 to 8 lb/A of Mn will usually correct the deficiency. When Mn is applied as manganese sulfate, foliar application of 0.5 to 1 lb/A of Mn in 20 gal of water/A in one to three applications usually will help relieve the deficiency. Use a sulfate or chelate of Mn. Do not apply lime or poultry manure to such soils until the pH has dropped below 6.5 and be careful not to over-lime again.

**Molybdenum (Mb)** deficiency in cauliflower (whiptail) may develop when this crop is grown on soils that are more acid than pH 5.5. Liming acid soils to a pH of 6.0 to 6.5 will usually prevent the development of Mb deficiencies in vegetable crops.

Deficiencies of other micronutrients in vegetables in the mid-Atlantic region are rare; and when present, are usually caused by over-liming or other substandard soil management practices. Contact your county Extension Agent/Educator for advice if you suspect a deficiency of zinc, iron, copper, or chlorine in your crops. Sources of fertilizers for the essential plant nutrients may be found in Tables B-5 and B-6.

**Table B-5. Composition of Principal Macronutrient Fertilizer Materials** 

| Material                       | N<br>Nitro con  | P <sub>2</sub> O <sub>5</sub> | K <sub>2</sub> O | Mg            | Ca          | S<br>Sulfur | CaCO <sub>3</sub>   |
|--------------------------------|-----------------|-------------------------------|------------------|---------------|-------------|-------------|---------------------|
|                                | Nitrogen<br>(%) | Phosphorus (%)                | Potassium (%)    | Magnesium (%) | Calcium (%) | (%)         | Equivalent (lb/ton) |
| Ammonia, Anhydrous             | 82              |                               |                  |               |             |             | -2960               |
| Ammonium Nitrate               | 33 to 34        |                               |                  |               |             |             | -1180               |
| Ammonium Phosphate Sulfate     | 13 to16         | 20 to 39                      |                  |               |             | 13          | -1520 to -2260      |
| Ammonium Polyphosphate (APP)   | 10 to 11        | 34 to 37                      |                  |               |             |             | +1000 to 1800       |
| Ammonium Sulfate (Granular)    | 21              |                               |                  |               |             | 24          | -2200               |
| Ammonium Sulfate (Liquid)      | 8               |                               |                  |               |             | 9           |                     |
| Ammonium Sulfate Nitrate       | 26              |                               |                  |               |             | 15          | -1700               |
| Ammonium Thiosulfate           | 12              |                               |                  |               |             | 26          | -2000               |
| Calcium Nitrate                | 15              |                               |                  |               | 19          |             | +400                |
| Calcium Sulfate (Gypsum)       |                 |                               |                  |               | 23          | 17          |                     |
| Diammonium Phosphate (DAP)     | 18              | 46                            |                  |               |             |             | -1400               |
| Limestone, Calcite             |                 |                               |                  |               | 32          |             | +1700 to 2000       |
| Limestone, Dolomite            |                 |                               |                  | 11            | 22          |             | +1900 to 2160       |
| Magnesium Oxide (Magnesia)     |                 |                               |                  | 55            |             |             |                     |
| Magnesium Sulfate (Epsom Salt) |                 |                               |                  | 10            | 2.2         | 14          |                     |
| Monoammonium Phosphate (MAP)   | 11              | 52                            |                  |               |             |             | -1160               |
| Nitric Phosphates              | 14 to 22        | 10 to 22                      |                  |               | 8 to 10     | 0 to 4      | -300 to -500        |
| Phosphoric Acid                |                 | 52 to 54                      |                  |               |             |             | -2200               |

Table B-5. Composition of Principal Macronutrient Fertilizer Materials - continued next page

Table B-5. Composition of Principal Macronutrient Fertilizer Materials - continued

| Material                              | N        | P <sub>2</sub> O <sub>5</sub> | K <sub>2</sub> O | Mg        | Ca      | S         | CaCO <sub>3</sub> |
|---------------------------------------|----------|-------------------------------|------------------|-----------|---------|-----------|-------------------|
|                                       | Nitrogen | Phosphorus                    | Potassium        | Magnesium | Calcium | Sulfur    | Equivalent        |
|                                       | (%)      | (%)                           | (%)              | (%)       | (%)     | (%)       | (lb/ton)          |
| Potassium Chloride (Muriate)          |          |                               | 60 to 63         |           |         |           |                   |
| Potassium Magnesium Sulfate           |          |                               | 22               | 11        |         | 22        |                   |
| Potassium Nitrate                     | 13       |                               | 44               |           |         |           | -460              |
| Potassium Sulfate                     |          |                               | 50 to 53         |           |         | 18        |                   |
| Potassium Thiosulfate                 |          |                               | 25               |           |         | 17        |                   |
| Rock Phosphate                        |          | 30 to 36                      |                  |           | 33      |           | +200              |
| Sodium Nitrate                        | 16       |                               |                  |           |         |           | +580              |
| Sulfur Elemental                      |          |                               |                  |           |         | 32 to 100 |                   |
| Superphosphate, Concentrated (Triple) |          | 44 to 53                      |                  |           | 14      |           | -3200             |
| Superphosphate, Normal                |          | 16 to 22                      |                  |           | 20      | 12        |                   |
| Urea                                  | 45 to 46 |                               |                  |           |         |           | -1680             |
| Urea Formaldehydes                    | 35 to 40 |                               |                  |           |         |           | -1360             |
| Urea-Ammonium Nitrate Solutions       | 21 to 49 |                               |                  |           |         |           | -750 to -1760     |

Table B-6. Chemical Sources of Secondary and Micronutrients

|           | Material                    | Chemical Formula  | % B      |
|-----------|-----------------------------|---|----------|
| Boron     | Borax                       | Na <sub>2</sub> B <sub>4</sub> O <sub>7</sub> •10H <sub>2</sub> O   | 11       |
| Sources   | Boric acid                  | H <sub>3</sub> BO <sub>3</sub>  | 17       |
|           | Fert. borate-46             | Na <sub>2</sub> B <sub>4</sub> O <sub>7</sub> •5H <sub>2</sub> O  | 14       |
|           | Fert. Borate-65             | Na <sub>2</sub> B <sub>4</sub> O <sub>7</sub>   | 20       |
|           | Sodium pentaborate          | Na <sub>2</sub> B <sub>10</sub> O <sub>16</sub> •10H <sub>2</sub> O   | 18       |
|           | Solubor                     | Na <sub>2</sub> B <sub>10</sub> O <sub>16</sub> •10H <sub>2</sub> O +Na <sub>2</sub> B <sub>4</sub> O <sub>7</sub> •5H <sub>2</sub> O | 20       |
|           | Material                    | Chemical Formula  | % Ca     |
| Calcium   | Calcitic lime               | CaCO <sub>3</sub>   | 31.7     |
| Sources   | Calcium nitrate             | Ca(NO <sub>3</sub> ) <sub>2</sub>   | 19.4     |
|           | Dolomitic lime              | CaCO <sub>3</sub> +MgCO <sub>3</sub>  | 21.5     |
|           | Gypsum                      | CaSO <sub>4</sub> •2H <sub>2</sub> 0  | 22.5     |
|           | Hydrated lime               | Ca(OH) <sub>2</sub>   | 46.1     |
|           | Superphosphate, normal      | Ca(H <sub>2</sub> PO <sub>4</sub> ) <sub>2</sub>  | 20.4     |
|           | Superphosphate, triple      | Ca(H <sub>2</sub> PO <sub>4</sub> ) <sub>2</sub>  | 13.6     |
|           | Material                    | Chemical Formula  | % Cu     |
| Copper    | Copper ammonium phosphate   | Cu(NH <sub>4</sub> )PO <sub>4</sub> •H <sub>2</sub> O   | 32       |
| Sources   | Copper chelates             | Na <sub>2</sub> CuEDTA  | 13       |
|           |                             | NaCuHEDTA   | 9        |
|           | Copper sulfate              | CuSO <sub>4</sub> •5H <sub>2</sub> O  | 25       |
|           | Material                    | Chemical Formula  | % Fe     |
| Iron      | Ferrous ammonium phosphate  | Fe(NH <sub>4</sub> )PO <sub>4</sub> •H <sub>2</sub> O   | 29       |
| Sources   | Ferrous sulfate             | FeSO <sub>4</sub> •7H <sub>2</sub> O  | 19       |
|           | Iron ammonium polyphosphate | Fe(NH <sub>4</sub> )HP <sub>2</sub> O <sub>7</sub>  | 22       |
|           | Iron chelates               | NaFeEDTA  | 5 to 14  |
|           |                             | NaFeDTPA  | 10       |
|           |                             | NaFeEDDHA   | 6        |
|           | Material                    | Chemical Formula  | % Mg     |
| Magnesium | Dolomitic lime              | MgCO <sub>3</sub> +CaCO <sub>3</sub>  | 11.4     |
| Sources   | Epsom salt                  | MgSO <sub>4</sub> •7H <sub>2</sub> O  | 9.6      |
|           | Magnesia                    | MgO   | 55.0     |
|           | Potassium-Mg sulfate        | K <sub>2</sub> SO <sub>4</sub> •2MgSO <sub>4</sub>  | 11.2     |
|           | Material                    | Chemical Formula  | % Mn     |
| Manganese | Manganese chelate           | MnEDTA  | 12       |
| Sources   | Manganese oxide             | MnO   | 41 to 68 |
|           | Manganese sulfate           | MnSO <sub>4</sub> •4H <sub>2</sub> O  | 26 to 28 |

Table B-6. Chemical Sources of Secondary and Micronutrients - continued next page

Table B-6. Chemical Sources of Secondary and Micronutrients - continued

|            | Material              | Chemical Formula  | % Mo      |
|------------|-----------------------|---|-----------|
| Molybdenum | Ammonium molybdate    | (NH <sub>4</sub> )6Mo <sub>7</sub> O <sub>24</sub> •2H <sub>2</sub> O | 54        |
| Sources    | Molybdenum trioxide   | MoO <sub>3</sub>  | 66        |
|            | Sodium molybdate      | Na <sub>2</sub> MoO <sub>4</sub> •2H <sub>2</sub> O                   | 39        |
|            | Material              | Chemical Formula  | % S       |
| Sulfur     | Ammonium sulfate      | (NH <sub>4</sub> ) <sub>2</sub> SO <sub>4</sub>                       | 24        |
| Sources    | Ammonium thiosulfate  | (NH <sub>4</sub> ) <sub>2</sub> S <sub>2</sub> O <sub>3</sub>         | 26        |
|            | Gypsum                | CaSO <sub>4</sub> •2H <sub>2</sub> O                                  | 16.8      |
|            | Potassium-Mg-sulfate  | K <sub>2</sub> SO <sub>4</sub> •2MgSO <sub>4</sub>                    | 22.0      |
|            | Potassium thiosulfate | K <sub>2</sub> S <sub>2</sub> O <sub>3</sub>                          | 17        |
|            | Sulfur, elemental     | S   | 32 to 100 |
|            | Material              | Chemical Formula  | % Zn      |
| Zinc       | Zinc carbonate        | ZnCO <sub>3</sub>   | 52        |
| Sources    | Zinc chelates         | Na <sub>2</sub> ZnEDTA  | 14        |
|            |                       | NaZnHEDTA   | 9         |
|            | Gypsum                | CaSO <sub>4</sub> •2H <sub>2</sub> O                                  | 16.8      |
|            | Zinc oxide            | ZnO   | 78        |
|            | Zinc sulfate          | ZnSO <sub>4</sub> •H <sub>2</sub> O                                   | 35        |

Table B-7. Boron Recommendations Based on Soil Tests for Vegetable Crops

| Interpretation of    | Boron Soil Tests      | s  |  |   |
|----------------------|-----------------------|--|--|---|
| Parts per<br>Million | Pounds<br>per Acre    | Relative<br>Level  | Crops that often need additional Boron <sup>1</sup>  | Boron (B)<br>Recommendations<br>(lb/A) <sup>2</sup> |
|                      |                       |  | Beets, broccoli, Brussels sprouts, cabbage, cauliflower, celery, rutabaga, and turnips   | 3   |
| 0.0-0.35             | 0.0-0.35 0.0-0.70 Low |  | Asparagus, carrots, eggplant, horseradish, leeks,<br>muskmelons, okra, onions, parsnips, radishes, squash,<br>strawberries, sweet corn, tomatoes, and white potatoes | 2   |
|                      |                       |  | Peppers and sweet potatoes   | 1   |
|                      |                       |  | Beets, broccoli, Brussels sprouts, cabbage, cauliflower, celery, rutabaga, and turnips   | 1.5   |
| 0.36-0.70 0.71-1.40  | Medium                | Asparagus, carrots, eggplant, horseradish, leeks,<br>muskmelons, okra, onions, parsnips, radishes, squash,<br>strawberries, sweet corn, tomatoes, and white potatoes | 1  |   |
| >0.70                | >1.40                 | High   | All crops  | 0   |

<sup>&</sup>lt;sup>1</sup>If boron deficiency is suspected in vegetable crops not listed above, a soil and/or plant tissue test should be made and used as a basis for treatment recommendations. <sup>2</sup>Approximate conversion factors to convert elemental boron (B) to different boron sources: Boron (B) x 9 = borax (11.36% B); boron (B) x 7=fertilizer borate granular (14.3% B); boron (B) x 6.7 = fertilizer borate 48 (14.91% B); boron (B) x 5 = fertilizer borate 65 (20.2% B) or Solubor (20.5% B); boron (B) x 4.7 = fertilizer borate 68 (21.1% B).

**Note**. The most practical way to apply boron as a soil application is as an additive in mixed fertilizer bought specifically for the crop or field where it is needed. Do not use fertilizer containing more than 0.5 lb B per ton of fertilizer for crops not listed above, unless specifically recommended. To avoid possible boron toxicity damage to crops, apply boron in broadcast fertilizer rather than in bands or as a sidedressing. Boron may be broadcast preplant as a soluble spray alone or with other compatible soluble chemicals.

#### **Plant Tissue Testing**

Plant tissue testing is an important tool in assessing vegetable nutrient status during the growing season. The following methods are commonly used: 1. Testing leaf tissue, 2. Testing whole petioles, and 3. Testing petiole sap.

### 1. Collecting leaf tissue for analysis:

• Sample the most recently matured leaf from the growing tip; the sample should not contain any root or stem tissues. For sweet corn or onions, the leaf is removed just above the attachment point to the stalk or bulb. For

compound leaves (*e.g.*, carrots, peas, tomatoes) the whole leaf includes the main petiole, all the leaflets and their petioles. For heading vegetables, it is most practical to take the outermost whole wrapper leaf. When sampling particularly young plants, the whole above-ground portion of the plant may be sampled.

- A proper leaf sample should consist of about 25 to 100 individual leaves. The same leaf (*i.e.*, physiological age and position) should be collected from each sampled plant.
- Avoid sampling plants damaged by pests, diseases, or chemicals.
- Sample across the field, from different rows, and avoid problem areas (e.g., low spots, ridges, washed out areas).
- Sample when the plants are actively growing (typically between 9 a.m. and 4 p.m.). Do not collect samples from water stressed plants.
- Send samples to a laboratory in a paper bag; do not use plastic bags (your samples may rot in plastic).

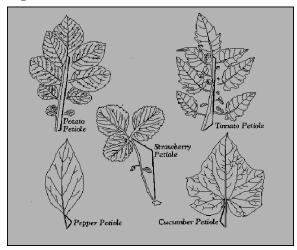
#### 2. Collecting whole petiole samples for analysis:

- Sample the most recently matured leaf. Throw away the leaflets or leaf blade. (see Fig. B-2). Sample from 30 to 50 plants.
- Sample across the field, from different rows, and avoid problem areas (e.g., low spots, ridges, washed out areas).
- Sample between 10 a.m. and 2 p.m. Do not collect samples from water stressed plants.
- Send samples to a laboratory in a paper bag; do not use plastic bags (your samples may spoil in plastic)

#### 3. Collecting petiole sap samples for analysis:

- Sample petioles from most recently matured leaves. Discard the leaflets (see Fig. B-2). Sample 30 to 50 plants.
- Sample across the field, from different rows, and avoid problem areas (e.g., low spots, ridges, washed out areas).
- Sample between 10 a.m. and 2 p.m. Do not collect samples from water stressed plants.
- After collection, squeeze collected petioles with a garlic press to extract sap. Use a handheld nitrate meter, (available widely from nutrient management supply companies) to read the sap nitrate concentration. Make sure you record the correct units as either NO<sub>3</sub><sup>-1</sup> or NO<sub>3</sub><sup>-1</sup>-N. Petiole sap sufficiency ranges are found in Table B-9.

Figure B-2 Petiole Delineation for Several Plant Species.



#### **Interpreting Tissue Tests**

Tissue tests will be reported as *adequate* or *sufficient* or *normal* in a range; *low or deficient* below that range; *high or excessive* above that range; and *toxic* (if applicable) if in excess. Test interpretation for most vegetable crops can be found at this University of Florida website *https://edis.ifas.ufl.edu/publication/ep081*. Test interpretations for selected crops can also be found in chapter F. **Petiole sap** sufficiency ranges can be found in Table B-9. The concentrations in the sufficiency range are measured in plants that have adequate amounts of nutrients available. Plants with nutrient concentrations in the high range are indicative of over-fertilization. Excessive values for micronutrients may result in phytotoxicity.

#### **Correcting Deficiencies**

Recommendations for correcting nutrient deficiencies are presented in the previous sections and in table B-8.

Table B-8. Recommendations for Correction of Vegetable Crop Nutrient Deficiencies

| Nutrient                                    | Fertilizer                            | Method             | Application Rate (Nutrient) lb/A |
|---|---------------------------------------|--------------------|----------------------------------|
| Nitrogen (N)                                | Urea-ammonium nitrate solutions       | T,S,D <sup>1</sup> | 30 to 40                         |
|   | Calcium nitrate                       | T,S,D              | 30 to 40                         |
| Phosphorus (P <sub>2</sub> O <sub>5</sub> ) | Ammonium phosphates                   | T,S,D              | 20                               |
| -   | Triple superphosphate                 | T,S                | 20                               |
|   | Phosphoric acid                       | S,D                | 20                               |
| Potassium (K <sub>2</sub> O)                | Potassium chloride                    | T,S,D              | 30                               |
|   | Potassium nitrate                     | T,S,D              | 30                               |
| Calcium (Ca)                                | Calcium nitrate                       | T,S,D              | 30                               |
|   | Calcium chloride                      | D                  | 30                               |
| Magnesium (Mg)                              | Magnesium sulfate                     | T,S,D              | 20                               |
|   | Potassium magnesium sulfate           | T,S                | 20                               |
| Sulfur (S)                                  | Ammonium Sulfate                      | T,S,D              | 20                               |
|   | Gypsum                                | T,S,D              | 20                               |
| Boron (B)                                   | Borax, Solubor <sup>2</sup>           | D,F <sup>1</sup>   | 0.1 to 0.2                       |
| Copper (Cu)                                 | Copper sulfate                        | D,F                | 0.1 to 0.2                       |
| Iron (Fe)                                   | Ferrous sulfate, chelated iron        | D,F                | 0.2 to 0.5                       |
| Manganese (Mn)                              | Manganous sulfate, chelated manganese | D,F                | 0.5 to 1.0                       |
| Molybdenum (Mo)                             | Sodium molybdate                      | D,F                | 0.01 to 0.05                     |
| Zinc (Zn)                                   | Zinc sulfate, chelated zinc           | D,F                | 0.1 to 0.2                       |

<sup>&</sup>lt;sup>1</sup>T=topdress, S=sidedress, D=drip irrigation, F=foliar. <sup>2</sup>Mention of a trade name does not imply a recommendation over similar materials.

Table B-9. Sufficiency Ranges for Fresh Petiole Sap Concentrations in Vegetable Crops

| Crop         | Stage of Growth       | Concentr  | ation (ppm)        | Crop       | Stage of Growth        | Concentration (ppm) |                    |
|--------------|-----------------------|-----------|--------------------|------------|------------------------|---------------------|--------------------|
| _            | _                     | K         | NO <sub>3</sub> -N | _          | _                      | K                   | NO <sub>3</sub> -N |
| Cucumber     | First blossom         | N/A       | 800-1000           | Potato     | Plants 8 in. tall      | 4500-5000           | 1200-1400          |
|              | Fruit (3 in.)         | N/A       | 600-800            |            | First open flowers     | 4500-5000           | 1000-1400          |
|              | First harvest         | N/A       | 400-600            |            | 50% flowers open       | 4000-4500           | 1000-1200          |
| Broccoli     | Six-leaf stage        | N/A       | 800-1000           |            | 100% flowers open      | 3500-4000           | 900-1200           |
|              | Just prior to harvest | N/A       | 500-800            |            | Tops falling over      | 2500-3000           | 600-900            |
|              | At first harvest      | N/A       | 300-500            | Squash     | First blossom          | N/A                 | 900-1000           |
| Eggplant     | First fruit (2 in)    | 4500-5000 | 1200-1600          |            | First harvest          | N/A                 | 800-900            |
|              | First harvest         | 4000-5000 | 1000-1200          | Tomato     | First buds             | 3500-4000           | 1000-1200          |
|              | Mid harvest           | 3500-4000 | 600-800            | (Field)    | First open flowers     | 3500-4000           | 600-800            |
| Muskmelon    | First blossom         | 4000-5000 | 1000-1200          |            | Fruit (1 in. diameter) | 3000-3500           | 400-600            |
| (Cantaloupe) | Fruit (2 in.)         | 3500-4000 | 800-1000           |            | Fruit (2 in. diameter) | 3000-3500           | 400-600            |
|              | First harvest         | 3000-3500 | 700-800            |            | First harvest          | 2500-3000           | 300-400            |
| Pepper       | First flower buds     | 3200-3500 | 1400-1600          |            | Second harvest         | 2000-2500           | 200-400            |
|              | First open flowers    | 3000-3200 | 1400-1600          | Watermelon | Vines (6 in. long)     | 4000-5000           | 1200-1500          |
|              | Fruit half-grown      | 3000-3200 | 1200-1400          |            | Fruit (2 in. long)     | 4000-5000           | 1000-1200          |
|              | First harvest         | 2400-3000 | 800-1000           |            | Fruit (half mature)    | 3500-4000           | 800-1000           |
|              | Second harvest        | 2000-2400 | 500-800            |            | At first harvest       | 3000-3500           | 600-800            |

### **Sustainable Nutrient Management**

A major objective of nutrient management is to bring the soil fertility level into the *optimum* range and to sustain that fertility level during crop growth. Once soil fertility has reached the *optimum* level, the nutrient application rate should be only large enough to maintain the *optimum* level. This can be accomplished by applying nutrients at a rate that closely matches the rate of nutrient removal in the harvested crop. The rate may need to be slightly higher to account for other losses such as leaching.

Keeping records of soil test results enables you to track changes over time and to adjust recommendations as needed to maintain soil fertility in the optimum range. Meaningful records require a consistent approach to soil testing in terms of sample collection, sampling depth, and laboratory submission. Soil test concentrations can vary somewhat from sample to sample and having records helps to spot unusual soil test values that should be rechecked.

Although soil fertility concentrations naturally fluctuate from year to year due to crop rotation and manure application, average concentrations of nutrients over time should remain in the optimum range, as shown in Figure B-3. If soil fertility levels are observed to fall in the *below optimum* or *deficient* category, under-fertilization is indicated. The nutrient recommendation should be adjusted so that the application rate is sufficient to meet the needs of the current crop, and to gradually rebuild the nutrient supply to the optimum level. If soil fertility concentrations are observed to climb into the *above optimum* or *exceeds crop needs* category, good crop yields may be obtained without adding the nutrient. Yield and quality are likely to be reduced by reapplying a nutrient already present in very high amounts. Over time, nutrient removal by crops should allow soil fertility concentrations to fall back into the optimum range (Figs. B-1 and 3).

Very high soil nutrient levels can be as detrimental to crop performance as low or deficient levels. High soil nutrient levels may not only result in an economic loss, but they may also cause problems to animals and/or the environment. Very high soil P levels may lead to deficiencies of other nutrients, especially of iron and zinc. High K levels can induce magnesium or calcium deficiency through competition for plant uptake and vice versa. Use best management practices to avoid increasing soil nutrient levels that are already high.

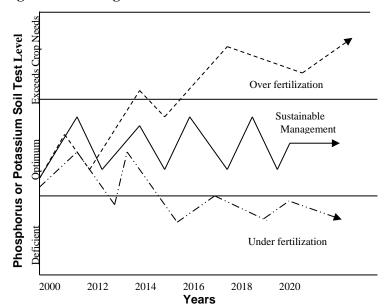


Figure B-3. Changes in Soil Test Levels over Time under Different Nutrient Management Scenarios

#### **Foliar Fertilization**

Plants usually obtain nutrients from the soil through roots, but plants can also absorb a limited amount of some nutrients through aerial organs, such as leaves. Properly managed soils are usually able to supply the essential mineral nutrients the crop will need during its development. If one or more soil-supplied nutrients become deficient or unavailable during the development of the crop, foliar nutrient applications may be beneficial. Care should be taken to use approved tank mixes if nutrients are combined with fungicides, insecticides, herbicides, or any other additive. Chelated nutrient sources are often optimal for tank mixes, but make sure to **read the label and conduct a jar test**. Generally, it is difficult to supply ample macro- and secondary nutrients through foliar fertilization, and application of this strategy should be focused on micronutrients only. If a nutrient deficiency occurs, efforts should be made to correct this deficiency via soil fertilization prior to the next growing season.

# **5. Soil Improvement and Organic Nutrient Sources**

Cover cropping is an important practice for sustainable vegetable production; some reasons to consider cover crops:

**Return organic matter to the soil**: Vegetable rotations are tillage intensive and organic matter is oxidized at a high rate. Cover crops help maintain soil organic matter concentrations, a critical component of soil health and productivity.

<u>Provide winter cover</u>: By having a cover crop - including roots - growing on a field in the winter you recycle plant nutrients (especially N), reduce N leaching losses, reduce erosion by wind and water, and reduce surface compaction and the effects of heavy rainfall on bare soils. Cover crops also compete with winter annual weeds and can help reduce weed pressure in the spring.

**Reduce certain diseases and other pests**: Cover crops help maintain soil organic matter concentrations. Cover crop residues can help increase the diversity of soil organisms and reduce soil borne disease pressure. Some cover crops may also release compounds that help suppress certain soil borne pests, *e.g.*, nematodes.

<u>Provide nitrogen for the following crop</u>: Leguminous cover crops, such as hairy vetch or crimson clover, can provide significant amounts of nitrogen, especially for late spring planted vegetables.

<u>Improve soil physical properties</u>: Cover crops help maintain or improve soil physical properties and reduce compaction. Roots of cover crops and incorporated cover crop residue will help improve drainage, water holding capacity, aeration, and tilth.

### **Small Grains and Ryegrasses**

Seeding spring oats at 60 to 100 lb/A during August or early September provides a good cover crop that will winter-kill in the colder areas but may overwinter in warmer areas. Rye, triticale, barley, or winter wheat can be seeded at 80 to 110 lb/A after early September. These crops can also provide strips for wind protection during the early part of the next growing season. Spring oats also works as a spring planted cover. Annual and perennial ryegrass or a mixture of the two seeded at 15-20 lb/A by early September are also good cover crops.

#### Legumes

Legumes such as hairy vetch, crimson clover, field peas, subterranean clover, and other clovers are excellent cover crops and can provide significant amounts of N for vegetable crops that follow. Good examples are hairy vetch drilled at 25-60 lb/A, crimson clover at a rate of 15-30 lb/A, or field peas such as Austrian Winter planted at 50-70 lb/A. Subterranean clover is an option for the southern part of the region. Hairy vetch works very well in no-till vegetable systems where it is allowed to reach flowering or early fruiting and then is killed by herbicides or with a roller-crimper. It is a common system for planting pumpkins in the region, but also works well for late plantings of other vine crops, tomatoes and peppers. Hairy vetch, crimson clover, field peas and subterranean clover can provide from 80 to well over 100 lb/A of N equivalent. See Table B-10 for estimated N credits from legumes. Remember to inoculate the seeds of these crops with the proper Rhizobia inoculants. All these legume species should be planted as early as possible, from the last week in August through the end of September to get adequate fall growth. Legume cover crops should be planted a minimum of 4 weeks before a killing frost.

Red clover planted late winter or early spring can be used ahead of early summer vegetables. Summer legume cover crops can be used for soil improvement and provide N prior to planting fall vegetable crops. These include sun hemp, cowpeas, soybeans, annual lespedeza, and several medic (alfalfa) species.

### **Summer Annual Grasses**

Summer grass cover crops such as sudangrass, forage sorghum or sorghum x sudangrass crosses, seeded at 20 to 40 lb/A, are good green manure crops. Several millet species including forage-type pearl millet, teff, German or foxtail millet, and Japanese millet are also good cover crops. They can be planted as early as field corn is planted and as late as August 15 in MD and VA, and July 25 to August 1 in cooler areas of NJ and PA. These crops should be clipped, mowed, or disked to prevent seed development that could lead to weed problems. Summer cover crops can be disked and planted in wheat or rye in September or allowed to winter-kill and tilled in the spring.

#### **Brassicas**

There has been increased interest in the use of certain brassicas, including both fully hardy overwintering species and species that will winter-kill but that can be planted in the spring ahead of crop production. They provide significant amounts of organic matter, recycle N, can reduce compaction (larger rooted types), and offer the potential for biofumigation (mustards and rapeseed). Plant by September 15 or in March-April. The following Brassicas are available:

Rapeseed and Canola - overwinter and are good biofumigants.

Forage, Oilseed, and Daikon Radish - very good for reducing compaction in soils; forage radish winter kills, oilseed radish is hardier.

**Mustards** (brown and yellow mustards as well as garden mustard) - offer good biofumigant potential; half hardy.

**Turnips** (forage and garden types) - good biomass production; half hardy.

Kale (forage and garden types) - winter hardy; good biomass production.

**Hybrid Forage Brassicas** (such as 'Typhon') - these are hybrid crosses of two or more species that will produce excellent fall growth, and some will overwinter. Rapeseed has been used as a winter cover (when planted by early September) and has shown some promise as a biofumigant, reducing certain nematode levels in the soil. Several mustard species also have biofumigation potential. To take advantage of biofumigation properties (rapeseed and several mustards) plant in late summer or spring. Allow plants to develop until just before going to seed. Decomposing leaves release the fumigant-like chemicals. Mow using a flail mower and plow down the residue immediately. Never mow down more area than can be plowed under within two hours. Mowing injures the plants and initiates a process releasing biofumigant chemicals into the soil. Failure to incorporate mowed plant material into the soil quickly, allows much of these available toxicants to escape by volatilization.

Several mustard species can be used for fall cover but not all species/varieties will winter over into the spring. A succession rotation of an August planting of biofumigant mustards that are tilled under in October followed by small grain can significantly reduce diseases for spring planted vegetables that follow. Make sure to mow and disk rapeseed and mustard in advance of seed maturation, since they can become serious noxious weeds.

### Other Cover Crops/Special Considerations

Several other cover crops may be useful. Buckwheat is a quick summer cover crop noted for its ability to smother out weeds. Marigold species have been used as nematode controls.

Many soils that are not very productive due to poor physical properties can be restored and made to produce good crops using a good rotation program. This practice also helps to counteract the buildup of many diseases and insects that attack vegetable crops. Small grains, sudangrass, sorghum x sudangrass, timothy, orchardgrass, ryegrass and other grass hay species are good soil-resting crops. Consult your state field crop or agronomy recommendations for details on seeding rates and management practices.

Intensive cropping, working the soil when it was too wet, and excessive traffic from using heavy-tillage equipment has severely damaged many soils. These practices cause soils to become very hard and compact, resulting in poor seed germination, loss of transplants, and shallow root formation. Also, such soils crust easily and compact severely, making them very difficult to irrigate properly. This results in poor plant stands, poor crop growth, low yields, and loss of income. Subsoil tilling in the row may help improve aeration and drainage of soils damaged by several years of excessive traffic from heavy equipment.

Alfalfa can aid in breaking up deep soil compaction. It is useful as a soil-resting crop and in crop rotations. However, it should not be used in rotation with other legumes such as: soybeans; peas; and snap, dry, and lima beans; and especially where soil-borne diseases have been a problem. Forage radish and oilseed radish are also very well suited to improving compacted soils.

Proper management of living cover crops can reduce nutrient loss during the winter and early spring. Living cover crops should be disked or plowed to return nutrients to the soil and before they seriously deplete soil moisture.

#### Sewage Sludge

Sewage sludge, or biosolids, is a by-product of the purification of wastewater. This type of material has significant organic matter content and contains micro- and macronutrients essential for plant growth. Sewage sludge can also contain contaminants such as heavy metals, organic contaminants, and human pathogens. Before it can be used for land application, sewage sludge must undergo additional treatment to stabilize and disinfest it. After appropriate treatment, federal and some state regulations allow the use of sewage sludge on vegetables. However, due to our lack of knowledge of biosolids and perishable food commodities **Extension does not recommend applying sewage sludge/biosolids to soils used for vegetable production.** If you elect to use biosolids despite this warning, the material should not be applied to steeply sloping land, soils with bedrock near the surface, highly leachable soils, soils having a pH less than 6.0, soils with high water tables, or fields near surface water. When considering the land application of biosolids, carefully review the regulations and consult with the United States Department of Agriculture (USDA) and the Natural Resources Conservation Service (NRCS).

### **Manure and Compost**

Manures can be used in vegetable production but must be applied with sufficient time ahead of harvest to minimize the risk from pathogens that cause foodborne illness (e.g., E. coli 0157:H7, Listeria, Salmonella). See Table B-10 for estimated available nutrient content for different manure types by animal. Manure testing is recommended for

developing nutrient management plan as the organic source of N in the manure will be available slowly. According to the US Department of Agriculture's National Organic Program, current guidelines for organic producers are to apply un-composted animal manures at least 90 days prior to harvest for crops whose harvestable portions do not come in contact with the soil and at least 120 days prior to harvest for crops whose harvestable portions do come in contact with the soil.

According to the US Food and Drug Administration's Food Safety Modernization Act Produce Safety Rule, current standards for subpart F (112.50-60) are under a deferred action on the application interval until FDA can perform a risk assessment to understand what effectiveness the integration of an appropriate interval or intervals may have on protecting public health.

An alternative to direct application of manure is to compost the manure. Properly composted manure can be applied to produce at any time before harvest.

Application and incorporation of compost to soils will increase soil organic matter and certain soil nutrient concentrations. Compost ingredients can include animal manures, scrap table foods, food wastes, leaves, grass, wood products, or other waste materials. Compost composition, nutrient analysis, and quality should be considered when used in vegetable production. Ingredients which make up specific compost may be alkaline (*e.g.*, lime is often added), resulting in a high pH of 7.5 to 8.5. Composts that have been made from manures may have high salt concentrations. Therefore, application rates of compost must be determined by considering nutrient content, salt levels, crop use, and pH before field applications are made. Composts are generally applied from 1 to 6 ton/A. Higher application rates may be deleterious. A compost analysis is essential to determine safe application rates.

A good extension web reference on the making and use of compost for vegetable production is <a href="https://aggie-horticulture.tamu.edu/vegetable/guides/composts-vegetable-fruit-production/">https://aggie-horticulture.tamu.edu/vegetable/guides/composts-vegetable-fruit-production/</a>. For more information on using organic nutrient sources including calculating how much to apply see: <a href="https://extension.psu.edu/using-organic-nutrient-sources">Using Organic Nutrient Sources</a> at: <a href="https://extension.psu.edu/using-organic-nutrient-sources">https://extension.psu.edu/using-organic-nutrient-sources</a>.

Table B-10. Plant Nutrient Value Credits to Be Allowed for Manure Applications and Crop Residues

| Manure Applications   | Pounds p           | Pounds per Ton                |                  |               | Coor Boridoos             | Pounds per Acre     |                               |                  |
|-----------------------|--------------------|-------------------------------|------------------|---------------|---------------------------|---------------------|-------------------------------|------------------|
|                       | N                  | P <sub>2</sub> O <sub>5</sub> | K <sub>2</sub> O | Crop Residues |                           | N                   | P <sub>2</sub> O <sub>5</sub> | K <sub>2</sub> O |
| Cattle manure         | 5-10 <sup>1</sup>  | 3                             | 3                | Alfalfa so    | od                        | 50-100 <sup>2</sup> | 0                             | 0                |
| Horse manure          | 6-121              | 3                             | 6                | Birdsfoot     | t trefoil                 | 40                  | 0                             | 0                |
| Liquid poultry manure | 7-15 <sup>1</sup>  | 5 10                          | 5-10 5-10        |               | clover sod                | 50                  | 0                             | 0                |
| (5-15% solids)        | /-13               | 3-10                          |                  |               | tch                       | 50-100 <sup>2</sup> | 0                             | 0                |
| Pig manure            | 5-10 <sup>1</sup>  | 2                             | 2                | Ladino c      | lover sod                 | 60                  | 0                             | 0                |
| Poultry manure        | 25-50 <sup>1</sup> | 40-80                         | 30-60            | Lespedez      | za                        | 20                  | 0                             | 0                |
|                       |                    |                               |                  | Red clove     | er sod                    | 40                  | 0                             | 0                |
|                       |                    |                               |                  | Soybeans      | s - grain harvest residue | 15                  | 0                             | 0                |
|                       |                    |                               |                  | Soybeans      | s - tops and roots        | 40                  | 0                             | 0                |

<sup>&</sup>lt;sup>1</sup> Lower values for fall- and winter-applied manure and higher values for spring applied manure. Use these data only if manure being used has not been analyzed. <sup>275</sup>% stand = 100-0-0, 50% stand = 75-0-0, and 25% stand = 50-0-0

### Herbicide Carryover in Compost

It is important to know the source and composition of any soil amendment or compost that is used on or around vegetable crops. Compost that contains hay, straw, grass clippings, and/or cow or horse manure may potentially be a carrier of herbicide residue. Several herbicides commonly used in pasture and turf production may be present in straw or hay and can pass through the digestive system of animals and remain in manure. These herbicides are toxic in very low concentrations to many vegetable crops. Symptoms are often similar to growth regulating herbicides and include twisted or cupped leaves, misshapen fruit, reduced yields, or plant death. Additional information can be found at: https://content.ces.ncsu.edu/herbicide-carryover.

### **Organic Production**

Nutrient sources used for certified organic production must be included in the National List of Allowed and Prohibited Substances, which can be found at: <a href="https://www.ams.usda.gov/about-ams/programs-offices/national-organic-program">https://www.ams.usda.gov/about-ams/programs-offices/national-organic-program</a>. The Organic Materials Review Institute (OMRI; see <a href="https://www.omri.org">https://www.omri.org</a>) reviews products submitted by companies against the National Organic Standard (NOS) and can help identify which products are allowed in organic production. Certifying agencies also review products for compliance with the NOS. Before using any product, it is best to check with your certifying agency to make sure the product is allowed and thereby avoid compromising your organic certification. See Table B-11 for a list of various products useable on organic farms.

Table B-11. Status for Organic Production, Mineral Nutrient Value, and Relative Availability of Various Materials Check with your certifying agency before using any of the listed materials, as the status for organic production may have changed.

| Material <sup>a</sup>                       | Status for Organic      | Percent Nutrients <sup>c</sup> |                               |                  | Relative     |  |
|---|-------------------------|--------------------------------|-------------------------------|------------------|--------------|--|
|   | Production <sup>b</sup> | N                              | P <sub>2</sub> O <sub>5</sub> | K <sub>2</sub> O | Availability |  |
| Animal Tankage (dry)                        | Allowed                 | 7                              | 10                            | 0.5              | Medium       |  |
| Bone Meal (raw)                             | Allowed                 | 2 to 6                         | 15 to 27                      | 0                | Slow         |  |
| Bone Meal (steamed)                         | Allowed                 | 0.7 to 4.0                     | 18 to 34                      | 0                | Slow Medium  |  |
| Cocoa Shell Meal                            | Allowed                 | 2.5                            | 1.0                           | 2.5              | Slow         |  |
| Compost (not fortified)                     | Allowedd                | 1.5 to 3.5                     | 0.5 to 1.0                    | 1.0 to 2.0       | Slow         |  |
| Cottonseed Meal (dry)                       | Allowede                | 6                              | 2.5                           | 1.7              | Slow Medium  |  |
| Dried Blood (dry)                           | Allowed                 | 12                             | 1.5                           | 0.57             | Medium Rapid |  |
| Fish Emulsion                               | Allowed                 | 5                              | 2                             | 2                | Rapid        |  |
| Fish Meal (dry)                             | Allowed                 | 14                             | 4                             | 0                | Slow         |  |
| Fish Scrap (dry)                            | Allowed                 | 3.5 to 12                      | 1 to 12                       | 0.08 to 1.6      | Slow         |  |
| Garbage Tankage (dry)                       | Allowed                 | 2.7                            | 3                             | 1                | Very Slow    |  |
| Grain Straw                                 | Allowed                 | 0.6                            | 0.2                           | 1.1              | Very Slow    |  |
| Guano (Bat)                                 | Restrictedf             | 5.7                            | 8.6                           | 2                | Medium       |  |
| 9Kelp <sup>g</sup>                          | Allowed                 | 0.9                            | 0.5                           | 4 to 13          | Slow         |  |
| Manureh (fresh) - Cattle                    | Restricted <sup>i</sup> | 0.25                           | 0.15                          | 0.25             | Medium       |  |
| Manureh (fresh) - Horse                     | Restricted <sup>i</sup> | 0.3                            | 0.15                          | 0.5              | Medium       |  |
| Manureh (fresh) - Sheep                     | Restricted <sup>i</sup> | 0.6                            | 0.33                          | 0.75             | Medium       |  |
| Manureh (fresh) - Swine                     | Restricted <sup>i</sup> | 0.3                            | 0.3                           | 0.3              | Medium       |  |
| Manure <sup>h</sup> (fresh) - Poultry (75%) | Restricted <sup>i</sup> | 1.5                            | 1                             | 0.5              | Medium Rapid |  |
| Manure <sup>h</sup> (fresh) - Poultry (50%) | Restricted <sup>i</sup> | 2                              | 2                             | 1.0              | Medium Rapid |  |
| Manure <sup>h</sup> (fresh) - Poultry (30%) | Restricted <sup>i</sup> | 3                              | 2.5                           | 1.5              | Medium Rapid |  |
| Manure <sup>h</sup> (fresh) - Poultry (15%) | Restricted <sup>i</sup> | 6                              | 4                             | 3                | Medium Rapid |  |
| Marl  | Allowed                 | 0                              | 2                             | 4.5              | Very Slow    |  |
| Mushroom Compost <sup>j</sup>               | Allowed <sup>k</sup>    | 0.4 to 0.7                     | 5.7 to 6.2                    | 0.5 to 1.5       | Slow         |  |
| Peanut Hulls                                | Allowed                 | 1.5                            | 0.12                          | 0.78             | Slow         |  |
| Peat and Muck                               | Allowed <sup>l</sup>    | 1.5 to 3.0                     | 0.25 to 0.5                   | 0.5 to 1.0       | Very Slow    |  |
| Pomaces <sup>m</sup> - Apple (fresh)        | Allowed                 | 0.17 to 0.3                    | 0.4 to 0.7                    | 0.2 to 0.6       | Slow         |  |
| Pomaces <sup>m</sup> - Apple (dry)          | Allowed                 | 0.7 to 0.9                     | 1.2 to 2.1                    | 0.6 to 1.8       | Slow         |  |
| Pomaces <sup>m</sup> - Castor               | Allowed                 | 5.0                            | 1.0                           | 1.0              | Slow         |  |
| Pomaces <sup>m</sup> - Winery               | Allowed                 | 1.5                            | 1.5                           | 0.80             | Slow         |  |
| Sawdust                                     | Allowedn                | 4                              | 2                             | 4                | Very Slow    |  |
| Soybean Meal (dry)                          | Allowed                 | 6.7                            | 1.6                           | 2.3              | Slow Medium  |  |
| Tobacco Stems (dry)                         | Allowed                 | 2                              | 0.7                           | 6.0              | Slow         |  |
| Wood Ashes <sup>o</sup>                     | Allowed <sup>p</sup>    | 0                              | 1 to 2                        | 3 to 7           | Rapid        |  |

<sup>&</sup>lt;sup>a</sup> Some materials may not be obtainable because of restricted sources.

<sup>&</sup>lt;sup>b</sup> Must be produced in accordance with the National Organic Standard to be allowed. Organic status was determined through listing with the Organic Materials Review Institute (OMRI; <a href="https://www.omri.org/">https://www.omri.org/</a>). Brand used may affect allowability; check with your certifier before using any product to avoid compromising your certification.

<sup>&</sup>lt;sup>c</sup> The percentage of plant nutrients is highly variable, mean percentages are listed.

<sup>&</sup>lt;sup>d</sup> Must be produced in accordance with the National Organic Standards to be used in organic production.

<sup>&</sup>lt;sup>e</sup> Brand used must not be derived from genetically modified cotton or contain prohibited substances.

f Allowed guano is decomposed and dried deposits from wild bats or birds. Must meet requirements for using raw manure.

<sup>&</sup>lt;sup>g</sup> Contains common salt, sodium carbonates, sodium and potassium sulfates.

h Plant nutrients are available during year of application. Nutrient content varies with the amount of straw and method of storage.

<sup>&</sup>lt;sup>1</sup> Uncomposted or raw animal manure must be used on fields with crops not to be consumed by humans or incorporated into the soil a minimum of 90 days before harvesting a product to be consumed by humans provided that the edible portion of the crop does not contact the soil or integrated into the soil a minimum of 120 days before harvesting a product to be consumed by humans that does come into contact with the soil. Using sewage sludge is prohibited in certified organic production.

<sup>&</sup>lt;sup>j</sup>Use only after composting in compliance with the National Organic Standard. Fresh mushroom compost is usually too high in soluble salts.

k Must meet compost requirements.

<sup>&</sup>lt;sup>1</sup>Not allowed if contains synthetic wetting agents.

m Plant nutrients are highly variable, depending on the efficiency and the processing techniques at the processing plant.

<sup>&</sup>lt;sup>n</sup> Allowed only if wood is untreated and unpainted.

<sup>&</sup>lt;sup>o</sup>Potash content depends upon tree species burned. Wood ashes are alkaline, contain about 32% CaO.

POnly from untreated and unpainted wood. Wood stove ash - only if not contaminated with colored paper, plastics, or other synthetic sources.

# C. Irrigation Management

# 1. Basic Principles

Moisture management throughout the growing season is a critical factor for production of high-quality vegetables. Even relatively short periods of inadequate soil moisture can adversely affect crops. Supplemental irrigation is beneficial in most years, since rainfall in the mid-Atlantic region is rarely uniformly distributed, even in years with above-average precipitation.

Moisture stress has varying effects on plants depending on developmental stage and type of stress. Moisture deficiencies occurring early in the crop cycle may delay maturity and reduce yields and quality. Shortages later in the season often decrease quality, as well as yields, or even result in irreversible crop damage. Over-irrigation, especially late in the season, can reduce quality and post-harvest life of the crop. Table C-1 shows the periods of crop growth when an adequate supply of water is critical for high quality vegetable production.

Applying the proper amount of water at the correct time and location is critical for achieving the optimum benefits from irrigation. The crop water requirement, termed evapotranspiration, or ET, is equal to the quantity of water lost from the plant (transpiration) plus that evaporated from the soil surface. Knowledge of ET is the most important factor for effective irrigation management. Many factors must be considered when estimating ET. The most important factor is the amount of solar radiation, which provides the energy to evaporate moisture from the soil and the plant. Other important factors are air temperature, wind speed, and humidity level. Different crops also have different rates of transpiration.

Instruments that measure soil moisture content are commonly used to measure changes in soil moisture and adjust irrigation schedules (see "Scheduling Irrigation with Soil Moisture Sensors" in the section C 2. Drip (Trickle) Irrigation below).

Table C-1. Most Critical Periods of Water Needs by Crops

| Crop        | Most Critical Period                   |
|-------------|--|
| Asparagus   | Brush (period following fern mowing)   |
| Beans: lima | Pollination and pod development        |
| Beans: snap | Pod enlargement                        |
| Broccoli    | Head development                       |
| Cabbage     | Head development                       |
| Carrots     | Root enlargement                       |
| Cauliflower | Head development                       |
| Corn        | Silking and tasseling, ear development |
| Cucumbers   | Flowering and fruit development        |
| Eggplants   | Flowering and fruit development        |
| Lettuce     | Head development                       |
| Melons      | Flowering and fruit development        |

| Crop            | Most Critical Period                        |
|-----------------|---|
| Onions: dry     | Bulb enlargement                            |
| Peas            | Seed enlargement and flowering              |
| Peppers         | Flowering and fruit development             |
| Potatoes: white | Tuber set and tuber enlargement             |
| Potatoes: sweet | Root enlargement                            |
| Radishes        | Root enlargement                            |
| Strawberries    | Establishment, runner development,          |
|                 | fruit enlargement                           |
| Squash: summer  | Bud development and flowering               |
| Tomatoes        | Early flowering, fruit set, and enlargement |
| Turnips         | Root enlargement                            |
| _               |   |

### **Crop Water Requirement**

Plant factors that affect the crop water requirement are crop species and variety, canopy size, leaf characteristics (size, shape, wax coating and orientation), plant population density, rooting depth, and stage of growth and development of the crop. The plant canopy size and shape influences transpiration, light absorption, reflection, and the rate that water evaporates from the soil. Crops that feature a canopy with more surface area for transpiration and sunlight interception (mature corn, potatoes, snap beans) use more water than crops which do not have an extensive canopy (onions, immature plants, recently transplanted crops). Rooting depths vary with crop species and may be affected by soil compaction, hard pans, and pH. Rooting depth determines the volume of soil from which the crop can draw water and is important when determining to what depth the soil must be wetted by irrigation. For most vegetables, effective rooting depth is approximately 12 inches.

Plant growth stage influences vegetable susceptibility to moisture stress. Irrigation is critical when establishing newly seeded or transplanted crops. During the first 1-2 weeks of seedling or transplant growth, the root system is not yet established in surrounding soil and irrigation can significantly increase plant survival, especially when soil moisture is marginal. Irrigation can also increase the uniformity of emergence and final stand of seeded crops. For seeded crops, reduce the rate of application and the total volume of water per application to avoid crusting (cohesion

#### C. Irrigation Management

of soil particles at the surface). If crusting is present, continue to apply low rates at high frequency while seedlings are emerging. Keeping the soil surface moist will reduce the force necessary for seeding emergence. Water use by vegetable crops increases up to full canopy and then will decrease thereafter. For warm season crops, peak water use can be as much as 0.30 inches per day in mid-summer.

Cultural practices also influence ET. Cultivation, mulching, weed growth, and method of irrigation are factors to consider. Cultivation generally increases soil evaporation but if crop roots are pruned or damaged by the cultivator, water uptake and transpiration may be reduced. Shallow cultivation may help eliminate soil crusts and improve water infiltration from rainfall or irrigation. Weeds compete with the crop for water and increase the volume lost through transpiration. Sprinkler irrigation wets the entire crop area and results in greater evaporation loss than trickle/drip irrigation that wets only the area in the region of the plant root system. Trickle/drip requires more frequent irrigation to prevent plant stress due to the relatively small, wetted area.

**Soil factors must also be considered.** Soils with high levels of silt, clay, and organic matter have greater available water-holding capacities than do sandy soils or soils that are compacted (Table C-2). Available water refers to the amount of water that a plant can withdraw from the soil. Soils with high available water-holding capacities require less frequent irrigation than soils with low available water-holding capacities. Low water holding capacity soils like loamy sands and sandy loams require frequent irrigation in smaller amounts due to the low holding capacity.

Another soil factor that influences irrigation practices is the soil infiltration rate. Water should not be applied to soils at a rate greater than the rate at which soils can absorb water; This can be problematic in silt and clay loam soils particularly with sprinkler irrigation. Excessive irrigation may lead to erosion from runoff and promote disease development. Table C-3 lists the typical infiltration rates of several soils.

Table C-2. Available Water Holding Capacity Based on Soil Texture

| Soil Texture                    | Available Water Holding<br>Capacity (inch of water/<br>inch depth of soil) |
|---------------------------------|--|
| Coarse sand/compacted sands     | 0.02 - 0.06  |
| Fine sand                       | 0.04 - 0.09  |
| Loamy sand                      | 0.06 - 0.12  |
| Sandy loam                      | 0.11 - 0.15  |
| Fine sandy loam/compacted loams | 0.14 - 0.18  |
| Loam and silt loam              | 0.17 - 0.23  |
| Clay loam and silty clay loam   | 0.14 - 0.21  |
| Silty clay and clay             | 0.13 - 0.18  |

Table C-3. Soil Infiltration Rates Based on Soil Texture

| Soil Texture    | Soil Infiltration Rate (inch/hour) |
|-----------------|------------------------------------|
| Coarse sand     | 0.75 - 1.00                        |
| Fine sand       | 0.50 - 0.75                        |
| Fine sandy loam | 0.35 - 0.50                        |
| Silt loam       | 0.25 - 0.40                        |
| Clay loam       | 0.10 - 0.30                        |

### **Irrigation Principles**

There is no simple method to accurately schedule irrigations since all the above factors interact to determine actual ET. In the absence of reliable methods to estimate ET, the following should be kept in mind when deciding when and how much to irrigate:

- 1. Soils vary greatly in water-holding capacity and infiltration rate. Silt and clay soils and soils high in organic matter can hold much more water than sandy soils low in organic matter.
- 2. Water loss from plants and the soil surface is much greater on clear, hot, windy days than on cool, overcast, humid days. During periods of hot, dry weather, when the crop is at full canopy, ET rates may reach 0.3 inch/day or higher.
- 3. Research shows that irrigating to maintain soil moisture levels in a narrow range, just below field capacity (60 to 80% available soil moisture), results in better crop performance than if the range is broader. Soil moisture

- monitoring is therefore a more accurate way to determine irrigation needs.
- 4. Plastic mulches reduce evaporation from the soil but also reduce the amount of water that can reach the root zone from rain. Thus, much of the natural precipitation should be discounted when scheduling irrigations for crops grown under plastic mulch.
- 5. On moderate moisture holding capacity soils, apply 0.25-0.75 inches of water per irrigation. This will ensure that water reaches active areas of the root zone. The exception is during early crop growth and establishment when lower rates may be appropriate. With sandy soils daily irrigation, applying only what can be used that day is best. Splitting or pulsing the daily application with a 2+ hour break between applications has shown benefits particularly in very coarse soil.
- 6. If irrigation water has a high salt content (for example wells in coastal aquifers or tidal streams), excess water should be applied per irrigation to leach any salts before they are concentrated by evaporation. It is necessary to regularly measure the salinity of tidal surface water to prevent crop damage.
- 7. Total weekly water needs for vegetable crops will increase up to full canopy and decrease thereafter. Irrigation rates should be adjusted accordingly. Critical crop stages such as fruiting, or tuber bulking should also be considered in determining weekly irrigation rates.

# 2. Drip (Trickle) Irrigation

Drip (or trickle) irrigation is used on a wide range of vegetable crops. Drip (or trickle) irrigation is a method of slowly applying small amounts of water directly to the plant root zone. Water is applied frequently, often daily or several times a week, to maintain favorable soil moisture conditions. The primary advantage of drip irrigation systems is that water use is more efficient than with overhead sprinkler irrigation systems. In many cases, one-half or less of the water applied with sprinkler or surface systems is required with drip systems because there is no evaporation loss from the soil surface. Most of the water conservation from drip occurs early season. The difference in water use between drip and sprinkler is negligible once full canopy is achieved. In addition, substances applied through the drip irrigation system, such as pesticides and fertilizers, can be conserved along with water provided that the drip system is managed correctly.

Drip irrigation systems have several other advantages over sprinkler and surface irrigation systems. Low flow rates and operating pressures are typical for drip systems. These characteristics lead to lower energy and equipment costs. Once in place, drip systems require little labor to operate, can be automatically controlled, and can be managed to apply precisely the amount of water needed by the crop, which also reduces operating costs. With most drip systems, disease and insect damage is reduced because leaves are not moistened by irrigation water. In addition, the areas between rows remain dry, which reduces weed growth and water use, as well as pests and pathogens in these areas of the field. Another advantage is that field management operations can continue during irrigation.

There are also potential problems with drip irrigation systems. Most drip irrigation systems require a higher level of management than other irrigation systems. Moisture dispersal throughout the soil is limited, and usually a smaller soil water reserve is available to plants. Under these conditions, the potential to stress plants is greater than with other types of irrigation systems. Drip systems must be carefully managed to avoid localized moisture stress.

The equipment used in drip systems can present potential problems. Drip irrigation equipment can be damaged by insects, rodents, and laborers. Pressure regulation is critical, and filtration is required. The drip system, including pump, headers, filters, and connections must be checked and ready to operate before planting. Failure to have the system operational could result in costly delays, poor plant survival or irregular stands, and reduced yield. Drip systems cannot be used for frost control. Calculating the length of time required to apply a specific depth of water with a trickle irrigation system is more difficult than with sprinkler systems. Drip systems add additional cost for processing vegetables, are not adapted to drilled crops such as peas and, therefore, may not be economical for these crops.

Drip irrigation is especially effective when used with plastic film or organic mulches. Unlike sprinkler systems, trickle systems apply water to only a small portion (wetted zone) of the total crop acreage. Usually, a fair assumption to make is that the mulched width approximates the extent of the plant root zone and should be used to calculate system run times for most vegetables. Table C-4 shows the amount of water applied per hour with a drip irrigation system, based on the drip tube flow rate and the total cropped area (excluding drive rows). The use of this table requires that the drip system be operated at the pressure recommended by the manufacturer.

#### C. Irrigation Management

**Table C-4. Irrigation Applied per Hour per Cropped Acre (Inches)** 

| Drip Tape Flow  | Tape Spacing (ft) 2.5 3 4 5 6 7 8 |      |      |      |      |      |      |  |
|-----------------|-----------------------------------|------|------|------|------|------|------|--|
| Rate (gpm/100') |                                   |      |      |      |      |      |      |  |
| 0.22            | 0.08                              | 0.07 | 0.05 | 0.04 | 0.04 | 0.03 | 0.03 |  |
| 0.34            | 0.13                              | 0.11 | 0.08 | 0.07 | 0.05 | 0.05 | 0.04 |  |
| 0.45            | 0.17                              | 0.14 | 0.11 | 0.09 | 0.07 | 0.06 | 0.05 |  |
| 0.67            | 0.26                              | 0.21 | 0.16 | 0.13 | 0.11 | 0.09 | 0.08 |  |

Table C-5 presents the maximum recommended irrigation period for drip irrigation systems. The irrigation periods listed assume that 50% of the available water in the root zone is depleted (see next section on the use of soil moisture monitoring equipment for determining when this occurs). Soil texture directly influences the water-holding capacity of soils and, therefore, the depth reached by irrigation water.

Table C-5. Maximum Number of Hours per Application for Drip Irrigated Vegetables

Based on a 12-inch deep root zone and irrigation at 50% soil moisture depletion during the day.

Cut the maximum run times in half for nighttime irrigation and when active crop water use is not occurring.

| Soil Texture Estimated Wetted Maximum Run Time (hours) by Tape Flow Rate (gpm/100') |            |                     |      |      |     |  |
|---|------------|---------------------|------|------|-----|--|
|   | Width (in) | 0.22 0.34 0.45 0.67 |      |      |     |  |
| Coarse Sand   | 8          | 1.5                 | 1.0  | 0.7  | 0.5 |  |
| Fine Sand   | 10         | 3.3                 | 2.1  | 1.6  | 1.1 |  |
| Loamy Sand  | 12         | 5.1                 | 3.3  | 2.5  | 1.7 |  |
| Sandy Loam  | 16         | 9.8                 | 6.4  | 4.8  | 3.2 |  |
| Fine Sandy Loam   | 20         | 15.1                | 9.8  | 7.4  | 5.0 |  |
| Loam and Silt Loam  | 24         | 22.7                | 14.7 | 11.1 | 7.4 |  |
| Clay Loam   | 24         | 19.3                | 12.5 | 9.4  | 6.3 |  |
| Silty Clay and Clay   | 24         | 17.0                | 11.0 | 8.3  | 5.6 |  |

### **Scheduling Irrigation with Soil Moisture Sensors**

Irrigation scheduling is a management practice used to determine how often to irrigate and how much water to apply with each irrigation. Irrigation duration was discussed in the previous section and should be based on soil available water-holding capacity and soil moisture depletion level. Soil moisture sensors are tools used to measure soil water. This then can be used to determine how much the soil moisture has been depleted and when irrigation should be scheduled.

# **Determining Soil Moisture Levels:** Hand-Feel Method

The easiest and cheapest method to determine soil moisture levels for irrigation scheduling. Soil samples are collected using a soil probe or shovel and the moisture level is estimated by "feeling" the soil and comparing to known conditions. This method can allow for multiple depth of sample and is not susceptible to equipment failures however it does require an experienced operator to get consistent results. The United States Department of Agriculture Natural Resource Conservation Service USDA-NRCS provides an excellent guide to using the hand feel method available at <a href="https://www.nrcs.usda.gov/Internet/FSE\_DOCUMENTS/nrcs144p2\_051845.pdf">https://www.nrcs.usda.gov/Internet/FSE\_DOCUMENTS/nrcs144p2\_051845.pdf</a> or at your local NRCS office.

#### **Tensiometers**

Tensiometers are excellent tools for determining irrigation frequency because they indirectly measure water available in the crop root zone. Tensiometers are glass or plastic tubes filled with water a hermetically sealed with a porous ceramic tip submerged in the soil, and vacuum gauge at the other end. As the soil dries its capillary action will try to suck the tensiometer water threw the ceramic tip creating a vacuum. This vacuum is a measure soil tension or "soil suction" or "matric potential". Soil tension is a measure of how tightly water is held in the soil and is measured in pressure units of centibars (cb) or kilopascals (kPa). These are different units of measurement of the same condition: soil vacuum. The soil tension measured with tensiometers is an indirect indication of soil moisture content and can be used as an indicator of irrigation need.

Table C-6 contains guidelines for using soil tension data to schedule irrigation events. Field capacity is the moisture content at which a soil is holding the maximum amount of water it can against the force of gravity. This moisture content is reached 24 to 72 h after a saturating rain or irrigation. Field capacity corresponds to soil tension levels ranging from 5 to 10 cb in coarse-textured soils and as high as 40 cb in fine-textured soils.

**Table C-6. Irrigation Guidelines for Tensiometers** 

| Soil Texture                | Soil Tension (cb) | Soil Moisture Status and Irrigation Requirement      |  |  |
|-----------------------------|-------------------|--|--|--|
| Sand, Loamy Sand            | 5 – 10            |  |  |  |
| Sandy Loam, Loam, Silt Loam | 10 – 20           | Soil at field capacity; no irrigation required       |  |  |
| Clay Loam, Clay             | 20 - 40           |  |  |  |
| Sand, Loamy Sand            | 20 – 40           |  |  |  |
| Sandy Loam, Loam, Silt Loam | 40 – 60           | 50% of available water depleted; irrigation required |  |  |
| Clay Loam, Clay             | 50 – 80           |  |  |  |

The soil tension range corresponding to the time when irrigation should begin is also influenced by **soil texture**. In coarse-textured soils, irrigation should begin at soil tensions of 20 to 40 cb. In extremely coarse-textured soils, irrigation may be necessary at even lower tensions (see Table C-6). Conversely, medium- and fine-textured soils do not need to be irrigated until soil tensions reach higher values, as shown in Table C-7. For all soil types, irrigate when a maximum of 50% of available water has been depleted. Lower depletion allowances may be used depending upon specific crop and management needs.

The utility of tensiometers in fine-textured soils is limited due to the range of detection. When soil dries beyond the 80 cb tension level, the column of water in the tensiometer "breaks," allowing air to enter the device. After breaking tension, the device ceases to operate correctly until it is serviced. Thus, tensiometers are most practical in sandy or coarse-textured soils where normal soil tension levels are well below the point of breaking tension. In sandy soils it is often desirable to use ½ bar gauges that read in the 0-50 cb range rather than the standard 0-100 cb.

Ideally, four tensiometers per management zone should be used to account for variability in soil texture and other factors within the field. Install at least one tensiometer in the area that will likely require water sooner than other areas of the field (*e.g.*, sandier soils, higher elevations). The remaining tensiometers should be placed to inscribe a triangle within the area to be irrigated, but inside field edges. The inherent variability of the irrigation system should also be considered as the overlaps of sprinklers or the reduced output of drip due to run length or slope will affect the reading. Irrigation decisions are based on the average of all the readings.

Tensiometer placement influences measured soil tension levels. Tensiometers should be placed where plant roots are actively growing. It is appropriate to monitor soil tension 6-12 inches below the soil surface and within 6-12 inches from the plant base. If using drip irrigation, place the tensiometer axis close to the drip tape and the sensor (tip) buried 6-12 inches below the soil surface. This ensures that readings reflect moisture in the root zone and decrease when irrigation occurs. Placement near the drip tape is even more important when growing in coarse-textured soils and on raised, mulched beds. In these situations, the bed shoulders often remain very dry and placing tensiometers there will not give an accurate measure of soil tension in the active crop root zone.

Tensiometers can also be used in other ways. Placing tensiometers at various soil depths at the same location is useful for determining whether an irrigation or rainfall has reached a certain depth. Placing tensiometers at various depths is also useful for determining the depth from which plants draw the most water.

#### **Resistance Meters**

Electrical resistance meters determine soil water by measuring the electrical resistance between two wire grids embedded in a porous matrix such as gypsum, ceramics, glass fibers, or nylon cloth. To measure soil moisture, sensors are buried in the crop root zone in the soil. The electrical resistance of sensors varies with water content, which in turn is dependent upon the water content of the soil in contact with them. As the soil dries, the sensor loses water and the electrical resistance increases. Therefore, resistance changes within the sensor as measured by the meter can be interpreted in terms of soil water content. New generation "matrix" sensors are more accurate and consistent than are older "gypsum" sensors. The sensors, which have embedded stainless steel electrodes are installed at desired locations and depths in the soil during the growing season. Insulated wires from each sensor are brought above the soil surface where they can be plugged into a portable meter for reading.

Resistance sensors are generally calibrated in terms of soil water tension so that readings are applicable across soil textures. Sensors should be calibrated for each soil type. The way different commercial sensors respond to changes in soil water tension varies considerably and manufacturers provides calibration curves for their equipment.

#### C. Irrigation Management

When sensor readings are expressed as soil water tension, the irrigation chart in Table C-6 can be used as a guide. Prepare resistance matrix sensors according to manufacturer's recommendations before installation. This normally requires soaking in water. Soaking removes air from the sensors and insures accurate meter readings.

Using a soil probe or auger, bore a hole in the row slightly larger than the sensor. Make a separate hole for each sensor to desired depth. Crumble up at least 3 inches of soil removed from the hole and put it back into the hole. Pour about ½ cup of water into the hole to form a slurry of mud at the bottom. Push the sensor firmly to the bottom of the hole, forcing the slurry to envelop the sensor. A good way to do this is to use a section of ½-inch electrical conduit or pipe; slip the conduit over the lead wire and against the top of the sensor. Back fill the holes with soil 3 or 4 inches at a time, tamping firmly as the hole is filled. Drive a stake midway between the filled holes and tie the wire leads to the stake. Be sure to mark the wires in some manner so that you can identify which one is for the shallow sensor and which one is for the deeper sensor. Install and locate resistance sensors and meters in a similar manner as for tensiometers to give accurate information of soil water depletion.

#### **Volumetric Soil Moisture Sensors**

Volumetric soil water sensors such as TDR (Time Domain Reflectometry) and FDR (Frequency Domain Reflectometry) sensors can measure soil water accurately. They require power sources to operate (battery, solar, wired) and are typically much more expensive than tensiometers and resistance blocks. For irrigation scheduling, sensors at various depths and locations in the field are installed and monitored. Soil moisture is recorded as volume of water per volume of soil. This then can be related to available soil water percent based on a specific soil type by calibration to produce a soil water curve.

#### **Maintaining Drip Irrigation Systems**

Water is carried through plastic tubing and distributed along the tubing through orifices or devices called emitters. The emitters dissipate the pressure from the system by forcing the water exiting from an emitter through orifices, tortuous flow paths, pressure reducing flow paths, or long low paths, thus allowing a limited flow of water to be discharged. The pressure-reducing flow path also allows the emitter diameter to remain relatively large, allowing particles that could clog an emitter to be discharged.

Insect damage to thin-walled polyethylene drip tubing or "tape" can be a major problem. Ants, wireworms, earwigs, mole crickets, field crickets, grubs and other insects typically damage drip tape by chewing holes through the side walls. This damage destroys the integrity of the tape, resulting in small to massive leaks that may result in poor moisture distribution and soil erosion.

Other types of drip tape damage may be mistaken for insects. For example, rats, mice, gophers and birds can chew, gnaw or peck holes in thin walled polyethylene tapes. Damaged tape should be inspected under magnification to provide clues to the source prior to taking action to remediate the responsible agent.

Although modern emitter design reduces the potential for trapping small particles, emitter clogging remains the most serious problem with trickle irrigation systems. Clogging can be attributed to physical, chemical, or biological contaminants. Filtration and occasional water treatment may both be necessary to keep trickle systems from clogging.

Bacteria can grow inside trickle irrigation tubes and form a slime that can clog emitters. Algae present in surface waters and in high iron wells can also clog emitters. Bacteria and algae can be effectively controlled by chlorination of the trickle system. Periodic treatment **before** clogging develops can keep the system functioning efficiently. The frequency of treatment depends on the quality of the water source. Generally, two or three treatments per season is adequate.

Irrigation water containing high concentrations of iron (greater than 1 ppm) can also result in clogging problems due to types of bacteria that "feed" on dissolved (ferrous) iron. The bacteria secrete a slime called ochre that may combine with other solid particles in the trickle tubing and plug emitters. The precipitated (ferric) form of iron, known commonly as rust, can also physically clog emitters. Treating water containing iron with chlorine will oxidize the dissolved iron, causing the element to precipitate so that it can be filtered and removed from the system. **Chlorine treatment should take place upstream of filters** in order to remove the precipitated iron and microorganisms from the system. Take care when adding chlorine to trickle irrigation systems, however, since concentration at or above 30 ppm can be toxic to growing plants.

Chlorine is available in either gas, liquid, or solid forms. Chlorine gas is extremely dangerous and not recommended for agricultural purposes. Solid chlorine is available as granules or tablets containing 65 to 70 percent calcium hypochlorite. Liquid chlorine is available in many forms, including laundry bleach and post-harvest wash

materials. Liquid forms typically contain between 5 and 15 percent sodium hypochlorite. **Use chlorine only if the product is labeled for use in irrigation systems**.

Because chlorination is most effective at pH 6.5 to 7.5, some commercial chlorination equipment also injects buffers to maintain optimum pH for effective kill of microorganisms. This type of equipment is expensive but more effective than simply injecting sodium hypochlorite solution. The rate of chlorine injection required is dependent on the number of microorganisms, the amount of iron in the water source, and the method of treatment being used.

For managing dissolved iron and microbes in the water source, one of the following basic strategies is suggested as a starting point:

#### For iron treatment:

• Inject liquid sodium hypochlorite continuously at a rate of 1 ppm for each 1 ppm of iron in irrigation water. In most cases, 3 to 5 ppm is sufficient.

#### For bacteria and algae treatment:

- Inject liquid sodium hypochlorite continuously at a rate of 5 to 10 ppm where the biological load is high.
- Inject 10 to 20 ppm during the last 30 minutes of each irrigation cycle.
- Inject 50 ppm during the last 30 minutes of irrigation cycles one to two times each month. Super chlorinate (inject at a rate of 200 to 500 ppm) once per month for the length of time required to fill the entire system with this solution and shut down the system. After 24 hours, open the laterals and flush the lines.

Chlorine can be injected using many types of fertilizer/pesticide injectors, including positive displacement injection pumps. These types of pumps are powered by gasoline or electric motors and include piston, diaphragm, gear or lobe, and roller (or peristaltic) types.

The injection rate for positive displacement injection pumps can be calculated from the following equation:

#### **Injection rate of chlorine solution in gallons per hour =**

[(0.006) x (desired chlorine concentration in ppm) x (irrigation gal per minute)] / % chlorine in bleach or concentrate

As an example, assume household bleach (5.25% sodium hypochlorite) is being used as a chlorine solution, that a treatment level of 5 ppm of chlorine is desired, and that the trickle system has a 200 gal per minute flow rate.

Injection rate of chlorine solution in gallons per hour =  $[(0.006) \times (5 \text{ ppm}) \times (200 \text{ gal/minute})] / 5.25\% = 1.14$ -gal chorine per hour

Proportional injectors are also commonly used to inject chlorine. Proportional injectors are powered by the water pressure of the irrigation system and inject materials at a rate which is proportional to the irrigation system flow rate or system pressure. Injection rates are often adjustable and are usually specified as ratios, percentages, or ppm. Table C-7 lists equivalent values of these injection rate units.

For proportional injectors, the following equation can be used to calculate the required chlorine solution injection rate:

#### Injection rate of chlorine solution in ppm concentrate=

[(100) x (desired chlorine concentration in ppm)] / % chlorine in bleach or concentrate

As an example, assume post-harvest wash material (12.5% sodium hypochlorite) is being used as a chlorine solution and that a treatment level of 10 ppm of chlorine is desired.

Injection rate of the chlorine solution in ppm concentrate =  $[(100) \times (10 \text{ ppm})] / 12.5\% = 80 \text{ ppm}$ 

It is important to note that both liquid and solid forms of chlorine will cause water pH to rise. This is critical because chlorine (sodium hypochlorite) is most effective in water at pH 6.5-7.5. If water pH is above 7.5, it must be reduced to 6.5-7.5 for chlorine injection to be effective as a disinfectant.

#### **Important** Notes

- 1. Approved backflow control valves and interlocks must be used in the injection system to prevent contamination of the water source. This is an absolute requirement if a public water source is used.
- 2. Chlorine concentrations above 30 ppm may cause phytotoxicity.

#### C. Irrigation Management

**Table C-7. Equivalent Injection Proportions** 

| Ratio    | ppm     | Percent |
|----------|---------|---------|
| 1:10,000 | 100     | 0.01    |
| 1:5,000  | 200     | 0.02    |
| 1:2,000  | 500     | 0.05    |
| 1:1,000  | 1,000   | 0.1     |
| 1:500    | 2,000   | 0.2     |
| 1:200    | 5,000   | 0.5     |
| 1:100    | 10,000  | 1       |
| 1:50     | 20,000  | 2       |
| 1:20     | 50,000  | 5       |
| 1:10     | 100,000 | 10      |

## 3. Fertigation

Drip irrigated crops are usually fertilized during the growing phase through the irrigation system, termed fertigation. Before considering a fertilization program for mulched-drip irrigated crops, have the soil pH checked. If a liming material is needed to increase the soil pH, the material should be applied and incorporated into the soil as far ahead of mulching as practical. For most vegetables, adjust the soil pH to around 6.5 (see Table B-1).

When using drip irrigation in combination with plastic mulch, apply the recommended amount of pre-plant fertilizer and incorporate 5-6 inches into the soil before laying the mulch. If equipment is available, apply the pre-plant fertilizer only to the soil area that will be covered by the mulch. This is more efficient than a broadcast application to the entire field.

The most efficient method of fertilizing an established mulched row crop is through a drip tape installed with the plastic layer (see below). Due to the very small orifices in the drip tubing/tape, a completely soluble fertilizer or liquid solution must be used through the irrigation system. While in the past a 1-1-1 (N-P<sub>2</sub>O<sub>5</sub>-K<sub>2</sub>O) ratio of completely soluble fertilizer, such as a 20-20-20 has been used successfully, in most cases, lower P concentrations are now recommended (for example 2-1-2 or 4-1-4 ratio). Solutions often are used without P<sub>2</sub>O<sub>5</sub> (1-0-1 ratio) and this is specifically recommended where there is a high likelihood of P precipitating out of irrigation water and clogging drip emitters (hard irrigation water supplies). If water sources contain high levels of calcium, calcium phosphate may precipitate which can clog drip emitters.

Including the essential micronutrients with the completely soluble N-P<sub>2</sub>O<sub>5</sub>-K<sub>2</sub>O fertilizer has resulted in positive yield responses. Including boron with the completely soluble N-P<sub>2</sub>O<sub>5</sub>-K<sub>2</sub>O fertilizer on sandy loam soils testing low to low-medium in boron is highly recommended for medium and high boron demand vegetable crops.

Liquid fertilizer concentrates are available for direct injection. Soluble fertilizer nutrients to be applied to plants through the drip irrigation system are first completely dissolved in water to produce a concentrate. These concentrates are usually introduced into the irrigation system following filtration using a fertilizer injector designed for this purpose.

#### **Fertigation Rates for Drip Irrigated Plasticulture Crops**

All rates of soluble fertilizers applied through the drip irrigation system are based on crop recommendations (see individual vegetable crops in chapter F). Suggested fertigation programs for common drip irrigated crops are given in chapter F for the standard linear bed feet contained in an acre of that crop. This is called the Linear Bed Foot (LBF) system for fertilizer application. Rates are adjusted if crops are planted in row widths different from the standard, (more or less linear bed feet per acre). All fertigation recommendations are expressed in lb./A. Use of LBF as a fertilizer rate assures that an appropriate rate of fertilizer will be applied, regardless of the total number LBF in the cropped area. Use of lb./A to express the fertilizer rate requires an adjustment based upon actual cropped area. The goal is to provide a specific concentration of nutrients to plant roots, or a specific amount of fertilizer within a certain volume of soil. This approach assumes that most plant roots are confined within the volume of soil comprising the bed under plastic mulch. Fertigation can occur with each irrigation event, weekly, or prior to important crop growth stages.

## Calculating the fertilizer requirements for a fertigated acre based on 6-foot bed centers a. Example for a soluble dry fertilizer to be dissolved and distributed through drip fertigation.

If 40 pounds of N, 40 pounds of P ( $P_2O_5$ ), and 40 pounds of potash ( $K_2O$ ) per 7,260 linear bed feet (standard acre) per application are recommended, select a dry, completely soluble fertilizer with a 1-1-1 ratio, such as a 20-20-20. To determine the amount of 20-20-20 needed per acre, divide the percent N,  $P_2O_5$ , or  $K_2O$  contained in the fertilizer into the quantity of the respective plant nutrient needed per acre and multiply the answer by 100: [40 lb nitrogen needed / 20% N in fertilizer] x 100 = 200 lb 20-20-20 per acre

#### b. Example for a liquid fertilizer distributed through drip.

Assume the same 40 lb. N-P<sub>2</sub>O<sub>5</sub>-K<sub>2</sub>O and a 6-6-6 liquid is used.

If one gal of this fertilizer weighs 10 lb., 67 gal of 6-6-6 liquid fertilizer per acre per application is required.

1 gal (10 lb.) of 6-6-6 contains:

10 lb. x .06 (6% N) = 0.6 lb. N in each gal

40 lb N per acre needed / 0.6 lb N per gal 6-6-6=67 gal of 6-6-6 needed per acre

## 4. Subsurface Drip Irrigation Systems

Sub-surface drip irrigation, most commonly known as SDI, is the practice of using drip tape buried at depth for multi-year irrigation applications. These systems are easily automated and can significantly decrease labor requirements. Water quality is a critical component of the success of an SDI system. Maintaining adequate water quality will maximize both system performance and longevity.

SDI is best addressed in two separate categories: Short-term SDI and Long-term SDI: Short-term SDI (ST SDI) is defined by a life expectancy ranging from 3 to 10 years. However, system life alone does not define Short-term SDI. These systems are typically used on mid-valued vegetable crops (for example: processed crops). ST SDI systems are commonly designed to deliver peak ET water demand to crops giving the grower greater control in meeting the crop's water needs. Typically, drip tape is installed between 3 inches and 10 inches in depth, along each crop row on a raised bed. The headers of the drip tape can be supplied with water via surface hose or permanently buried PVC pipe; the other end of the drip lateral is typically left exposed for flushing. ST SDI offers many of the advantages of surface drip irrigation without the annual expense of drip tape replacement. After year one, insect damage from mole crickets and wire worms can be a problem with few chemical controls. These problems are reduced with deeper tape placement.

Long-term SDI (LT SDI) is characterized by a life expectancy of 10 years or greater. These systems are primarily designed for commodity crops (for example: corn, cotton). The LT SDI systems are designed to efficiently deliver water to large expanses of acreage. Due to limited water availability and high crop water demand, Long-term SDI systems are not typically designed to replenish peak volume needs, but rather used to manage soil moisture profile during periods of peak water demand. Drip tape is installed from 12 inches to 18 inches in depth depending primarily on soil characteristics. Drip tape is typically centered between rows of the crop. The drip tape is attached on each end to permanently buried PVC pipe; with one pipe serving as the water supply and the other pipe providing the flushing function. LT SDI offers many of the advantages of surface drip irrigation, however water is applied in a manner to best economize the application while fulfilling the needs of crops. In sandy soils LT SDI becomes less ideal as the capillary of the soil is low, thus limiting the ability of the deep tape to wick moisture to the surface. Disadvantages include the inability to activate surface applied herbicides, inability to irrigate the shallow root zone to improve germination, difficulty locating tape leaks in season, and the need to prevent field rutting by equipment during harvest.

## 5. Chemigation

Chemigation is the application of any pesticide through any irrigation system and includes furrow, border, overhead and drip irrigation systems. Certain pesticides are labeled for application through irrigation systems (insecticides and fungicides commonly). Posting of areas to be chemigated is required when (1) any treated area is within 300 ft of sensitive areas such as residential, labor housing, businesses, hospitals, or any public zones such as schools, parks and playgrounds, or (2) when the chemigated area is open to the public such as golf courses or retail greenhouses.

#### C. Irrigation Management

Prior to chemigation, first charge the irrigation system, then introduce the pesticide uniformly over the crop being irrigated. After chemigation, flush the irrigation system with fresh water. In drip systems, do not overwater during the flush phase to retain the pesticide in the root zone. The label must allow the use of chemigation before any pesticide can be applied in the irrigation system. Consult the label for all rates and restrictions before use. Note that some labels specify that chemigation can be done only with certain types of irrigation, *i.e.*, drip or sprinkler.

### **Chemigation Systems Connected to Public Water Systems**

These systems must contain a functional, reduced-pressure zone, backflow preventer or the functional equivalent in the water supply line upstream from the point of pesticide introduction. The pesticide injection pipeline must contain a functional, automatic, quick-closing check valve to prevent flow of fluid back toward the injection pump.

- The pesticide injection pipeline must also contain a functional, normally closed, solenoid-operated valve located
  on the intake side of the injection pump connected to the system interlock to prevent fluid from being withdrawn
  from the supply tank when the system is either automatically or manually shut down.
- A functional interlocking control, to automatically shut off the pesticide injection pump when the water pump
  motor stops is also required, or in any situation where the water pressure decreases to the point where pesticide
  distribution is adversely affected.

Chemigation systems must use a metering pump, such as a positive displacement pump capable of being fitted with a system interlock.

#### **Chemigation with Drip and Overhead Irrigation Systems**

A safe and effective chemigation system must include the following components: a functional check valve, vacuum relief valve and low pressure drain on the irrigation pipeline to prevent water source contamination from backflow. The pesticide pipeline must contain a functional, automatic, quick-closing check valve to prevent the flow of fluid back to the injection pump.

- The pesticide injection pipeline must also contain a functional, normally closed, solenoid-operated valve located
  on the intake side of the injection pump and connected to the system interlock to prevent fluid from being
  withdrawn from the supply tank when the system is either automatically or manually shut down.
- Further, the system must contain a functional interlocking control to automatically shut off the pesticide injection pump when the water pump motor stops.
- Finally, the water pump must include a functional pressure switch which will stop the water pump when the water pressure decreases to the point where pesticide distribution is adversely affected.

## 1. General Information

Pesticides are hazardous substances that can cause serious harm if used improperly. Federal and state pesticide laws and regulations control product sale and distribution, storage, transportation, use, and disposal of pesticides. For food and feed crops, EPA establishes legal amounts of pesticide residue allowed on a crop at harvest (or in processed foods). State pesticide laws and regulations may be more restrictive and would take legal precedence over federal.

## 1.1. Pesticide Registration

All pesticides sold or distributed in the United States are required to be registered by the United States Environmental Protection Agency (EPA) under the requirements of the Federal Insecticide Fungicide Rodenticide Act As Amended (FIFRA), unless they qualify for an exemption. State product registration is also required and can be more restrictive. For example, some states require state registration of "minimum risk pesticides" which are exempt from federal registration. But, in no case can a State allow registration of a pesticide, or a use of it, without prior registration or exemption by federal EPA.

Pesticides have an inherent toxicity, or capacity to cause harm to living organisms. Under FIFRA, EPA may only register those pesticide uses that do not pose <u>unreasonable</u> risk of harm to human health and the environment. EPA's determination of whether and how a pesticide is registered for sale is based on evaluation of scientific data and assessment of risks and benefits of a product's use.

The process of registering a pesticide is a scientific, legal, and administrative procedure through which EPA examines: the ingredients of the pesticide; the particular site or crop where it is to be used; the amount, frequency, and timing of its use; and storage and disposal practices.

EPA requires extensive scientific data on the potential health and environmental effects of a pesticide before granting a registration. The process EPA uses for evaluating the potential for health and ecological effects of a pesticide is called risk assessment. This includes evaluating the potential for harm to humans, wildlife, fish, and plants, including non-target organisms and endangered species. It also includes evaluating contamination of surface water or ground water from runoff, leaching, or spray drift.

As a condition of registration, EPA must review and approve the label. EPA then assigns an EPA Registration Number which is a unique product number for regular registrations, distributor registrations, Special Local Needs registrations, and Experimental Use Permits.

In order to mitigate the risk of harm to human health and the environment, EPA will impose a set of conditions, directions, and precautions that define who may use a pesticide, as well as where, how, how much, and how often it may be used. These <u>mandatory</u> requirements for registration are incorporated into pesticide product label statements. Pesticide product labels are legal documents. In other words, the label is the law.

This statement is found on all registered pesticide product labels in the United States:

"It is a violation of Federal law to use this product in a manner inconsistent with its labeling."

EPA Registration Review is required a minimum of every 15 years. EPA is legally authorized to initiate this process or other actions earlier, at any time in the product life cycle. EPA has the authority to suspend or cancel the registration of a pesticide if subsequent information shows that continued use would pose unreasonable risks. Pesticides (or particular pesticides uses) that no longer meet the safety standard of not posing unreasonable risk of harm to human health and the environment may be cancelled or reregistered only with strict limitations and changes in labeled uses.

## 1.2. Pesticides and Food Safety

For food and feed crops, EPA is required to establish maximum pesticide residue limits allowed on a crop at harvest called "tolerances" by commodity. Tolerances, or exemptions from the requirement of a tolerance, are published in the Code of Federal Regulations at 40 CFR 180.

The Food Quality Protection Act (FQPA) of 1996 required that all existing tolerances be re-evaluated by EPA so that pesticides used on food and feed would meet a legal safety standard of "a reasonable certainty of no harm" when used according to the pesticide label. Once registered, a Registration Review of a pesticide's registration and

tolerances are conducted by EPA a minimum of every 15 years to ensure that a pesticide's FQPA safety standard is still being met.

Tolerances are legally enforceable by the United States Department of Agriculture and Food and Drug Administration. Meeting established food safety standards requires strict adherence to the pesticide label. It is illegal and unsafe when a grower exceeds the rate of application on the label, uses a product on a crop that is not on the label, or harvests a crop before the pre-harvest interval on the label. If the residue exceeds the set tolerance, the crop may not be marketed or sold. It is subject to condemnation and seizure by federal or state regulatory agencies. For example, EPA issued a Final Rule cancelling all tolerances for chlorpyrifos for all commodities effective February 2022; see section D 3.3.3 Chlorpyrifos for details.

## 2. Certification of Pesticide Applicators

EPA considers certain pesticides to have the potential to cause unreasonable adverse effects to the environment and injury to applicators or bystanders unless users are specially trained in handling and application. As a condition of registration, EPA may restrict use of a pesticide, (or certain of its' uses) solely to certified applicators, or someone under that applicator's direct supervision. A "**restricted use pesticide**" (RUP) is a pesticide that EPA requires may only be applied by or under the direct supervision of **trained and certified** users.

In 1972 under FIFRA, EPA required states to set up a program to train and certify applicators of RUP to use them safely without endangering human health or the environment. Pesticide applicators become certified by demonstrating that they are competent to apply or supervise the use of RUPs, generally by examination. Many states approve recertification courses that certified applicators can take to maintain their certification. The examinations and training courses pertain to a category or type of pesticide application (*e.g.*, agricultural plant pest control, seed treatment, structural pest control, etc.).

Certified users of pesticides are further classified as either private applicators or commercial applicators. Certification requirements and processes are somewhat different for each group and may differ by State when state requirements are more stringent than federal. For example, some states require certification of applicators to use ANY EPA-registered pesticide, not just restricted use pesticides. Please contact your state's applicator certification agency or your state Extension Pesticide Safety Education Program for state-specific regulations. You may contact either for further assistance.

The definitions of private and commercial applicators are as follows:

**Private Applicator**. Any person who uses, or supervises the use of, pesticides for the purpose of raising some type of agricultural commodity. The application can be done on land owned or rented by the applicator or the applicator's employer. However, any applications done on a "for-hire" basis for the purpose of raising an agricultural commodity are considered commercial applications. Examples of private applicators are dairy farmers, vegetable or fruit growers, greenhouse growers, and ranchers that apply pesticides only within their own confines.

*Commercial Applicator*. Any person who uses, or supervises the use of, pesticides on a "for-hire" basis; any person who applies pesticides for non-agricultural purposes; or any person who applies pesticides as a part of their job. This includes employees using pesticides in the course of their job working with any governmental agency such as a County mosquito control commission.

Examples of commercial applicators in agriculture are those individuals who work for a commercial pesticide handling establishment that provide handler services to growers or nurseries during the growing season. When hiring application services, verify that the handlers have certification as a *commercial* applicator, as well as the *corresponding category of use* required by your State for the application being made (for example, Agricultural Pest Control, Plant Agriculture Pest Control, or Aerial Application). Individuals providing soil fumigation services for hire must be licensed as commercial applicators by the State where they **perform** fumigation.

# IMPORTANT In New Jersey, private and commercial applicators, including organic growers, must be certified <u>AND possess a valid applicator license</u> to <u>make applications</u> or <u>supervise the use</u> of <u>ANY\* EPA-registered</u> pesticide (\*as required NJAC 7:30; limited exemptions exist).

Licensed commercial applicators must always be physically present when an unlicensed individual is making a commercial pesticide application. New Jersey licensed commercial pesticide "operators", acting under the direct supervision of a licensed commercial applicator, may legally make application without that applicator being physically present. However, the supervising licensed applicator must be immediately available by phone, beeper, text, etc., and be able to be present within three hours ground transportation.

#### 3. The Pesticide Label

Your best guide to the correct and safe use of any pesticide is the product label. Pesticide labels contain such important and pertinent information as the brand or trade name, the amount of active ingredient, directions for use, environmental hazards, what to do in the case of an accident, and storage and disposal directions.

Each product is required to have its EPA registration number and EPA establishment number as part of the container label. These numbers are valuable to pesticide applicators as unique identifiers in case of accidental poisoning; claims of misuse; faulty product (poor control or phytotoxicity, for example); or liability claims.



## 3.1. Labels and Labeling

A pesticide applicator is legally bound by the labeling found on and with the pesticide container in their possession. Labels are the written, printed, or graphic matter on, or attached to, the pesticide or device or any of its containers or wrappers. "Labeling" means the label and any technical bulletins, circulars, leaflets, or other printed or graphic material to which the label refers to, or which accompanies the product when distributed or sold. Advertising material not accompanying the product is not considered labeling.

Literature such as Safety Data Sheets legally become a part of the pesticide labeling, **but only when accompanying a pesticide** (*i.e.*, **during distribution and sale**). The SDS (formerly called a MSDS) is written or printed material concerning a hazardous chemical that is prepared by the manufacturer or the company importing the product describing the physical and chemical properties of the product according to specific guidelines.

**Webpages cited in/on the label** are legally considered labeling. This includes when a label has a Quick Response Code (QR Code) barcode that leads to consumer information. Another example is when a label requires the completion of EPA-approved training and provides its web link. A condition of legal use by the applicator of the pesticide product would be completion of the online training (*see example in section D 3.3.1 Soil Fumigants*).

"Web-distributed labeling" is a legally-valid, enforceable labeling for a pesticide product that is accessible online. The product label provides a link that directs users to the website with the web-distributed labeling. The complete online label must be printed and in the possession of the applicator when using the product. Web-distributed labeling is currently voluntary for pesticide manufacturers to adopt, and not supported by the vast majority of pesticide manufacturers.

With the exception of "web-distributed labels" or specific links found directly on the product label, **pesticide labels downloaded from the web are NOT legal documents**. Sources of online labels include State regulatory agencies; EPA; and labeling services such as Kelly Solutions, CDMS, National Pesticide Information Retrieval System (NPIRS), Agrian, and others. Almost all provide disclaimers that they are only "specimens" of a label. Online labels may be helpful, but they should not be substituted for that distributed with and on the container itself. Product formulations and directions periodically change. Although a product container may appear the same, never assume that a replacement container has exactly the same contents and labeling as what you last purchased.

Labeling can include **Supplemental Labels** that are distributed with the product. These partial labels are EPA-approved new, not previously registered uses of the product. These new uses will typically be included in subsequent product labels. Supplemental labels must bear the product's EPA registration number, and direct users to the product label for complete directions and precautions. Another example of a Supplemental Label is a "Section 24C Local Needs" label (Section 24C) where a State issues a Supplemental Label with an additional use of a federally registered pesticide product, or a new end use product to meet special local needs. Compliance with both the product label and supplemental labeling is required to safely and effectively use these products. **Important: Both the product label AND supplemental labeling must be in the possession of the user when using the product.** 

## 3.2. Label Statements

FIFRA requires that each product label bear both hazard and precautionary statements for humans and domestic animals. Hazard statements describe the type of hazard that may occur, while precautionary statements will either direct or inform the user of actions to take to avoid the hazard or mitigate its effects. EPA's decision to register a

product is based, in part, on the assumption that mandatory use directions, restrictions, and precautions of the pesticide label will be followed by the applicator. This section contains information on selected statements that will be found on a pesticide label.

#### 3.2.1 Restricted Use Classification Statement

The "Restricted Use Pesticide" classification, and the reason for RUP classification must appear at the very top of the label's front panel directly under the phrase "Directions for Use". EPA may assign a restricted use classification when it has determined that the pesticide product, or its use, has a high acute toxicity; has a history of accidents; may cause oncogenic effects (tumors), teratogenic effects (birth defects), fetotoxic effects (harm to a developing fetus), or reproductive effects (such as a lowered sperm count); can leach into ground water; or can harm wildlife.

As a condition of product registration, a pesticide (or certain uses of it), that are classified as restricted use, must bear the statement: "For retail sale to and use only by Certified Applicators or persons under their direct supervision and only for those uses covered by the Certified Applicator's certification".

The RUP statement must also include the reason for restricting use. The RUP statement for a particular pesticide product containing the active ingredient atrazine is depicted below. The label signal word for this product is "Caution" and would not warrant RUP classification by acute toxicity. However, in this instance, EPA restricted use to certified applicators and those under their direct supervision due to ground and surface water concerns.

On a case-by-case basis, some product-specific <u>RUP statements may be more restrictive</u> based on risk management decisions by EPA. Paraquat is a recent example; see section D 3.3.2 for details on its more restrictive RUP statement: "Restricted Use Pesticide Due to Acute Toxicity For Retail Sale To and Use By Certified Applicators Only – Not to Be Used by Uncertified Persons Working Under the Supervision of a Certified Applicator".

Also, some states may impose further restrictions on a RUP, such as limiting sale to certified applicators only. For example, only certified applicators, possessing a valid New Jersey applicator license, may purchase restricted use pesticides. At no time can either licensed pesticide operators or unlicensed handlers purchase RUPs in NJ.

Please contact your state's applicator certification agency or your state Extension Pesticide Safety Education Program for state-specific regulations. You may contact either for further assistance.

## RESTRICTED USE PESTICIDE

(GROUND AND SURFACE WATER CONCERNS)

FOR RETAIL SALE TO AND USE ONLY BY CERTIFIED APPLICATORS OR PERSONS UNDER THEIR DIRECT SUPERVISION, AND ONLY FOR THOSE USES COVERED BY THE CERTIFIED APPLICATOR'S CERTIFICATION.

THIS PRODUCT IS A RESTRICTED-USE HERBICIDE DUE TO GROUND AND SURFACE WATER CONCERNS. USERS MUST READ AND FOLLOW ALL PRECAUTIONARY STATEMENTS AND INSTRUCTIONS FOR USE IN ORDER TO MINIMIZE POTENTIAL FOR ATRAZINE TO REACH GROUND AND SURFACE WATER.

#### 3.2.2 Signal Words

An important feature of pesticide labels is that they are required by law to carry certain "signal words" on the front panel of the label that indicate their **relative** acute toxicity to humans. The signal word on EPA pesticide products can be **DANGER**, **WARNING**, or **CAUTION**. Signal words help alert users to the acute (short-term) toxicity of the formulated pesticide product.

The signal words are typically determined by the results of the six acute toxicity studies performed with the product formulation: acute oral, acute dermal, acute inhalation, primary eye irritation, primary skin irritation, and sensitization. The acute toxicity studies measure systemic toxicity by route of exposure; while the primary eye and skin studies measure irritation or corrosion; and the dermal sensitization study evaluates the potential for allergic contact dermatitis.

EPA signal words designated on a product label are based on the  $LD_{50}$  acute toxicity data of the pesticide product as formulated. Data is collected from small mammal population studies where a common measure of acute toxicity is the lethal dose ( $LD_{50}$ ) or lethal concentration ( $LC_{50}$ ) that causes death (resulting from a single or limited exposure) in 50 percent of the treated animals.

EPA categorizes acute toxicity of pesticides into four toxicity categories (I - IV) using LD<sub>50</sub> data according to regulations at 40 CFR \$156.62 and its draft revision in 1984. Chemicals are considered highly toxic when the LD<sub>50</sub>/LC<sub>50</sub> is small (Toxicity Category 1) and practically non-toxic (Toxicity Category IV) when the value is large.

#### **Assignment of Signal Words**

The signal word is determined by the most severe toxicity category assigned to the five acute toxicity studies (see Table D-1). Dermal sensitization is simply positive or negative and is not assigned a Toxicity Category. So, for example, if a pesticide product was assessed a Toxicity Category III for inhalation but a Toxicity Category II for oral, the Signal Word placed on the label would be WARNING corresponding to the more highly toxic Category II. A signal word is required for all registered pesticide products unless the pesticide product is classified as Toxicity Category IV for all routes of exposure and is negative for dermal sensitization.

Table D-1. EPA Signal Words According to Toxicity Categories (I, II, III, IV) of Pesticide Products<sup>1</sup>

| Study                      | Category I   |  | Category II  | Category III   | Category IV   |
|----------------------------|--|--|--|--|---|
|                            | Danger<br>Poison (in red)  | Danger   | Warning  | Caution  | None or<br>Caution  |
| Acute<br>Oral              | $LD_{50} \leq 50 \text{ mg/kg}$                                    | _  | LD <sub>50</sub> > 50 - 500<br>mg/kg                     | LD <sub>50</sub> >500 - 5,000<br>mg/kg                                 | LD <sub>50</sub> >5,000<br>mg/kg                                      |
| Acute<br>Dermal            | $LD_{50} \le 200 \text{ mg/kg}$                                    | _  | LD <sub>50</sub> >200 - 2,000<br>mg/kg                   | LD <sub>50</sub> >2,000 - 5,000<br>mg/kg                               | LD <sub>50</sub> >5,000<br>mg/kg                                      |
| Acute<br>Inhalation        | $LC_{50} < 0.05$ mg/liter  | _  | LC <sub>50</sub> >0.05 - 0.5<br>mg/liter                 | LC <sub>50</sub> >0.5 thru 2<br>mg/liter                               | LC <sub>50</sub> >2<br>mg/liter                                       |
| Primary<br>Eye Irritation  | _  | Corrosive; irreversible destruction of ocular tissue; corneal involvement or irritation persisting more than 21 days | Corneal involvement or irritation clearing in 8-21 days. | Corneal involvement or irritation clearing in 7 days or less           | Minimal effects<br>clearing in less than<br>24 hours                  |
| Primary<br>Skin Irritation | _  | Corrosive (tissue<br>destruction into the<br>dermis and/or<br>scarring)  | Severe irritation at 72 hours (severe erythema or edema) | Moderate irritation<br>at 72 hours<br>(moderate<br>erythema)           | Mild or slight<br>irritation (no<br>irritation or slight<br>erythema) |
| Dermal<br>Sensitization    | Positive  Product is a sensitizer or is positive for sensitization |  |  | Negative  Product is not a sensitizer or is negative for sensitization |   |

<sup>&</sup>lt;sup>1</sup> Adapted from EPA Label Review Manual Chapter 7, rev March 2018.

- e EPA Toxicity Category I: DANGER POISON (in red). Highly toxic, causing acute systemic illness if eaten, absorbed through the skin, or inhaled. The approximate lethal dose to kill the average person by ingestion is a taste to a teaspoon. The product labels of any products with "Danger-Poison" must have: 1) the skull and crossbones; 2) the word "POISON" prominently printed in red on a background of distinctly contrasting color; and 3) A statement of an antidote or a practical treatment in case of poisoning by the pesticide.
- **EPA Toxicity Category I: DANGER.** Highly toxic. through corrosivity causing <u>irreversible</u> damage to the skin or eyes. Poison should not be used for products Category I Toxicity when the determining effect is not systemic illness (by oral, respiratory, or skin absorption routes of exposure).
- **EPA Toxicity Category II: WARNING.** Moderately toxic if eaten, absorbed through the skin, inhaled; or it causes moderate eye or skin irritation. The approximate lethal dose to kill an average person through ingestion is a teaspoon to an ounce.

- **EPA Toxicity Category III: CAUTION**. Slightly toxic if eaten, absorbed through the skin, inhaled; or it causes slight eye or skin irritation. Ingestion of an ounce to more than a pint is the approximate amount needed to kill the average person.
- EPA Toxicity Category IV: None Required (or CAUTION as optional). Lowest EPA toxicity category (IV) by all routes of exposure (oral, dermal, inhalation); and does produce the other effects of eye or skin irritation. They do not require a signal word. However, a manufacturer may voluntarily use the signal word "Caution" for Toxicity Category IV.

Signal Words alert the applicator to the relative acute toxicity for short term exposure, during the application itself. It is important for applicators to understand that  $LD_{50}/LC_{50}$  data has limited use for comparing pesticides (other than acute toxicity). They do not reflect what dose may lead to other less serious, acute systemic effects, or to other, possibly equally serious contact effects or delayed systemic effects.

- LD<sub>50</sub>/LC<sub>50</sub> data does not reflect any effects from long-term exposure (*i.e.*, cancer, birth defects or reproductive toxicity) that may occur at levels below those that cause death.
- Also, they do not translate directly to humans because our body systems are slightly different from those of test animals (*e.g.*, rats, mice, etc.).
- Lastly, the LD<sub>50</sub> and LC<sub>50</sub> are measures of a single exposure, not the potential buildup of effects resulting from multiple exposures.

Most importantly, the results of the six acute toxicity studies determine the appropriate precautionary statements for the hazards to humans and domestic animals, personal protective equipment, and first aid statements. Hazards to Humans and Domestic Animals statements are required for products classified as toxicity categories I, II, or III, or positive for skin sensitization. Hazards to Humans and Domestic Animals statements may specify both mandatory actions and advisory information.

IMPORTANT: The danger in handling pesticides does <u>not</u> depend *exclusively* on toxicity values. A compound may be highly toxic but present little hazard to the applicator if the precautions are followed carefully. Hazard is a function of both toxicity and the amount and type of exposure...


#### 3.2.3 First Aid Statements

First aid statements generally provide initial first steps to take when accidental exposure occurs and may inform physicians and emergency responders of appropriate medical procedures for victims of poisoning.

Pesticide labels are required to have First Aid Statements if the product has systemic effects in EPA Toxicity Category I, II, or III, or skin or eye irritation effects in Category I or II. Some labels will have First Aid Statements for use dilutions specified by the label.

Get medical advice immediately if you or any of your fellow workers have unusual or unexplained symptoms that develop within 24 hours of a pesticide exposure. Be alert for the early symptoms of pesticide poisoning and contact effects in yourself and others. Recognizing symptoms early and providing an immediate first-aid response may save a life or prevent permanent injury. Do not wait until you or someone else gets dangerously ill before calling a physician or going to a hospital. It is better to be too cautious than to act too late.

Take the pesticide label with you, either a duplicate copy or the one attached to the container (or at a minimum, the EPA registration number of the product). To avoid contamination and exposure, do not carry pesticides in the passenger space of the vehicle. The <u>Recognition and</u>



<u>Management of Pesticide Poisonings: 6<sup>th</sup> Edition</u> manual gives healthcare providers a quick reference resource for the best toxicology and treatment information for patients with pesticide exposures. Downloadable in its entirety or by chapter at <a href="https://www.epa.gov/pesticide-worker-safety/recognition-and-management-pesticide-poisonings">https://www.epa.gov/pesticide-worker-safety/recognition-and-management-pesticide-poisonings</a>. The fifth edition is available in Spanish. Free copies of the manual (EPA publication # 735K13001) are available from the National Service Center for Environmental Publications at <a href="https://www.epa.gov/nscep">https://www.epa.gov/nscep</a>.

If you are having a medical emergency after using pesticides, call 911 immediately. If you have any of the following symptoms during or shortly after using pesticides: headache, blurred vision, pinpoint pupils, weakness, nausea, cramps, diarrhea, and discomfort in the chest, call a physician and the National Poison Control Center hotline (1-800-222-1222). Your call will be routed to your State Poison Control Center. Anyone with a pesticide exposure poisoning emergency can call the toll-free telephone number for help. Personnel at the Center will give you first-aid information and direct you to local treatment centers if necessary. For immediate medical attention call 911. Prompt action and treatment may save a life.



#### In Case of an Accident

- Remove the person from exposure.
- Get away from the treated or contaminated area immediately.
- Remove contaminated clothing.
- Wash with soap and clean water.
- Call a physician and the Poison Control Center (1-800-222-1222) or agency in your state.
- Have the pesticide label with you!
- Be prepared to give the EPA registration number to the responding center/agency.

#### 3.2.4 Other Label Statements

If risks of concern are identified in the risk assessment, EPA evaluates potential risk management measures. Precautionary statements that reduce risk will be included on the label, such as:

- reductions in application rates and changes to directions for use.
- extending the restricted-entry interval.
- requiring engineering controls, such as use of closed systems for mixing and loading to reduce potential exposure to those who mix and load pesticides.
- safe handling procedures to avoid spills.
- not spraying the pesticide when a crop blooms to protect pollinators; or
- create buffers of unsprayed zones along water bodies to reduce exposure to surface water, etc.

In some cases, the use of a pesticide may only be acceptable if one or more risk mitigation measures are implemented. In other cases, pesticides will not be reregistered for certain use sites or for all uses because of unacceptable risk. For example, EPA cancelled all food use tolerances for the insecticide chlorpyrifos in 2021; but non-agricultural uses remained labeled. When EPA determines that labeling cannot sufficiently mitigate the risk of pesticide harm, it may include special risk mitigation measures. See sections D 3.3.1 Soil Fumigants and D 3.3.2 Paraquat Dichloride (Paraquat) for recent label changes to allow continued registration.

## 3.3. Significant Labeling Changes

#### 3.3.1 Soil Fumigants

EPA required specific safety measures to increase protections for handlers, re-entry workers, and bystanders from risk of exposure for use of the soil fumigants **chloropicrin**, **dazomet**, **metam sodium/potassium**, **dazomet**, **1,3-dichloropropene**, **iodomethane**, **dimethyl disulfide**, **and methyl bromide**. As gases, fumigants move from the soil to the air at the application site and may move off site at concentrations that produce adverse health effects in people from hours to days after application. These health effects range from mild and reversible eye irritation to more severe and irreversible effects, depending on the fumigant and the level of exposure.

Revised safety measures were incorporated in the product labels. Each of these fumigants have been reclassified as restricted use pesticides due to acute toxicity and can only be used by a certified applicator or persons under their direct supervision. Additionally, the labels of these pesticides were amended to require that only trained handlers can assist with application and apply these soil fumigants.

In 2012, each manufacturer was required to develop and implement **training programs for applicators in charge of soil fumigation**, so these applicators are better prepared to effectively manage fumigant operations. Training must be completed every 3 years. Currently **EPA-approved soil fumigant training** for certified applicators may be found at: <a href="https://www.epa.gov/soil-fumigants/soil-fumigant-training-certified-applicators">https://www.epa.gov/soil-fumigants/soil-fumigant-training-certified-applicators</a>.

Soil fumigant labels require users to prepare a site-specific **fumigation management plan** (FMP) before the application begins. EPA has developed fumigant management plan templates that fulfill the elements required by the labels; see <a href="https://www.epa.gov/soil-fumigants/fumigant-management-plan-templates-phase-2-files-listed-chemical">https://www.epa.gov/soil-fumigants/fumigant-management-plan-templates-phase-2-files-listed-chemical</a>. Alternately, users may develop their own fumigant management plan or use one developed through an outside vendor to meet the label requirements rather than using these templates.

Some states currently require pesticide applicator certification categories for soil fumigation. These states may develop separate manuals, or they may use a national manual/certification study guide, the "Soil Fumigation Manual" produced by the National Association of State Departments of Agriculture Research Foundation; downloadable from <a href="http://s3.amazonaws.com/nasda2/media/Pages/Fumigation\_lo.pdf?mtime=20171025135626">http://s3.amazonaws.com/nasda2/media/Pages/Fumigation\_lo.pdf?mtime=20171025135626</a>. Additionally, some states will be requiring applicators to notify their state's licensing agency prior to use of these fumigants. If you use commercial fumigators, be sure to verify their category license for your State.

Currently, New Jersey does not have a separate license requirement for use of soil fumigants. Private applicators do not have to have an additional license to apply soil fumigants in New Jersey. And commercial soil fumigation may be performed by those commercial applicators possessing a category license in Agricultural Plants. However, private or Agricultural Plant category applicators are still required to read and follow all elements of the soil fumigant label, just like any other pesticide. In New Jersey there is no requirement for notification of soil fumigant use to the NJDEP. Rutgers has a limited stock of the national Soil Fumigation Manual (cited above) available to NJ applicators to use as a reference.

Based on revised federal pesticide applicator certification regulations, some method of <u>separate</u> **method-specific soil fumigation certification** will be required by all state pesticide regulatory agencies, if not already in place. These changes will require revision of state pesticide regulations in most cases.

Earliest anticipated implementation is 2022.

#### **3.3.2 Paraquat Dichloride (Paraquat)**

Paraquat dichloride (also referred to as paraquat) is highly toxic to humans. One small accidental sip can be fatal, and there is no antidote. Dermal or eye contact can also have serious lasting effects. A combination of public concern and EPA's evaluation of incident data prompted an in-depth statistical analysis of paraquat incidents ahead of the typical mitigation phase of Registration Review.

EPA's "Paraquat Dichloride Human Health Mitigation Decision" required changes in allowed uses of paraquat to mitigate risk to human health incidents involving paraquat. Risk mitigation measures that must be implemented to address accidental ingestion and worker exposure incidents were based on the high number and severity of human health incidents associated with the pesticide.

In order for pesticide products containing paraquat to meet the FIFRA standard for registration, EPA determined the following risk mitigation measures were necessary for continued registration:

- 1. Use of paraquat is restricted to certified pesticide applicators only (see RUP statement graphic above).
- 2. Noncertified persons working under the supervision of a certified applicator are prohibited from using paraquat (including mixing, loading, applying the pesticide, and other pesticide-related activities).
- 3. Applicators are required to take an EPA-approved paraquat training program every 3 years in order to mix, load, apply, or handle paraquat.
- 4. Changes to the pesticide label and warning materials (*see cap seal to right*) to highlight the toxicity and risks associated with paraquat; and
- 5. New closed-system packaging designed to make it impossible to transfer or remove the pesticide except directly into the proper application equipment.

All persons handling paraquat are expected to take the training every 3 years and retain documentation of successful completion. The pesticide label provides the link *www.usparaquattraining.com* to access the training; this redirects to the Extension Campus site where the training is hosted. EPA-approved paraquat training is hosted at the Extension Campus at:

https://campus.extension.org/enrol/index.php?id=1660.

The training (available in both English and Spanish) is approximately one hour. After completion, a training certificate is generated for applicators to keep in their records for three years.



Paraquat Cap Sticker

## RESTRICTED USE PESTICIDE

DUE TO ACUTE TOXICITY

FOR RETAIL SALE TO AND USE ONLY BY CERTIFIED APPLICATORS ONLY - NOT TO BE USED BY UNCERTIFIED PERSONS WORKING UNDER THE SUPERVISION OF A CERTIFIED APPLICATOR.

Sample revised RUP statement on paraquat product label with "acute toxicity" reason for RUP status.

#### 3.3.3 Chlorpyrifos

Chlorpyrifos is an organophosphate insecticide, first registered in 1965. It has been used for a large variety of agricultural uses, including soybeans, fruit and nut trees, broccoli, cauliflower, and other row crops, as well as non-food uses. Chlorpyrifos is a cholinesterase inhibitor, requiring medical monitoring (see section D 4.1. for requirements).

Currently, chlorpyrifos remains registered as it undergoes registration review, a program that re-evaluates all pesticides on a 15-year cycle. The chlorpyrifos registration review is scheduled to be completed in 2022.

As part of EPA's ongoing process of review of chlorpyrifos during its life cycle, the pesticide registrants voluntarily entered into an agreement in 2000 changing labeled uses of chlorpyrifos. All uses of chlorpyrifos tomatoes in the United States were discontinued in 2000. Most homeowner uses and all termiticide uses were eliminated, and uses of chlorpyrifos on specific fruit were restricted and tolerances lowered. Additional label changes in 2002 required buffer zones to protect water quality, fish, and wildlife; increased PPE; and reduction of application rates on a number of crops including corn. Label changes in 2012 included a significant lowering of the aerial pesticide application rates and "no-spray" buffer zones for ground, airblast and aerial application methods around public spaces. EPA issued its Third Revised Human Health Risk Assessment in 2020 incorporating all use restrictions.

Petitioners requested EPA cancel all uses of chlorpyrifos in 2007; it included a request for revocation of all pesticide tolerances (maximum residue levels in food) for chlorpyrifos. In 2015 EPA <u>proposed</u> a rule to revoke all chlorpyrifos tolerances because it could not make a safety finding for continued registration of chlorpyrifos under the Federal Food and Drug and Cosmetic Act based on available data.

However, in March 2017, EPA did a reversal and denied the 2007 petition concluding that "despite several years of study, the science addressing neurodevelopmental effects remains unresolved and further evaluation of the science during the remaining time for completion of registration review (*i.e.*, 2022) is warranted."

Environmental advocacy groups and several States challenged EPA's denial orders in the U.S. Court of Appeals for the Ninth Circuit. In April 2021, the Ninth Circuit issued its decision, finding that EPA's denial was arbitrary and capricious based on the record before the Court and directing EPA to grant the petition, issue a final rule

revoking the tolerances or modifying the tolerances if EPA could determine the tolerances were safe, and to modify or cancel food-use registrations for chlorpyrifos under FIFRA. EPA has determined that the current aggregate exposures from use of chlorpyrifos do NOT meet the legally required safety standard that there is a reasonable certainty that no harm will result from such exposures.

Accordingly, in August 2021, EPA released the "Final Tolerance Rule for Chlorpyrifos", which revokes all tolerances for chlorpyrifos published in the Code of Federal Regulations at 40 CFR 180. With this action, EPA is complying with the Ninth Circuit's order directing EPA to issue a final rule in response to the 2007 petition.

The rule set the revocation of ALL chlorpyrifos food tolerances to be at the end of 6 months of publication of the August 2021 rule (*i.e.*, February 28, 2022). Any applications of chlorpyrifos made after that date will render any food so treated adulterated and unable to be distributed in *interstate* commerce.

The tolerance rule issued on August 30, 2021, does NOT prohibit sale and distribution of registered pesticide products. However, sale and distribution of chlorpyrifos products *labeled for use on food crops* would be considered misbranded; therefore, it would be a violation of FIFRA to sell and distribute those products.

Non-agricultural, non-food uses of chlorpyrifos remain in the United States. EPA's registration review of chlorpyrifos is due in 2022.

Growers should NOT use chlorpyrifos after February 2022 on any food or feed crop that will be marketed in the United States because there will be no tolerance or exemption from a tolerance for the use of chlorpyrifos. If the residue exceeds the set tolerance, the crop may not be marketed or sold. It is subject to condemnation and seizure by federal or state regulatory agencies.

## 4. Handling Pesticides

## 4.1. Prior to Pesticide Application

Use pesticides for only those crops specified on the label and use only those that have both state and federal registration. Using a pesticide for any other uses or in any other manner than specified on the label is against the law.

**Verify**, prior to application, that a commodity-specific tolerance or tolerance exemption exists for a particular pesticide prior to use on food or feed crops. For a list of pesticides that have tolerances or exemption from the requirements of an tolerance, see <a href="https://www.epa.gov/pesticide-tolerances/how-search-tolerances-pesticide-ingredients-code-federal-regulations">https://www.epa.gov/pesticide-tolerances/how-search-tolerances-pesticide-ingredients-code-federal-regulations</a>). Contact your State Extension for assistance when in doubt.

In advance of the application itself, applicators should **read and review the label carefully**, and prepare to be able to follow all directions and precautions specified by the label. Determine in advance the proper safety equipment, protective clothing, and measuring equipment you will need for the pesticide task that you will be performing. The protective equipment necessary may include socks, shoes, long pants, long-sleeve shirt, and a hat. Additional safety equipment may also be required by the label. Consult the Precautionary Statements of the pesticide label for the minimum Personal Protection Equipment (PPE) required by law. See sections D 5.2. Personal Protection Equipment for Pesticides, and D 5.3. Respiratory Protection for Pesticide Handlers for further direction on selection and use of the protective equipment according to the pesticide label.

Make sure that all application equipment that will be used has been **properly maintained and calibrated and** is in good working order prior to application.

Prior to application, be sure to **check the First Aid statements of the label**. Have any label-specified antidotes on hand in advance.

Your physician should be advised of the types of pesticides you use, in your work. They may determine the need for medical monitoring for continued use; this includes certain uses of cholinesterase-inhibiting organophosphate and N-methyl carbamate pesticides (*see box below*). When a pesticide is a cholinesterase inhibitor, this is identified in the First Aid statements of the label.

When you will be using a pesticide that requires the use of a respirator, you will need to be medically evaluated and receive a medical clearance for your use of that respirator under its conditions of use. See section D 5.3. Respiratory Protection for Pesticide Handlers for details.

Prior to applying or otherwise handling pesticides, be sure to have a supply of clean water and liquid detergent available for drenching and washing in case of an accident. When the label requires eye protection, handler

employers must provide at least one pint of water per handler in portable containers that are immediately available to each handler. Whenever a handler is mixing or loading a pesticide product whose labeling requires protective eyewear during handling (or is mixing or loading any pesticide using a closed system operating under pressure), the handler employer must provide at each mixing/loading site, at least one system that is capable of delivering gently running water at a rate of least 0.4 gallons per minute for at least 15 minutes; or at least six gallons of water in containers suitable for providing a gentle eye-flush for about 15 minutes.

#### Medical Monitoring Cholinesterase-inhibiting Pesticides\*

It is recommended that you advise your physician if: you will be using Class 1 and Class 2 organophosphates (OPs) and N-methyl carbamates; or simply OPs.

Monitoring of blood cholinesterase level is recommended for those who will be using these pesticides for greater than a total of 30 hours in 30 consecutive days.

**Before the start of the spray season**, each applicator should have a baseline blood cholinesterase level determination. The level of blood cholinesterase should be re-evaluated using the same lab during the spray season when 30 hours use within 30 days is reached or exceeded.

\*The Migrant Clinicians Network website "Cholinesterase Testing Protocols for Healthcare Providers" outlines protocols, when medical removal from the job is necessary, and return to duty can be allowed. See https://www.migrantclinician.org/toolsource/resource/cholinesterase-che-testing-protocols-and-algorithm-healthcare-providers.html

## 4.2. Pesticide Application and Record Keeping

#### ALWAYS HAVE THE LABEL READILY AVAILABLE WHEN APPLYING A PESTICIDE.

- Do **not** handle or apply pesticides if you have a headache or are not feeling well.
- Never smoke, eat or drink (or use cell phones) while handling pesticides.
- Avoid inhaling pesticide sprays, dusts, and vapors. If the pesticide is dangerous to your respiratory system, the
  label will tell you to wear a respirator and specify which type
  (see section D 5.3. Respiratory Protection for Pesticide Handlers).
- Thoroughly wash exposed areas of yourself before eating, drinking, using tobacco products, using the bathroom,
  or using your cell phone. Wash your gloves with soap and water before you take them off. Then wash your
  hands and face.
- If hands, skin, or other body parts become contaminated or exposed, wash the area immediately with clean water and a liquid detergent. If clothing becomes contaminated, remove it immediately. If you splash a concentrate of a pesticide labeled with a "Danger "or "Warning" signal word, take your contaminated clothing off immediately. Dispose of garments drenched with concentrates of any pesticides labeled with Danger or Warning signal words; do not wash these items.
- After each spraying or dusting, bathe and change your clothing; always begin the day with clean clothing. Wash contaminated clothing separately from other garments and run an extra rinse cycle afterwards.
- Always have someone with you or close by if you are using highly toxic pesticides (those with the signal word **DANGER** plus skull and crossbones)

#### APPLICATION RATE

**ALWAYS FOLLOW THE PESTICIDE LABEL DIRECTIONS FOR USE** regarding who may use, where, how, how much, and how often the pesticide may be used. In addition to those mandatory statements, pesticide manufacturers also provide additional advisory information on the label on how to use a pesticide most effectively.

#### **APPLICATION RECORDS** (PRIVATE APPLICATORS ONLY)

Records document proper application. Records are one of the first things that regulators review when they have received a complaint. **Consider treating each record as documentation of a lawsuit going forth in court**.

Federal law prohibits US EPA from requiring PRIVATE APPLICATORS to keep pesticide application records. United States Department of Agriculture (USDA) regulations at 7CFR § 110.3 establish records, retention, and

access to records of **restricted use pesticide applications.** In accordance with the 1990 Farm Bill, all private applicators are required by law to keep record(s) of their federally restricted use pesticide (RUP) applications for a period of 2 years.

#### The nine required elements that must be recorded within 14 days of each RUP application are as follows:

- 1. brand or product name.
- 2. EPA registration number.
- 3. total amount applied.
- 4. month, day, and year.
- 5. location of the application.
- 6. crop, commodity, stored product, or site.
- 7. size of area treated.
- 8. name of the certified applicator; and the
- 9. certification number of the certified applicator.

#### The location of the application may be recorded using any of the following designations:

- (i) County, range, township, and section
- (ii) An identification system utilizing maps and/or written descriptions which accurately identify location
- (iii) An identification system established by a United States Department of Agriculture agency which utilizes maps and numbering system to identify field locations; or
- (iv) The legal property description.

#### APPLICATION RECORDS (AGRICULTURAL ESTABLISHMENT OWNERS)

EPA's 2015 Revised Worker Protection Standard requires owners of agricultural establishments to retain records of posted pesticide application information, and Safety Data Sheets (SDS) for a *minimum* of two years. For more details, see section D 5.1.

State Worker Protection regulations may be more stringent and require additional information and longer retention times.

Federal and State pesticide regulations typically prescribe required pesticide application information and retention but do not require a particular *record format* for pesticide applicators to keep.

Several Mid-Atlantic States have incorporated WPS-required information into pesticide application records.

Always keep a record of all pesticides used (dates, locations, quantities, etc.) as required by your state regulations. Some states require application records for both restricted and general use pesticides, as well as WPS information. See templates for individual states below (current to date accessed); these templates are provided as a courtesy and are not regulatory documents. For additional information on pesticide application recordkeeping, contact your state pesticide regulatory agency or Cooperative Extension Pesticide Safety Education Program.

**Delaware** developed a "Pesticide Recordkeeping Form" which provides compliance guidance for the keeping of pesticide application records in accordance with 40 CFR PART 170, Worker Protection Standard, 7 CFR PART 110 Recordkeeping for Application of Federally Restricted Use Pesticides, and Section 14, Records, Commercial Applicators, Delaware Pesticide Rules & Regulations. The form is posted at: <a href="https://agriculture.delaware.gov/wp-content/uploads/sites/108/2017/12/Pest\_recordkeeping.pdf">https://agriculture.delaware.gov/wp-content/uploads/sites/108/2017/12/Pest\_recordkeeping.pdf</a> (date accessed 01/03/2022).

An excerpt of **Maryland** recordkeeping regulations (15.05.01.12 Records) is located at:

https://mda.maryland.gov/Documents/Wkgp Recordkeeping.pdf.

See also the University of Maryland "Pesticide Information Leaflet No. 14: Pesticide Record Keeping Requirements in Maryland" for more details and a template recordkeeping form provided by the Maryland Department of Agriculture at: <a href="http://pesticide.umd.edu/uploads/1/3/5/6/13565116/pil14\_recordkeeping\_1991-2012.pdf">http://pesticide.umd.edu/uploads/1/3/5/6/13565116/pil14\_recordkeeping\_1991-2012.pdf</a> (date accessed 01/03/2022).

**New Jersey** regulations (NJAC 7:30-8.8 Records). require private applicators to maintain records of all applications of pesticides (both general and restricted use) for 3 years. All records should be recorded in writing as soon as possible, but no later than 24 hours after the application. These records must be made available to the New Jersey Department of Environmental Protection and medical personnel (for emergencies) upon request. Rutgers Pesticide Safety Education Program's website provides templates designed for private applicators, and operations covered by the WPS to keep records of all their pesticide applications; see:

https://pestmanagement.rutgers.edu/pat/record-forms-2/ (date accessed 01/03/2022).

**Pennsylvania** pesticide regulations require recordkeeping by pest management consultants (7 § 128.24), pesticide applicator businesses (7 § 128.35), pesticide application technicians (7 § 128.53), and Private applicators (7 § 128.65); see these regulation in the **Pennsylvania Department of Agriculture's Legal Library webpage** at: <a href="https://www.agriculture.pa.gov/Plants\_Land\_Water/PlantIndustry/health-safety/pesticide-programs/PesticideCART/Documents/007 0128.pdf">https://www.agriculture.pa.gov/Plants\_Land\_Water/PlantIndustry/health-safety/pesticide-programs/PesticideCART/Documents/007 0128.pdf</a> (date accessed 01/04/2022).

**PennState Extension** provides several versions of pesticide application record templates online. One is designed to be used by commercial/public applicators, private applicators, **and by operations covered by the WPS to keep records of all their pesticide applications.** See the recordkeeping form template located at: <a href="https://extension.psu.edu/downloadable/download/sample/sample\_id/2330/">https://extension.psu.edu/downloadable/download/sample/sample\_id/2330/</a> (date accessed 01/04/2022).

**Virginia** requires that USDA records of restricted-use pesticide applications be kept for two years. Virginia Cooperative Extension and Virginia Department of Agriculture and Consumer Services prepared a template Private/Grower Pesticide Application Record that meets the USDA requirements plus additional WPS-required information; it is posted at the Virginia PSEP website at:

https://vtpp.ento.vt.edu/content/dam/vtpp\_ento\_vt\_edu/applicators/Sample%20Private%20Recordkeeping%20For m%20.pdf (date accessed 01/04/2022).

**West Virginia** pesticide regulations at 61-12A-9 outline state requirements for recordkeeping; see: <a href="https://agriculture.wv.gov/wp-content/uploads/2020/07/61-12A.pdf">https://agriculture.wv.gov/wp-content/uploads/2020/07/61-12A.pdf</a> (date accessed 01/04/2022). Private applicator records of restricted use pesticide applications must include at a minimum: the pesticide used, including registration number; formulation, dilution rate, and quantity of pesticide applied; date and place of application and the pest against which the pesticide was used.

## 4.3. Pesticide Transport

When pesticides are transported, containers must be well secured to prevent breakage or spillage. If pesticide containers are glass, pad and secure them to prevent breakage. When containers are larger than 5 gallons, tightly brace them to a structural part of the vehicle to prevent accidental spills. Carry a supply of absorbent material to soak up or contain any liquid spills. Keep a shovel and/or broom and pan in the transport vehicle to help quickly contain any spills. Carry a working fire extinguisher (10 - B: C dry chemical, or carbon dioxide) immediately accessible on board as well.

While under transport, pesticides must be stored in a separate compartment from the driver such as the bed of a pick-up truck or a van equipped with a partition. All pesticide containers and equipment must be secured to the vehicle to prevent removal by unauthorized person(s) when the vehicle is unattended. The door or hatch of any service vehicle tank containing a pesticide must be equipped with a cover that will prevent spillage when the vehicle is moving. The above requirements would not apply if the vehicle were being used to hold and/or transport pesticides within the boundaries of a private applicator's property. For additional information on pesticide transport, contact your state pesticide regulatory agency or Cooperative Extension Pesticide Safety Education Program.

## 4.4. Pesticide Storage

Improper storage of pesticides can lead to accidental poisonings, contamination of the environment, and deterioration of the chemicals themselves. Pesticides should always be stored in their original containers and kept tightly closed. **NEVER** transfer pesticides to food or beverage containers. Store pesticides in a cool, dry, well-ventilated area that is not accessible to children and others who do not know and understand their safe and proper

use. For the protection of others, and especially in case of fire, the storage area should be posted as *Pesticide Storage* regardless of the use classification and kept securely locked.

Minimize the amount of product you need to store. Plan pesticide purchases so that supplies are used by the end of the growing season and will not have to be overwintered. Write the purchase or delivery date of the product on the label with indelible ink on the product container. Check and record expiration dates listed on the product label. EPA regulations require that pesticide manufacturers must place the statement "Not for sale or use after [date]." on product labels where the formulation changes in chemical composition significantly in a prominent position on the label. The product must meet all label claims up to the expiration time indicated on the label.

Always read the label. Most, if not all, pesticide labels will contain a general statement such as "do not contaminate water, food, or feed by storage, disposal, or cleaning of equipment." Special storage recommendations or restrictions will often be included. Moisture is a critical concern with dry pesticides, including granular materials and wettable powders, which have a strong affinity for water. When this is the case, the label may have the statement, "store in a dry place."

In New Jersey, any restricted use pesticide (or empty containers still contaminated with their residues) must be stored in a secure, locked enclosure while unattended. That enclosure must bear a warning that pesticides are stored there. If any pesticide must be stored in other than its original container (for example if the original container is leaking), that container must be labeled with the brand or trade name; EPA registration number; name and percentage of the active ingredient(s); the signal word; and precautionary statements for the pesticide. If the pesticide in the new container has been diluted, also write the dilution of the mixture. Keep an inventory of all pesticides held in storage and locate the inventory list in an accessible place away from the storage site, so it may be referred to in case of an emergency at the storage site.

**Keep your local fire department informed of the location of all pesticide storage locations.** Fighting a fire that includes smoke from burning pesticides can be extremely hazardous. A fire with smoke from burning pesticides may also endanger the people of the immediate area or community. The people of an area or community may have to be evacuated if the smoke from a pesticide fire drifts in their direction. In **New Jersey**, applicators are required to maintain a list of pesticides in storage or likely to be stored during the license year. Applicators must send this inventory to their local fire department by May 1<sup>st</sup> each year. It must also include a written description or depiction of the exact location of the pesticide storage area. For inventory and cover letter templates, see Rutgers Pesticide Safety Education Program's website at: <a href="https://pestmanagement.rutgers.edu/pat/record-forms/">https://pestmanagement.rutgers.edu/pat/record-forms/</a>.

#### **Inspect Product and Container Conditions**

Inspect the condition of products and containers you have in storage routinely. During the registration of a pesticide, manufacturers are required to provide labels statements that describe where and how the pesticide is to be stored. In particular, maintain pesticides within the temperature range specified on the product label. Poor storage practices impact product efficacy and accelerates product deterioration.

#### General signs of product deterioration per formulation type are:

- EC Evidence of separation of components, such as the formation of a sludge or sediment. Milky appearance does not occur when water is added.
- Oils Milky appearance does not occur when water is added.
- WP, SP, WDG Excessive lumping; powder does not suspend in water.
- D, G, WDG Excessive lumping or caking

Consult the "Storage and Disposal" statements listed on the label to determine whether a pesticide can freeze with no adverse effects. Some pesticide labels may indicate that if freezing occurs and crystals form, then the product may be reused if it is warmed up. After freezing, the pesticide container should be checked to make sure it is not ruptured or cracked from the expansion of the frozen liquid BEFORE attempting to thaw the pesticide. To thaw a pesticide, place the container in warm storage, 50-80°F (10-27°C), and shake or roll the container every few hours to mix product or eliminate layering. If layering persists or if all crystals do not completely dissolve, do not use product. If in doubt, call the manufacturer for guidance. Additional information can be obtained from manufacturers' websites, or consult "Cold Weather Storage & Handling of Pesticides, January 2018" by the Montana State University Extension, available at:

https://store.msuextension.org/publications/AgandNaturalResources/MT201801AG.pdf. See section D 4.5. regarding disposal of deteriorated product.

## 4.5. Disposal of Pesticides

Pesticides (and their empty containers still containing residues) should not be disposed of in sanitary landfills or by incineration unless disposal sites and equipment are especially designed and licensed for this purpose by your state. **Always refer to the current pesticide label "Storage and Disposal"** requirements because there may be product–specific requirements on the disposal of pesticides themselves or unrinsed containers or rinsate. Pesticide labels now have specific directions on disposal for non-refillable and refillable containers.

Pesticide wastes may be hazardous. Improper disposal of excess pesticide, spray mixture or rinsate is a violation of Federal Law. If these wastes cannot be disposed of by use according to label instructions, contact your State Pesticide or Environmental Control Agency, or the Hazardous Waste Representative at the nearest EPA Regional Office for guidance.

For non-refillable bags of granulars and powders, completely empty bag into application equipment by shaking and tapping sides and bottom to loosen clinging particles. If not emptied in this manner, the bag may be considered an acute hazardous waste and must be disposed of in accordance with local, state, and federal regulations.

After emptying a product container, triple rinse container (or equivalent) promptly. The **triple rinse-and-drain** procedure or the **pressure-rinse** procedure are recommended methods to prepare pesticide containers for recycling or (see section D 4.6.).

**Virginia's Pesticide Collection Program** assists agricultural producers, licensed pesticide dealers, pest control firms, golf courses and homeowners with the proper disposal of unwanted pesticides. The program is an effort by the Virginia Department of Agriculture and Consumer Services (VDACS), with participation from Virginia Cooperative Extension and the Division of Consolidated Laboratory Services. Scheduled events are held at predetermined sites. Participants bring the pesticide material to the collection event. Pre-registration is required; see <a href="https://www.vdacs.virginia.gov/pesticide-collection.shtml">https://www.vdacs.virginia.gov/pesticide-collection.shtml</a> online for form and details.

The Environmental Sweep Program (ESP) is a new initiative by the **Delaware Department of Agriculture** that offers to all three counties easy and environmentally responsible disposal of unwanted, outdated or cancelled pesticides for free to qualifying individuals and businesses. Farmers, commercial applicators, nurseries, green houses, golf courses and pest control businesses can qualify for the free removal of up to 500 pounds or 50 gallons of pesticides through this program. For convenience and safety, pesticides will be picked up directly from your site by a waste disposal contractor. For more information see <a href="https://agriculture.delaware.gov/pesticide-management/environmental-sweep-program/">https://agriculture.delaware.gov/pesticide-management/environmental-sweep-program/</a>. Please contact Jimmy Hughes at (302) 698.4569 or Chris Wade at (302) 698.4570.

The **Maryland Department of Agriculture** (MDA) sponsors a free pesticide disposal program; see <a href="https://mda.maryland.gov/plants-pests/Pages/Pesticide-Disposal-Program.aspx">https://mda.maryland.gov/plants-pests/Pages/Pesticide-Disposal-Program.aspx</a>. For growers to participate in the program, they must complete and return to MDA a Disposal Program Registration Form obtained from MDA or from the participating county office of the Maryland Cooperative Extension Service (MCES).

The Pennsylvania Department of Agriculture CHEMSWEEP provides Pennsylvania farmers and other licensed pesticide applicators with a means to dispose of canceled, suspended or unwanted pesticide products. Through CHEMSWEEP, applicators can legally dispose of unwanted pesticides, generally at little or no cost. Almost all the waste pesticides collected are burned in EPA-approved incinerators. The remaining pesticides are treated and placed in EPA-permitted hazardous waste landfills. CHEMSWEEP operates in a selected number of counties each year. Licensed farmers, professional pesticide applicators and pesticide businesses in the counties selected for that year are eligible to participate. For 2022, CLEANSWEEP will be conducted in Adams, Allegheny, Beaver, Cameron, Carbon, Centre, Chester, Clearfield, Clinton, Elk, Franklin, Jefferson, Lancaster, Lehigh, Monroe, Northampton, Pike, Potter, and Washington counties. Registration forms are online and due by February 28th; for more details, see <a href="https://www.agriculture.pa.gov/Plants\_Land\_Water/PlantIndustry/health-safety/environmental-programs/Pages/CHEMSWEEP%20Waste%20Pesticide%20Disposal%20Program.aspx.">https://www.agriculture.pa.gov/Plants\_Land\_Water/PlantIndustry/health-safety/environmental-programs/Pages/CHEMSWEEP%20Waste%20Pesticide%20Disposal%20Program.aspx.</a>

Although the **New Jersey Department of Agriculture** does not sponsor pesticide waste disposal, it does promote recycling of "empty" pesticide containers (see section D 4.6.).

## 4.6. Disposal of Pesticide Containers

Recycling or drum reconditioning are preferred disposal options for container disposal. Options for empty pesticide containers depend upon state or local regulations and ordinances (and recycling program availability). Crushed/punctured containers may be accepted by sanitary landfills or landfills that accept industrial waste. Check with landfill operators prior to taking empty containers for disposal.

For dilutable pesticides in rigid non-refillable containers, the label must include triple rinse instructions unless EPA waives the requirement. Empty the rinsate into application equipment or a mix tank or store rinsate for later use or disposal.

Acceptable methods to prepare non-refillable containers that contained dilutable pesticides for recycling and/or disposal are **triple rinsing-and-draining** or **pressure-rinsing**, **as follows:** 

#### **Triple Rinse-and-Drain Method** (for refillable containers larger than 5 gallons):

To empty a pesticide container for disposal, drain the container into application equipment or mix tank by holding container in a vertical position for 30 seconds. Add a solvent, capable of removing the pesticide, to the pesticide container, so that it is approximately one-fourth full. Agitate the container thoroughly, and then drain the liquid (rinsate) into the application equipment or mix tank by holding in a vertical position for 30 seconds. Repeat two more times. Empty the rinsate into application equipment or a mix tank or store rinsate for later use or disposal.

#### **Pressure Rinse Method:**

An optional method to rinse small pesticide containers is to use a special rinsing device on the end of a standard water hose. The rinsing device has a sharp probe to puncture the container and several orifices to provide multiple spray jets of water. After the container has been drained into the sprayer tank (container is upside down), jab the pointed pressure rinser through the bottom of the inverted container. Rinse for at least 30 seconds. The spray jets of water rinse the inside of the container and the pesticide residue is washed down into the sprayer tank for proper use. Thirty seconds of rinse time is equivalent to triple rinsing. An added benefit is the container is rendered unusable. In **Pennsylvania**, this permits the containers to be disposed of as solid waste (not hazardous waste) in an ordinary landfill.

The **Delaware** Pesticide Section, in cooperation with the Ag Container Recycling Council (ACRC), provides an empty pesticide container recycling program in the State of Delaware:

https://agriculture.delaware.gov/pesticide-management/calendar/.

The **New Jersey Agricultural Recycling Programs** are promoted by the New Jersey Department of Agriculture (NJDA). Pesticide container disposal is offered to agricultural, professional, and commercial pesticide applicators who hold a NJDEP pesticide license as well as state, county, and municipal government agencies. One core credit will be given to pesticide license holders who follow required processing steps and bring their license with them at time of collection. The program accepts non-refillable, high-density polyethylene #2 (HDPE) containers that are no larger than 55 gallons and that have been triple rinsed. Contact Tim Fekete of the NJDA Division of Agricultural and Natural Resources for more details on recycling requirements, scheduling, and locations at (609) 292-5540, or consult the NJDA website at:

https://www.nj.gov/agriculture/divisions/anr/nrc/recycling.html

Two of the locations for the 2022 season will be Helena Chemical in Woodstown and Hammonton.

**Always refer to the current pesticide label "Storage and Disposal"** requirements. For additional information on the disposal of pesticides themselves or *unrinsed* containers or rinsate, call your State agency responsible for hazardous waste.

## 5. Reducing Risks to Handlers and Workers

## 5.1. EPA's Worker Protection Standard

EPA first implemented the Federal Worker Protection Standard – CFR Title 40, Part 170 regulations in 1994 to provide specific safety requirements for both pesticide handlers and general agricultural workers. EPA revised the 1992 **Agricultural Worker Protection Standard (WPS) regulation** on November 2, 2015, to increase protection from pesticide exposure for the nation's two million agricultural workers and their families. **State regulations may differ, and when more stringent take precedence over federal regulations.** 

"Handlers" are those persons who are employed by an agricultural establishment or commercial pesticide application company who mix, load, or apply pesticides; who handle opened pesticide containers; who act as

flaggers; who clean, maintain, or repair application equipment; who assist with the application of a pesticide; who enter a treated greenhouse to operate ventilation equipment; who adjust or remove coverings or check air levels; who enter an outdoor area that has been fumigated to adjust or remove soil coverings; who perform tasks as a crop advisor; or who dispose of pesticides or their containers. The Revised WPS requires that handlers, except for immediate family, be **at least 18 years old**. New Jersey labor laws are more stringent, and minors under 18 years old cannot be employed as applicators of pesticides or be permitted in any area where pesticides are applied.

"Agricultural Workers" are those persons who are employed by the agricultural establishment to perform tasks such as harvesting, weeding, or watering, relating to the production of agricultural plants on a farm, forest, nursery, or greenhouse.



The WPS regulations are applicable to any agricultural establishment that employs either pesticide handlers or agricultural workers where <u>any EPA-registered pesticides</u> are used in the production of agricultural commodity(ies). The WPS also applies to custom pesticide applicators and labor contractors supplying employees or independent crop consultants who are hired by these establishments.

Only "WPS-labeled" pesticides may be used in the production of an agricultural commodity. These pesticides are identified by a box on the product label with the title "AGRICULTURAL USE REQUIREMENTS". The first

## AGRICULTURAL USE REQUIREMENTS

Use this product only in accordance with its labeling and with the Worker Protection Standard, 40 CFR part 170. Refer to supplemental labeling under "Agricultural Use Requirements" in the Directions for Use section for information about this standard. paragraph within the box invokes by reference a requirement for compliance with all of the WPS regulations. Specifically, the paragraph reads: "Use this product only in accordance with labeling and with the Worker Protection Standard 40 CFR part 170. The Standard contains requirements for the protection of agricultural workers on farms, forests, nurseries, and greenhouses, and handlers of agricultural

pesticides. It contains requirements for training, decontamination, notification, and emergency assistance. It also contains specific instructions and exceptions pertaining to statement on the label about personal protective equipment (PPE) and restricted-entry interval. The requirements in this box only apply to uses of this product that are covered under the Worker Protection Standard..."

This section provides a brief overview of some of these regulations. Compliance resources for regulation specifics and other information are provided at the end of this section. The WPS reduces risks of occupational illness and injury from exposure to pesticides in three ways:

- **Inform** workers and handlers about potential exposures to pesticides.
- **Protect** worker, handlers, and others from exposure to pesticide(s); and
- **Mitigate** any pesticide exposures that workers or handlers receive.

<u>Inform</u>. To ensure that employees are informed about exposure to pesticides, employers must provide certain information to their farmworkers. This includes providing <u>annual pesticide safety training</u> to <u>both</u> pesticide handlers and agricultural workers. Grace period for worker training is eliminated. Workers must be trained before they work in an area where a pesticide has been used or a restricted-entry interval has been in effect in the past 30 days.

Training content under the 2015 Revised WPS has expanded and is freely available (*see "Compliance Assistance" at the end of this section for free training resources, including videos*). Worker training topics have been expanded to 23 items, and handler training has been expanded to 36 items. Resources developed for the training of workers and handlers per the requirements of the 1992 Worker Protection Standard (as amended) can no longer be used, effective December 2018. Training of employees using the old materials does NOT have the new content

required under the 2015 Revised WPS and would be invalid. Do not use training materials unless they are approved for use with the 2015 Revised Worker Protection Standard.

# IMPORTANT: Make sure to replace your old 1992 WPS training videos or booklets with 2015 Revised WPS training materials!

Trainers must be either: certified applicators; designated as a qualified trainer by EPA or their state pesticide regulatory agency; or have completed an EPA-approved "Train the Trainer" course. Approved trainers must use EPA-approved training materials. Employers are required by **federal regulations to retain records of WPS training for two years. State WPS training recordkeeping regulations may be more stringent**; the 2020 Revised NJDEP Worker Protection regulations require that worker and handler training records be maintained on file by BOTH ag employers and trainers on file for three years; *see http://www.nj.gov/dep/enforcement/pcp/pcp-wps.htm* for forms and retention times and responsible parties.

Other requirements for providing information include **displaying WPS-required pesticide safety information** at a central location (and certain decontamination sites). Safety information may be displayed in any format, including a poster that meets the requirements (*see the PERC WPS safety information poster at: http://pesticideresources.org/wps/cp.html*).

Agricultural employers must also provide workers and handlers access to both Safety Data Sheet (**SDS**) and **pesticide application information** for applications at the establishment. An SDS is required to have specific information set forth by the OSHA Hazard Communication Standard, but they are not reviewed or approved by government officials like pesticide labels.

EPA Revised WPS requires that the following pesticide application information be displayed be in a centrally located area:

- 1. Pesticide product name, EPA registration #, and active ingredients(s).
- 2. Crop or site treated, & location and description of treated area.
- 3. Date(s), times application started and ended; and
- 4. Duration of REI.

EPA requires that employers maintain SDS and pesticide application information **on file for two years** and provide access/copies of records to workers, handlers, treating medical personnel, or a "designated representative". **State regulations for display and retention of pesticide application information may differ; where more stringent, they take legal precedence over federal requirements.** 

**New Jersey** has additional display requirements for agricultural employers including posting a map of the farm for designation of treated areas. NJDEP column headings for posted pesticide application information include: 1) Crop; 2) Pesticide name; 3) Safe Reentry Time; 4) Application Date; 5) Application start and finish times; and 6) Application Location. This application information must be displayed either before workers enter treated fields or prior to workers entering fields at the beginning of the next workday, whichever occurs first. Once posted, this information must remain posted for 30 days following the date for safe reentry.

<u>Protect</u>. Employers are required to ensure that employees will be protected from exposures to pesticides. Employers must take measures that applications do not expose unprotected workers during applications. The Revised WPS has requirements for restricting access around application equipment in a defined area called the "Application Exclusion Zone" surrounding applications in progress. Employers must also provide personal protective equipment (PPE) to handlers, and early entry workers per the pesticide label (see sections D 5.2 and 5.3).

Employers must notify early-entry workers of application specifics, tasks to be performed, conditions of the early-entry exception, and hazard information from the pesticide label.

All WPS-labeled pesticide products are required to have a prescribed REI. These range from 4 to 48 hours or longer. Check your pesticide's label for the reentry time in effect. Some pesticides have one REI, such as 12 hours, for all crops and uses. Other products have different REIs depending on the crop or method of application. When two (or more) pesticides are applied at the same time, and have different REIs, you must follow the longer interval.

To protect farmworkers, employers are required to **post warning signs** (see right) around treated areas when the **product applied outdoors has an REI greater than 48 hours**; and when the **product applied indoors has an REI greater than 4 hours**. When a product applied outdoors has an REI of 48 hours or less; or a product applied

indoors has an REI of 4 hours or less, the employer may choose either to post the treated area or give oral notification, unless the labeling requires both types of notification.

However, there are situations where the WPS allows workers to enter treated areas before the end of an REI to do non-hand labor tasks, and is limited to a maximum of one hour per day. Early entry cannot be made until four full hours have passed since the completion of the application. The Revised WPS requires that "early-entry workers", except for immediate family, be at least 18 years old. Note: New Jersey regulations require that both handlers and early entry workers be at least 18 years old. Early-entry workers must be given label-prescribed PPE for early entry prior to entry if they will contact treated surfaces.

<u>Mitigate</u>. To mitigate or lessen the impact of pesticide exposures that employees do receive, employers must provide decontamination sites and emergency assistance. Employers must provide supplies for emergency eye flush at all pesticide mixing and loading sites when handlers use products that require eye protection. Decontamination sites must contain a supply of water, soap, and towels for both routine washing and emergency decontamination. Employers must provide emergency assistance which includes transportation to medical care facilities in the event of a pesticide-related injury and providing information about the pesticide(s) involved to the medical staff.

**Immediate Family Exemptions:** The Revised WPS has expanded the definition of immediate family to include spouse, parents, stepparents, foster parents, father-in-law, mother-in-law, children, stepchildren, foster children, sons-in-law, daughters-in-law, grandparents, grandchildren, brothers, sisters, brothers-in-law, sisters-in-law, aunts, uncles, nieces, nephews, and first cousins.

Owners of agricultural establishments and their immediate family members are exempt from most WPS requirements. Also, family members are not exempt from the respiratory protection requirements for those that will be using pesticides requiring respirators to be worn (see section D 5.3. for details).



If only immediate family members are employed by the agricultural establishment, owners are exempt from providing themselves and their family members:

- pesticide safety training and information
- providing, cleaning, and maintaining PPE
- information at a central location
- decontamination facilities
- emergency assistance requirements
- notifications of pesticide applications; and
- handler monitoring.

Note: EPA adopted a subset of OSHA's Respiratory Protection [OSHA 1910.134] requirements. The Revised WPS requires that when a WPS-covered pesticide label requires a handler to wear a respirator, the handler's employer must provide them with a medical evaluation, fit test, and respirator training. EPA's WPS does not exempt owners of agricultural establishments from providing themselves or their family members these requirements.

Federal Compliance Assistance EPA is providing resources to agricultural employers and handler employers to assist with compliance with the Revised WPS in conjunction with the Pesticide Educational Resources Collaborative (PERC).



Key resources developed and posted at the PERC website (http://pesticideresources.org/) are:

• "Quick Reference Guide to the Worker Protection Standard (WPS) as Revised in 2015"; see <a href="http://pesticideresources.org/wps/hosted/quickrefguide.pdf">http://pesticideresources.org/wps/hosted/quickrefguide.pdf</a>. This one-page double-sided chart outlines requirements with direct hyperlinks to the text of the regulation for each item being cited in the chart.

- "How to Comply With the 2015 Revised Worker Protection Standard For Agricultural Pesticides"; see <a href="http://pesticideresources.org/wps/htc/index.html">http://pesticideresources.org/wps/htc/index.html</a> . The purpose of this online guide is to help users of agricultural pesticides comply with the requirements of the revised federal Worker Protection Standard.
- Frequently Asked Questions (FAQs) on EPA's Revised Worker Protection Standard for Agricultural Pesticides (WPS) 40 CFR Part 170 (PDF). 4/14/2016. EPA. See <a href="https://www.epa.gov/sites/production/files/2016-04/documents/wps-faq.pdf">https://www.epa.gov/sites/production/files/2016-04/documents/wps-faq.pdf</a>. The Revised WPS requires that specific pesticide safety information with newly expanded content be accessible to workers at any time during normal work hours. EPA does not require a specific format. PERC has produced an updated "WPS Safety Poster" for "Central Posting" areas and certain decontamination sites. These may be downloaded from <a href="https://pesticideresources.org/wps/cp.html">http://pesticideresources.org/wps/cp.html</a>, or purchased from the National Pesticide Safety Education Center's online store at <a href="https://paecstore.com/pages/perc-page">https://paecstore.com/pages/perc-page</a>.

**PERC** will use email distribution lists to keep interested parties informed about new publications. PERC has developed lists for several target groups, including "Agricultural Employers and Handler Employers" to distribute notices relevant to agricultural employers and commercial pesticide handler employers, as defined by the WPS. See <a href="http://pesticideresources.org/lists.html">http://pesticideresources.org/lists.html</a> to enroll in the email list(s) of your choice.

PERC is collaborating with the National Pesticide Safety Education Center (NPSEC) as its distributer for printed resources and posters. You can purchase printed copies of PERC's resources, including laminated WPS Safety Posters, at the NPSEC Store at <a href="https://npsecstore.com/">https://npsecstore.com/</a>.

Contact your local Extension offices and state Extension Pesticide Safety Education Program (PSEP) for further assistance. Some state PSEP Programs, such as Rutgers New Jersey PSEP, will be providing WPS outreach to agricultural producers at conferences, meetings, its Worker Protection webpages at:

https://pestmanagement.rutgers.edu/worker-protection/ and the Rutgers NJAES Plant and Pest Advisory Commercial Agriculture blog.

Please refer to your State pesticide regulatory agency for state-specific regulations and policy on the Revised WPS. In cases where state rules are more stringent than federal, the state rules will take primacy.

# Final Revised New Jersey Pesticide Regulations (NJAC 7:30 – Pesticide Control Code Chapter 30 was amended on April 6, 2020, and posted to the NJDEP website at <a href="https://www.nj.gov/dep/enforcement/pcp/pcp-regs.htm">https://www.nj.gov/dep/enforcement/pcp/pcp-regs.htm</a>.

The NJDEP Worker Protection regulations [N.J.A.C. 7:30 Subchapter 12] regulations (available at: https://www.nj.gov/dep/enforcement/pcp/regulations/Subchapter%2012%20Changes%20in%20Red%202020.pdf) provide New Jersey's revised regulations for Worker Protection.

In some instances, New Jersey's Agricultural Worker Protection regulations are more stringent than EPA's 2015 Revised WPS regulations.

The revisions to N.J.A.C. 7:30 incorporate new federal requirements not previously addressed by New Jersey regulations. Additionally, the revisions addressed conflicts between the State and federal rules.

For specific questions or concerns about NJDEP's implementation of the revised WPS, please contact Supervisor of the Worker Protection Unit Nancy Santiago at 609-984-6568, or contact her by email at pcp@dep.nj.gov.

## **5.2.** Personal Protective Equipment (PPE) for Pesticides

Wearing PPE can greatly reduce the potential for dermal, eye, oral, and inhalation exposure; and thereby significantly reduce the chances of pesticide poisoning or injury. PPE includes such items as coveralls or protective suits, aprons, gloves, footwear, headgear, eyewear, and respirators. When selected correctly, these all reduce the risk of dermal exposure; but they do not eliminate it. All PPE should either be disposable, or easy to clean and sturdy enough for repeated use.

#### **Coveralls**

If the pesticide label only lists 'coveralls', it is allowable to wear a coverall made of any fabric, including wovens (like cotton or twill); as well as disposable non-wovens. These do not have to be chemical resistant.

#### **Chemical Resistant PPE**

Generally speaking, labels will specify PPE that is "chemical resistant" for protecting the body from moderately toxic (signal word 'Warning') or highly toxic (label signal word 'Danger') pesticides. However, that may not always be the case for specific products; always follow the label.

It is important that all pesticide handlers understand the limitations of PPE. Different types of PPE are not equally resistant to all pesticides and under all conditions. Chemical resistance of a given protective suit, for instance, can vary between different pesticides. Some materials restrict pesticide entry for a long time, while others allow the pesticide to pass through quickly.

There are several criteria for chemical resistance: penetration, degradation, and permeation. Penetration occurs when the chemical leaks through seams, pinholes, and other imperfections in the material. Degradation is a reduction in one or more physical properties of PPE due to contact with a chemical; it essentially starts to break down. Permeation is the process by which a chemical moves through protective material on a molecular level; measured as a volume per area overtime. Breakthrough is what occurs when there is complete passage of a pesticide to the inside of PPE, measured in elapsed time. Once this occurs, your skin is directly exposed to the pesticide.

In some instances, degradation of protective fabric is easy for applicators to recognize. PPE may swell, discolor, shrink, soften, become brittle, or change texture. Be alert for these signs and replace compromised clothing immediately to minimize your exposure to pesticides.

Permeation of a pesticide into a material may begin as soon as it gets on its surface. Once a pesticide is absorbed onto the surface of a garment, it is difficult to detect or decontaminate. In these cases, the pesticide continues to move into and through the PPE. How fast a given pesticide moves through different PPE materials (its permeation rate) can vary widely. Things that can affect the extent of permeation are contact time, concentration, temperature, and physical state of the contaminant.

Pesticide breakthrough of PPE can occur without any noticeable signs. If a material is not chemical resistant to a pesticide, complete passage through it can occur very quickly, in just minutes.

Pesticide residues that remain on PPE are likely to continue to permeate through the material once contaminated. If using "reusable" PPE, pay close attention and be ready to change them whenever the inside surface is contaminated or there are signs of pesticide permeation. Even if you do not see any signs of wear, replace reusable chemical-resistant items regularly - the ability of a chemical-resistant material to resist the pesticide decreases each time an item is worn.

Be sure to clean all reusable PPE items between uses, even if worn for only a brief period of exposure. If you wear that PPE again, pesticide may already be on the inside of the material next to your skin. In addition, PPE worn several times between launderings may build up pesticide residues. The residues can reach a level that can harm you, even if you are handling pesticides that are not highly toxic.

Disposable PPE is a preferred option to reusable PPE. They are low-cost, and their use minimizes clean-up and spread of contamination.

#### **Selecting chemical resistant PPE**

Always follow the pesticide label directions for what is required for you to use under the law. For pesticide handlers, the precautionary statement on the pesticide label indicates if chemical-resistant PPE is required. For workers performing "early entry" tasks, the Agricultural Use Requirements box on the label indicates PPE requirements.

For gloves, labels will often specify materials that are chemical resistant for that product. Older pesticide labels may add another statement that you can consult an EPA chemical resistance category chart for more options. In these cases, the glove type that provides highest protection is listed. Use only those listed.

In some cases, a pesticide label may say "wear chemical-resistant PPE" without specifying the material that protects you. This is more typically the case for suits, aprons, boots, and headgear. In these circumstances, you should consult the PPE manufacturer or their literature (often available online). They can recommend the best garments/gloves to wear with the pesticide that you will be using. Consult the pesticide manufacturer to find out what PPE they recommend to be chemical resistant. You can also contact your state Cooperative Extension pesticide safety office for assistance.

#### **Gloves**

The area of the body receiving most exposure from pesticides is hands and forearms. Research has shown that workers mixing pesticides received 85 percent of the total exposure to the hands and 13 percent to their forearms.

The same study showed that wearing chemical-resistant gloves reduced exposure by 99 percent (*Source: The Farm Family Exposure Study, John Acquavella*).

Wear the type of chemical-resistant glove specified by the product labeling. Select glove materials according to the label, or by chemical resistance charts, or manufacturer directions. Make sure not to use gloves made of any kind of absorbent material, leather, cloth, cloth-lined, or flocked, unless specified by the label. All of these materials can absorb pesticides and hold them against your skin. Cotton gloves may be prescribed on the label in very specific uses such as protection for certain fumigants including aluminum phosphide. Always use label-prescribed gloves.

Gloves, non-woven (including coated non-woven) coveralls and hoods, such as Tyvek®, usually are designed to be disposed of after use. Most are intended to be worn for only one workday. For example, you might use disposable gloves, shoe covers, and an apron while pouring pesticide into a hopper or tank, cleaning or adjusting a nozzle, or making minor equipment adjustments. Place disposable PPE in a separate plastic bag or container prior to disposal.

#### **Footwear**

Pesticide handlers often get pesticides on their feet. Sturdy shoes and socks may be sufficient to protect your feet during many handling activities. However, some product labels require that you wear waterproof or chemical-resistant footwear.

If the product labeling specifies "chemical-resistant footwear", you can wear any chemical-resistant shoes; boots; or shoe coverings worn over shoes or boots. Leather or canvas footwear is not chemical resistant; they absorb pesticides and cannot be decontaminated. Do not wear leather boots in these cases.

#### **Eye Protection**

Eyes readily absorb pesticides. When a label simply says to "wear protective eyewear", you may use any of the following: goggles; face shield; safety glasses with shields at front, brow, and temple; or a full-face respirator. Select goggles made of impact-resistant material such as polycarbonate. Goggles that have covered air baffles reduce lens fogging while keeping liquids out. Under the agricultural Worker Protection Standard, if the label requires eye protection, then the handler must always have immediate access to eyewash of 1 pint of water.

## **5.3. Respiratory Protection for Pesticide Handlers**

Occupational users of pesticides can be exposed to toxic gases and vapors, particulates, or both. Various pesticide formulations, environments, and application methods require different types of respiratory protection devices (respirators).

EPA requires that pesticide manufacturers determine and specify respiratory protection according to the anticipated hazards and risk of inhalation. Manufacturers provide requirements for respiratory protection on the pesticide label that are product- and task-specific. **It is extremely important** to read and follow the product label for respirator requirements since pesticides may have different formulations and use directions.

The pesticide label states whether you must use a respirator and, if so, which type. Atmosphere-supplying respirators provide clean, breathable air from an uncontaminated source, while air-purifying respirators remove contaminants from the air that you breathe. Both may be configured with either tight- or loose-fitting face pieces. When a tight-fitting respirator is used, **fit testing** is required to select the correct size, model, and manufacturer.

Occupational users of pesticides must understand the capabilities and limitations of each respirator they will use.

The pesticide label specifies use of "NIOSH-approved" respirators. The NIOSH-approval certificate that accompanies the respirator indicates the approved configuration, protection, and cautions and limitations of the respirator. For example, air purifying respirators do not supply oxygen, and must not be used in an environment containing less than 19.5% oxygen.


When air-purifying respirators are required, the label will specify the type of particulate filter and/or chemical cartridge or canister. For example, non-powered particulate filters differ according to their oil resistance. When a pesticide contains oil or an oil-like substance, an N-series (not oil proof) cannot be used; and the pesticide label will specify R-series (oil-resistant) or P-series (oil-proof) filters. Powered air purifying respirators only have a single type of particulate filter, HE. EPA regulations [40 CFR 170.507(d)] require replacement of particulate filters when damaged, torn, soiled, or it becomes uncomfortable for the wearer to breathe. Additionally, particulate filters should

be replaced according to respirator manufacturer recommendations or pesticide labeling (whichever is more frequent).

Always use the type of purifying element required by the pesticide label. The most typical chemical cartridge or canister specified by the label for pesticide use is an organic vapor (OV) cartridge or canister. They contain activated carbon that adsorbs organic vapor gas or vapor molecules from the air being drawn in through the container. A chemical cartridge/canister is effective until the sorbent bed is filled and the gas or vapor "breaks through." Breakthrough is the penetration of a gas or vapor through a chemical air-purifying element to inside the wearer's mask. Any taste, smell, or irritation is a warning that breakthrough of the pesticide through the sorbent may have occurred, and that you should exit the area. Respirator manufacturers recommend that OV cartridges/canisters should not be used beyond one day. Change cartridges/canisters earlier if contaminant odor, taste, or irritation is detected inside the face piece.

The Revised WPS requires that when a WPS-covered pesticide label requires a handler to wear a respirator, the handler's employer must provide them with a medical evaluation, fit test, and respirator training.

Prior to use of respirators, users must be **medically evaluated** to determine that they can safely use the respirator under the conditions of use. When use of a respirator is required by the pesticide label, both commercial applicator and agricultural employers must provide pesticide handlers a medical evaluation per OSHA 29 CFR 1910.134(e) to determine their ability to safely use the respirator specified.



# Consult Rutgers Bulletin E0358 "Respiratory Protection for Occupational Users of Pesticides"

for detailed guidance on the different types of respirators; their limitations, use, care, maintenance, and storage; as well as requirements for the medical evaluation, fit testing, and training of respirator users. It outlines regulatory requirements of EPA and OSHA that apply to commercial users and agricultural operations that use pesticides.

The publication may be downloaded at: https://njaes.rutgers.edu/pubs/publication.php?pid=E358. Hardcopies are available at the NPSEC online store at: https://npsecstore.com/collections/respiratory-guides

Annual respirator training is required. Employers of occupational users of pesticides must provide effective respirator training per OSHA 29 CFR 1910.134(k) to those employees required to wear respiratory protection by the product label. Respirator users must know how to properly inspect, recognize danger signals during use and what to do; don and doff (put on and remove). After use, proper care, maintenance, and storage of their respirator can prolong the life of the respirator.

Contact your Cooperative Extension Pesticide Safety Education Program for assistance in selecting the correct respirator and any component parts from the pesticide label.

Call your state's Extension office to refer you to the Pesticide Safety Education Program Coordinator or Program if you have any questions about pesticide safety equipment.

## 6. Protection of the Environment

Generally speaking, to protect the environment from pesticide exposure,

- Always read the pesticide label prior to selection of a pesticide and check for environmental concerns and restrictions.
- Do not burn pesticides. The smoke from burning pesticides is toxic and can pollute air.
- Do not dump pesticides in storm sewers or sewage disposal because this will contaminate water.
- Avoid using excess quantities of pesticides. Calibrate your sprayer to make sure of the output.
- Adjust equipment to keep spray on target. Chemicals that drift or move off-target can pollute and do harm to fish, wildlife, honeybees, and other desirable organisms.
- Keep pesticides out of ponds, streams, and water supplies, except those intended for such use. A small amount of drift can be hazardous to food crops and to wildlife.
- When cleaning or filling application equipment, do not contaminate streams, ponds, or other water supplies. Empty and clean sprayers away from water areas.
- Protect bees and other beneficial insects by choosing the proper chemical and time of day for application.
- See additional precautions in section D 6.2. Protecting Your Groundwater.

#### **Minimize Spray Drift**

Avoid drift to non-target areas. When pesticide drift occurs, some part of the pesticide is not reaching its intended target, and the potential benefit from the application is reduced. Dusts drift more than liquid sprays; air blast sprays drift more than boom sprays. Generally speaking, to minimize off-target drift:

- Use lowest spray pressure and largest droplets that provide sufficient coverage and control.
- Choose days with better weather. Avoid spraying when windy, high temperature without low humidity, or inversion conditions. Spray when soil is coolest and relative humidity is highest.
- Do not use nozzles or nozzle configurations that produce small droplets; consider use of "low drift" nozzles.
- Adjust boom height as low as is practical.
- Use lower travel speeds.
- Use non-volatile pesticides.
- Use drift control additives when permitted by the pesticide label.

**ALWAYS READ AND FOLLOW THE PESTICIDE LABEL**. Pesticide labels will have mandatory drift requirements, as well as manufacturer's advisory statements for best management practices to control drift. This may include application methods, droplet size, nozzle types, and tank mix partners.

## **6.1. Protection of Pollinators**

**ALWAYS READ AND FOLLOW THE PESTICIDE LABEL.** Based upon the results of required ecological risk assessment or incident reports, the Environmental Hazards statements for foliar application to agricultural crops must include use precautions and/or restrictions for **all identified non-target** birds, mammals, fish, aquatic invertebrates, and bees.

In some cases, EPA may require product-specific labeling to protect non-targets, such as pollinators. This would include foliar applications to alfalfa, peas, or beans if the crop or weeds in treatment area are in bloom; or to corn during pollen shed. In 2014, EPA required that all manufacturers of pesticide products containing active ingredients from the neonicotinoid group of insecticides relabel these products with an **advisory "pollinator protection box"** advising users to look for restrictions on the product's use indicated with a "bee icon" (*see right*). **Mandatory product-specific pollinator protection "Directions for Use"** were required on the label.



Neonicotinoid Pesticide Labels: EPA Pollinator Protection "Bee

Generally speaking, pesticide applicators must take measures that will minimize the risk of pollinators contacting a "bee-toxic" pesticide. "Bee-toxic" pesticides are those pesticides that have information on the label indicating that the pesticide is toxic to bees, and precautionary statements for the protection of pollinators on the product labeling.

Do not apply or allow drift of bee-toxic pesticides until all flowering of crop, cover crops, or weeds is complete/petal fall, unless you take necessary precautions to minimize exposure to foraging bees or and their hives. **Do not** apply bee-toxic pesticides when bees are foraging in cover crops or weeds. Precautions may include making applications after sunset, when the temperature has dropped below 55°F, and notifying beekeepers in advance. Notification of beekeepers allows them to move, cover, or otherwise protected prior to spraying. This protects a valuable agricultural resource and avoids conflicts and possible lawsuits. **Information on protecting bees and other insect** pollinators may be found at the **Pesticide Environmental** Stewardship website https://pesticidestewardship.org/pollinator-protection/.

#### **State-Specific Pollinator Protection**

Some states have completed or are in the process of implementing State Managed Pollinator Protection Programs (MP3s). MP3s are typically <u>voluntary</u>. Consult your State Apiarist (see section A12. Pollination, Table A-6 for contact information) or the Department of Agriculture for your State requirements.

The **Pennsylvania** Pollinator Protection Plan (P4) provides recommendations for best practices and resources to support and expand pollinator populations; see <a href="https://ento.psu.edw/pollinators/pollin-spotlight-items/the-pennsylvania-pollinator-protection-plan-p4">https://ento.psu.edw/pollinators/pollin-spotlight-items/the-pennsylvania-pollinator-protection-plan-p4</a>.

The **Virginia** Department of Agriculture and Consumer Services has a State Pollinator Protection Plan at <a href="https://www.vdacs.virginia.gov/plant-industry-services-pollinator-protection-plan.shtml">https://www.vdacs.virginia.gov/plant-industry-services-pollinator-protection-plan.shtml</a> that includes Best Management Practices for Agricultural Producers and Agricultural Commercial Applicators.

The **Maryland** Department of Agriculture has released its Maryland Pollinator Protection Plan at http://mda.maryland.gov/plants-pests/Pages/pollinator\_protection\_plan.aspx.

The West Virginia Department of Agriculture released its Pollinator Protection Plan in March 2016, see:



https://agriculture.wv.gov/wp-content/uploads/2017/06/West-Virginia-Pollinator-Protection-Plan\_Final.pdf

The **Delaware Department of Agriculture** is now offering an online tool that helps protect pesticide-sensitive crops and commodities from pesticide drift. DriftWatch<sup>TM</sup> is designed to help pesticide applicators, specialty crop growers and stewards of at-risk habitats to communicate more effectively to protect pesticide-sensitive areas. DriftWatch is free

for both growers and applicators. Go to *https://driftwatch.org*/ to register. You can also learn more about DriftWatch<sup>TM</sup> at *https://fieldwatch.com*/. For questions or assistance with registering, please contact: Laura Mensch, Data Steward via phone at (302) 698-4573 or email at *laura.mensch@delaware.gov*.

**New Jersey Beekeeper Notification Regulations** (7:30-9.11). Beekeepers that have hives overwintering in New Jersey are allowed to voluntarily register their bee yards with the NJDEP. A list of registered beekeepers is provided on the NJDEP's Beekeeper Notification webpage at <a href="https://www.nj.gov/dep/enforcement/pcp/bpo-bee.htm">https://www.nj.gov/dep/enforcement/pcp/bpo-bee.htm</a>. Pesticide applicators are required to notify those beekeepers within a 3-mile radius at least 24 hours prior to the application of any pesticide labeled as toxic to bees. Once notified, it is the responsibility of the beekeeper to take action to protect their hives.

Agricultural applications are exempt from the notification requirements, unless specifically listed under 7:30-9.11 (i); see: https://www.nj.gov/dep/enforcement/pcp/regulations/Subchapter%209%20Changes%20in%20R ed%202020.pdf#beekeep. Beekeeper notification is mandatory for growers using "bee-toxic" pesticides within three miles of the target site at least 24 hours prior to the date of application on the following crops within the dates stated below or when in the flowering stage (i.e., both). "Flowering stage" specifically means when plants bear any portion of a blossom as part of the blooming process associated with pollen and nectar production.

- Apples, pears, strawberries, peaches, and blueberries: April 15<sup>th</sup> to May 15<sup>th</sup>
- Holly: June 1st to June 30th
- Cranberries: June 15<sup>th</sup> to August 15<sup>th</sup>
- Vine Crops (Cucurbits): June 1<sup>st</sup> to August 31<sup>st</sup>
- Sweet corn (during flowering stage)
- Fields where flowering weeds are present

Notification must include intended date and approximate time of application; location of the application, brand name and active ingredients of the pesticide to be applied; and the name and license number of the pesticide applicator. Notification to the apiarist can be made in person, by phone, by fax, by email, or regular or certified mail (as long as it is received 24 hours before the application).

#### **Pesticide Incident Reporting**

Immediately report pesticide incidents (*e.g.*, bee kills) to your State pesticide regulatory agency. Pesticide incidents should also be reported to the National Pesticide Information Center at: *www.npic.orst.edu* or directly to EPA at: *beekill@epa.gov*.

## 6.2. Protection of Groundwater

Groundwater is the water contained below our soils. This water is used by 90% of the rural population in the United States as their sole source of drinking water. Contamination of our water supply by pesticides and other pollutants is becoming a serious problem. One source of contamination is agricultural practices. Protection of our groundwater by the agricultural community is essential.

Groundwater collects under our soils in aquifers that are comprised of layers of sand, gravel or fractured bedrock which, by their nature, hold water. This water comes from rainfall, snowfall, etc., that moves down through the soil layers to the aquifer. The depth of the aquifer below the surface depends on many factors. Where it is shallow, we see lakes, ponds and wetlands.

#### **Factors That Affect Movement of Water and Contaminants**

The depth of aquifers, in conjunction with soil types, influences how much surface water reaches the aquifer. Their depth also affects how quickly water and contaminants reach an aquifer. Thus, shallow water tables tend to be more vulnerable to contamination than deeper ones.

This tendency, however, depends on the soil type. Soils with high clay or organic matter content may hold water longer and retard its movement to the aquifer. Conversely, sandy soils allow water to move downward at a fast rate. High levels of clay and/or organic content in soils also provide a large surface area for binding contaminants that can slow their movement into groundwater. Soil texture also influences downward water movement. Finer textured soils have fewer spaces between particles than coarser ones, thus decreasing movement of water and contaminants.

#### **Chemistry Plays a Role**

The characteristics of an individual pesticide affect its ability to reach groundwater. The most important characteristics are solubility in water, adsorption to soils, and persistence in the environment.

Pesticides that are highly soluble in water have a higher potential for contaminating groundwater than those which are less soluble. The water solubility of a chemical indicates how much chemical will dissolve in water and is measured in parts per million (ppm). Those chemicals with a water solubility greater than 30 ppm may create problems. A chemical's ability to adhere to soil particles plays an important role. Chemicals with a high affinity for soil adsorption are less likely to reach the aquifer. Adsorption is also affected by the amount of organic matter in the soil. Soils with high organic matter content are less vulnerable than those with low organic matter content. Finally, how persistent a chemical is in the environment may affect its ability to reach groundwater. Those which persist for a long time may be more likely to cause contamination than materials which breakdown quickly. Persistence is measured by the time it takes half of a given pesticide to degrade (half-life). Chemicals with an overall estimated half-life longer than 3 weeks (21 days) pose a threat to groundwater.

#### **How to Prevent Contamination of Your Ground Water**

- 1. Examine the chemical properties of the pesticides that you use. If you are using materials which persist for long periods of time, are very water soluble, or are not tightly held by the soil, then you may be contaminating your groundwater. You may wish to select another material that has a shorter persistence, lower water solubility or higher potential for soil adsorption. The following table will assist you with these decisions.
- 2. Determine your local soil and geologic circumstances. If you are in an area with a shallow water table or your soil is low in organic matter or sandy in nature, you have a greater risk of contaminating your groundwater. In these cases, choose a pesticide that has a low water solubility and is not persistent (has a short half-life).

- 3. Evaluate your management practices. They may be the most important factor in determining your risk of contaminating your groundwater. If you use the same materials year after year, or many times a season, you can increase the potential for contamination due to the amount of pesticide in your soil. The timing of pesticide applications has an effect on groundwater contamination. If you make applications during periods of high rainfall or heavy irrigation, it is more likely that contamination may occur. Also, the water table in the spring may be higher than at other times. Early season applications, therefore, may pose a greater chance for groundwater contamination. Finally, the method of application may have an effect on ground water contamination. Direct injection, incorporation, and chemigation all increase the chance of contamination. If you use these techniques, be sure to follow the procedures listed on the material's label.
- 4. The location of your wells can be important. If your sprayer loading area or pesticide storage building is too close to your well, the risk of contamination may be greater. Wells used for drinking water or other purposes should be at least 50 feet away from pesticide storage buildings and loading areas. In the event of an accident, this distance should prevent contamination. This minimum distance should also be followed for field irrigation wells. If they are too close to application areas, contamination might occur.
- 5. Check the condition of any wells in the vicinity of sprayer loading areas, pesticide storage areas or field applications. If they have cracked casings, you are inviting trouble. Cracks in a well casing provide a direct point of entry for pesticide-contaminated water in the soil around the well.
- 6. Incorporate an anti-backflow device in any system used for chemigation or to fill your sprayer with water. In the event of a pump shutoff or other failure, if any back-flow into the water system occurs, these devices will prevent pesticides from entering your well. In many states these devices are now required for sprayers by laws.
- 7. Care and maintenance of your equipment is also an important consideration. If your equipment does not function properly, you may be applying more than is needed and increasing the chance of groundwater contamination. Prior to the season, inspect all of the working parts of your sprayer or chemigation system. Check the pump to see if it is working properly. For both sprayers and chemigation systems, check the water lines for clogs and leaks. For sprayers, check the nozzles for wear and clogs. Clogged, leaking, or worn lines and nozzles can cause pesticides to be delivered excessively or in unwanted areas. Be sure to calibrate your equipment. Uncalibrated equipment can cause over delivery as well. You should calibrate your equipment at the beginning of the season, periodically during the remainder of the season and any time you make changes or adjustment to the equipment.
- 8. Apply materials only when needed. The use of extraneous pesticides can increase the threat of contamination. Check your irrigation practices as well. **Do not** irrigate immediately after a pesticide application, unless required by a pesticide's label. The increased water content in the soil might speed up the movement of a pesticide into ground water. **Remember, you must protect your groundwater.**

Table D-2.  $K_d$ ,  $K_{oc}$ , Water Solubility and Persistence Values for Selected Pesticides

| Pesticide     | Adsorption                             | Adsorption  | Water                         | Half Life           |
|---------------|--|---|-------------------------------|---------------------|
|               | to Soil<br>K <sub>d</sub> <sup>1</sup> | to Organic<br>Matter K <sub>oc</sub> <sup>1</sup> | Solubility (ppm) <sup>2</sup> | (days) <sup>3</sup> |
| atrazine      | 127                                    | 160   | 33                            | 60                  |
| bensulide     |  | 1,433-4,326                                       | 5.6                           |                     |
| clethodim     | 0.05-0.23                              |   |                               | 3                   |
| Dacthal       |  | 1,500   | ~7                            | 30                  |
| fomesafen     |  | 60  | 50                            | 100                 |
| glyphosate    | 324-600                                | 24,000  | 15,700                        | 47                  |
| mesotrione    |  | 14-390  | 15,000                        | ~15                 |
| methomyl      | 0.03                                   | 28  | 57,900                        | 8                   |
| metribuzin    | 0.11                                   | 60  | 1,100                         | 30                  |
| oxamyl        | 0.16                                   | 1   | 280,000                       | 7                   |
| pendimethalin |  | 17,200  | 0.3                           | 44                  |
| S-metolachlor |  | 200   | 488                           | 20                  |
| terbacil      | 0.78                                   | 55  | 710                           | 90                  |

<sup>&</sup>lt;sup>1</sup>A lower K<sub>d</sub> or K<sub>oc</sub> number indicates a greater chance for groundwater contamination.

<sup>&</sup>lt;sup>2</sup>A higher water solubility indicates a greater chance for groundwater contamination.

<sup>&</sup>lt;sup>3</sup>A longer half-life indicates a greater chance for groundwater contamination.

## 6.3. Pesticide Spills

Keep a supply of an absorbent agent on hand to contain liquid spills in the area that you store pesticides, as well as transport pesticide product. Industrial sorbents rated by sorption capacity and type of liquid are commercially available for absorbing the liquids in a cleanup. Use label-prescribed PPE including chemical resistant gloves to clean up spills. Barrier laminate gloves have a broad range of chemical resistance are a good choice to keep in a spill kit. Rubber gloves might break down depending on the pesticide. Let it soak a couple of hours to absorb the spilled pesticide from the floor. This procedure is also recommended for cleaning truck beds that are contaminated.

Specific information concerning pesticide cleanup can be obtained by calling the manufacturer directly or consulting the product Safety Data Sheet (SDS). EPA encourages, but does not require, registrants to include a company telephone number or toll-free hotline number for emergency information in the first aid section.

#### **Reporting of Pesticide Spills**

Follow your state spill reporting protocol.

Be prepared to report:

- 1. Date and time
- 2. Name/address/phone of the pesticide applicator
- 3. Name /address/phone of the applicator or dealer business, if any
- 4. Name/phone of the property owner or operator
- 5. Location of the incident
- 6. Name and EPA registration number of the pesticide(s)
- 7. Estimated amount and dilution rate of pesticide(s) involved
- 8. Corrective action(s) taken

In the event of a fire, explosion, or other release that could threaten human health <u>outside</u> the facility, OR

if you know that the **spill has** reached surface water:

Call the National Response Center at its 24-hour number: (1-800-424-8802).

**For Delaware, Maryland, Pennsylvania, Virginia, and West Virginia,** pesticide spills may be reported to the US EPA Region 3 Office (1-800-438-2474).

**In New Jersey**, the licensed dealer, dealer business, commercial pesticide operator, applicator, or applicator business, shall *immediately* notify the NJDEP at 1-877-927-6337 of **any <u>reportable</u> pesticide spill** occurring under such person's direct supervision and/or direct observation. New Jersey "Reportable spills" of pesticides include:

- 1) Outside a structure only if more than 1 pound active ingredient;
- 2) <u>Inside</u> a structure only if more than 1 pound active of dry pesticides; or 1 gallon of liquid (pesticide and/or diluent); and
- 3) <u>Indoor spill of termiticide</u> only if more than 50 in² organochlorine termiticide contamination at one injection point; or greater than 1 yd² aggregate contaminated by organochlorine termiticide on/at interior wall base; and/or when heating duct/system is contaminated.

Within ten days of the spill, a written report must be submitted to the NJDEP at Pesticide Control Program, P.O. Box 411, Trenton, NJ 08625-0411 outlining the eight elements listed above. You may download a template "Spill Report Card" from the Rutgers NJAES PSEP website at <a href="https://pestmanagement.rutgers.edu/pat/record-forms-2/">https://pestmanagement.rutgers.edu/pat/record-forms-2/</a>.

## E. Pest Management

## 1. How to Improve Pest Management

## 1.1. Recommendations for More Effective Pest Control

Failure to control a weed, insect, or disease is often blamed on the pesticide when frequently the cause is one of the following: 1. Delaying applications 2. Making applications with insufficient gallonage or with clogged or poorly arranged nozzles, and 3. Selecting the wrong pesticide.

For more effective pest control check the following recommendations:

#### 1. Field Inspection

Frequent scouting (at least twice per week) to determine pest populations will help determine the proper timing of the pesticide applications.

#### 2. Integrated Pest Management (IPM)

Guidelines and information about current pest activity in vegetables are published by Cooperative Extension in weekly IPM newsletters and reports. These publications provide accurate information for the timing of pesticide applications and suggestions for more effective control. To receive these newsletters and reports, contact your state Extension IPM specialist or Extension agent. For example: <a href="http://plant-pest-advisory.rutgers.edu/">http://plant-pest-advisory.rutgers.edu/</a>.

Use this up-to-date information to decide whether pesticide applications or other management actions are needed. Action thresholds for insects are generally expressed as a count of a given life stage or as a damage level based on a recommended sampling procedure. They are intended to reflect the population size that will cause economic damage and warrants the cost of treatment. Thresholds are listed for a number of crops and pests in chapter F. Control decisions are also based on the following: a) economic action threshold level - when the cost of control equals or exceeds potential crop losses attributed to real or potential damage, b) field history, c) growth stage and vigor of crop, d) life stage of the pest, e) parasite and predator populations, f) pest populations, g) resistance to chemicals, h) time of the year, i) variety, and j) weather conditions

To employ an IPM program successfully, basic practices need to be followed. Whether participating in an IPM program, hiring a private consultant, or performing the work yourself, the grower should: **a**) examine fields frequently to determine pest populations and buildup, **b**) apply a control measure only when the economic action threshold level has been reached, and **c**) choose a pesticide that is least harmful to bees, parasites, and predators.

#### 3. Resistance Management

Resistance to pesticides can develop because pests may have natural resistance or develop resistance to a specific pesticide through the intensive or overuse use of that pesticide. In general terms, once resistance develops the pesticide will only kill the susceptible population, leaving only the resistant population to reproduce. Consult the following sections for more information on how to reduce the risk of developing resistance: E 2.5 for herbicides, E 3.2 for insecticides, and E 4.1 for fungicides.

# 4. Pest Control: Insect and Weed Population Sampling Techniques and Disease Monitoring Insect Population Sampling Techniques:

a) Shake cloth (ground cloth): Use a standard 3x3 ft shake cloth to assess insect populations. Randomly choose a site without disturbing the plants and carefully unroll the cloth between two rows. Bend the plants over the cloth one row at a time and beat the plants vigorously. Plants are pushed back to their original position and gently shaken to dislodge insects held on stems, leaves, and branches. Count only insects that have landed on the cloth. The number of sampling sites per field will vary with the crop. b) Sweep net: Use a standard 15-inch diameter sweep net to assess insect populations. While walking along one row, swing the net from side to side with a pendulum-like motion. The net should be rotated 180 degrees after each sweep and swung through the foliage in the opposite direction. Each pass of the net is counted as one sweep. The number of sweeps per field will vary with the crop. c) Visual observation: Examine plants or plant parts (leaves, stems, flowers) for direct counts of insect stages (eggs, larvae, adults), or for the presence of expected injuries. Counts can be taken on individual plants or a prescribed length of row depending on the crop. Quick moving insects are usually counted before less mobile ones.

#### E.1. How to Improve Pest Management

#### **Weed Population Sampling Techniques:**

a) Weed identification: Weed identification is critical for determining a plant's life cycle, emergence patterns, and growth; and in turn, are key for developing a successful weed control program. There are excellent on-line weed guides as well as weed identification books. b) **Growth stage determination:** The ability of weeds to compete with the crop is related to weed and crop size. Weed control by herbicides or mechanical methods is also dependent on weed size. Weed control decisions must be carried out before the crop is affected and before the weed is too large to be controlled. c) **Weed population:** Weed competition for light, water, nutrients, and space is dependent on population and is usually expressed as weeds per feet of row or weeds per square meter. Control measures are needed when the weed population exceeds the maximum tolerable population of that species. Problematic weeds and species prone to developing resistance should be controlled before they produce viable seeds.

#### **Disease Monitoring:**

a) Fields should be scouted on a regularly based for disease symptoms. b) For many foliar diseases, effective fungicide applications must begin prior to the arrival of the pathogen and be repeated every 7 to 10 days and according to label instructions and weather conditions. Treatment for soil-borne diseases should be done immediately at seeding or transplanting and later in the production season if necessary. If environmental conditions are favorable for disease development, delaying a fungicide application may result in a lack of control. c) Predictive disease forecasting systems are available online and timely disease alerts are often published in online Extension publications.

#### 5. Weather Conditions

Consider weather conditions before applying a pesticide. Spray only when wind velocity is less than 10 mph. Dust only when it is perfectly calm. Do not spray plants that are showing signs of moisture stress. Certain pesticides, including biological insecticides and some herbicides, are less ineffective in cool weather. Others do not perform well or may cause crop injury when hot or humid conditions occur. If possible, make applications when good weather conditions prevail.

Rainfall or overhead irrigation can wash pesticide deposits from foliage. Wait at least 48 hours after insecticide or systemic fungicide application and allow contact fungicides to dry on the leaf surface before irrigating. More frequent fungicide applications may be needed during and after periods of heavy rainfall. Provide a minimum rain/irrigation-free period of 1 to 4 hours after most postemergence herbicide applications.

Refer to individual product labels for all application precautions or restrictions.

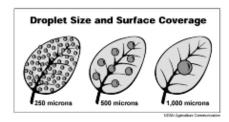
#### 6. Pesticide Coverage of Plants

Non-systemic pesticides require more thorough spray droplet coverage than systemic pesticides which move through the plant's vascular system. Several insects (*e.g.*, aphids, mites) and diseases also require thorough spray coverage to obtain adequate control. Better pesticide performance can be accomplished by using adequate spray pressure and appropriately designed nozzles and nozzle arrangements with directed sprays to the surface as well as the underside of leaves.

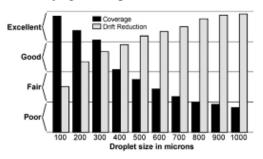
High gallonage, air assisted sprayers and smaller droplets enhance spray coverage of many fungicides and insecticides (Fig. E-1). The volume of water required for adequate spray coverage increases as plants grow and leaf surface area increases; a minimum of 60 gal/A is recommended on vegetable crops for effective pest control with smaller droplets. As a rule of thumb: spray volumes in excess of 100 gal/A would be considered high-volume applications and spray pressures above 60 psi up to 400 psi would be considered high-pressure applications. **Refer to pesticide labels for specific application instructions. Note that pesticide drift increases with smaller spray droplets** (Fig. E-1). More information is available *at: http://sustainable-farming.rutgers.edu/companion-handouts-for-the-backpack-sprayer-videos/*.

Use one sprayer for herbicides and a different sprayer for fungicides and insecticides. Herbicide sprays should be applied at 15-25 gal/A of spray solution using low pressure (30-45 psi), and a nozzle designed to deliver the appropriate size droplet. Never apply herbicides with a high-pressure sprayer suitable for insecticide or fungicide application because excessive **drift** can result in damage to crops and non-target plants in adjacent areas. On crops that are difficult to wet (*e.g.*, asparagus, cole crops, onions, peppers, and spinach), disease control can be improved with the addition of a spray adjuvant. **However, do not add oil concentrates, surfactants, spreader-stickers, or any other additive unless specified on the label, or the risk of crop injury may be increased.** 

Fig. E-1. Droplet Size and Surface Coverage, and Trade-off Between Spray Coverage and Drift Reduction (North Dakota State University).



The Trade-Off Between Spray Coverage and Drift Reduction



#### 7. Pesticide Selection

Know the pests to be controlled and choose the recommended pesticide and rate of application (**check the label**). If in doubt, consult your Extension agent. For pests that are extremely difficult to control or for whom resistance is a risk, it is important to alternate labeled pesticides with different modes of action (MoA). In this guide, recommended insecticides are listed with their Insecticide Resistance Action Committee (IRAC) group number, herbicides by their Herbicide Resistance Action Committee (HRAC) group number, and fungicides by their Fungicide Resistance Action Committee (FRAC) code. For example, insecticides are placed in IRAC groups based on common MoA and alternating between insecticides in different IRAC groups is a way of ensuring that different MoA are used on a specific pest. For more assistance, contact your Extension agent.

**Caution:** Proper application of systemic insecticides is extremely important. Sprays should be directed according to the instructions on the label (which, in general, indicate away from the seed) or crop injury may occur. Be sure to properly identify disease(s).

#### 8. Pesticide Compatibility

To determine if two pesticides are compatible, use the following "jar test" before tank mixing pesticides or pesticides and fluid fertilizers:

- **a.** Add 1.0 pt of water or fertilizer solution to a clean qt jar, add pesticides in the same proportion as used in the field.
- **b.** To a second clean qt jar, add 1.0 pt of water or fertilizer solution, and add ½ tsp of an adjuvant (such as Compex, Sponto 168D, Uni-Mix, or Unite) to keep the mixture emulsified. After that, add the pesticides to the water-adjuvant or fertilizer solution-adjuvant mixture in the same proportion as used in the field.
- c. Close both jars tightly and mix thoroughly by inverting 10 times. Inspect the mixtures immediately and after standing for 30 minutes: If a uniform mix cannot be made, the mixture should not be used. If the mix in either jar remains uniform for 30 minutes, the combination can be used. If the mixture with adjuvant stays mixed and the mixture without adjuvant does not, use the adjuvant in the spray tank. If either mixture separates but readily remixes, constant agitation is required. If non-dispersible oil, sludge, or clumps of solids form, do not use the mixture. Note. For compatibility testing, the pesticide can be added directly or premixed in water first. In actual tank mixing for field application, unless label directions specify otherwise, add pesticides to the water in the tank in this order: 1) add, wettable granules or powders; 2) then add flowables, emulsifiable concentrates, water solubles, and companion surfactants. If tank mixed adjuvants are used, these should be added first to the fluid carrier in the tank. Thoroughly mix each product before adding the next product.

#### 9. Calibration of Application Equipment

Periodic calibrations of sprayers, dusters, and granule distributors are necessary to ensure accurate delivery rates of pesticides per acre. Calibrations are made by measuring the total gal/A of water applied in the case of sprayers, and the total lb/A of dust or granules in the case of dust and granule distributors. The application of too little spray or dust per acre results in inadequate distribution of toxicant over plant surfaces, usually poor control, and the need for additional applications. Application of too much spray or dust per acre is hazardous for the applicator, is frequently injurious to plants (phytotoxic), and could lead to excessive residues if applied close to harvest.

#### 10. Selection of Sprayer Nozzle Tips

The selection of proper sprayer tips for use with various pesticides is very important. Flat fan-spray tips are designed for preemergence and postemergence application of herbicides. These nozzles produce a tapered-edge spray pattern that overlaps for uniform coverage when properly mounted on a boom. Standard flat fan-spray tips are designed to operate at low pressures (30-60 psi) to produce small- to medium-sized droplets that do not have excessive drift. Some flat fan tips (SP) are designed to operate at even lower pressures (15-40 psi) and are generally used for preemergence herbicide applications. Flat fan nozzle tips are available in brass, plastic, ceramic, stainless steel, and hardened stainless steel. Brass nozzles are inexpensive and are satisfactory for spraying liquid pesticide formulations. Brass nozzles are least durable and hardened stainless steel nozzles are most durable and are recommended for wettable powder formulations which are more abrasive than liquid formulations. When using any wettable powder, it is essential to calibrate the sprayer frequently because, as a nozzle wears, the volume of spray material delivered through the nozzle increases.

Flood-type nozzle tips are used for various solutions (*e.g.*, complete fertilizer, liquid N) and sometimes for spraying herbicides onto the soil surface prior to incorporation. They are less suited for spraying postemergence herbicides or for applying fungicides or insecticides to plant foliage. Coverage is often less uniform and complete when flood-type nozzles are used, compared with the coverage obtained with other types of nozzles. Results with postemergence herbicides applied with flood-type nozzles may be satisfactory if certain steps are taken to improve target coverage. Space flood-type nozzles a maximum of 20" apart, rather than the standard 40". This will result in an overlapping spray pattern. Spray at the maximum pressure recommended for the nozzle. These techniques will improve target coverage with flood-type nozzles and result in satisfactory weed control in most cases.

Full and hollow-cone nozzles deliver circular spray patterns and are used for application of insecticides or fungicides to crops where thorough coverage of the leaf surfaces is extremely important and where spray drift will not cause a problem (see step 6). They are used when higher water volumes and spray pressures are recommended. With cone nozzles, the disk size and the number of holes in the whirl plate affect the output rate. Various combinations of disks and whirl plates can be used to achieve the desired spray coverage.

#### 11. Pesticides and pH

Unsatisfactory results of pesticide applications may be caused by poor application, a bad batch of chemical, pest resistance, and weather conditions. Another possible reason may be the incorrect pH of the mixing water. Check the pH of the water with a pH meter or ask your Extension agent to test a sample.

Some materials carry a label cautioning the user against mixing the pesticide with alkaline materials, because the pesticide (in particular organophosphate insecticides) undergoes a chemical reaction known as "alkaline hydrolysis" when mixed with alkaline water (*i.e.*, water with a pH greater than 7). The more alkaline the water, the faster the breakdown rate. In addition to lime sulfur, several other materials provide alkaline conditions, *e.g.*, caustic soda, caustic potash, soda ash, magnesia or dolomitic limestone, and liquid ammonia. **Water sources in agricultural areas can vary in pH from below 3 to greater than 10.** 

Many manufacturers provide information on the rate at which their products hydrolyze or break down in water solutions. This rate is expressed as "half-life," which is the time it takes for 50% hydrolysis or breakdown to occur. Examples of pesticides that are sensitive to hydrolysis in alkaline water solutions include Counter, Malathion, Dimethoate, Imidan, Lannate, Sevin, and Thimet.

Correction of the alkaline pH: Nutrient buffer sprays are one method; some brand names include: Buffer-X (Kalo Lab), LI-700 Buffer (Hopkins), Mix-Aid (Agway), Nutrient Buffer Sprays (Ortho), Sorba Spray (Leffingwell), Spray-Aide (Miller), and Unite (Hopkins). **Note**: Sprays containing fixed copper fungicides (*e.g.*, Bordeaux mixture, copper oxide, basic copper sulfate, copper hydroxide) should **not** be acidified.

## 1.2. Calibrating Field Sprayers

<u>Width of Boom</u> The width of boom must be expressed in feet. The boom coverage is equal to the number of nozzles multiplied by the space between two nozzles.

**Ground Speed** Careful control of ground speed is very important for accurate spray application. Select a gear and throttle setting to maintain constant speed. A speed of 2-3 miles per hour (mph) is desirable. From a "running start," mark off the beginning and end of a 30-second run. The distance traveled (in feet) in this 30-second period divided by 44 will equal the speed in mph. Measure ground speed under field conditions.

Table E-1. Ground Speed Conversion

| Tractor<br>speed<br>(mph) | Distance (feet)<br>traveled<br>per minute | Travel time<br>per 500 feet<br>(minutes and seconds) | Tractor<br>speed<br>(mph) | Distance (feet)<br>traveled<br>per minute | Travel time<br>per 500 feet<br>(minutes and seconds) |
|---------------------------|---|--|---------------------------|---|--|
| 1.0                       | 88  | 5 min. and 41 sec                                    | 4.5                       | 396                                       | 1 min and 16 sec                                     |
| 1.5                       | 132                                       | 3 min and 47 sec                                     | 5.0                       | 440                                       | 1 min and 8 sec                                      |
| 2.0                       | 176                                       | 2 min and 50 sec                                     | 6.0                       | 528                                       | 56 seconds   |
| 2.5                       | 220                                       | 2 min and 16 sec                                     | 7.0                       | 616                                       | 49 seconds   |
| 3.0                       | 264                                       | 1 min and 53 sec                                     | 8.0                       | 704                                       | 43 seconds   |
| 3.5                       | 308                                       | 1 min and 37 sec                                     | 9.0                       | 792                                       | 38 seconds   |
| 4.0                       | 352                                       | 1 min and 25 sec                                     | 10.0                      | 880                                       | 34 seconds   |

<u>Calculating Gallons per Minute</u> Run the sprayer at a certain pressure and catch the discharge from each nozzle for a known length of time. Collect all the discharge and measure the total volume. Divide this volume by the time in minutes to determine discharge in gallons per minute (GPM). Catching the discharge from each nozzle checks the performance of the individual nozzle. When it is not convenient to catch the discharge from each nozzle, a trough may be used to catch the total discharge. Formula For Calculating Sprayer Gallons Per Acre (GPA):

GPA= 5940 x GPM [per nozzle] / MPH x Width [nozzle spacing in inches]

## **Before Calibrating**

- 1. Thoroughly clean all nozzles, screens, etc., to ensure proper operation.
- 2. Check to be sure that all nozzles are the same, are made by one manufacturer, and have the same part number.
- **3.** Check the spray patterns of all nozzles for uniformity. Check the volume of delivery by placing similar containers under each nozzle. All containers should fill at the same rate. Replace nozzles that do not have uniform patterns or do not fill containers at the same rate.
- **4.** Select an operating speed. Note the tachometer reading or mark the throttle setting. When spraying, be sure to use the same speed as used for calibrating.
- 5. Select an operating pressure. Adjust pressure to desired psi while pump is operating at normal speed and water is actually flowing through the nozzles. This pressure should be the same during calibration and field spraying.

#### **Calibration (Jar Method)**

Either a special calibration jar or a homemade one can be used. If you buy one, carefully follow the manufacturer's instructions. Take accurate speed and pressure readings and jar measurements; check several times. Keep in mind that you are collecting less than a quart of liquid to measure an application rate of several gallons per acre for many acres. Any 1-quart or larger container, such as a jar or measuring cup, if calibrated in fluid ounces, can easily be used in the following manner:

**1.** Measure a course on the same type of surface (*e.g.*, sod, plowed) and same type of terrain (*e.g.*, hilly, level) as that to be sprayed, according to nozzle spacing as follows:

| 1 2                 |     |     |     |     | 1   | C   |     |
|---------------------|-----|-----|-----|-----|-----|-----|-----|
| Nozzle spacing (in) | 16  | 20  | 24  | 28  | 32  | 36  | 40  |
| Course length (ft)  | 255 | 204 | 170 | 146 | 127 | 113 | 102 |

- 2. Time the seconds it takes the sprayer to cover the measured distance at the desired speed. Average several runs.
- **3.** With the sprayer standing still, operate at selected pressure and pump speed. Catch the water from several nozzles for the number of seconds measured in step 2.
- **4.** Determine the average output per nozzle in fluid ounces. The ounces per nozzle equal the gallons per acre applied by one nozzle per spacing.

#### E.1. How to Improve Pest Management

#### **Calibration (Boom or Airblast Sprayer)**

- 1. Fill sprayer with water.
- 2. Spray a measured area (width of area covered x distance traveled) at constant speed and pressure selected from manufacturer's information.
- 3. Measure amount of water necessary to refill tank (gallons used).
- 4. Multiply gallons used by 43,560 square feet (sq ft) per acre (A) and divide by the number of square feet in area sprayed. This gives gallons per acre (gal/A).
- 5. Add correct amount of spray material to tank to give the recommended rate per acre.

#### **Example**

**Assume**: 10 gal of water used to spray an area 660 ft long and 20 ft wide,

Tank size-100 gal, Spray material-2 lb formulated product/A

Calculation: (Gal used x 43,560 sq ft/A) / (area sprayed)

= (10 gal x 43,560 sq ft/A) / (660 ft x 20 ft)

= (435,600 gal x sq ft)/A / 1,320 sq ft

= 33 gal/A (all other units cancel out)

Tank capacity 100 gal / 33 gal/A = 3.03 A/tank

## 1.3. Calibrating Granular Applicators

Sales of granular fertilizer, herbicides, and insecticides for application through granular application equipment have been on the increase. Much of the available equipment was not designed for precision application of granular materials; therefore, extra care must be taken to get the results desired. How well the material is applied is no accident. It will take a conscientious operator, effort, knowledge of equipment, and calibration.

The first step to good application is to be sure the equipment is prepared for operation. Be sure all controls are free and work properly. Check and lubricate moving parts as necessary, remove corrosion, and tighten loose nuts and bolts. Application rates of granular application equipment are affected by several factors: gate openings or settings, ground speed of the applicator, shape and size of granular material, and evenness of the soil surface.

## Calibration for Broadcast Applicators (Gravity-Drop or Spinner Applicators)

- 1. From the label, determine the application rate.
- 2. From the operators' manual, set dial or feed gate to apply desired rate.
- 3. On a level surface, fill hopper to a given level and mark this level.
- **4.** Measure test area-length of run will depend on size of equipment. It need not be one long run but can be multiple runs at shorter distances.
- 5. Apply material to measured area, operating at the speed applicator will travel during application.
- **6.** Weigh amount of material required to refill hopper to the marked level.
- **7.** Determine application rate:

Area covered (A) = number of runs x length of run (ft) x width of application (ft) / 43,560 sq ft/A

**Application rate** (lb/A) = amount applied (lb to refill hopper) / area covered (A)

**Note**. Width of application is width of the spreader for drop or gravity spreaders. For spinner applicators, it is the working width (distance between runs). Check operator's manual for recommendations, generally one-half to three-fourths of overall width spread.

#### Example:

Assume: Rate: 50 lb/A. Test run: 200 ft. Number of runs: 4. Application width: 12 ft. Lbs to refill hopper: 11.5 lb.

**Area covered**: (4 runs x 200 ft x 12 ft) / 43,560 sq ft/A = 9,600 runs x sq ft / 43,560 sq ft/A = 0.22 A

**Application rate**: 11.5 lb / 0.22 A = 52.27 lb/A

**8.** If application rate is not correct, adjust feed gate opening and recheck.

#### **Calibration for Band Applicators**

- 1. From the label, determine application rate.
- 2. From the operator's manual, determine applicator setting and adjust accordingly.
- **3.** Fill hopper half full.
- 4. Operate applicator until all units are feeding.
- **5.** Stop applicator; remove feed tubes at hopper.
- **6.** Attach paper or plastic bag over hopper openings.
- 7. Operate applicator over measured distance at the speed equipment will be operated.
- **8.** Weigh and record amount delivered from each hopper. (Be sure all hoppers and all tubes deliver the same amount.)
- 9. Calculate application rate: Area covered in bands (A) = Number of bands x length of run (ft) x band width (ft) / 43,560 sq ft
- 10. If not correct, readjust and recheck.

### **Calibration for Changing from Broadcast to Band Application**

[Band width (ft) / row spacing (ft)] x broadcast rate (lb/A) = Amount needed (lb/A)

## 1.4. Pesticide Drift and Misapplication

Serious problems can occur when an unintended pesticide drifts onto your plants or is directly applied due to misapplication or sprayer contamination. Misapplied herbicides, in particular, can result in significant injury to a vegetable crop for which the herbicide is not labeled. For all pesticides that are misapplied or that drift onto unintended crops, you must decide on whether the crop can be sold. To legally sell the produce, there has to be an established tolerance for the particular pesticide(s). Even though a pesticide is not sold for the particular crop, a tolerance may exist. A tolerance is an acceptable level of pesticide allowed based on EPA regulations. If the concentration of the pesticide in your vegetable is above the established tolerance or if there is no tolerance, you have a tainted crop that is illegal to sell. Pesticide residue levels can only be determined by laboratory analysis, contact you state department of agriculture or state extension specialists for an appropriate laboratory. To check for tolerances, go to: <a href="https://www.epa.gov/pesticide-tolerances">https://www.epa.gov/pesticide-tolerances</a>.

Tolerances are not the only factor that should be considered in deciding whether or not to sell or consume produce. The U.S. EPA tolerance levels are the best scientific information available, but if your customers have heard of the drift problem, even if residues are below tolerances, selling affected produce may damage your farm's reputation.

Samples for residue analysis must be collected correctly and in a timely manner for it to be useful in the decision-making process. If the harvested part is present, collect that tissue. If fruit are not present, collect samples of recently formed leaves and shoot tips; translocated pesticides will concentrate in those tissues. Ask that fruit samples be collected later to help you in deciding whether or not to sell or consume the fruit. Make sure that samples are collected from the crop plants showing injury and as close as possible to the site of pesticide application.

What will pesticide residue concentrations tell you? Sometimes they may not tell you much. The critical question is: "Are the pesticides absent from the parts you wish to harvest and eat, or are the pesticide concentrations within the tolerances set by the EPA?" But undetectable residues may be due to poor sampling procedure, so care must be taken to ensure the samples were taken from the correct part of the plant, in a timely fashion, and handled properly. Be conservative in how you interpret the residue information.

The scientific literature suggests that acute poisoning effects in humans caused by pesticide residues in vegetables due to drift are very unlikely. Questions about the possible chronic effects (including cancer) from multiple exposures from repeated incidents of pesticide drift along with many other routes of exposure remain the subject of research.

Herbicide drift or herbicides misapplied to a vegetable crop for which the herbicide is not labeled can result in significant visible injury. But misapplication of any pesticide has the same issues.

## 1.5. Soil Fumigation

In fields that are infested with soil borne plant pathogens, plant parasitic nematodes, or significant weed populations, soil fumigation can help reduce pest populations. Soil fumigants must be applied properly and a dissipation period between fumigant application and planting of the crop is necessary to prevent plant injury. Labels should be read carefully before deciding whether to use a soil fumigant.

Nearly all soil fumigants have been re-registered since 2009 resulting in substantial label changes (see also section D.3.3.1 Soil Fumigants). Labels now include mandatory stipulations on fumigant application including soil tillage, soil temperature, and soil moisture. Labels have specific requirements for plant-back periods that must be adhered to for crop safety. There are also new personal protective equipment mandates as well as site monitoring and management requirements. Consult your Extension professional for advice regarding your specific needs and assistance with label interpretation. More information on Nematode Control can be found in the following section.

One of the following multipurpose soil fumigants should be used to provide weed, disease, and/or nematode control. Rates are broadcast rates in product/acre:

- allyl isothiocyanate + chloropicrin (Dominus 67:33), 20 gal/A
- allyl isothiocyanate (Dominus), 10-40 gal/A
- chloropicrin, 25-34 gal/A
- dichloropropene + chloropicrin (Pic-Clor 60) (if available), 20-30 gal/A
- dichloropropene + chloropicrin (Pic-Clor 80), 17-34 gal/A
- dichloropropene + chloropicrin (Telone C-17), 11-17 gal/A
- dichloropropene + chloropicrin (Telone C-35), 13-20.5 gal/A
- metam-potassium (K-PAM HL), 30-60 gal/A
- metam-sodium (Vapam HL), 37.5-75 gal/A
- dichloropropene + chloropicrin (Inline), non-perforated plastic 13-30.8 gal/A, perforated 13-84 gal/A (drip-applied)

#### For nematode control only:

- dichloropropene (Telone II), 9-12 gal/A,
- dichloropropene (Telone EC), 9-18 gal/A (drip-applied)

To determine if it is safe to plant into fumigated soil, collect a soil sample from the treated field (do not go below the treated depth). Place the sample in a glass jar with a screw top lid. Firmly press numerous seeds of a small-seeded vegetable crop (*e.g.*, lettuce or radish) on top of the soil and tighten the lid securely. Repeat the process in another jar with non-fumigated soil to serve as a check. Observe the jars within 1-2 days. If seeds have germinated, it is safe to plant in the field. If seeds have not germinated in the fumigated sample and have germinated in the non-treated sample, then the field is not safe to plant. Rework the field and repeat the process in a few days.

## 1.6. Nematode Control

Some 100 species of plant-feeding nematodes can seriously damage various crops. Before starting any nematode management procedure, determine what nematodes are present in the soil to find out if action is warranted. If nematode damage is suspected, both soils and roots should be examined to determine if and to what extent nematodes may be involved. Follow the procedures below for proper collection and handling of samples to enable an accurate diagnosis at a Nematode Diagnostic Laboratory.

## Soil and Root Samples for Nematode Detection

#### 1. Collecting and Handling

Only a single, composite sample should be collected in each field. If the field is larger than 2 acres, divide the field into 2-acre blocks and collect a composite sample from each block. Label each bag accordingly. This will provide a more accurate assessment of the nematode population and enable more targeted management.

Collect soil and roots from the edges of the affected area(s) in the field. Take a mixture of roots and soil from at least 10 scattered sites, or preferably, under 10 scattered plants in the affected area. Do not take samples from areas where plants are dead. Dig up plants with a shovel and take a small handful of soil and roots from each or use a soil sampling tube (3/4-inch diameter). Combine the individual samples in a bucket to make a composite sample of at least one quart of soil. Mix the soil in the bucket, then place one pint of the mixed soil in a plastic freezer bag and seal it to prevent drying of the soil. Protect bagged samples from high temperatures and freezing which can kill the nematodes.

Take soil samples while the crop is still growing so that areas that are suspected of being affected by nematodes can be identified and sampled, because these areas may be missed in random sampling. In general, samples can be collected from June through November. However, to plan your cropping sequence, it is best to take these survey samples after harvest in the fall *before* any fall tillage and *before* cold weather arrives. This timing is recommended (and especially important for growers who need to monitor root knot nematode populations) because nematode populations are generally highest in the fall. The chance of detecting damaging levels of plant pathogenic nematodes is greatest at that time. The *worst* time to sample to detect root knot nematodes is in late spring just before planting.

Survey samples should be taken at a depth of 8-10 inches, and several inches from the base of the plants, between plants in the row. Do not take samples if the soil is wet. The moisture level should be less than field capacity and there should not be any free water in the plastic bag after adding the sample. Use a soil sampling tube and take 20 to 25 cores per sample in a random pattern in the field. Mix soil cores in a plastic bucket and immediately place a pint of soil in a plastic bag or a nematode soil sample kit purchased from a Nematode Diagnostic Laboratory.

#### 2. Submitting Samples to a Nematode Diagnostic Laboratory

Samples should be sent to the laboratory as soon as possible after collection. If there is any delay, refrigerate samples until shipment. Provide some insulation around the sample(s) during shipment, such as several layers of newspaper, a padded envelope or Styrofoam peanuts. Mark the samples: "For Nematode Analysis" and include the following information with each sample (check with the laboratory to see if any additional information is required):

- 1. Name and address of the grower and of the person submitting the sample
- 2. Date collected
- 3. Name of the present crop, the crop to be planted, and history of the affected area
- 4. Plant and field symptoms

Attach the paper with this information to the **outside** of the bag of soil. Forward the samples to your Extension agent, or directly to the diagnostic laboratory. There is usually a fee for nematode analyses.

#### **Nematode Management Strategies**

Plant-parasitic nematodes are difficult to control after they have become established. The best strategy is to use preventive measures, including nematicides, soil fumigants, and/or cultural practices.

#### 1. Chemical Management of Nematodes

#### **Fumigants**

Soil fumigation can effectively control plant-feeding nematodes. See section E 1.5. Soil Fumigation above for specific fumigants, rates, and application techniques.

#### Non-fumigant nematicides

Several non-fumigant nematicides are currently available for selected vegetable commodities. These nematicides are listed in the sections dealing with the vegetables on which they are labeled. Some non-fumigant nematicides are not labeled in all states within the mid-Atlantic region, so consult the label carefully before applying a chemical. These nematicides do not volatilize in the soil as do fumigants. Consequently, these chemicals are effective over a wider range of soil temperature and moisture than are fumigants.

Chemicals registered for use on selected vegetables include:

Contact nematicides: Counter (20CR), Mocap (10G and 6EC), Nimitz (4EC), Velum.

Both contact and systemic nematicide: Vydate L.

Consult the label before applying any of these chemicals.

#### E.1. How to Improve Pest Management

#### **Factors Affecting the Efficacy of Nematicides**

As with any pesticide, the two factors that determine efficacy are **concentration** and **exposure time**. If toxic nematicide concentrations do not come in contact with nematodes for a sufficient period of time, nematode control will be poor. Many factors can reduce the concentration of nematicide available in the soil and/or effectively shorten the time that nematodes are exposed. Good site preparation is extremely important. The soil should be thoroughly tilled several weeks before application to break up clods and encourage decomposition of plant residues. Nematicides can adsorb to organic matter and thus reduce the amount of compound free in the soil. Soil clods can interfere with nematicide distribution and reduce efficacy.

Fumigant nematicides such as Telone or Vapam volatilize and move through the soil as a gas. The movement of a fumigant through the soil is strongly affected by factors such as temperature, moisture, and soil texture. Fumigants tend to move upwards through the soil and will dissipate quickly unless the surface is sealed after treatment. Follow the label to ensure that you are applying the correct dose for your conditions.

Most non-fumigant nematicides such as Vydate are organophosphate or carbamate pesticides, which are potent cholinesterase inhibitors. Nimitz and Velum Prime are in different chemical classes than those mentioned above and kill nematodes via unknown modes of action. All of these compounds are extremely water-soluble, and their redistribution in the soil depends on water movement. Excessive rain or irrigation creates a risk of diluting the nematicide below the level needed to be effective. However, too little water may prevent the nematicide from being distributed effectively in the root zone. Nimitz has an additional concern of being phytotoxic to plants under cold stress; under those conditions, plants grow much slower than those not treated with Nimitz. During warmer periods of the growing season, Nimitz application results in little phytotoxicity to crops.

Organophosphate and carbamate nematicides act relatively slowly. Although high concentrations are lethal, the lower concentrations in soil generally kill by behavior modification. The affected nematodes typically are unable to move, find a host, feed, or find a mate. Eventually they die. If exposure to the nematicide is too short or at a too low concentration, however, these behavioral modifications can be reversed, and the treatment is not effective. Both Nimitz and Velum Prime kill nematodes within the recommended dose ranges.

### 2. Non-chemical Management of Nematodes

#### **Prevention of spread**

Plant-feeding nematodes move only short distances under their own power, *i.e.*, a few inches to a few feet. Nematodes are commonly spread by the movement of infested soil and/or infected plants by human activity. Sanitation and good cultural practices are the best preventive measures against nematodes. Obtain nematode-free transplants from reputable sources. Wash soil from machinery and tools before using them at another location. Nematodes may also be spread by wind, water, soil erosion, and animals.

#### **Crop rotation**

Rotation of crops is an effective and widely used cultural practice to reduce nematode populations in the soil. To be most effective, crops that are poor hosts or nonhosts of the target nematodes should be included in the rotation sequence.

#### Cover crops

Some plants commonly used as cover crops are naturally suppressive to certain nematode species, but no single crop is effective against all nematodes. The cover crop plant may be a nonhost and, therefore, the nematodes starve, their population being reduced as with fallow. Nematodes invade the roots of certain other cover crop plants, but they fail to reproduce. Yet, other "antagonistic" plant species exude chemicals from their roots that are toxic to nematodes, such as marigold and asparagus.

#### Green manures and soil amendments

In general, the incorporation of large amounts of organic matter into the soil reduces populations of plant-feeding nematodes. The decomposition products of some plants kill nematodes. These include butyric acid released during the decomposition of ryegrass and timothy, and isothiocyanates released during the decomposition of rapeseed and other plants in the genus Brassica. Maximum benefit of these "natural" nematicides is obtained when the plant material is incorporated into the soil as green manure. It is important to consult with a diagnostic lab or extension agent to make sure the treatment is appropriate for the nematode being controlled, as green manure treatments are

not equally effective against all plant- parasitic nematodes. For example, rapeseed is effective against dagger nematodes but not lesion nematodes. Also keep in mind that varieties of the same green manure crop can differ in the amount of toxic chemical components in their cell walls and therefore differ in the amount of toxic byproducts released during decomposition.

For dagger nematode control, two years of rapeseed green manure is desirable, but it may be possible to realize the same benefit by growing two crops of rapeseed within one year. The following timetable is suggested for producing two rotations of rapeseed within one year:

- Prepare seedbed and plant rapeseed by late April or early May (plant only recommended winter rapeseed varieties).
- Turn under green rapeseed by early September. Prepare seedbed and plant second crop by mid-September.
- The second crop should be turned under in late spring after soil temperatures reach 45°F or higher.
- Ideal conditions for incorporating the cover crop are similar to those required for obtaining the maximum benefit from fumigation (*i.e.*, the soil should be above 45°F and moist).
- Alternatively, planting dates may be reversed so that the first planting is in the fall followed by a second crop planted in the spring. This would end the rotation cycle in fall of the following year.

Some rapeseed varieties are more effective at suppressing nematode populations than others, and some varieties will not over-winter (*i.e.*, spring types) or they bloom too early in summer to be useful. The winter varieties 'Dwarf Essex' and 'Humus' work well for both spring and fall planting dates. If planted in the spring, these varieties grow vigorously to crowd out weeds and do not go to seed.

#### Tips:

- Rapeseed requires a firm, smooth seedbed that is free of weeds, heavy residue, and large clods.
- Seed may be drilled or broadcast. Seed at a depth of 3/8 inch and avoid planting too deep! If seed is broadcast, a cultipacker may be used to cover seed.
- A seeding rate of 7–8 lb/A works well.
- Rapeseed is sensitive to broadleaf herbicide carryover.
- Fall-planted rapeseed should have 8–10 true leaves and a 5-6-inch tap root with a 3/8-inch diameter root neck before the ground freezes.
- Sulfur is necessary for rapeseed to produce nematicidal compounds. Some soils may be deficient in sulfur. A soil test for sulfur may be beneficial.

Keep in mind that some biofumigant crops like rapeseed and sorghum-sudangrass are hosts for nematodes and it is not until incorporated into the soil as green manure that they will suppress nematode populations.

#### Plant nutrition and general care of the plant

The harmful effects of nematodes on plants can be reduced by providing plants with adequate nutrition, moisture, and protection from stress.

**Fallow.** Fallow is the practice of keeping land free of vegetation for weeks or months by frequent tilling or applying herbicides. In the absence of a host, nematodes gradually die out; however, eggs of some nematodes may survive for years in the soil. Because fallow may be destructive to soil and the land is out of production during that time, extended periods of fallow are not recommended.

**Integrated management practices.** Each of the practices mentioned above reduces the soil population of plant-feeding nematodes to varying degrees. Each practice has limitations and the degree of nematode control achieved depends on environmental factors, as well as the particular nematode and crop being considered.

Maximum benefit is realized when several of these practices are employed in an integrated crop management program. Because the host range of different nematode varies, the selection of cover crops, rotation crops, and green manures will be determined by the kinds of nematodes present. No single practice is a "cure-all" for all nematode problems.

Effective weed control requires a program that emphasizes prevention and combines crop rotation with mechanical and chemical control methods.

### 2.1. Postharvest Perennial Weed Control

Weed seed populations in the soil should be kept to a minimum by preventing weeds from producing seed in and around vegetable fields. Destroy all weeds immediately after a crop is harvested. Consider control measures after harvest, but before the first frost, for the following weeds:

- 1. To suppress or control bitter nightshade, Canada thistle, field bindweed, hemp dogbane, horsenettle, or pokeweed, use a tank mix of 1 qt dicamba plus 1 qt 2,4-D amine. Apply in late summer or early fall to healthy weed foliage for maximum effectiveness (Note. Delay seeding of winter cover crop 3 weeks for each pint per acre of dicamba used). See herbicide labels for optimum treatment time for each weed.
- 2. To suppress brambles, horseradish (volunteer), horsenettle, milkweed, poison ivy, or sow thistle, tank mix 1.5 lb acid equivalent glyphosate, using one of many labeled glyphosate products, plus 1 pt dicamba (see note above). Use 1 to 2 qt surfactant per 100 gal of spray mixture. Apply in late summer or early fall to healthy weed foliage for maximum effectiveness. See herbicide labels for optimum treatment time for each weed.
- 3. To control bermudagrass, johnsongrass or quackgrass, apply 0.75 to 1.1 lb acid equivalent glyphosate, using one of many labeled glyphosate products. Delay tillage for 7 to 10 days after application. Apply in late summer or early fall to healthy weed foliage for maximum effectiveness.
- 4. To control bermudagrass johnsongrass, or quackgrass in crop, apply the maximum labeled rate of Poast, Fusilade, or clethodim (Select, Select Max) early in the season. Repeat applications may be needed for the highest level of control.
- 5. To control yellow nutsedge foliage and suppress nutlet formation, spray with a labeled glyphosate product after flowers (seed heads) appear, but before foliage dies. Use 1.5 lb acid equivalent glyphosate. Expect only partial control of yellow nutsedge the first year after initiating the program. Plant a crop the following spring with registered herbicides recommended for yellow nutsedge control (see Table E-3). Effective yellow nutsedge control can be achieved by repeating the application for several consecutive years.

# 2.2. Herbicide Mode of Action: Reducing the Risk of Herbicide Resistance Development

Reducing the risk for developing herbicide-resistant weed populations requires incorporating a number of guidelines in managing your fields. These guidelines include:

- 1. Spray only when necessary
- 2. Use alternative methods of control whenever possible such as mechanical cultivation or using cover crops, delayed planting (row crops), mowing (forage crops), and using weed-free crop seeds
- 3. Rotate crops and their accompanying herbicides' mode of action (HRAC Group Number, see note below)
- 4. Limit the number of applications of herbicide(s) with the same mode of action in a growing season
- 5. Use mixtures or sequential herbicide treatments with different modes of action that will control the weeds of concern
- 6. Scout fields after herbicide application to detect weed escapes or shifts
- 7. Clean equipment before leaving fields infested with or suspected to have resistant weeds

#### **Note: Classification of Herbicides**

A classification of herbicides based on mode of action, was developed to better understand and plan for resistance management. Rotating herbicides with differing modes of action is important for minimizing the risk of developing herbicide-resistant weeds. The system was first developed by the Weed Science Society of America (WSSA) (See: E. James Retzinger and Carol Mallory-Smith. 1997. Classification of Herbicides by Site of Action for Weed Resistance Management Strategies. Weed Technology volume 11, pages 384 to 393).

## **Table E-2. Important Herbicide Groups for Commercial Vegetables**

In the table below, important herbicide groups for vegetable crops grown in the Mid-Atlantic region are listed with their modes of action. Note that more than one herbicide family may have the same mode of action.

| Trade<br>Name  | Active<br>Ingredient | HRAC<br>Group | Herbicide Class                                    | Mode of Action                             |
|----------------|----------------------|---------------|--|--|
| 2,4-D          | 2-4-D                | 4             | Plant growth regulators                            | IAA-like                                   |
| Accent Q       | nicosulfuron         | 2             | Amino acid biosynthesis                            | ALS (acetolactate synthase)                |
| Aim            | carfentrazone        | 14            | Cell membrane disrupters                           | PPO (oxidase)                              |
| Armezon        | topramezone          | 27            | Pigment inhibitors                                 | HPPD                                       |
|                |                      |               | 8  | (4-hydroxyphenyl-pyruvatedioxygenase)      |
| Assure II      | quizalofop           | 1             | Fatty acid (Lipid) biosynthesis inhibitors         | ACCase (acetyl coA carboxylase)            |
| Atrazine       | atrazine             | 5             | Photosynthesis inhibitors (mobile 1)               | Photosystem II                             |
| Basagran       | bentazon             | 6             | Photosynthesis inhibitors (non-mobile)             | Photosystem II                             |
| Cadet          | fluthiacet           | 14            | Cell membrane disrupters                           | PPO (protoporphyringogen oxidase)          |
| Callisto       | mesotrione           | 27            | Pigment inhibitors                                 | HPPD (4-hydroxyphenyl-pyruvatedioxygenase) |
| Caparol        | prometryn            | 5             | Photosynthesis inhibitors (mobile 1)               | Photosystem II                             |
| Chateau        | flumioxazin          | 14            | Cell membrane disrupters                           | PPO (protoporphyringogen oxidase)          |
| Clarity        | dicamba              | 4             | Plant growth regulators                            | IAA-like                                   |
| Command        | clomazone            | 13            | Pigment inhibitors                                 | Diterpenes (carotenoid biosynthesis)       |
| Curbit         | ethalfluralin        | 3             | Seedling growth inhibitors (Root)                  | Microtubule inhibitors                     |
| Dacthal        | DCPA                 | 3             | Seedling growth inhibitors (Root)                  | Microtubule inhibitors                     |
| Devrinol       | napropamide          | 15            | Seedling growth inhibitors (Shoot)                 | Mitosis inhibitor                          |
| Dimetric       | metribuzin           | 5             | Photosynthesis inhibitors (mobile 1)               | Photosystem II                             |
| Dual<br>Magnum | s-metolachlor        | 15            | Seedling growth inhibitors (Shoot)                 | Mitosis inhibitor                          |
| Eptam          | EPTC                 | 8             | Seedling growth inhibitors (Shoot)                 | Lipid synthesis inhibitors                 |
| Fusilade       | fluazifop            | 1             | Fatty acid (Lipid) biosynthesis inhibitors         | ALS (acetolactate synthase)                |
| Glory          | metribuzin           | 5             | Photosynthesis inhibitors (mobile 1)               | Photosystem II                             |
| Glyphosate     | glyphosate           | 9             | Amino acid biosynthesis                            | EPSPS-enzyme                               |
| Goal           | oxyfluorfen          | 14            | Cell membrane disrupters                           | PPO (protoporphyringogen oxidase)          |
| Goal Tender    | oxyfluorfen          | 14            | Cell membrane disrupters                           | PPO (protoporphyringogen oxidase)          |
| Gramoxone      | paraquat             | 22            | Cell membrane disrupters                           | Photosystem I                              |
| Harness        | acetochlor           | 15            | Seedling growth inhibitors (Shoot)                 | Mitosis inhibitor                          |
| Impact         | topramezone          | 27            | Pigment inhibitors                                 | HPPD (4-hydroxyphenyl-pyruvatedioxygenase) |
| Karmex         | diuron               | 7             | Photosynthesis inhibitors (mobile 2)               | Photosystem II                             |
| Kerb           | pronamide            | 3             | Seedling growth inhibitors (Shoot)                 | Mitosis inhibitor                          |
| Laudis         | tembotrione          | 27            | Pigment inhibitors                                 | HPPD (4-hydroxyphenyl-pyruvatedioxygenase) |
| Liberty        | glufosinate          | 10            | Phosphorylated amino acid (N metabolism disrupter) | Glutamine synthetase                       |
| Linex          | linuron              | 7             | Photosynthesis inhibitors (mobile 2)               | Photosystem II                             |
| Lorox          | linuron              | 7             | Photosynthesis inhibitors (mobile 2)               | Photosystem II                             |
| Maestro        | bromoxynil           | 6             | Photosynthesis inhibitors (non-mobile)             | Photosystem II                             |
| Matrix         | rimsulfuron          | 2             | Amino acid biosynthesis                            | ALS (acetolactate synthase)                |
| Metribuzin     | metribuzin           | 5             | Photosynthesis inhibitors (mobile 1)               | Photosystem II                             |
| Outlook        | dimethenamid         | 15            | Seedling growth inhibitors (Shoot)                 | Mitosis inhibitor                          |
| Permit         | halosulfuron         | 2             | Amino acid biosynthesis                            | ALS (acetolactate synthase)                |
| Poast          | sethoxydim           | 1             | Fatty acid (Lipid) biosynthesis inhibitors         | ALS (acetolactate synthase)                |
| Prefar         | bensulide            | 8             | Seedling growth inhibitors (Shoot)                 | Lipid synthesis inhibitors                 |
| Prowl          | pendimethalin        | 3             | Seedling growth inhibitors (Root)                  | Microtubule inhibitors                     |
| Prowl H2O      | pendimethalin        | 3             | Seedling growth inhibitors (Root)                  | Microtubule inhibitors                     |

Table E-2. Important Herbicide Groups for Commercial Vegetables - continued next page

Table E-2. Important Herbicide Groups for Commercial Vegetables - continued

| Trade            | Active        | HRAC  | Herbicide Class                                    | Mode of Action                             |
|------------------|---------------|-------|--|--|
| Name             | Ingredient    | Group |  |  |
| Pursuit          | imazethapyr   | 2     | Amino acid biosynthesis                            | ALS (acetolactate synthase)                |
| Raptor           | imazamox      | 2     | Amino acid biosynthesis                            | ALS (acetolactate synthase)                |
| Reflex           | fomesafen     | 14    | Cell membrane disrupters                           | PPO (protoporphyringogen oxidase)          |
| Reglone          | diquat        | 22    | Cell membrane disrupters                           | Photosystem I                              |
| Rely             | glufosinate   | 10    | Phosphorylated amino acid (N metabolism disrupter) | Glutamine synthetase                       |
| Ro-Neet          | cycloate      | 8     | Seedling growth inhibitors (Shoot)                 | Lipid synthesis inhibitors                 |
| Roundup          | glyphosate    | 9     | Amino acid biosynthesis                            | EPSPS-enzyme                               |
| Sandea           | halosulfuron  | 2     | Amino acid biosynthesis                            | ALS (acetolactate synthase)                |
| Select           | clethodim     | 1     | Fatty acid (Lipid) biosynthesis inhibitors         | ALS (acetolactate synthase)                |
| Sharpen          | saflufenacil  | 14    | Cell membrane disrupters                           | PPO (protoporphyringogen oxidase)          |
| Shieldex         | tolpyralate   | 27    | Pigment inhibitors                                 | HPPD (4-hydroxyphenyl-pyruvatedioxygenase) |
| Sinbar           | terbacil      | 5     | Photosynthesis inhibitors (mobile 1)               | Photosystem II                             |
| Solicam          | norflurazon   | 12    | Pigment inhibitors                                 | PDS (carotenoid biosynthesis)              |
| Spin-Aid         | phenmedipham  | 5     | Photosynthesis inhibitors (mobile 1)               | Photosystem II                             |
| Sonalan          | ethalfluralin | 3     | Seedling growth inhibitors (Root)                  | Microtubule inhibitors                     |
| Spur             | clopyralid    | 4     | Plant growth regulators                            | IAA-like                                   |
| Starane<br>Ultra | fluroxypyr    | 4     | Plant growth regulators                            | IAA-like                                   |
| Stinger          | clopyralid    | 4     | Plant growth regulators                            | IAA-like                                   |
| Surpass          | acetochlor    | 15    | Seedling growth inhibitors (Shoot)                 | Mitosis inhibitor                          |
| Targa            | quizalofop    | 1     | Fatty acid (Lipid) biosynthesis inhibitors         | ALS (acetolactate synthase)                |
| Thistrol         | MCPB          | 4     | Plant growth regulators                            | IAA-like                                   |
| Treflan          | trifluralin   | 3     | Seedling growth inhibitors (Root)                  | Microtubule inhibitors                     |
| TriCor           | metribuzin    | 5     | Photosynthesis inhibitors (mobile 1)               | Photosystem II                             |
| Valor            | flumioxazin   | 14    | Cell membrane disrupters                           | PPO (protoporphyringogen oxidase)          |
| Weedar 64        | 2-4-D         | 4     | Plant growth regulators                            | IAA-like                                   |
| Zeus             | sulfentrazone | 14    | Cell membrane disrupters                           | PPO (protoporphyringogen oxidase)          |
| Zidua            | pyroxasulfone | 15    | Seedling shoot inhibitor                           | Mitosis inhibitor                          |

## 2.3. Herbicide Effectiveness on Common Weeds in Vegetables

#### **Notes:**

- 1. Herbicide performance depends on herbicide selection, herbicide rate, weed pressure, weather, soil type, and other factors.
- 2. The ratings in Table E-3 indicate **ONLY relative effectiveness** in tests conducted by the University of Delaware, University of Maryland, University of Pennsylvania, Rutgers, The State University of New Jersey, and Virginia Polytechnic Institute and State University. **Actual performance may be better or worse than indicated in this table.**
- 3. The Herbicide Resistance Action Committee (HRAC) group number indicates the chemical structure and mode of action of the herbicide.
- 4. For field management guidelines aimed at reducing the risk for developing herbicide-resistant weed populations see section E 2.2. Herbicide Mode of Action: Reducing the Risk of Herbicide Resistance Development.

Table E-3. Herbicide Effectiveness on Common Weeds in Vegetables

Abbreviations: G=good, F=fair, P=poor, N=no control, -=insufficient data.

| Herbicide           | HRAC Mode of<br>Action Number | Barnyardgrass | Crabgrass,<br>Large | Fall Panicum | Foxtail sp. | Goosegrass | Johnsongrass<br>(Seedlings) | Yellow Nutsedge  | Carpetweed | Cocklebur,<br>Common | Galinsoga, Hairy | Jimsonweed | Lambsquarters,<br>Common | Morningglory<br>sp. | Shepherdspurse | Pigweed sp. | Purslane,<br>Common | Ragweed,<br>Common | Smartweed,<br>Pennsylvania | Nightshade,<br>Eastern Black | Velvetleaf     |
|---------------------|-------------------------------|---------------|---------------------|--------------|-------------|------------|-----------------------------|------------------|------------|----------------------|------------------|------------|--------------------------|---------------------|----------------|-------------|---------------------|--------------------|----------------------------|------------------------------|----------------|
| SOIL-APPLIED        | HERBI                         | CIDES         | S (PRE              | -PLAN        | T INC       | CORPO      | RATE                        | ED OR            | PREE       | MERG                 | ENCE             | )          |                          |                     |                |             |                     |                    |                            |                              |                |
| Acetochlor products | 15                            | G             | F/G                 | G            | G           | G          | G                           | F                | F          | N                    | -                | N          | P/F                      | N                   | -              | F/G         | -                   | P                  | P                          | G                            | P              |
| Atrazine            | 5                             | F             | P/F                 | P            | F           | -          | P                           | P/F              | G          | F/G                  | G                | G          | G                        | G                   | G              | G           | G                   | G                  | G                          | G                            | F              |
| Callisto            | 27                            | N             | F                   | N            | P           | N          | N                           | P                | -          | P/F                  | G                | F          | G                        | F                   | G              | F/G         | -                   | P                  | -                          | P                            | -              |
| Caparol             | 5                             | F             | P/F                 | P            | F           | P/F        | 1                           | N                | G          | P                    | G                | P/F        | G                        | P                   | F              | F/G         | G                   | F                  | F                          | F                            | P              |
| Chateau             | 14                            | P             | P                   | P            | P           | P          | P                           | P                | G          | F                    | G                | -          | G                        | F                   | G              | G           | G                   | F                  | G                          | G                            | -              |
| Command             | 13                            | G             | G                   | G            | G           | G          | G                           | N                | N          | N/F                  | F                | G          | G                        | P                   | F              | N/P         | G                   | P/F                | G                          | 1                            | G              |
| Curbit / Sonalan    | 3                             | F             | G                   | G            | -           | G          | -                           | N                | G          | N                    | N                | N          | P/F                      | P                   | 1              | F           | F/G                 | N                  | P                          | P                            | P              |
| Dacthal             | 3                             | F/G           | G                   | F/G          | G           | F/G        | 1                           | N                | P          | N                    | N                | P          | G                        | N                   | P              | F/G         | G                   | N                  | N                          | N                            | N              |
| Devrinol            | 15                            | G             | G                   | G            | G           | G          | G                           | N/P              | G          | N                    | F/P              | N          | F/G                      | N                   | 1              | F/G         | G                   | P/F                | P                          | N                            | N              |
| Dual Magnum         | 15                            | G             | G                   | G            | G           | G          | G                           | F/G <sup>1</sup> | F          | N                    | G                | N          | P                        | N                   | 1              | G           | F/G                 | N                  | P                          | G                            | P              |
| Eptam               | 8                             | G             | G                   | G            | G           | G          | G                           | G                | G          | P                    | N                | P          | F                        | F                   | 1              | G           | G                   | P                  | P                          | F/G                          | F/G            |
| Goal/GoalTender     | 14                            | P             | P                   | P            | P           | P          | P                           | $P^2$            | $G^2$      | -                    | $G^2$            | -          | F                        | 1                   | G              | G           | G                   | F                  | $G^2$                      | $G^2$                        | F <sup>2</sup> |
| Karmex              | 7                             | G             | F/G                 | G            | G           | F/G        | N                           | N                | G          | -                    | G                | G          | G                        | G                   | G              | G           | G                   | G                  | G                          | G                            | G              |
| Kerb                | 3                             | G             | G                   | G            | G           | G          | -                           | N                | G          | N                    | P                | N          | G                        | 1                   | 1              | G           | G                   | P                  | -                          | ı                            | P              |
| Lorox/Linex         | 7                             | F             | P/F                 | P            | F           | P/F        | -                           | N                | G          | P                    | G                | P/F        | G                        | P                   | F              | G           | G                   | F                  | G                          | G                            | P              |

Table E-3. Herbicide Effectiveness on Common Weeds in Vegetables - continued next page

Table E-3. Herbicide Effectiveness on Common Weeds in Vegetables - continued

| Table E-3. Herbiciae  |                               | icss on       | Commo            | 11 11 664    | s in veg    | ciubics    | - contin                    | шси             |            |                      |                  |            |                          |                  |                |             | Ę                |                    |                            |                              |            |
|-----------------------|-------------------------------|---------------|------------------|--------------|-------------|------------|-----------------------------|-----------------|------------|----------------------|------------------|------------|--------------------------|------------------|----------------|-------------|------------------|--------------------|----------------------------|------------------------------|------------|
| Herbicide             | HRAC Mode of<br>Action Number | Barnyardgrass | Crabgrass, Large | Fall Panicum | Foxtail sp. | Goosegrass | Johnsongrass<br>(Seedlings) | Yellow Nutsedge | Carpetweed | Cocklebur,<br>Common | Galinsoga, Hairy | Jimsonweed | Lambsquarters,<br>Common | Morningglory sp. | Shepherdspurse | Pigweed sp. | Purslane, Common | Ragweed,<br>Common | Smartweed,<br>Pennsylvania | Nightshade,<br>Eastern Black | Velvetleaf |
| SOIL-APPLIED          | HERBI                         | CIDES         | S (PRE           | -PLAN        | T INC       | ORPO       | RATE                        | D OR            | PREE       | MERG                 | ENCE             | ) – con    | tinued                   |                  |                |             |                  |                    |                            |                              |            |
| Matrix/Solida         | 2                             | G             | F                | F            | G           | 1          | 1                           | F               | -          | -                    | F                | -          | F                        | P/F              | -              | G           | G                | F                  | F                          | P/F                          | P          |
| Metribuzin            | 5                             | F             | F                | F            | F           | F          | 1                           | N               | G          | F                    | G                | F/G        | G                        | F/P              | 1              | F/G         | F                | G                  | G                          | P                            | G          |
| Micro-Tech            | 15                            | G             | F/G              | G            | G           | G          | G                           | F               | G          | N                    | G                | P          | P/F                      | N                | G              | G           | G                | N                  | P                          | G                            | P          |
| Outlook               | 15                            | G             | G                | G            | G           | G          | P                           | P/F             | ı          | N                    | G                | N          | P                        | N                | 1              | F/G         | G                | N                  | P                          | F                            | N          |
| Prefar                | 8                             | G             | G                | G            | G           | F/G        | G                           | N               | N          | N                    | N                | N          | F/G                      | N                | P/F            | F           | F                | N                  | N                          | N                            | N          |
| Prowl/Prowl H2O       | 3                             | G             | G                | G            | G           | -          | G                           | N               | G          | N                    | N                | N          | F/G                      | P                | N              | F/G         | F/G              | N                  | F                          | P                            | G          |
| Pursuit               | 2                             | P/F           | P/F              | P/F          | P/F         | -          | N                           | G               | F          | -                    | F                | G          | F                        | F                | G              | G           | P                | G                  | F                          | G                            | G          |
| Reflex <sup>3</sup>   | 14                            | P             | P                | P            | P           | P          | P                           | N               | G          | N                    | G                | F/G        | P                        | P                | G              | E           | Е                | G                  | P                          | G                            | P          |
| Ro-Neet               | 8                             | G             | G                | G            | G           | G          | -                           | N/P             | G          | N                    | N                | N          | F                        | -                | G              | G           | G                | N                  | -                          | -                            | F          |
| Sandea                | 2                             | N             | N                | N            | N           | N          | N                           | F               | P          | G                    | G                | G          | F                        | F                | -              | G           | F                | G                  | F                          | N                            | G          |
| Sinbar                | 5                             | F             | F                | -            | F           | F          | -                           | P               | G          | -                    | G                | G          | G                        | G                | G              | P           | G                | G                  | G                          | G                            | G          |
| Solicam               | 12                            | G             | G                | G            | G           | -          | F                           | F               | -          | -                    | -                | F          | F                        | P                | -              | G           | G                | G                  | -                          | -                            | F          |
| Spartan Charge        | 14+14                         | P             | P                | P            | P           | P          | P                           | P               | -          | -                    | -                | -          | P                        | P                | -              | F/G         | -                | N                  | P                          | -                            | -          |
| Strategy <sup>4</sup> | 3+13                          | G             | G                | G            | G           | G          | G                           | N               | G          | N/F                  | F                | G          | G                        | P                | F              | F           | G                | F                  | G                          | P                            | G          |
| Treflan               | 3                             | G             | G                | G            | G           | G          | G                           | N               | G          | N                    | N                | N          | F/G                      | P/F              | N              | F           | G                | N                  | P/F                        | P                            | N          |
| Zeus                  | 14                            | P             | P/F              | P            | P           | P/F        | P                           | P/F             | G          | P                    | -                | G          | F/G                      | F/G              | F/G            | -           | G                | G                  | P/F                        | F                            | F/G        |
| Zidua                 | 15                            | G             | G                | G            | G           | G          | P                           | P               | -          | N                    | P                | P          | F                        | N                | -              | G           | G                | P                  | P                          | F/G                          | P          |
| POSTEMERGE            | NCE                           |               |                  |              |             |            |                             |                 |            |                      |                  |            |                          |                  |                |             |                  |                    |                            |                              |            |
| 2,4-D                 | 4                             | N             | N                | N            | N           | N          | N                           | P               | G          | F/G                  | P                | F          | F/G                      | G                | G              | G           | G                | G                  | F                          | G                            | G          |
| Accent Q              | 2                             | G             | P/F              | G            | G           | P          | G                           | P               | -          | P                    | -                | F          | P                        | F                | G              | G           | P/F              | P                  | F/G                        | N                            | P          |
| Aim/Cadet             | 14                            | N             | N                | N            | N           | N          | N                           | N               | G          | P                    | -                | P          | G                        | F                | -              | G           | -                | F                  | -                          | G                            | G          |
| Assure II /Targa      | 1                             | G             | G                | G            | G           | G          | G                           | N               | N          | N                    | N                | N          | N                        | N                | N              | N           | N                | N                  | N                          | N                            | N          |
| Atrazine              | 5                             | F             | F                | F            | F           | F          | -                           | G               | -          | F                    | G                | G          | G                        | G                | G              | G           | G                | G                  | G                          | G                            | F/G        |
| Basagran              | 6                             | N             | N                | N            | N           | N          | N                           | F               | N          | G                    | F                | G          | F                        | P                | -              | F           | F/G              | G                  | G                          | P                            | G          |
| Callisto              | 27                            | N             | F                | P            | P           | P          | P                           | F               | -          | F/G                  | G                | G          | G                        | F                | F/G            | G           | -                | P                  | -                          | F/G                          | G          |
| Caparol               | 5                             | F             | P/F              | P            | F           | P/F        | -                           | N               | G          | P                    | G                | P/F        | G                        | P                | F              | F/G         | G                | F                  | G                          | G                            | P          |

Table E-3. Herbicide Effectiveness on Common Weeds in Vegetables - continued next page

| able E-3. Herbicide    | Ejjecuvei                     | iess on       | Commo               | n weeu       | s in veg    | eiuvies    | - conur                     |                 |            | 1                    |                  |            |                          |                     |                |             |                     |                    |                            |                              |            |
|------------------------|-------------------------------|---------------|---------------------|--------------|-------------|------------|-----------------------------|-----------------|------------|----------------------|------------------|------------|--------------------------|---------------------|----------------|-------------|---------------------|--------------------|----------------------------|------------------------------|------------|
| Herbicide              | HRAC Mode of<br>Action Number | Barnyardgrass | Crabgrass,<br>Large | Fall Panicum | Foxtail sp. | Goosegrass | Johnsongrass<br>(Seedlings) | Yellow Nutsedge | Carpetweed | Cocklebur,<br>Common | Galinsoga, Hairy | Jimsonweed | Lambsquarters,<br>Common | Morningglory<br>sp. | Shepherdspurse | Pigweed sp. | Purslane,<br>Common | Ragweed,<br>Common | Smartweed,<br>Pennsylvania | Nightshade,<br>Eastern Black | Velvetleaf |
| POSTEMERGE             | NCE – c                       | ontinu        | ed                  |              |             |            |                             |                 |            |                      |                  |            |                          |                     |                |             |                     |                    |                            |                              |            |
| Clarity/dicamba        | 4                             | N             | N                   | N            | N           | N          | N                           | P               | G          | G                    | G                | G          | G                        | G                   | G              | G           | G                   | G                  | G                          | G                            | G          |
| Fusilade DX            | 1                             | G             | F/G                 | G            | G           | G          | G                           | N               | N          | N                    | N                | N          | N                        | N                   | N              | N           | N                   | N                  | N                          | N                            | N          |
| glyphosate products    | 9                             | G             | G                   | G            | G           | G          | G                           | F               | G          | G                    | G                | G          | G                        | F                   | G              | G           | G                   | F                  | G                          | G                            | G          |
| Goal Tender            | 14                            | P             | P                   | P            | P           | P          | P                           | P               | G          | P                    | G                | F          | G                        | F                   | G              | G           | G                   | F                  | G                          | G                            | F          |
| Gramoxone <sup>5</sup> | 22                            | F/G           | F/G                 | F/G          | G           | F/G        | -                           | G               | G          | G                    | G                | G          | F/G                      | F/G                 | 1              | G           | F/G                 | G                  | P                          | 1                            | -          |
| Impact/Armezon         | 27                            | G             | G                   | F/G          | G           | F          | F                           | -               | -          | F/G                  | -                | G          | G                        | F                   | -              | G           | -                   | G                  | G                          | G                            | G          |
| Laudis                 | 27                            | G             | F/G                 | P            | G           | F          | G                           | -               | -          | F/G                  | -                | G          | G                        | F                   | -              | G           | -                   | F                  | -                          | 1                            | -          |
| Liberty                | 10                            | F/G           | F                   | F/G          | F/G         | P          | F/G                         | P               | G          | G/E                  | G/E              | G/E        | F/G                      | G/E                 | G/E            | G           | F                   | G/E                | F                          | G                            | G          |
| Lorox                  | 7                             | P             | P                   | P            | P           | P          | P                           | P               | G          | P/F                  | F/G              | P/F        | G                        | -                   | G              | G           | G                   | G                  | G                          | P/F                          | G          |
| Maestro/Buctril        | 6                             | P             | P                   | P            | P           | P          | P                           | P               | G          | G                    | G                | G          | G                        | G                   | G              | G           | F                   | F                  | G                          | G                            | F          |
| Matrix/Solida          | 2                             | G             | P/F                 | F/G          | G           | P          | -                           | F               | -          | F/G                  | -                | F          | F                        | F                   | G              | G           | F/G                 | P                  | P/F                        | P                            | F          |
| Metribuzin             | 5                             | P             | P                   | P            | P           | P          | -                           | P               | G          | -                    | G                | G          | G                        | P                   | G              | G           | G                   | G                  | F                          | P                            | P/F        |
| Poast                  | 1                             | G             | G                   | G            | G           | G          | G                           | N               | N          | N                    | N                | N          | N                        | N                   | N              | N           | N                   | N                  | N                          | N                            | N          |
| Pursuit                | 2                             | F/G           | F/G                 | F/G          | F/G         | P          | F/G                         | -               | G          | F                    | G                | F          | G                        | F                   | P/F            | G           | G                   | P/F                | -                          | -                            | G          |
| Raptor                 | 2                             | P             | P                   | P            | P           | P          | P                           | P               | -          | F/G                  | G                | -          | F                        | F                   | G              | G           | P/F                 | P/F                | G                          | G                            | G          |
| Reflex <sup>3</sup>    | 14                            | P             | P                   | P            | P           | P          | P                           | P               | G          | F                    | G                | G          | P                        | F/G                 | G              | G           | -                   | F                  | P                          | F                            | P          |
| Sandea                 | 2                             | N             | N                   | N            | N           | N          | N                           | G               | P          | G                    | G                | G          | N                        | F                   | -              | G           | P                   | G                  | F                          | N                            | G          |
| Select                 | 1                             | G             | G                   | G            | G           | P          | G                           | N               | N          | N                    | N                | N          | N                        | N                   | N              | N           | N                   | N                  | N                          | N                            | N          |
| Shieldex               | 27                            | P/F           | F/G                 | N            | F/G         | P/F        | P                           | P               | -          | F/G                  | 1                | G          | G                        | F                   | 1              | G           | -                   | F                  | P/F                        | P                            | G          |
| Sinate                 | 10+27                         | G             | G                   | F/G          | G           | F          | F                           | P               | G          | G/E                  | G/E              | G/E        | G                        | G/E                 | G/E            | G           | F                   | G/E                | G                          | G                            | G          |
| Sinbar                 | 5                             | F             | F                   | -            | F           | F          | -                           | P               | G          | G                    | G                | G          | G                        | G                   | G              | P           | G                   | G                  | G                          | G                            | G          |
| Spin-Aid               | 5                             | P             | P                   | P            | P           | P          | P                           | P               | -          | P                    | G                | G          | F                        | G                   | G              | P/F         | G                   | F/G                | -                          | -                            | N          |
| Starane Ultra          | 4                             | N             | N                   | N            | N           | N          | N                           | N               | N          | G                    | -                | -          | F/G                      | -                   | F              | G           | G                   | -                  | F                          | G                            | G          |
| Stinger/Spur           | 4                             | N             | N                   | N            | N           | N          | N                           | N               | N          | G                    | G                | P          | P                        | N                   | N              | N           | N                   | G                  | P                          | P                            | P          |

<sup>&</sup>lt;sup>1</sup>Control improved with a pre-plant incorporated treatment, <sup>2</sup>Control of this species based on preemergence application; control from pre-plant incorporated treatment slightly reduced. <sup>3</sup> Reflex ratings based on 1.25 pt/A. Lower rates will result in reduced levels of weed control. <sup>4</sup> Strategy is a repackaged mixture of Command and Curbit. <sup>5</sup> Gramoxone: nonselective herbicide that needs to be applied with shielded application equipment to prevent spray from contacting the crop.

## 2.4. Crop Rotation Planting Restrictions

## Table E-4. Crop Rotation Planting Restrictions: Months After Herbicide Application Until Planting New Crop

This table summarizes the crop rotation planting restrictions after certain herbicide applications have been made. **For example**, if Devrinol was applied to tomatoes, planting sweet corn must be delayed for 12 months after the Devrinol application. **Consult the label** for a different time interval if two or more herbicides were applied in the same season. The label may also mention additional restrictions due to rainfall, soil, pH, geographical region, variety, or application rate. **This table is not a substitute for the label!** Abbreviations: AH=after harvest, B=bioassay of soil recommended before planting, NI=no information, NR=no restrictions, NS=next season, NY=next year, SY=second year following application.

| Trade Name                      | Alfalfa | Barley, Winter         | Bean, Lima | Bean, Snap     | Cabbage         | Corn, Field            | Corn, Sweet            | Cucumber        | Muskmelon       | Onion           | Peas | Pepper   | Potato, White   | Pumpkin         | Rye, Winter            | Sorghum, Grain         | Soybean          | Squash          | Tobacco         | Tomato          | Watermelon      | Wheat, Winter         |
|---------------------------------|---------|------------------------|------------|----------------|-----------------|------------------------|------------------------|-----------------|-----------------|-----------------|------|----------|-----------------|-----------------|------------------------|------------------------|------------------|-----------------|-----------------|-----------------|-----------------|-----------------------|
| 2,4-D <sup>1</sup>              | 3       | 1                      | 3          | 3              | 3               | 0.25<br>-1             | 1                      | 3               | 3               | 3               | 3    | 3        | 1               | 3               | 1                      | 1                      | $0.25 \\ -1^{1}$ | 3               | 3               | 3               | 3               | 1                     |
| Accent/Accent Q                 | 10¹     | 4                      | 10–<br>18¹ | 10             | $10^{2}$        | NR                     | 10                     | $10^{2}$        | $10^{2}$        | 10 <sup>2</sup> | 10   | $10^{2}$ | $10^{1}$        | 10 <sup>2</sup> | 4                      | 10-<br>18 <sup>1</sup> | 0.5              | $10^{2}$        | $10^{2}$        | $10^{2}$        | $10^{2}$        | 4                     |
| Acuron                          | 18      | 4                      | 18         | 18             | 18              | NR                     | NR                     | 18              | 18              | 18              | 18   | 18       | 10              | 18              | 4                      | 10                     | 10               | 18              | 18              | 18              | 18              | 4                     |
| Acuron Flexi <sup>23</sup>      | 10      | 4                      | 18         | 18             | 18              | NR                     | NR                     | 18              | 18              | 18              | 18   | 18       | 10              | 18              | 4                      | 10                     | 10               | 18              | 18              | 18              | 18              | 4                     |
| Acuron GT                       | 10      | 4.5                    | 18         | 18             | 18              | NR                     | NR                     | 18              | 18              | 18              | 18   | 18       | 10              | 18              | 4.5                    | 10                     | 10               | 18              | 18              | 18              | 18              | 4.5                   |
| Afforia (2.5 oz)                | 424     | 3                      | $4^{24}$   | 3              | 424             | $0.5^{24}$             | 3                      | 4 <sup>24</sup> | 4 <sup>24</sup> | 4 <sup>24</sup> | 3    | $4^{24}$ | 4 <sup>24</sup> | 4 <sup>25</sup> | 3                      | 1                      | NR<br>24         | 4 <sup>24</sup> | 1.5             | 4 <sup>24</sup> | 4 <sup>24</sup> | 124                   |
| Aim                             | NR      | NR                     | NR         | NR             | NR              | NR                     | NR                     | NR              | NR              | NR              | NR   | NR       | NR              | NR              | NR                     | NR                     | NR               | NR              | NR              | NR              | NR              | NR                    |
| Antares Complete                | 12      | 4.5                    | 18B        | 18B            | 18B             | 4-<br>10 <sup>1</sup>  | 18B                    | 18B             | 18B             | 18B             | 18B  | 18B      | 12              | 18B             | 18B                    | 12-<br>18 <sup>1</sup> | NR               | 18B             | 18              | 49              | 18B             | 4.5                   |
| Anthem Flex<br>(5.46 oz)        | 10      | 11 <sup>25</sup>       | 11         | 11             | 18              | NR                     | NR                     | 18              | 18              | 18              | 11   | 18       | NR              | 18              | 11 <sup>25</sup>       | 10 <sup>25</sup>       | NR               | 18              | 18              | 9               | 18              | 4 <sup>25</sup>       |
| Anthem Maxx<br>(4.87 oz)        | 10      | 11 <sup>25</sup>       | 11         | 11             | 18              | NR                     | NR                     | 18              | 18              | 18              | 11   | 18       | 1               | 18              | 11 <sup>25</sup>       | 10 <sup>25</sup>       | NR               | 18              | 18              | 9               | 18              | 4 <sup>25</sup>       |
| Armezon/Impact (0.75 oz)        | 9       | 3                      | 9          | 9              | 18              | NR                     | NR                     | 18              | 18              | 18              | 9    | 18       | 9               | 18              | 3                      | 9                      | 9                | 18              | 18              | 18              | 18              | 3                     |
| Armezon PRO<br>(16–20 fl oz/A)  | 9       | 4                      | 93         | 9 <sup>3</sup> | 18              | NR                     | NR                     | 18              | 18              | 18              | 93   | 18       | 9               | 18              | 4                      | 9                      | 9                | 18              | 18              | 18              | 18              | 4                     |
| Assure II                       | 4       | 4                      | 4          | NR             | 4               | 4                      | 4                      | 4               | 4               | 4               | NR   | 4        | 4               | 4               | 4                      | 4                      | NR               | 4               | 4               | 4               | 4               | 4                     |
| Atrazine                        | SY      | NY                     | SY         | SY             | SY              | NR                     | NR                     | SY              | SY              | SY              | SY   | SY       | SY              | SY              | NY                     | NR                     | NY               | SY              | SY              | SY              | SY              | NY                    |
| Authority Edge                  | 12      | 11-<br>18 <sup>1</sup> | 9          | 9              | 18 <sup>9</sup> | 4                      | 12                     | 18              | 18              | 18              | 9    | 18       | 4               | 18              | 11-<br>18 <sup>1</sup> | 10-<br>18 <sup>1</sup> | NR <sup>1</sup>  | 18              | 18              | 18              | 18              | 4-<br>10 <sup>1</sup> |
| Authority Elite/<br>BroadAxe XC | 12      | 4.5                    | 12B        | 12B            | 29              | 10                     | 18                     | 12B             | 12B             | 12              | 12B  | 12B      | 4               | 12B             | 4.5                    | 10                     | NR               | 12B             | 10              | 4               | 12B             | 4.5                   |
| Authority First/<br>Sonic       | 12      | 12                     | 12         | 12             | 30B             | 10-<br>18 <sup>1</sup> | 10-<br>18 <sup>1</sup> | 30B             | 30B             | 30B             | 9    | 30B      | 18              | 30B             | 12                     | 12                     | NR               | 30B             | 30 <sup>1</sup> | 30B             | 30B             | 4                     |

| Trade Name                                | Alfalfa                | Barley, Winter  | Bean, Lima | Bean, Snap | Cabbage | Corn, Field | Corn, Sweet | Cucumber | Muskmelon | Onion           | Peas            | Pepper  | Potato, White   | Pumpkin | Rye, Winter     | Sorghum, Grain  | Soybean         | Squash  | Товассо         | Tomato                   | Watermelon | Wheat, Winter |
|---|------------------------|-----------------|------------|------------|---------|-------------|-------------|----------|-----------|-----------------|-----------------|---------|-----------------|---------|-----------------|-----------------|-----------------|---------|-----------------|--------------------------|------------|---------------|
| Authority MTZ                             | 12                     | 4               | 18         | 18         | 18      | 10          | 18          | 18       | 18        | 18              | 18              | 18      | 12              | 18      | 4               | 12              | NR              | 18      | 12              | NR <sup>9</sup>          | 18         | 4             |
| Authority Supreme                         | 12                     | 11 <sup>1</sup> | 9          | 9          | 189     | 4           | 10          | 18       | 18        | 18              | 9               | 18      | 4               | 18      | 11 <sup>1</sup> | 10¹             | NR <sup>1</sup> | 18      | 18              | 18                       | 18         | 41            |
| Authority XL                              | 12-<br>18 <sup>1</sup> | 4               | 36         | 36         | 18      | 10–<br>18¹  | 18          | 18       | 36        | 36              | 36              | 36      | 36              | 18      | 4               | 10–<br>18¹      | NR              | 36      | 10–<br>18¹      | 12-<br>18 <sup>1,9</sup> | 18         | 4             |
| Autumn Super <sup>1</sup>                 | 18B                    | 9               | 18B        | 18B        | 18B     | 1           | 9           | 18       | 18B       | 18B             | 18B             | 18B     | 18B             | 18B     | 18B             | 18B             | 2               | 18B     | 18B             | 18B                      | 18B        | 3             |
| Axial Bold, Axial Star,<br>Axial XL       | 3                      | NR              | 3          | 3          | 1       | 3           | 3           | 3        | 3         | 1               | 3               | 3       | 1               | 3       | 3               | 3               | 3               | 3       | 3               | 3                        | 3          | NR            |
| Axiom                                     | 12                     | 12              | 12B        | 12B        | 12B     | NR          | 12B         | 12B      | 12B       | 18              | 12B             | 12B     | 1               | 12B     | 12              | 12              | NR              | 12B     | 12B             | 12B                      | 12B        | 0.23<br>-4    |
| Balance Flexx <sup>1</sup>                | 10 <sup>1</sup>        | 6               | 18         | 18         | 18      | NR          | 6           | 18       | 18        | 18              | 18              | 18      | 6               | 18      | 4               | 6               | 6               | 18      | 12              | 18                       | 18         | 4             |
| Basagran                                  | NR                     | NR              | NR         | NR         | NR      | NR          | NR          | NR       | NR        | NR              | NR              | NR      | NR              | NR      | NR              | NR              | NR              | NR      | NR              | NR                       | NR         | NR            |
| Basis                                     | 10 <sup>6</sup>        | 3               | 18         | 10         | 18      | NR          | 10          | 10       | 18        | 18              | 10              | 18      | NR              | 18      | 3               | 10 <sup>6</sup> | $10^{6}$        | 18      | 18              | 1                        | 18         | 3             |
| Basis Blend <sup>6.</sup>                 | $10^{6}$               | 3               | 18         | 10         | 18      | NR          | 10          | 10       | 18        | 18              | 10              | 18      | 1               | 18      | 3               | $10^{6}$        | $10^{6}$        | 18      | 1.5             | 1                        | 18         | 3             |
| Beyond                                    | 3                      | 9               | NR         | NR         | 9       | 8.58        | 8.5         | 9        | 9         | 9               | NR              | 9       | 9               | 9       | 4               | 9               | NR              | 9       | 9               | 9                        | 9          | 38            |
| Bicep products                            | SY                     | NY              | SY         | SY         | SY      | NR          | NY          | SY       | SY        | SY              | SY              | SY      | SY              | SY      | NY              | $NR^1$          | NY              | SY      | SY              | SY                       | SY         | NY            |
| Boundary                                  | 4.5                    | 4.5             | 12         | 12         | 12      | 4           | 4           | 12       | 12        | 18              | 8               | 12      | NR              | 12      | 12              | 12              | NR              | 12      | 12              | 12                       | 12         | 4.5           |
| Buctril/Maestro                           | 1                      | 1               | 1          | 1          | 1       | 1           | 1           | 1        | 1         | 1               | 1               | 1       | 1               | 1       | 1               | 1               | 1               | 1       | 1               | 1                        | 1          | 1             |
| Cadet                                     | AH                     | AH              | AH         | AH         | AH      | NR          | NR          | AH       | AH        | AH              | AH              | AH      | AH              | AH      | AH              | AH              | NR              | AH      | AH              | AH                       | AH         | AH            |
| Callisto                                  | 10                     | 4               | 18         | $10^{1}$   | 18      | NR          | NR          | 18       | 18        | 18              | $10^{1}$        | 18      | 10              | 18      | 4               | NR              | 10              | 18      | 10              | 18                       | 18         | 4             |
| Callisto Xtra                             | 10                     | 4               | 18         | 10¹        | 18      | NR          | NR          | 18       | 18        | 18              | 10 <sup>1</sup> | 18      | 10              | 18      | 4               | NR              | 10              | 18      | 10              | 18                       | 18         | 4             |
| Canopy <sup>1</sup>                       | 10                     | 4               | 30         | 12         | 18      | 10          | 18          | 18       | 30        | 30              | 12              | 30      | 30              | 18      | 4               | 12              | NR              | 30      | 10 <sup>9</sup> | 10 <sup>9</sup>          | 18         | 4             |
| Canopy Blend                              | 10                     | 4               | 30         | 18         | 18      | $10^{26}$   | 18          | 18       | 30        | 30              | 12              | 30      | 30              | 18      | 30              | 18              | NR              | 30      | 189             | 109                      | 18         | 4             |
| Canopy EX                                 | 10                     | 4               | 30         | 12         | 18      | $10^{1}$    | 18          | 18       | 30        | 18 <sup>1</sup> | 12              | 30      | 18 <sup>1</sup> | 18      | 4               | 10¹             | 0.25            | 30      | 10 <sup>9</sup> | 10 <sup>9</sup>          | 18         | 4             |
| Caparol                                   | 12                     | 12              | 12         | 12         | 5       | 5           | 5           | 12       | 12        | 8               | 5               | 12      | 12              | 12      | 12              | 12              | 12              | 12      | 12              | 12                       | 12         | 12            |
| Capreno <sup>1</sup>                      | 10-<br>18              | 10              | 18         | 18         | 18      | NR          | 10          | 18       | 18        | 18              | 18              | 18      | 18              | 18      | 18              | 10              | 10              | 18      | 12              | 18                       | 18         | 4             |
| Chaparral                                 | SYB                    | NY              | SYB        | SYB        | SYB     | NY          | SYB         | SYB      | SYB       | SYB             | SYB             | SYB     | SYB             | SYB     | NY              | NY              | SYB             | SYB     | SYB             | SYB                      | SYB        | NY            |
| Chateau (up to 3 oz) <sup>11</sup>        | 511                    | 4               | 12B        | 4          | 12B     | 0.5-<br>1   | 4           | 12B      | 12B       | 12B             | 4               | 12B     | 511             | 12B     | 4               | 11              | NR              | 12B     | 2               | 12B                      | 12B        | 2             |
| Cimarron Max/<br>metsulfuron <sup>1</sup> | 121                    | 10              | NY<br>B    | NY<br>B    | NY<br>B | NY<br>B     | NY<br>B     | NY<br>B  | NY<br>B   | NY<br>B         | NY<br>B         | NY<br>B | NY<br>B         | NY<br>B | NY<br>B         | NY<br>B         | NY<br>B         | NY<br>B | NY<br>B         | NY<br>B                  | NY<br>B    | 1             |

| Trade Name             | Alfalfa                  | Barley, Winter           | Bean, Lima | Bean, Snap | Cabbage                  | Corn, Field                    | Corn, Sweet              | Cucumber  | Muskmelon | Onion                    | Peas | Pepper                   | Potato, White | Pumpkin         | Rye, Winter              | Sorghum, Grain           | Soybean                  | Squash          | Tobacco         | Tomato                   | Watermelon | Wheat, Winter            |
|------------------------|--------------------------|--------------------------|------------|------------|--------------------------|--------------------------------|--------------------------|-----------|-----------|--------------------------|------|--------------------------|---------------|-----------------|--------------------------|--------------------------|--------------------------|-----------------|-----------------|--------------------------|------------|--------------------------|
| Cimarron Plus          | 4                        | 10                       | В          | В          | В                        | 121                            | В                        | В         | В         | В                        | В    | В                        | В             | В               | NY<br>B                  | В                        | 12¹                      | В               | В               | В                        | В          | 1                        |
| Clarity                | 4                        | 0.5-<br>1.5 <sup>5</sup> | 4          | 4          | 4                        | NR                             | 4                        | 4         | 4         | 4                        | 4    | 4                        | 4             | 4               | 0.5-<br>1.5 <sup>5</sup> | NR                       | 0.5-<br>1 <sup>5</sup>   | 4               | 4               | 4                        | 4          | 0.5-<br>1.5 <sup>5</sup> |
| Classic <sup>1</sup>   | 12                       | 3                        | 30         | 9          | 18                       | 9                              | 18                       | 18        | 30        | 30                       | 9    | 30                       | 30            | 18              | 3                        | 9                        | NR                       | 30              | 10 <sup>9</sup> | 10 <sup>9</sup>          | 18         | 3                        |
| Cobra                  | NR                       | NR                       | NR         | NR         | NR                       | NR                             | NR                       | NR        | NR        | NR                       | NR   | NR                       | NR            | NR              | NR                       | NR                       | NR                       | NR              | NR              | NR                       | NR         | NR                       |
| Command/Up-stage       | 12                       | 12                       | 12         | 9          | 9                        | 9                              | 9                        | 9         | 9         | 12                       | NR¹  | NR                       | 9             | NR <sup>1</sup> | 12                       | 9                        | NR                       | NR <sup>1</sup> | NR              | 99                       | 9          | 12                       |
| Corvus                 | 17                       | 9                        | 17B        | 17         | 17B                      | NR                             | 9                        | 17B       | 17B       | 17B                      | 17B  | 17B                      | 17            | 17B             | 4                        | 17B <sup>1</sup>         | 9                        | 17B             | 12 <sup>1</sup> | 17B                      | 17B        | 4                        |
| Crossbow <sup>30</sup> | NI                       | NI                       | NI         | NI         | NI                       | NI                             | NI                       | NI        | NI        | NI                       | NI   | NI                       | NI            | NI              | NI                       | NI                       | NI                       | NI              | NI              | NI                       | NI         | NI                       |
| Curbit                 | AH                       | AH                       | AH         | AH         | AH                       | AH                             | AH                       | NR        | NR        | AH                       | AH   | AH                       | AH            | NR              | AH                       | AH                       | NR                       | NR              | AH              | AH                       | NR         | AH                       |
| Curtail                | 10.5<br>-18 <sup>1</sup> | 1                        | 10.5<br>B  | 10.5<br>B  | 10.5<br>-18 <sup>1</sup> | 1                              | 10.5<br>-18 <sup>1</sup> | 10.5<br>B | 10.5<br>B | 10.5<br>-18 <sup>1</sup> | 18   | 10.5<br>B                | 18            | 10.5<br>B       | 10.5<br>B                | 10.5<br>-18 <sup>1</sup> | 10.5<br>-18 <sup>1</sup> | 10.5<br>B       | 10.5<br>B       | 10.5<br>B                | 10.5<br>B  | 1                        |
| Dacthal                | 8                        | 8                        | 8          | 8          | AH                       | 8                              | 8                        | 8         | AH        | AH                       | 8    | AH                       | AH            | 8               | 8                        | 8                        | 8                        | 8               | 8               | AH                       | NR         | 8                        |
| Degree Xtra            | SY                       | SY                       | SY         | SY         | SY                       | NR                             | NR                       | SY        | SY        | SY                       | SY   | SY                       | SY            | SY              | SY                       | $NR^1$                   | NY                       | SY              | NY              | SY                       | SY         | AH                       |
| Devrinol               | 12                       | 6                        | 12         | 12         | NR                       | 12                             | 12                       | 12        | 12        | 12                       | 12   | NR                       | 12            | 12              | 6                        | 12                       | 12                       | 12              | NR              | NR                       | 12         | 6                        |
| DiFlexx                | 4                        | 2                        | 4          | 4          | 4                        | NR                             | 4                        | 4         | 4         | 4                        | 4    | 4                        | 4             | 4               | 4                        | 2                        | 21                       | 4               | 4               | 4                        | 4          | 2                        |
| DiFlexx Duo            | 10                       | 4                        | 18B        | 10         | 18B                      | NR                             | 4                        | 18        | 18        | 8/18<br>27               | 10   | 18B                      | 10            | 18              | 4                        | 10                       | 8                        | 18              | 12              | 10                       | 18         | 4                        |
| Distinct <sup>1</sup>  | 1                        | 1                        | 4          | 4          | 4                        | 0.25                           | 4                        | 4         | 4         | 4                        | 4    | 4                        | 4             | 4               | 1                        | 1                        | 1                        | 4               | 4               | 4                        | 4          | 1                        |
| Dual products          | 4                        | 4.5                      | NR         | NR         | 21                       | NR                             | NR                       | 12        | 12        | 21                       | NR   | 2                        | NR            | 21              | 4.5                      | $NR^1$                   | NR                       | 12              | NY              | 21                       | 12         | 4.5                      |
| DuraCor                | 24B                      | 12                       | 24B        | 24B        | 24B                      | 12                             | 12                       | 24B       | 24B       | 24B                      | 24B  | 24B                      | 24B           | 24B             | 12                       | 24B                      | 24B                      | 24B             | 24B             | 24B                      | 24B        | 12                       |
| Elevore                | 9                        | 0.5                      | 15B        | 15B        | 15B                      | 0.1-<br>0.5 <sup>1</sup>       | 15B                      | 15B       | 15B       | 15B                      | 9    | 15B                      | 24B           | 15B             | 0.5                      | 0.5                      | 0.5                      | 15B             | 15B             | 15B                      | 15B        | 0.5                      |
| Enlist Duo             | NI                       | NS                       | NS         | NS         | NS                       | 0.23<br>-<br>0.5 <sup>32</sup> | 0.2-<br>0.5              | NS        | NS        | NS                       | NS   | NS                       | NS            | NS              | NS                       | NS                       | 1 <sup>32</sup>          | NS              | NS              | NS                       | NS         | NI                       |
| Envive                 | 10                       | 4                        | 30         | 12         | 18                       | 10                             | 18                       | 18        | 30        | 30                       | 12   | 30                       | 30            | 18              | 4                        | 12                       | NR                       | 30              | 10 <sup>9</sup> | 12 <sup>9</sup>          | 18         | 4                        |
| Eptam                  | NR                       | AH                       | AH         | NR         | AH                       | AH                             | AH                       | AH        | AH        | AH                       | AH   | AH                       | NR            | AH              | AH                       | AH                       | AH                       | AH              | AH              | AH                       | AH         | AH                       |
| Evik                   | 11                       | 3                        | 11         | 11         | 11                       | 11                             | 11                       | 11        | 11        | 11                       | 11   | 11                       | 10            | 11              | 3                        | 11                       | 11                       | 11              | 11              | 11                       | 11         | 3                        |
| Expert                 | SY                       | NY                       | SY         | SY         | SY                       | NR                             | NY                       | SY        | SY        | SY                       | SY   | SY                       | SY            | SY              | NY                       | $NR^1$                   | NY                       | SY              | SY              | SY                       | SY         | NY                       |
| Extreme                | 4                        | 4                        | NR         | 2          | 18                       | 8.58                           | 18                       | 18        | 18        | 40B                      | NR   | 18 <sup>9</sup> /<br>40B | 26            | 40B             | 4                        | 18                       | NR                       | 40B             | 9.5             | 18 <sup>9</sup> /<br>40B | 18         | 3                        |

| Trade Name                            | Alfalfa | Barley, Winter         | Bean, Lima | Bean, Snap       | Cabbage   | Corn, Field | Corn, Sweet      | Cucumber  | Muskmelon | Onion     | Peas             | Pepper            | Potato, White | Pumpkin   | Rye, Winter            | Sorghum, Grain        | Soybean | Squash    | Tobacco          | Tomato                  | Watermelon | Wheat, Winter |
|---------------------------------------|---------|------------------------|------------|------------------|-----------|-------------|------------------|-----------|-----------|-----------|------------------|-------------------|---------------|-----------|------------------------|-----------------------|---------|-----------|------------------|-------------------------|------------|---------------|
| Facet L                               | 24B     | 10                     | 10         | 10               | 10        | 10          | 10               | 10        | 10        | 10        | 24B              | 24B               | 24B           | 10        | 10                     | NR                    | 10      | 10        | 24B              | 24B                     | 10         | NR            |
| Fierce/Fierce EZ                      | 10      | 11-<br>12 <sup>1</sup> | 11         | 11               | 18        | 0.25<br>-11 | 18               | 18        | 18        | 18        | 11               | 18                | 4             | 18        | 11-<br>12 <sup>1</sup> | 18                    | NR      | 18        | 12               | 18                      | 18         | 1-21          |
| Fierce XLT <sup>1</sup>               | 18      | 18                     | 18-<br>30  | 18–<br>30        | 18–<br>30 | 10–<br>18   | 18–<br>30        | 18–<br>30 | 18–<br>30 | 18–<br>30 | 18–<br>30        | 18–<br>30         | 18–<br>30     | 18-<br>30 | 18                     | 18                    | NR      | 18–<br>30 | 18 <sup>9</sup>  | 18 <sup>9</sup>         | 18–<br>30  | 4             |
| Finesse Cereal<br>and Fallow (0.4 oz) | В       | 10-<br>16 <sup>1</sup> | В          | В                | В         | 18          | В                | В         | В         | В         | В                | В                 | 10            | В         | 0-41                   | 4–<br>18 <sup>1</sup> | 1814    | В         | В                | В                       | В          | 0-41          |
| FirstRate                             | 9       | 12                     | 9          | 9                | 18        | 9           | 18               | 18        | 18        | 18        | 9                | 18                | 18            | 18        | 18                     | 9                     | NR      | 18        | 18 <sup>15</sup> | 18                      | 18         | 4             |
| Flexstar/Flexstar GT                  | 18      | 4                      | 4          | NR               | 18        | 10          | 10               | 12        | 12        | 18        | 4                | 10 <sup>9</sup> / | NR            | 10        | 4                      | 18                    | NR      | 12        | 18               | 10 <sup>9</sup> /<br>12 | 10         | 4             |
| FulTime/Keystone                      | 15      | 15                     | SY         | SY               | SY        | NR          | NR               | SY        | SY        | SY        | 15               | SY                | 15            | SY        | 15                     | NY                    | NY      | SY        | 15               | SY                      | SY         | 15            |
| Fusilade/Fusion                       | 2       | 2                      | 2          | 1                | 2         | 2           | 2                | 2         | 2         | NR        | 1                | 1                 | 2             | 1         | 2                      | 2                     | NR      | 2         | 2                | 2                       | 2          | 2             |
| Glyphosate products                   | NR      | NR                     | NR         | NR               | NR        | NR          | NR               | NR        | NR        | NR        | NR               | NR                | NR            | NR        | NR                     | NR                    | NR      | NR        | 1                | NR                      | NR         | NR            |
| Goal/GoalTender                       | 2       | 10                     | 1–2        | 2                | 1         | 10          | 10               | 2         | 2-31      | 41        | 2                | 19                | 2             | 2         | 10                     | 10                    | 0.25    | 3         | 2                | 19                      | 1-21       | 10            |
| Gramoxone/<br>paraquat                | NR      | NR                     | NR         | NR               | NR        | NR          | NR               | NR        | NR        | NR        | NR               | NR                | NR            | NR        | NR                     | NR                    | NR      | NR        | NR               | NR                      | NR         | NR            |
| GrazonNext HL                         | 24B     | 12                     | 24B        | 24B              | 24B       | 12          | 12               | 24B       | 24B       | 24B       | 24B              | 24B               | 24B           | 24B       | 12                     | 24B                   | 24B     | 24B       | 24B              | 24B                     | 24B        | 12            |
| Grazon P+D                            | В       | 2                      | В          | В                | В         | В           | В                | В         | В         | В         | В                | В                 | В             | В         | 2                      | 8                     | В       | В         | В                | В                       | В          | 2             |
| Halex GT                              | 10      | 4.5                    | 18         | $10^{1}$         | 18        | NR          | NR               | 18        | 18        | 18        | 10¹              | 18                | 10            | 18        | 4.5                    | $NR^1$                | 10      | 18        | 10               | 18                      | 18         | 4.5           |
| Harmony Extra SG                      | 1.5     | NR                     | 1.5        | 1.5              | 1.5       | 0.5         | 1.5              | 1.5       | 1.5       | 1.5       | 1.5              | 1.5               | 1.5           | 1.5       | 1.5                    | 0.5                   | 0.25    | 1.5       | 1.5              | 1.5                     | 1.5        | NR            |
| Harmony SG                            | 1.5     | NR                     | 1.5        | 1.5              | 1.5       | NR          | 1.5              | 1.5       | 1.5       | 1.5       | 1.5              | 1.5               | 1.5           | 1.5       | 1.5                    | NR                    | NR      | 1.5       | 1.5              | 1.5                     | 1.5        | NR            |
| Harness                               | 9       | NS                     | SY         | NS               | SY        | NR          | NR               | SY        | SY        | SY        | NS               | SY                | NS            | SY        | NS                     | $NR^1$                | NS      | SY        | NS               | SY                      | SY         | 4             |
| Harness Max                           | 10      | NY                     | 18         | 18               | 18        | NR          | 18               | 18        | 18        | 18        | 18               | 18                | 18            | 18        | NY                     | $NR^1$                | 10      | 18        | 18               | 18                      | 18         | 4             |
| Harness Xtra                          | SY      | SY                     | SY         | SY               | SY        | NR          | NR               | SY        | SY        | SY        | SY               | SY                | SY            | SY        | SY                     | NS                    | NS      | SY        | SY               | SY                      | SY         | SY            |
| Hornet WDG                            | 10.5    | 4                      | 10.5       | 18 <sup>16</sup> | 26B       | NR          | 18 <sup>16</sup> | 26B       | 26B       | 26B       | 18 <sup>16</sup> | 26B               | 18            | 26B       | 4                      | 12                    | 10.5    | 26B       | 18               | 26B                     | 26B        | 4             |
| Huskie                                | 41      | 0.25                   | 1          | 9                | 1         | 4           | 1                | 1         | 1         | 91        | 9                | 1                 | 9             | 1         | 1                      | 0.25                  | 4       | 1         | 1                | 1                       | 1          | 0.25          |
| Impact Core                           | 9       | 9                      | 18         | 18               | 18        | NR          | NR               | 18        | 18        | 18        | 18               | 18                | 10            | 18        | 9                      | 9                     | 10      | 18        | 18               | 18                      | 18         | 4             |
| Instigate                             | 18      | 4                      | 18         | $10^{1}$         | 18        | NR          | 10               | 18        | 18        | 18        | 10¹              | 18                | 10            | 18        | 4                      | 10                    | 10      | 18        | 10               | 18                      | 18         | 4             |
| Karmex                                | 24      | 24                     | 24         | 24               | 24        | NY          | 24               | 24        | 24        | 24        | 24               | 24                | 24            | 24        | 24                     | NY                    | 24      | 24        | 24               | 24                      | 24         | 24            |
| Kerb <sup>1</sup>                     | NR      | 12                     | 3          | 3–4              | 3–6       | 12          | 12               | 3–6       | 3–6       | 3–6       | 3–4              | 3–6               | 3             | 3–6       | 12                     | 12                    | 3–4     | 3–6       | 12               | 3–6                     | 3–6        | 12            |

| Trade Name                  | Alfalfa | Barley, Winter | Bean, Lima | Bean, Snap | Cabbage | Corn, Field     | Corn, Sweet | Cucumber | Muskmelon | Onion | Peas                  | Pepper          | Potato, White   | Pumpkin | Rye, Winter | Sorghum, Grain  | Soybean         | Squash | Tobacco | Tomato          | Watermelon | Wheat, Winter |
|-----------------------------|---------|----------------|------------|------------|---------|-----------------|-------------|----------|-----------|-------|-----------------------|-----------------|-----------------|---------|-------------|-----------------|-----------------|--------|---------|-----------------|------------|---------------|
| Keystone NXT                | SY      | 15             | SY         | 18         | 18      | NR              | NR          | 18       | 18        | 18    | SY                    | 18              | SY              | 18      | 15          | NY              | NY              | 18     | SY      | 18              | 18         | 15            |
| Laudis                      | 10      | 4              | 18         | 10         | 18      | NR              | NR          | 18       | 18        | 81    | 10                    | 18              | 10              | 18      | 4           | 10              | 8               | 18     | 12      | 10              | 18         | 4             |
| LeadOff (1.5 oz)            | 10      | 3              | 18         | 10         | 18      | NR              | 10          | 10       | 18        | 18    | 10                    | 18              | 1               | 18      | 3           | 10              | 11              | 18     | 1.5     | 1               | 18         | 3             |
| Lexar/Lexar EZ              | 18      | NY             | 18         | 18         | 18      | NR              | NR          | 18       | 18        | 18    | 18                    | 18              | 18              | 18      | NY          | $NR^1$          | NY              | 18     | 18      | 18              | 18         | NY            |
| Liberty                     | 6       | 2.3            | 6          | 6          | 2.3     | NR              | NR          | 6        | 6         | 2.3   | 6                     | 6               | 2.3             | 6       | 2.3         | 6               | NR              | 6      | 6       | 6               | 18         | 2.3           |
| Lightning                   | 9.5     | 9.5            | 9.5        | 9.5        | 40B     | 8.58            | 18          | 40B      | 40B       | 40B   | 9.5                   | 40B             | 26              | 40B     | 4           | 18              | 9               | 40B    | 9.5     | 40B             | 40B        | 4             |
| Lorox/Linex                 | 4       | 12             | 4          | 4          | 4       | NR <sup>1</sup> | 4           | 4        | 4         | 4     | 4                     | 4               | NR <sup>1</sup> | 4       | 4           | NR <sup>1</sup> | NR <sup>1</sup> | 4      | 4       | 4               | 4          | 4             |
| Lumax/Lumax EZ              | 18      | 4.5            | 18         | 18         | 18      | NR              | NR          | 18       | 18        | 18    | 18                    | 18              | 18              | 18      | 4.5         | $NR^1$          | NY              | 18     | 18      | 18              | 18         | 4.5           |
| Marvel                      | 18      | 4              | 18         | NR         | 18      | 10              | 18          | 18       | 18        | 18    | 10                    | 49              | NR              | 18      | 4           | 18              | NR              | 18     | 18      | 49              | 18         | 4             |
| Matrix                      | 4       | 12             | 10         | 10         | 12      | NR              | 10          | 10       | 18        | 10    | 8                     | 12              | NR              | 12      | 12          | 18              | 4               | 18     | 18      | NR              | 12         | 4             |
| Metribuzin products         | 4       | 41             | 18         | 18         | 18      | 4               | 4           | 18       | 18        | 18    | 8                     | 18              | 12              | 18      | 18          | 18              | 4               | 18     | 18      | 4               | 18         | 41            |
| Milestone                   | 24B     | 12             | 24B        | 24B        | 24B     | 12              | 24B         | 24B      | 24B       | 24B   | 24B                   | 24B             | 24B             | 24B     | 12          | 24B             | 24B             | 24B    | 24B     | 24B             | 24B        | 12            |
| Optill <sup>1</sup>         | 4       | 9.5            | 4          | 4          | 40B     | 8.58            | 18          | 18       | 40B       | 40B   | 4                     | 18              | 26              | 40B     | 4–<br>18    | 18              | 0-1             | 40B    | 9.5     | 18              | 40B        | 48            |
| Osprey                      | 10      | 1              | 10         | 10         | 10      | 3               | 10          | 10       | 10        | 10    | 3                     | 10              | 10              | 10      | 10          | 3               | 3               | 10     | 10      | 10              | 10         | 0.25          |
| Outlook <sup>1</sup>        | 4–6     | 4              | 6–9        | 6–9        | 6–9     | NR              | NR          | 6–9      | 6–9       | 6–9   | 4                     | 6–9             | 6–9             | 6–9     | 4           | NR<br>10        | NR              | 6–9    | 6–9     | 6–9             | 6–9        | 4             |
| Outrider                    | 3B      | 3B             | 3B         | 3B         | 3B      | 3B              | 3B          | 3B       | 3B        | 3B    | 3B                    | 3B              | 3B              | 3B      | 3B          | 3B              | 3B              | 3B     | 3B      | 3B              | 3B         | NR            |
| Overdrive                   | 1       | 1              | 1          | 1          | 1       | 1               | 1           | 1        | 1         | 1     | 1                     | 1               | 1               | 1       | 1           | 1               | 1               | 1      | 1       | 1               | 1          | 1             |
| PastureGard HL              | NI      | 4              | NI         | NI         | NI      | NI              | NI          | NI       | NI        | NI    | NI                    | NI              | NI              | NI      | NI          | NI              | NI              | NI     | NI      | NI              | NI         | 4             |
| Peak (0.25 oz) <sup>1</sup> | 22      | NR             | 22         | 10         | 22      | 18              | 10          | 22       | 22        | 22    | 10                    | 22              | 22              | 22      | NR          | 1               | 10              | 22     | 10      | 22              | 22         | NR            |
| Permit                      | 9       | 2              | NI         | 2          | 15      | 18              | 3           | 2        | 9         | 18    | 9                     | 10              | 9               | 9       | 2           | 2               | 91              | 9      | 36      | 2               | 9          | 2             |
| Permit Plus                 | 9       | 2              | NI         | 2          | 15      | 1               | 3           | 2        | 9         | 18    | 9                     | 10              | 9               | 9       | 2           | 2               | 91,14           | 9      | 36      | 29              | 9          | 2             |
| Perpetuo                    | 10      | 18             | 11         | 11         | 18      | NR              | 8           | 18       | 18        | 18    | 9–<br>11 <sup>1</sup> | 18              | 4               | 18      | 18          | 6-81            | NR              | 18     | 18      | 18              | 18         | 1–4           |
| Poast                       | NR      | 1              | NR         | NR         | NR      | 1               | 17          | NR       | NR        | NR    | NR                    | NR              | NR              | NR      | 1           | 1               | NR              | NR     | NR      | NR              | NR         | 1             |
| PowerFlex HL                | 9       | 9              | 12         | 12         | 12      | 9               | 9           | 12       | 12        | 12    | 9                     | 12              | 9               | 12      | 12          | 3               | 31              | 12     | 12      | 12              | 12         | 1             |
| Prefar <sup>1</sup>         | 4       | 4              | 4          | 4          | NR      | 4               | 4           | NR       | NR        | NR    | 4                     | NR              | 4               | NR      | 4           | 4               | 4               | NR     | 4       | NR              | NR         | 4             |
| Prefix                      | 18      | 4.5            | 4          | NR         | 18      | 10              | 10          | 12       | 12        | 18    | 4                     | 10 <sup>9</sup> | 1               | 10      | 4.5         | 18              | NR              | 12     | 18      | 10 <sup>9</sup> | 10         | 4.5           |

| Trade Name                  | Alfalfa        | Barley, Winter   | Bean, Lima | Bean, Snap | Cabbage | Corn, Field     | Corn, Sweet     | Cucumber | Muskmelon | Onion | Peas                  | Pepper          | Potato, White   | Pumpkin | Rye, Winter | Sorghum, Grain | Soybean                 | Squash | Tobacco         | Tomato           | Watermelon | Wheat, Winter |
|-----------------------------|----------------|------------------|------------|------------|---------|-----------------|-----------------|----------|-----------|-------|-----------------------|-----------------|-----------------|---------|-------------|----------------|-------------------------|--------|-----------------|------------------|------------|---------------|
| Princep 4L                  | SY             | NY               | SY         | SY         | SY      | NR              | NY              | SY       | SY        | SY    | SY                    | SY              | SY              | SY      | NY          | NY             | NY <sup>1</sup>         | SY     | SY              | SY               | SY         | NY            |
| Prowl H2O                   | 6 <sup>1</sup> | 41               | NR         | NR         | NY      | NR <sup>1</sup> | NR <sup>1</sup> | NY       | NR        | NY    | NR                    | NR <sup>1</sup> | NR <sup>1</sup> | NY      | NY          | NY             | NR                      | NR     | NR <sup>1</sup> | NR¹              | NR         | 41            |
| Pursuit <sup>1</sup>        | 4              | 9.5 <sup>1</sup> | NR         | 2          | 40B     | 8.58            | 18              | 40B      | 40B       | 40B   | NR                    | 189             | 26 <sup>1</sup> | 40B     | 4           | 18             | NR                      | 40B    | 9.5             | 40B <sup>9</sup> | 40B        | 4             |
| Python                      | 4              | 4                | 4          | 41         | 26B     | NR              | 18 <sup>1</sup> | 26B      | 26B       | 26B   | 4                     | 26B             | 12              | 26B     | 4           | 12             | NR                      | 26B    | 9               | 26B              | 26B        | 4             |
| Raptor                      | 3              | 91               | NR         | NR         | 9       | 8.58            | 8.5             | 9        | 9         | 9     | NR                    | 9               | 9 <sup>1</sup>  | 9       | 4           | 9              | NR                      | 9      | 9               | 9                | 9          | 3             |
| Realm Q                     | 10             | 4                | 18         | $10^{1}$   | 18      | NR              | 10              | 18       | 18        | 18    | $10^{1}$              | 18              | 10              | 18      | 4           | 10             | 10                      | 18     | 10              | 18               | 18         | 4             |
| Reflex                      | 18             | 4                | 4          | NR         | 18      | 10              | 10              | 12       | 12        | 18    | 4                     | 10 <sup>9</sup> | NR              | 10      | 4           | 18             | NR                      | 12     | 18              | 10 <sup>9</sup>  | 10         | 4             |
| Remedy Ultra <sup>30</sup>  | NI             | NI               | NI         | NI         | NI      | NI              | NI              | NI       | NI        | NI    | NI                    | NI              | NI              | NI      | NI          | NI             | NI                      | NI     | NI              | NI               | NI         | NI            |
| Resicore                    | 10.5           | 10.5             | 18         | 18         | 18      | NR<br>28        | 10.5            | 18       | 18        | 18    | 18                    | 18              | 18              | 18      | 10.5<br>28  | 10.5<br>28     | 10.5<br>28              | 18     | 18              | 18               | 18         | 4             |
| Resolve SG (1 oz)           | 10             | 9                | 18         | 10         | 18      | NR              | 10              | 10       | 18        | 18    | 10                    | 18              | NR              | 18      | 18          | 10             | $10^{14}$               | 18     | 18              | 1                | 18         | 3             |
| Resolve Q (1.25 oz)         | 10             | 3                | 18         | 10         | 18      | NR              | 10              | 10       | 18        | 18    | 10                    | 18              | NR              | 18      | 3           | 10             | 21                      | 18     | 1.5             | 1                | 18         | 3             |
| Resource                    | 1              | 1                | 1          | 1          | 1       | NR              | 1               | 1        | 1         | 1     | 1                     | 1               | 1               | 1       | 1           | 1              | NR                      | 1      | 1               | 1                | 1          | 1             |
| Reviton (2 oz)              | 5              | 5                | 5          | 5          | 5       | 0               | 5               | 5        | 5         | 5     | 5                     | 5               | 5               | 5       | 5           | 5              | 0.5                     | 5      | 5               | 5                | 5          | 0             |
| Revulin Q                   | $10^{1}$       | 4                | 18         | 18         | 18      | NR              | $10^{20}$       | 18       | 18        | 18    | 18                    | 18              | $10^{1}$        | 18      | 4           | $10^{1}$       | 10                      | 18     | 18              | 18               | 18         | 4             |
| Ro-Neet                     | AH             | AH               | AH         | AH         | AH      | AH              | AH              | AH       | AH        | AH    | AH                    | AH              | AH              | AH      | AH          | AH             | AH                      | AH     | AH              | AH               | AH         | AH            |
| Sandea                      | 9              | 2                | 36         | 2          | 15      | 18              | 3               | 2        | 9         | 18    | 9                     | 10              | 9               | 9       | 2           | 2              | 91                      | 9      | 36              | 2                | 9          | 2             |
| Scepter <sup>1</sup>        | 18             | 11               | 11         | 11         | 18      | 9.513           | 18              | 18       | 18        | 18    | 18                    | 18              | 18              | 18      | 18          | 11             | NR                      | 18     | 9.5             | 18               | 18         | 3             |
| Select/Select Max           | NR             | 1                | NR         | NR         | NR      | 0.2             | 1               | NR       | NR        | NR    | NR                    | NR              | NR              | NR      | 1           | 1              | NR                      | NR     | 1               | NR               | NR         | 1             |
| Sentrallas                  | 4              | NR               | 4          | 4          | 4       | NR              | 4               | 4        | 4         | 4     | 4                     | 4               | 4               | 4       | 4           | NR             | 41                      | 4      | 4               | 4                | 4          | NR            |
| Sequence                    | 4              | 4.5              | NR         | NR         | NY      | NR              | NI              | NI       | NI        | NI    | NR                    | NY              | NY              | NI      | 4.5         | NR             | NR                      | NI     | NY              | 6 <sup>1</sup>   | NI         | 4.5           |
| Sharpen (1 oz) <sup>1</sup> | 4              | NR               | 4          | 4          | 4       | NR              | 0.5             | 4        | 4         | 4     | NR                    | 4               | 4               | 4       | NR          | NR             | 0-1                     | 4      | 4               | 4                | 4          | NR            |
| Shieldex                    | 9              | 3                | 9          | 9          | 9       | NR              | NR              | 9        | 9         | 12    | 9                     | 12              | 9               | 9       | 3           | 9              | 9                       | 9      | 12              | 9                | 9          | 3             |
| Sierra <sup>1</sup>         | 24             | 9                | 24         | 24         | 24      | 11              | 24              | 24       | 24        | 24    | 11                    | 24              | 9               | 24      | 24          | 24             | 914                     | 24     | 24              | 24               | 24         | NR            |
| Sinate                      | 9              | 3                | 18         | 9–<br>18¹  | 18      | NR              | NR              | 18       | 18        | 18    | 9–<br>18 <sup>1</sup> | 18              | 9               | 18      | 3           | 9              | 9                       | 18     | 18              | 18               | 18         | 3             |
| Sinbar                      | 24             | 24               | 24         | 24         | 24      | 24              | 24              | 24       | 24        | 24    | 24                    | 24              | 24              | 24      | 24          | 24             | 24                      | 24     | 24              | 24               | 24         | 24            |
| Solicam                     | 16             | 24B              | 24B        | 24B        | 24B     | 24B             | 24B             | 24B      | 24B       | 24B   | 24B                   | 24B             | 24B             | 24B     | 24B         | 24B            | 1.5-<br>16 <sup>1</sup> | 24B    | 24B             | 24B              | 24B        | 24B           |

| Trade Name                        | Alfalfa         | Barley, Winter  | Bean, Lima | Bean, Snap | Cabbage         | Corn, Field             | Corn, Sweet             | Cucumber         | Muskmelon        | Onion     | Peas | Pepper          | Potato, White   | Pumpkin          | Rye, Winter | Sorghum, Grain          | Soybean         | Squash    | Tobacco         | Tomato                 | Watermelon       | Wheat, Winter   |
|-----------------------------------|-----------------|-----------------|------------|------------|-----------------|-------------------------|-------------------------|------------------|------------------|-----------|------|-----------------|-----------------|------------------|-------------|-------------------------|-----------------|-----------|-----------------|------------------------|------------------|-----------------|
| Sonalan                           | AH              | AH              | AH         | AH         | AH              | AH                      | AH                      | AH               | AH               | AH        | AH   | AH              | AH              | AH               | AH          | AH                      | NR              | AH        | AH              | AH                     | AH               | AH              |
| Spartan                           | 12              | 4               | NR         | 12B        | NR              | 10                      | 18                      | 12B              | 12B              | 12B       | 12B  | 12B             | 12B             | 12B              | 4           | 10¹                     | NR              | 12B       | NR              | NR <sup>9</sup>        | 12B              | 4               |
| Spartan Charge                    | 12              | 4               | 12B1       | 12B        | NR <sup>9</sup> | 4                       | 12                      | 12B              | 12B              | 12B       | 12B  | 12B             | 4               | 12B              | 4           | $10^{1}$                | NR              | 12B       | NR              | NR <sup>9</sup>        | 12B              | 4               |
| Spin-Aid                          | AH              | 4               | AH         | AH         | AH              | AH                      | AH                      | AH               | AH               | AH        | AH   | AH              | AH              | AH               | 4           | AH                      | AH              | AH        | AH              | AH                     | AH               | 4               |
| Spirit                            | 18              | 3               | 18         | 10         | 10              | 18                      | 8                       | 18               | 18               | 18        | 10   | 18              | 10              | 18               | 3           | 10                      | 10              | 18        | 10              | 10                     | 18               | 3               |
| Spur                              | 10.5            | NR              | 10.5<br>B  | 10.5<br>B  | NR              | NR                      | NR                      | 10.5<br>-<br>18B | 10.5<br>-<br>18B | 10.5      | 18B  | 10.5<br>B       | 18B             | 10.5<br>-<br>18B | 10.5<br>B   | 10.5                    | 10.5<br>-18     | 10.5<br>B | 10.5<br>B       | 10.5<br>B              | 10.5<br>-<br>18B | NR              |
| Starane Ultra                     | 4               | NR              | 4          | 4          | 4               | NR                      | NR                      | 4                | 4                | 4         | 4    | 4               | 4               | 4                | NR          | NR                      | 431             | 4         | 4               | 4                      | 4                | NR              |
| Status                            | 1 <sup>5</sup>  | 15              | 4          | 4          | 4               | 0.25                    | 4                       | 4                | 4                | 4         | 4    | 4               | 4               | 4                | 15          | 15                      | 15              | 4         | 4               | 4                      | 4                | 15              |
| Steadfast Q                       | 10¹             | 4               | 10–<br>18  | 10         | 18              | NR                      | $10^{20}$               | 10–<br>18        | 10–<br>18        | 10–<br>18 | 10   | 10–<br>18       | 10¹             | 10–<br>18        | 4           | 10–<br>18               | 0.5             | 10–<br>18 | 10–<br>18       | 10–<br>18              | 10–<br>18        | 4               |
| Stinger                           | 10.5            | NR              | 18B        | 18B        | NR              | NR                      | NR                      | 18B              | 18B              | 10.5      | 18B  | 18B             | 18B             | 18B              | NR          | 10.5                    | 10.5            | 18B       | 18B             | 18B                    | 18B              | NR              |
| Storm                             | 3.3             | 1.5             | 3.3        | 3.3        | 3.3             | 3.3                     | 3.3                     | 3.3              | 3.3              | 3.3       | 3.3  | 3.3             | 3.3             | 3.3              | 1.5         | 3.3                     | NR              | 3.3       | 3.3             | 3.3                    | 3.3              | 1.5             |
| Stout                             | $10^{1}$        | 4               | 18         | 10         | 18              | NR                      | $10^{20}$               | 18               | 18               | 18        | 10   | 18              | $10^{1}$        | 18               | 4           | 10                      | 0.5             | 18        | 18              | 18                     | 18               | 4               |
| SureStart/TripleFLEX              | NY <sup>1</sup> | NY              | 26B        | 26B        | 26B             | NR                      | 18 <sup>1</sup>         | 26B              | 26B              | 26B       | NY   | 26B             | 18              | 26B              | NY          | 12                      | NY <sup>1</sup> | 26B       | 18              | 26B                    | 26B              | 4               |
| Surpass NXT                       | 9               | NY              | NY         | NY         | NI              | NR                      | NR                      | NI               | NI               | NI        | NY   | NI              | NY              | NI               | NY          | NR <sup>1</sup>         | NY              | NI        | NY              | NY                     | NI               | 4               |
| Surveil                           | 10              | 30B             | 9          | 9          | 30B             | 9                       | 18                      | 30B              | 30B              | 30B       | 9    | 30B             | 18              | 30B              | 30B         | 9                       | NR              | 30B       | $10^{21}$       | 30B                    | 30B              | 3               |
| Synchrony XP <sup>1</sup>         | 12              | 3               | 30         | 9          | 18              | 9                       | 18                      | 18               | 30               | 30        | 9    | 30              | 30              | 18               | 3           | 9                       | NR              | 30        | 99              | 99                     | 18               | 3               |
| Targa                             | 4               | NR              | 4          | NR         | 4               | 4                       | 4                       | 4                | 4                | 4         | NR   | 4               | 4               | 4                | 4           | 4                       | NR              | 4         | 4               | 4                      | 4                | NR              |
| Tavium                            | 6               | 4.5             | 6          | 6          | 6               | NR                      | NR                      | 12               | 12               | 6         | 6    | 6               | 6               | 6                | 4.5         | 6                       | 11              | 12        | NY              | 6                      | 12               | 4.5             |
| Treflan                           | NR              | NR              | NR         | NR         | NR              | 12-<br>14 <sup>33</sup> | 12-<br>14 <sup>33</sup> | 5                | 5                | 5         | NR   | NR <sup>9</sup> | NR              | 5                | NR          | 12-<br>14 <sup>33</sup> | NR              | 5         | 5               | NR                     | 5                | NR              |
| Trivence                          | 10              | 4               | 30         | 30         | 18              | 10 <sup>1</sup>         | 18                      | 18               | 30               | 30        | 12   | 30              | 30              | 18               | 30          | 18                      | NR              | 30        | 18 <sup>9</sup> | 12 <sup>9</sup>        | 18               | 4               |
| Ultra Blazer                      | 3.3             | 1.3             | 3.3        | 3.3        | 3.3             | 3.3                     | 3.3                     | 3.3              | 3.3              | 3.3       | 3.3  | 3.3             | 3.3             | 3.3              | 1.3         | 3.3                     | NR              | 3.3       | 3.3             | 3.3                    | 3.3              | 1.3             |
| Valor SX/Valor EZ<br>(up to 3 oz) | 511             | 4               | 6–<br>12B  | 4          | 6–<br>12B       | 0.5-<br>1 <sup>1</sup>  | 4                       | 6–<br>12B        | 6–<br>12B        | 6–<br>12B | 4    | 6–<br>12B       | 511             | 6–<br>12B        | 4           | 1                       | NR              | 12        | 211             | 6–<br>12B              | 6–<br>12B        | 211             |
| Valor XLT <sup>22</sup>           | 12              | 4               | 18         | 12         | 18              | 10                      | 18                      | 18               | 18               | 18        | 12   | 18              | 18              | 18               | 4           | 10                      | NR              | 18        | 109             | 12-<br>18 <sup>9</sup> | 18¹              | 4               |
| Varisto                           | 3               | 9 <sup>29</sup> | NR         | NR         | 9               | 8.529                   | 8.5                     | 18               | 9                | 9         | NR   | 9               | 9 <sup>29</sup> | 9                | 4           | 9                       | NR              | 9         | 9               | 9                      | 9                | 3 <sup>29</sup> |
| Verdict                           | 7               | 4               | 7          | 7          | 7               | NR                      | 4                       | 7                | 7                | 7         | 4    | 7               | 7               | 7                | 4           | NR                      | NR              | 7         | 7               | 7                      | 7                | 4               |

| Trade Name  | Alfalfa | Barley, Winter  | Bean, Lima      | Bean, Snap | Cabbage         | Corn, Field | Corn, Sweet | Cucumber | Muskmelon       | Onion    | Peas            | Pepper   | Potato, White | Pumpkin  | Rye, Winter     | Sorghum, Grain | Soybean | Squash   | Tobacco | Tomato          | Watermelon      | Wheat, Winter |
|---|---------|-----------------|-----------------|------------|-----------------|-------------|-------------|----------|-----------------|----------|-----------------|----------|---------------|----------|-----------------|----------------|---------|----------|---------|-----------------|-----------------|---------------|
| Vida  | 1       | 1<br>day        | 1<br>day        | 1<br>day   | 1<br>day        | NR          | 1           | 1<br>day | 1<br>day        | 1<br>day | 1<br>day        | 1<br>day | NR            | 1<br>day | 1<br>day        | 1<br>day       | NR      | 1<br>day | 1       | 1<br>day        | 1<br>day        | NR            |
| Warrant   | 9       | NY              | NY              | NY         | NI              | NR          | NY          | NI       | NI              | NI       | SY              | NI       | NY            | NI       | NY              | $NR^1$         | NR      | NI       | NY      | NI              | NI              | 4             |
| Warrant Ultra                                     | 18      | 4               | NY              | NY         | NI              | 10          | 12          | NI       | NI              | NI       | 10              | NI       | NI            | NI       | 4               | 18             | NR      | NI       | NI      | NI              | NI              | 4             |
| XtendiMax <sup>1</sup>                            | 4       | 1               | 4               | 4          | 4               | NR          | 4           | 4        | 4               | 4        | 4               | 4        | 4             | 4        | 1               | $0.5^{1}$      | 1       | 4        | 4       | 4               | 4               | 1             |
| Yukon   | 9       | 2               | NI              | 2          | 15              | 18          | 3           | 9        | 9               | 18       | 9               | 10       | 9             | 9        | 2               | 2              | 91      | 9        | NI      | 29              | 9               | 2             |
| Zeus XC   | 12      | 4               | 12B             | 12B        | NR <sup>9</sup> | 10          | 18          | 12B      | 12B             | 12B      | 12B             | 12B      | 12B           | 12B      | 4               | $10^{1}$       | NR      | 12B      | NR      | NR <sup>9</sup> | 12B             | 4             |
| Zidua/ Zidua SC<br>(3 oz or 5 fl oz) <sup>1</sup> | 10      | 11 <sup>1</sup> | 11              | 11         | 18              | NR          | NR          | 18       | 18              | 18       | 11 <sup>1</sup> | 18       | 4             | 18       | 11 <sup>1</sup> | 10             | NR      | 18       | 18      | 18              | 18              | 41            |
| Zone Defense                                      | 12      | 4               | 4 <sup>34</sup> | 12         | 4 <sup>34</sup> | 10          | 18          | 12       | 4 <sup>34</sup> | 12       | 434             | 12       | 434           | 12       | 4               | 10             | NR      | 12       | 1       | 49,34           | 4 <sup>34</sup> | 4             |

**AH** = after harvest,

B = bioassay of soil recommended before planting,

NI = no information,

NR = no restrictions,

NS = next season,

NY = next year,

**SY** = second year following application.

The information listed in this rotation restriction table is our interpretation of label statements. Consult the label if two or more of these materials are applied during the same season. Herbicide labels are constantly changing; therefore, this list is not a substitute for the most recent herbicide label.

- <sup>1</sup> Read the label for additional restrictions due to application rate, timing, geographical region, rainfall, soil pH, tillage, variety, or supplemental labeling,
- <sup>2</sup> 18 months with a soil pH > 6.5. At rates greater than 2.1 oz/A, a rotation interval of 30 months and a successful field bioassay are required.
- <sup>3</sup> Rotation interval for lima bean is 18 months if Armezon PRO is applied at greater than 20 fl oz/A. Rotation interval for pea and snap bean is extended to 18 months if Armezon PRO is applied at greater than 25 fl oz/A.
- <sup>4</sup> Cotton may be planted after 12 months where Authority Elite/BroadAxe was applied at rates less than 36 oz/A, Authority MTZ DF at rates less than 17 oz/A, or Authority First/Sonic at rates less than 5 oz/A and the following conditions are met: medium and fine soils, pH < 7.2, and rainfall or irrigation must exceed 15 inches after herbicide application and prior to planting cotton
- <sup>5</sup> Following application of Clarity and a minimum of 1 inch of rainfall or overhead irrigation, a waiting interval of 21 days is required per 8 fl oz/A applied prior to planting cotton, 30 days per pint restriction for soybean, and 20 days per pint restriction for small grains. If less than 1 inch or rainfall or irrigation is received after application and Status is applied at greater than 5 oz/A, the rotation interval is 4 months.
- <sup>6</sup> If Basis rate is 0.33 to 0.5 oz/A or Basis Blend rate is 1.25 oz/A, alfalfa, sorghum, pea = 18 months; soybean, snap bean = 10 months; STS soybean = 1 month; spring oat = 9 months; if Basis rate is greater than 0.5 oz/A or Basis Blend rate is 2.5 oz/A, cotton = 10 months and 18 months if greater than and less than 15 inches of rainfall or irrigation occur after application and prior to planting, respectively; STS soybean = 4 months; if Basis rate is 0.33 oz/A or Basis Blend rate is 0.825, soybean = 0.5 month.
- <sup>7</sup> NR for Poast Protected corn hybrids.
- <sup>8</sup> NR for IMI (IR/IT) or Clearfield (CL) varieties.
- <sup>9</sup> Transplanted.
- <sup>10</sup> Use safener with seed.

- <sup>11</sup> Cotton may be planted no-till or strip-till after 14 or 21 days when applied at 1 oz/A or 1.5 to 2 oz/A, respectively. For winter wheat, at rates up to 2 oz/A, the rotation interval is 7 days for no-till or minimum-till wheat and 30 days for conventional-till wheat. At least 1 inch of rainfall/irrigation must occur between application and cotton, field corn, grain sorghum, tobacco, or wheat planting, or crop injury may occur. For alfalfa, clover, potato, and spring oats the rotation interval is 5 months if the soil is tilled prior to planting or 10 months if no tillage is preformed prior to planting. At lower rates of Valor/Rowel/Chateau, rotation interval for many crops are reduced. Chateau may be applied to potato following hilling at a rate of 1.5oz/A. Consult labels for more specific information.
- <sup>12</sup> Command may be applied preemergence to cotton only if Di-Syston or Thimet insecticides are applied in furrow with the seed at planting.
- <sup>13</sup> Corn hybrids that are classified as IMI-corn or as tolerant (IT) or resistant (IR) may be planted in the spring of the year following regardless of rainfall or time interval from chemical treatment to corn planting. Rotation interval varies by tillage type and use rate. Consult the label for specific rotation intervals.
- <sup>14</sup> Rotation interval is shorter for STS soybean.
- <sup>15</sup> Transplanted tobacco = 10 months if  $\leq 0.3$  oz/A.
- <sup>16</sup> If Hornet WDG rate is < 4 oz/A, snap beans, peas, and some varieties of sweet corn = 10.5 months.
- <sup>17</sup> If no more than 2 lb ai applied the previous year.
- <sup>18</sup> Regardless of tillage, be sure to plant corn at least 1.5 inches deep and completely cover with soil.
- <sup>19</sup> Cotton may be planted 9.5 months following Pursuit if all of the following criteria are met: Pursuit is applied to peanuts only; soil texture is sandy loam or loamy sand only; and greater than 16 inches of rainfall/irrigation is received following application of Pursuit through October of the application year.
- <sup>20</sup> The rotation interval for the sweet corn varieties 'Merit', 'Carnival', and 'Sweet Success' is 15 months.
- <sup>21</sup> Transplanted tobacco may be planted 10 months after application of 2.1 oz/A of Surveil and following a successful field bioassay. At rates greater than 2.1 oz/A, a rotation interval of 30 months and a successful field bioassay are required.
- <sup>22</sup> Rotation intervals based on soil pH less than 7.0. In Pennsylvania, rotation interval for clover, lima bean, muskmelon, onion, pepper, spring oat, squash, and white potato is 18, 30, 30, 30, 30, 30, and 30 months, respectively. Consult seed corn agronomist regarding inbred sensitivity to Valor XLT/Rowel FX prior to planting inbred seed corn lines.
- <sup>23</sup> If applied after June 1, rotating to crops other than corn (all types) may result in crop injury.
- <sup>24</sup> For Bolt or non-Bolt soybean and minimum- or no-till field corn, if Afforia is used on coarse textured soils, such as sands and loamy sands, or on high-pH soils (>7.9), extend time to planting by 7 additional days. For minimum- or no-till wheat in the states of DE, MD, NJ, or VA, Afforia may be applied at a minimum 7 days before planting. Do not us on Durum wheat and do not irrigate between emergence and spike. Wheat must be planted at least 1 inch deep. Do no graze until wheat has reached 5 inches in height. For conventional-till field corn, grain sorghum, cotton, and wheat, at least 1 inch of rainfall/irrigation must occur between application and planting, or crop injury may occur. For alfalfa, cabbage, clover, cucumber, lima bean, muskmelon, onion, pepper, pumpkin, spring oat, squash, sweet corn, tobacco, tomato, watermelon, and white potato, the rotation interval is 4 months if the soil is tilled prior to planting. If no tillage is performed prior to planting these crops, the rotation interval is extended to 8 months.
- <sup>25</sup> Rotation interval for spring oat, or winter barley at 5.7 oz/A or greater rates is extended to 18 months. For winter wheat, at 5.7 oz/A or greater rates, the rotation interval is extended to 6 months.
- <sup>26</sup> Seed corn inbred lines vary in sensitivity to herbicides; therefore, users should seek advice from seed corn agronomist regarding inbred sensitivity to Canopy Blend prior to planting inbred seed corn.
- <sup>27</sup> For onion, the rotation interval for irrigated and non-irrigated is 8 and 18 months, respectively.
- <sup>28</sup> For corn, if the original corn crop is lost, do not make a second application. Injury may occur to soybean planted the year following application on soils having a calcareous subsurface layer if products containing atrazine were used at rates greater than 0.75 lb/ai atrazine per acre in tank mixtures and/or sequentially with Resicore. If Resicore is applied after June 1, rotating to crops other than corn or grain sorghum the next spring may result in crop injury.
- <sup>29</sup> NR for Clearfield corn (field and seed). For wheat, planting non-Clearfield cultivars in areas receiving less than 10 inches of precipitation from time of application up until wheat planting may result in wheat injury. Injury potential increases if less than normal precipitation occurs in the 2 months just after Varisto application. For barley, the rotation interval at pH > 6.2 and > 18 inches of rainfall/irrigation, pH < 6.2 and < 18 inches rainfall/irrigation and without moldboard plowing is 9, 9, and 18 months, respectively. For potato, the rotation interval at pH > 6.2 and > 18 inches of rainfall/irrigation and pH < 6.2 and < 18 inches of rainfall/irrigation is 9 and 18 months, respectively.
- <sup>30</sup> Rotation information is unknown for this product. Contact manufacturer for recommendations.
- 31 In Delaware and Virginia, a Special Local Needs Label 24(c) has approved a 3-month plant-back restriction for soybean after an application to winter wheat.
- <sup>32</sup> NR for Enlist varieties.
- <sup>33</sup> In areas receiving 20 inches of rainfall or irrigation; 12 months after a spring application or 14 months after a fall application of Treflan 4L or 4EC. Labelled for these crops or after crop plants have emerged.
- <sup>34</sup>Rotation is 8 months in no-till.

## 2.5. Prepackaged Herbicide Mixtures

Table E-5. Prepackaged Herbicide Mixtures and the Components of the Mixtures Available for Various Vegetable Crops

| Trade Name           | Components<br>(ai/gal or lb) | HRAC<br>Mode of Action<br>Number | If You Apply (per acre) | You Have Applied<br>(ai per acre) | Equivalent to a Tank Mixture of These Products (per acre) |
|----------------------|------------------------------|----------------------------------|-------------------------|-----------------------------------|---|
| Acuron 3.44SC        | 2.14 lb s-metolachlor        | 15                               | 2.5 qt                  | 1.34 lb s-metolachlor             | 1.4 pt Dual II Magnum 7.64E                               |
|                      | 0.24 lb mesotrione           | 27                               |                         | 0.15 lb mesotrione                | 4.8 fl oz Callisto 4SC                                    |
|                      | 0.06 lb bicyclopyrone        | 27                               |                         | 0.038 lb bicyclopyrone            | 0.038 lb bicyclopyrone                                    |
|                      | 1 lb atrazine                | 5                                |                         | 0.625 lb atrazine                 | 0.625 qt Atrazine 4L                                      |
| Acuron Flexi 3.26SC  | 2.86 lb s-metolachlor        | 15                               | 2 qt                    | 1.43 lb s-metolachlor             | 1.5 pt Dual II Magnum 7.64E                               |
|                      | 0.32 lb mesotrione           | 27                               |                         | 0.16 lb mesotrione                | 5.12 fl oz Callisto 4SC                                   |
|                      | 0.08 lb bicyclopyrone        | 27                               |                         | 0.04 lb bicyclopyrone             | 0.04 lb bicyclopyrone                                     |
| Anthem Flex 4SE      | 3.733 lb pyroxasulfone       | 15                               | 4.0 fl oz               | 0.117 lb pyroxasulfone            | 3.5 fl oz Zidua 4.17SC                                    |
|                      | 0.267 lb carfentrazone       | 14                               |                         | 0.008 lb carfentrazone            | 0.54 fl oz Aim 2EC  |
| Armezon PRO 5.35 EC  | 0.1 lb topramezone           | 27                               | 24 fl oz                | 0.017 lb topramezone              | 0.76 fl oz Armezon 2.8SC                                  |
|                      | 5.25 lb dimethenamid         | 15                               |                         | 0.84 lb dimethenamid              | 18 fl oz Outlook 6E                                       |
| Authority Elite 7SE  | 0.7 lb sulfentrazone         | 14                               | 25 fl oz                | 0.13 lb sulfentrazone             | 4.2 fl oz Zeus 4L OR<br>5.3 fl oz Spartan Charge 3.5EC    |
|                      | 6.3 lb s-metolachlor         | 15                               |                         | 1.23 lb s-metolachlor             | 1.29 pt Dual Magnum 7.62E                                 |
| Bicep II Magnum 5.5L | 2.4 lb s-metolachlor         | 15                               | 2.1 qt                  | 1.26 lb s-metolachlor             | 1.33 pt Dual II Magnum 7.64E                              |
|                      | 3.1 lb atrazine              | 5                                |                         | 1.63 lb atrazine                  | 1.63 qt Atrazine 4L                                       |
| BroadAxe XC 7SE      | 0.7 lb sulfentrazone         | 14                               | 25 fl oz                | 0.13 lb sulfentrazone             | 4.2 fl oz Zeus 4L OR<br>5.3 fl oz Spartan Charge 3.5EC    |
|                      | 6.3 lb s-metolachlor         | 15                               |                         | 1.23 lb s-metolachlor             | 1.29 pt Dual Magnum 7.62E                                 |
| Degree Xtra 4.04ME   | 2.7 lb acetochlor            | 15                               | 3 qt                    | 2.03 lb acetochlor                | 4.3 pt Degree 3.8ME                                       |
|                      | 1.34 lb atrazine             | 5                                |                         | 1 lb atrazine                     | 1 qt Atrazine 4L  |
| Harness Xtra 5.6L    | 0.74 lb dimethenamid         | 15                               | 2.5 qt                  | 1.94 lb acetochlor                | 2.21 pt Harness 7E  |
|                      | 1.44 lb atrazine             | 5                                |                         | 1.56 lb atrazine                  | 1.56 qt Atrazine 4L                                       |
| Keystone NXT 5.6SE   | 3.1 lb acetochlor            | 15                               | 2.5 qt                  | 1.94 lb acetochlor                | 2.22 pt Surpass NXT 7E                                    |
|                      | 2.5 lb atrazine              | 5                                |                         | 1.57 lb atrazine                  | 3.15 pt Atrazine 4L                                       |
| Lexar EZ 3.7SC       | 1.74 lb s-metolachlor        | 15                               | 3 qt                    | 1.3 lb s-metolachlor              | 1.36 pt Dual II Magnum 7.64E                              |
|                      | 0.224 lb mesotrione          | 27                               | 1                       | 0.168 lb mesotrione               | 5.36 oz Callisto 4SC                                      |
|                      | 1.74 lb atrazine             | 5                                | 1                       | 1.3 lb atrazine                   | 1.3 qt Atrazine 4L  |

Table E-5. Prepackaged Herbicide Mixtures - continued next page

Table E-5. Prepackaged Herbicide Mixtures - continued

| Trade Name           | Components<br>(ai/gal or lb) | HRAC<br>Mode of Action<br>Number | If You Apply<br>(per acre) | You Have Applied<br>(ai per acre) | Equivalent to a Tank<br>Mixture of These Products<br>(per acre) |
|----------------------|------------------------------|----------------------------------|----------------------------|-----------------------------------|---|
| Lumax EZ 3.6SC       | 2.49 lb s-metolachlor        | 15                               | 2.7 qt                     | 1.67 lb s-metolachlor             | 1.75 pt Dual II Magnum 7.64E                                    |
|                      | 0.249 lb mesotrione          | 27                               |                            | 0.168 lb mesotrione               | 5.36 oz Callisto 4SC  |
|                      | 0.935 lb atrazine            | 5                                |                            | 0.625 lb atrazine                 | 0.625 qt Atrazine 4L  |
| Revulin Q 51.2WDG    | 0.144 lb nicosulfuron        | 2                                | 4 oz                       | 0.036 lb nicosulfuron             | 1.1 oz Accent Q WG  |
|                      | 0.368 lb mesotrione          | 27                               |                            | 0.094 lb mesotrione               | 3 fl oz Callisto 4SC  |
| Sinate 2.57SL        | 2.47 lb glufosinate          | 10                               | 28 fl oz                   | 0.54 lb glufosinate               | 30 fl oz Liberty 2.34L  |
|                      | 0.1 lb topramezone           | 27                               |                            | 0.022 lb topramezone              | 1 fl oz Impact 2.8SC  |
| Spartan Charge 3.5EC | 3.15 lb sulfentrazone        | 14                               | 3.5 fl oz                  | 0.09 lb sulfentrazone             | 2.8 fl oz Zeus 4L   |
|                      | 0.35 lb carfentrazone        | 14                               |                            | 0.01 lb carfentrazone             | 0.6 fl oz Aim 2EC   |
| Strategy 2.1SC       | 1.6 lb ethalfluralin         | 3                                | 3 pt                       | 0.61 lb ethalfluralin             | 26 fl oz Curbit 3EC   |
|                      | 0.5 lb clomazone             | 13                               |                            | 0.19 lb clomazone                 | 8 fl oz Command 3ME   |
| Varisto 4.187SL      | 4 lb bentazon                | 6                                | 21 fl oz                   | 0.65 lb bentazon                  | 21 fl oz Basagran 4L  |
|                      | 0.187 imazamox               | 2                                |                            | 0.03 lb imzamox                   | 4 fl oz Raptor 1L   |
| Verdict 5.57EC       | 5 lb dimethenamid            | 15                               | 13 fl oz                   | 0.5 lb dimethenamid               | 11 fl oz Outlook 6EC  |
|                      | 0.57 lb saflufenacil         | 14                               |                            | 0.058 lb saflufenacil             | 2.6 fl oz Sharpen 2.85L   |
| Zemax 3.67SC         | 3.34 lb s-metolachlor        | 15                               | 2 qt                       | 1.67 lb s-metolachlor             | 1.75 pt Dual II Magnum 7.64E                                    |
|                      | 0.33 lb mesotrione           | 27                               |                            | 0.165 lb mesotrione               | 5.36 fl oz Callisto 4SC   |

## 3. Insect Control

## 3.1. Soil Pests - Detection and Control

#### **Cutworms**

Several cutworm species can damage vegetables. Cutworm larvae (caterpillars) chew leaves, sever stalks and stems, and also may chew tubers, roots, spears, or fruit, rendering them unmarketable. Most cutworm larvae are night feeders and hide during the day, *e.g.*, under sod clumps, stones, or decaying vegetation. During periods of drought, low-lying areas in fields are more subject to cutworm damage than other areas, presumably because of more desirable conditions.

For cutworm adults (moths), Weedy or minimum-tillage fields are especially attractive overwintering and egglaying sites for cutworm adults. Cutworm adults can also lay eggs on transplants in greenhouses that are lighted at night, as the moths are attracted to light. Eggs and larvae may be transferred with transplants to the field.

**Control**. Where cutworms are suspected, a broadcast spray of a pyrethroid insecticide on no-till crop residue or broadcast incorporation of an insecticide treatment into the soil may be necessary just before planting (see individual crops for labeled insecticides). For organic producers, Seduce bait (OMRI listed) is labeled for cutworm control. **Always consult the label for rates and restrictions.** 

Even if a broadcast treatment is used, fields should be scouted for cutworm damage within a week of planting or plant emergence. If cutworms are actively cutting plants, a post-planting contact treatment may be necessary. The following procedures may help improve control when a contact insecticide treatment is used:

- 1. Direct sprays at the base of the plants where cutworms are actively feeding.
- 2. Increase the amount of water used to at least 30 gal/A, especially in dry weather.
- 3. Spray between midnight and 5 a.m. when cutworms are most active.
- 4. Cultivate after insecticide application to improve contact with cutworms, especially in dry weather.

### **Garden Centipedes (Symphylans)**

Garden centipedes are arthropods that are related to insects. They feed on germinating seed and fibrous roots of many crops and non-crop plants, including practically all vegetable species, and on decaying plant material. They are often associated with moist, fine textured heavier soils and typically establish in spots or field edges. Crops planted into those areas are often damaged because the symphylans are continuously grazing on the fibrous roots. Spinach acts as very good host for this pest. Rotation does not appear to be an effective control.

**Detection**. The first symptom is an area or patch of poorly developing plants, similar to other root problems. Check the soil in these areas so that treatment can be made before planting the next crop, as there is no practical post-planting control. A common practice is to flag off the spot and treat that area with soil insecticides in the following fall or spring. Soil solarization has not been an effective control. Symphylans can probably be transported in soil on field equipment. Dig up the soil and look for small, slender (smaller than 0.25 inch) white centipede-like animals that move quickly and try to avoid light. Another sampling method is to drop soil into a bucket of water. Symphylans will float to the top. Symphylans have beaded antennae and 12 pairs of legs on 14 body segments. Do not confuse symphylans with true centipedes (that eat other arthropods and are considered beneficial). Centipedes are not white and have large mandibles. Note: Dry or cold (under 45°F/7°C) soil will reveal few, if any, symphylans.

When to treat. For spring soil samples, control is generally warranted if there are more than 2 symphylans per shovelful on average. For September or October soil samples, on average 4 or 5 per shovelful warrants treatment before the next crop. Insecticides are generally applied before spring planting, and fumigant treatments are usually made in the fall. Effectiveness of soil-applied insecticides decreases if soil temperatures are below 55°F (13°C).

#### <u>Grubs</u>

Grubs are the larvae of various beetles and can be soil pests in most vegetable crops. Serious problems have occurred in potatoes, sweet potatoes, beans, corn, spinach, and strawberries. Grubs feed on the roots and underground parts of the plant from one to several inches below the soil surface. The plants may yellow and wilt, which causes a patchy growth in fields where plants are dead or dying. If injured plants are pulled up, the roots will show feeding damage, and usually the curve-bodied grub can be found in the soil. Adult beetles lay eggs in the soil during the summer. As the soil cools in the fall, grubs move deeper into the soil and return to the surface the following spring. Depending on the insect, grubs may take 1-3 years to become adults and may cause problems year after year.

#### E.3. Insect Control

**Control**. Grub damage is usually associated with grassy or weedy fields. Clean fields may help prevent serious grub damage. Problems may occur in crops planted to fields that were previously sod.

#### **Maggots**

Three species of maggots (seedcorn maggot, cabbage maggot, and onion maggot) attack either the seed or roots of vegetables during the growing season. The biology is similar for these species, although the crops they feed on are often different. The adult of the maggot (a fly) fluctuates in abundance in different areas in different years. Since it is impossible to determine when and where maggots will attack and since nothing can be done once the injury is noted, preventive controls are good insurance before planting if you have previously had maggot problems.

**Seed Maggots:** A seed attacked by seed maggots usually fails to sprout or, if it does, it is weak or sickly. Newly transplanted plants are also susceptible to maggots that tunnel up through the stem causing the plant to wilt. Injury is most severe in wet, cold springs and on land rich in organic matter or with recent organic matter incorporation

**Control**. Control may be achieved using commercially applied seed treatments containing either clothianidin (Poncho 600), imidacloprid (Gaucho 600), or thiamethoxam (Cruiser 5FS, or Farmore DI-400). The level of control will depend on soil type, soil moisture, crop, weather conditions, and other factors. Refer to each specific crop section of this manual for listing of labeled seed treatments. **Do NOT use treated seed for food or feed** 

**Root Maggots:** Plant roots become riddled with maggot tunnels, and underground fleshy parts soon become rotten. Above ground, plants appear off-color, wilt, and seldom reach full growth. Transplant water treatments, infurrow treatments, pre-plant broadcast, and postplant treatments may be recommended depending on the crop. Refer to insecticide labels for labeled materials.

#### **Nematodes**

See section E 1.6. Nematode Control.

#### **Slugs**

Slugs are closely related to snails. All slugs require damp or humid surroundings for development and will avoid the drying effects of sun and wind. During the day, slugs seek shelter under protective debris and mulch. This is why weed control is a useful deterrent to any slug problem. Slugs are particularly problematic in no-till or minimal till farming systems. Look for slime trails in the morning. Shelter traps, such as square foot shingle or cardboard segments can be used to detect slugs.

**Control**. Metaldehyde (*e.g.*, Deadline M-Ps Mini-Pellets) is an effective slug-control chemical, and numerous commercial preparations are available at farm supply centers. Iron phosphate containing products (ex Sluggo, Ferroxx AQ, Iron Fist [OMRI listed]) are also labeled for slug control on a number of crops.

Read the label for crops and use rates, as not all products are labeled for all crops!

#### Wireworms

Wireworms are the larval stage of click beetles. Some species can remain in the soil as a larvae for multiple years. They injure vegetable crops by killing seeds or seedlings and tunneling and scarring tubers, roots, bulbs, and low-growing vegetable fruit in contact with soil.

**Detection**. Injury to young plants or tubers frequently is sufficient evidence to warrant future control measures. Since there is no effective post-planting rescue treatment, the following methods are useful to detect the presence of wireworms before planting:

**Method 1:** A technique using baits has been developed for evaluating wireworm potential before planting. The bait stations should be established 2-3 weeks before the anticipated planting date. Fields where small grain or grasses have been grown the preceding 2 or 3 years are the best candidates for bait stations. Since wireworm infestations are often localized within a field, it will be necessary to place the bait stations randomly throughout the field. One bait station per acre is desirable. Place 2 bait stations at the highest elevation in a field, 2 on a slope, and 2 in the lowest area. Follow this procedure for baiting:

- 1. Mix 1 cup of untreated wheat or rolled oats and 1 cup of untreated shelled corn at each station
- 2. Bury the bait about 2" deep (if buried too deeply the grain will rot). Cover the ground over each bait station with an 18" square of black plastic. The plastic collects solar heat and speeds germination of the corn and wheat, enticing overwintering wireworms to respond.
- 3. Mark each station with a flag or stake.
- 4. Dig up the bait stations after 10-14 days and count the number of wireworms. For best results wait until the

germinating grain has emerged before digging. Look for slender, reddish-brown insects that are 1/4-1" long.

**Method 2:** Be sure the soil temperature at the 6-inch depth ranges between 45-85°F (7-29°C) and that soil moisture is equivalent to that desired for planting.

- 1. Collect soil samples from 20 scattered sites per acre. Each sample should be about 12" deep and 6" in diameter. Sample sites should be near plant crowns.
- 2. Sift soil and count wireworms.

**Control**. If you find an average of 1 wireworm per bait station (Method 1) or if you find 5 or more wireworms in 20 soil samples (Method 2), a labeled soil insecticide should be used. Wireworm infestations tend to concentrate in some locations. Hence several wireworms may be found in one bait station and none in others. It may be possible to limit treatment to areas of the field with the largest concentration. **See individual crops for labeled insecticides.** 

When to apply. Insecticides can be applied either in the spring or fall when the soil temperature at the 6-inch depth is at least 50°F (10°C) and soil moisture is equivalent to that desired for planting. Frequently, the insecticide is applied immediately before planting. Consider fall treatment if an early spring planting is planned.

## 3.2. Insecticide Mode of Action: Reducing the Risk of Insecticide Resistance Development

Resistance to insecticides develops because intensive pesticide use kills the susceptible individuals in a population, leaving only the surviving resistant ones to reproduce. Adopting the practices outlined below will help reduce the development of pest resistance.

- a. Crop rotation to a nonhost crop reduces the need for pesticide treatment and, thus, reduces the ratio of resistant to susceptible individuals in the breeding population.
- b. Spot treatment is an important practice. Early season insects are often concentrated in areas near their overwintering sites. Spot treating these areas, rather than the entire field, will reduce the resistance problem at a reduced cost.
- c. Control efforts should be concentrated on the early stages of development, which are often easier to kill.
- d. Do not overspray. Attempts to destroy every pest in the field by multiple applications or by using rates higher than labeled rates often eliminate the susceptible but not the resistant pests. **The way pesticides are used affects the development of resistance.** Insecticides within a specific chemical group usually share a common target site within the pest, and thus share a common Mode of Action (MoA). Resistance often develops based on a genetic modification of this target site. When this happens, the compound usually loses its pesticidal activity. Because all insecticides within the chemical grouping share a common MoA, there is a high risk that this resistance will automatically confer cross-resistance to all the compounds in that group. The MoA classification provides a guide to the selection of insecticides for an insecticide resistance management strategy. The MoA classification was developed and is endorsed by the Insecticide Resistance Action Committee (IRAC) to insure growers can effectively alternate insecticides with different modes of action. More information can be found at: <a href="http://www.irac-online.org/documents/moa-classification/?ext=pdf">http://www.irac-online.org/documents/moa-classification/?ext=pdf</a>. In Table E-6 below, insecticides are listed with their MoA classification (IRAC Group). In crop specific sections, insecticides are organized by mode of action only, not by efficacy or recommendation.

## 3.3. Insect Pest and Mite Control for Greenhouse Production

Adequate ventilation is critical for greenhouse pesticide use. Follow the re-entry intervals (REI) listed on the labels for worker safety. Always read and fully understand the label before applying any pesticide.

Applications of insecticides in **high tunnels** may be considered equivalent to a greenhouse, depending on the state's definition of "high tunnel". Check with your state's pesticide regulatory agency for an interpretation concerning use of pesticides in high tunnels.

Yellow and blue sticky traps are very effective in catching winged aphids, leafminers, thrips, whiteflies, fungus gnats and shore flies. Traps can be hung vertically just above the plant canopy as well as the growing medium surface or near doors and side vents, or other areas where insects may enter or exit the greenhouse. It is suggested that at least 1 trap be used per 1,000 sq ft.

See Table E-6. Insecticides and Miticides Labeled for Use on Greenhouse Vegetables on the following pages

## E.3. Insect Control

## Table E-6. Insecticides and Miticides Specifically Labeled for Use on Greenhouse Vegetables

Pesticides are listed in alphabetical order by Active Ingredient. The IRAC number refers to the Mode of Action, see section E 3.2. "Insecticide Mode of Action: Reducing the Risk of Insecticide Resistance Development"

| IRAC<br>Group | Active<br>Ingredient<br>Product<br>Name(s)  | Target Pests   | Labeled Crops  | PHI<br>(d) | REI<br>(h)                      | Comments  |
|---------------|---|--|--|------------|---------------------------------|---|
| 6             | abamectin<br>Agri-Mek SC  | Spider mites,<br>russet mites,<br>leafminers,<br>pinworms  | Tomatoes only (not for transplants)  | 1          | 12                              | Use a minimum of 20 gal/A   |
| 20B           | acequinocyl Kanemite 15SC, Shuttle O  | Two spotted spider mites, broad mites  | Fruiting vegetables  | 1          | 12                              | Use at least 100-gal water/A 2 applications per year No surfactant or adjuvant use  |
| 4A            | acetamiprid<br>TriStar 30SG   | Aphids,<br>leafhoppers,<br>mealybugs,<br>caterpillars, plant<br>bugs, whiteflies,<br>fungus gnat larvae,<br>thrips, beetles,<br>leafminers | Leafy vegetables,<br>fruiting vegetables,<br>cole crops, cucurbits,<br>onions and bulb<br>vegetables,<br>strawberries<br>(non-bearing) | 7          | 12                              | For vegetables grown as transplants only, except for peppers and strawberry. Treat small area to test for phytotoxicity first.  |
| 18b           | azadirachtin Azatin XL, Azatrol EC, Neemix, Ornazin, Azahar, Aza- Direct            | Immature stages of<br>whiteflies, aphids,<br>and other listed<br>insects; fungus<br>gnat larvae (as soil<br>drench)                        | Most vegetables<br>including fruiting<br>vegetables and<br>cucurbits, herbs,<br>spices, and others                                     | 0          | 4<br>or<br>12<br>check<br>label | Botanical insect growth regulator (some products OMRI listed). Can be applied via chemigation. Spray water pH should be between 5.5 and 6.5. REI 12 for Neemix and Ornazin      |
| 11            | Bacillus<br>thuringiensis var<br>aizawai<br>XenTari, Agree                          | Armyworms, beet<br>armyworm,<br>cabbage looper,<br>tomato fruitworm  | Most vegetables<br>including fruiting<br>vegetables and<br>cucurbits, herbs,<br>spices, and others                                     | 0          | 4                               | Lepidopteran larvae only - most effective against early instars.  |
| 11            | Bacillus<br>thuringiensis var<br>israelensis<br>Gnatrol                             | Fungus gnats<br>(larvae only)  | All vegetables   | 0          | 4                               | Drench. Repeat applications may be needed.  |
| 11A           | Bacillus<br>thuringiensis var<br>kurstaki<br>Dipel, Javelin,<br>Deliver, Biobit     | Armyworms, beet<br>armyworm,<br>cabbage looper,<br>tomato fruitworm,   | Most vegetables<br>including fruiting<br>vegetables and<br>cucurbits, herbs,<br>spices, and others                                     | 0          | 4                               | Lepidopteran larvae only - most effective against early instars.  |
| n/a           | Beauveria bassiana strain GHA Mycotrol O (OMRI listed) BotaniGard ES, BotaniGard WP | Aphids, thrips,<br>whiteflies, certain<br>other pests  | All vegetables, herbs, spices, and others  | 0          | 4                               | Slow acting, fungus infects insects. Repeat applications at 5-10-day intervals may be needed. Note storage and other restrictions.  Do not use BotaniGard ES on tomatoes.       |
| 25            | bifenazate<br>Floramite SC  | Spider mites,<br>clover mites  | Tomatoes   | 3          | 12                              | No more than 2 applications per crop per season for tomatoes that are greater than 1" in diameter at maturity. Maintain spray water pH 5.5-6.5. <b>Do not use an adjuvant</b> . |
| 16            | <b>buprofezin</b><br>Talus 40SC   | Leafhoppers,<br>mealybugs,<br>whiteflies   | Tomatoes   | 1          | 12                              | Insect growth regulator for immature stages only. Maximum 2 applications per season at least 5 d apart. Will reduce egg viability.  |

Table E-6. Insecticides and Miticides Specifically Labeled for Use on Greenhouse Vegetables – continued next page

Table E-6. Insecticides and Miticides Specifically Labeled for Use on Greenhouse Vegetables - continued

| IRAC   | Active                     | Target Pests                       | eled for Use on Greenhou  Labeled Crops | PHI                | REI | Comments   |
|--------|----------------------------|------------------------------------|---|--------------------|-----|--|
| Group  | Ingredient                 | 3                                  |   | (d)                | (h) |  |
| P      | Product                    |                                    |   |                    |     |  |
|        | Name(s)                    |                                    |   |                    |     |  |
| 13     | chlorfenapyr               | Caterpillars, spider               | Fruiting vegetables                     | 0                  | 12  | <b>Do not</b> use on tomato varieties                              |
|        | Pylon                      | mites (Tetrany-                    |   |                    |     | with mature fruit less than 1 inch                                 |
|        |                            | chus spp.), broad                  |   |                    |     | in diameter. No more than 3  |
|        |                            | mites, western                     |   |                    |     | applications per crop.   |
|        |                            | flower, and melon                  |   |                    |     |  |
| 20     |                            | thrips                             | Tr 1                                    | 1 (0 f             | 10  | E 1'4 CL 11 CC 4'  |
| 28     | cyantraniliprole<br>Exirel | Thrips, Whitefly                   | Tomato, eggplant, peppers, cucumbers    | 1 (0 for cucumber) | 12  | For whitefly add effective adjuvant. Only suppresses thrips        |
|        |                            |                                    |   |                    |     | v v 11   |
| 28 + 6 | cyantraniliprole           | Leafminer, spider                  | Tomatoes                                | 1                  | 12  | Tomatoes only. Foliar feeding                                      |
|        | + abamectin<br>Minecto Pro | mites, tomato russet mite,         |   |                    |     | thrips suppression only. Thorough coverage is essential to obtain  |
|        | Williecto F10              | tomato psyllid,                    |   |                    |     | best results.  |
|        |                            | whitefly, pinworm                  |   |                    |     | best results.  |
| 17     | cyromazine                 | Leafminers,                        | Only for vegetable                      | 7                  | 12  | <b>Do not</b> apply within 7 d of                                  |
|        | Citation                   | fungus gnats,                      | transplant production                   |                    |     | shipping to market. No more than                                   |
|        |                            | shore flies                        | grown for consumers                     |                    |     | 6 applications per crop  |
| 4A     | dinotefuran                | Aphids,                            | Cucurbits, fruiting                     | 1                  | 12  | One application/crop. For  |
|        | Safari 20 SG               | leafminers,                        | vegetables, head and                    | or                 |     | vegetable transplants only. May                                    |
|        |                            | mealybugs,                         | stem brassicas, leafy                   | 7                  |     | be applied via a chemigation                                       |
|        |                            | whiteflies                         | vegetables                              |                    |     | system. PHI 7 for leafy vegetables, PHI 1 for all other.           |
| 10B    | etoxazole                  | Spider Mites                       | Tomatoes only                           | 1                  | 12  | <b>Do not</b> make more than 2                                     |
| 10D    | TetraSan 5WDG              | Spider writes                      | Tomatoes omy                            | 1                  | 12  | applications per season. <b>Do not</b>                             |
|        |                            |                                    |   |                    |     | use with an adjuvant.  |
| 21A    | fenpyroximate              | Two spotted                        | Cucumbers,                              | 7                  | 12  | One application per growing  |
|        | Akari                      | spider mites,                      | Tomatoes, Peppers                       |                    |     | season. <b>Do not</b> use adjuvants.                               |
|        |                            | tomato russet                      |   |                    |     |  |
|        |                            | mites (suppresses                  |   |                    |     |  |
| 29     | flonicamid                 | whiteflies)                        | Cucumbers                               | 0                  | 12  | Allow a minimum of 7-days  |
| 29     | Beleaf 50 SG               | aphids, plant bugs,<br>GH whitefly | Cucumbers                               | 0                  | 12  | between applications.  |
|        | Deleai 50 SG               | Off winterly                       |   |                    |     | Whitefly suppression only  |
| 4D     | flupyradifurone            | Aphids, whiteflies,                | Cucumbers, Lettuce,                     | 1-all but          | 4   | Do not make more than 1 (one)                                      |
|        | Altus 1.67 SL              | chili thrips, squash               | Tomatoes, Peppers,                      | Pepper-3           |     | application to transplants per                                     |
|        |                            | bug, psyllids, leaf                | Many vegetable                          |                    |     | season   |
|        |                            | hoppers                            | transplants                             |                    |     |  |
| 10A    | hexythiazox                | Two spotted                        | Tomatoes                                | 1                  | 12  | <b>Do not</b> make more than 1 (one)                               |
|        | Onager miticide            | spider mites,                      |   |                    |     | application per year   |
|        | 1EC                        | European red mites                 |   |                    |     |  |
| 4A     | imidacloprid               | Aphids, fungus                     | Cole crops, collards,                   | -                  | 12  | Use on vegetable plants  |
|        | Marathon                   | gnat larvae,                       | kale, kohlrabi, lettuce,                |                    |     | intended for resale only. May be                                   |
|        |                            | leafhoppers,                       | mustard greens,                         |                    |     | applied via a chemigation system.                                  |
|        |                            | whiteflies                         | pepper, tomato,                         |                    |     |  |
|        |                            |                                    | eggplant.                               |                    |     |  |
| 4A     | imidacloprid               | Aphids, whiteflies                 | Tomato and                              | 0                  | 12  | Only for plants growing in field                                   |
|        | Admire PRO                 |                                    | cucumber only in                        |                    |     | soil, potting media or mixes. <b>Do</b>                            |
|        |                            |                                    | production                              |                    |     | <b>not</b> apply to plants growing hydroponically or in rock wool, |
|        |                            |                                    | greenhouses.                            |                    |     | perlite or other soil-less mix. May                                |
|        |                            |                                    |   |                    |     | be applied as drench or  |
|        |                            |                                    |   |                    |     | chemigation system. Label notes                                    |
|        |                            |                                    |   |                    |     | possible repellent effect on                                       |
|        |                            |                                    |   |                    |     | bumble bees and some beneficials                                   |
|        |                            |                                    |   |                    |     | (Orius sp.)  |

Table E-6. Insecticides and Miticides Specifically Labeled for Use on Greenhouse Vegetables – continued next page

## E.3. Insect Control

Table E-6. Insecticides and Miticides Specifically Labeled for Use on Greenhouse Vegetables - continued

| IRAC  | Active  | Target Pests   | eled for Use on Greenhou. <b>Labeled Crops</b>   | PHI          | REI | Comments   |
|-------|---|--|--|--------------|-----|--|
| Group | Ingredient Product Name(s)  | Ü  | •  | (d)          | (h) |  |
| n/a   | iron phosphate<br>Sluggo-AG,<br>Escar-Go                                  | Slugs and snails   | All vegetables   | 0            | 0   | OMRI listed. Bait; scatter around plants or perimeter of plantings.  |
| 1B    | malathion<br>Gowan<br>Malathion 8F  | Japanese beetles,<br>thrips, onion<br>maggots  | Succulent beans,<br>cucumbers, eggplant,<br>lettuce, green and<br>bulb onions, sweet<br>corn, tomatoes (crops<br>vary depending on<br>label) | to 7         | 12  | See label for specific crops.  May be applied through a chemigation system.  |
| n/a   | paraffinic oils<br>Sunspray Ultra-<br>fine SuffOil-X                      | Aphids, two<br>spotted spider<br>mites, leafminers,<br>thrips, whitefly  | Tomato, pepper,<br>lettuce, cucurbits,<br>radish, squash, herbs,<br>spices   | 1            | 4   | <b>Do not</b> exceed 4 applications a growing season. Allow 2 w between applications.  |
| n/a   | potassium salts of<br>fatty acids<br>insecticidal soap<br>M-Pede          | Aphids; leafminer;<br>spider, broad and<br>russet mites;<br>thrips; whiteflies;<br>plant bugs;<br>leafhopper;<br>Powdery Mildew<br>(cucumber only) | Many vegetables (see<br>label for specifics),<br>herbs, spices   | 0            | 12  | Works well on whiteflies, mites<br>and aphids if coverage is good but<br>has no residual control. Note label<br>cautions about application<br>frequency, water quality and tank<br>mixing. OMRI listed |
| 3a    | pyrethrins Pyrenone Crop Spray, Pyronyl Crop Spray, PyGanic, Pyrethrum PT | All  | All vegetables, herbs, spices  | 0            | 12  | Pyrenone and Pyronyl include<br>PBO synergist;<br>PyGanic is OMRI listed.  |
| 21    | pyridaben<br>Sanmite  | Two spotted spider<br>mite, whiteflies,<br>leafhoppers,<br>European red mite,<br>some aphid<br>species, broad mite                                 | Tomatoes (PHI 2) and<br>Cucumbers<br>(PHI 1)   | 1<br>or<br>2 | 12  | Only 2 applications per crop per year. Allow 30 days between sequential applications.  |
| 7c    | <b>pyriproxyfen</b> Distance  | Whiteflies, aphids,<br>fungus gnats,<br>shoreflies   | Fruiting vegetables<br>(except non-bell<br>peppers)  | 1            | 12  | Insect growth regulator. <b>Do not</b> use on tomato varieties with mature fruit less than 1 inch in diameter. Spray, sprench or drench.   |
| n/a   | rosemary oil +<br>peppermint oil<br>Ecotec                                | Aphids, beetles,<br>mites, thrips, plant<br>bugs, others   | Many vegetables,<br>herbs, spices  | 0            | 0   | OMRI listed. Can be applied in drip for soil pests.  |
| 23    | spirotetramat<br>Kontos   | Aphids,<br>leafhoppers,<br>mealybugs,<br>psyllids, spider<br>mites, spittlebugs,<br>whiteflies   | Vegetable transplants<br>only (see label for list)   | -            | 24  | Apply as drench or via an irrigation system to plants in containers. Not for use in vegetable production.  |
| 4a    | thiamethoxam<br>Flagship 25WG   | Whiteflies,<br>leafhoppers,<br>Colorado potato<br>beetle, stinkbugs  | Fruiting vegetables and cucurbits  | -            | 12  | ONLY use for vegetable transplants intended for resale   |

## 3.4. Insect Pest and Mite Control for Chemigation

Table E-7. Insecticides with Labels for Chemigation Note: Read and understand all chemigation instructions on the label before use on any crop!

| Drip/trie                                     | ekle Systems  |
|---|---|
| azadirachtin (Aza-Direct or OLF)              | flupyradifurone (Sivanto Prime)                                 |
| chlorantraniliprole (Coragen, Vantacor)       | imidacloprid (Admire PRO or OLF)                                |
| clothianidin (Belay)                          | malathion (Malathion 8 Aquamul)                                 |
| cyantraniliprole (Verimark)                   | oxamyl (Vydate)   |
| diazinon (Diazinon)                           | rosemary oil + peppermint oil (Ecotec)                          |
| dimethoate (Dimate)                           | thiamethoxam (Platinum)   |
| dinotefuran (Venom)                           | thiamethoxam + chlorantraniliprole (Durivo)                     |
| Overhead and                                  | Sprinkler Systems   |
| abamectin (Agri-Mek onion only)               | lambda-cyhalothrin (Warrior II)                                 |
| acetamiprid (Assail 30SG)                     | lambda-cyhalothrin + chlorantraniliprole ( <b>potato only</b> ) |
| afidopyropen (Versys and Sefina)              | (Voliam Xpress)   |
| azadirachtin (Aza-Direct or OLF)              | lambda-cyhalothrin + thiamethoxam (Endigo ZC)                   |
| Bacillus thuringiensis (DiPel, XenTari)       | malathion (Malathion 8 Aquamul)                                 |
| beta-cyfluthrin (Baythroid XL)                | methomyl (green/bulb onions, potatoes only) (Lannate LV)        |
| bifenthrin (Capture or OLF)                   | novaluron (potatoes only) (Rimon)                               |
| bifenthrin + imidacloprid (Brigadier)         | permethrin (Pounce or OLF)                                      |
| carbaryl (Sevin or OLF)                       | propargite (sweet corn, potatoes only) (Comite)                 |
| chlorantraniliprole (Coragen, Vantacor)       | pymetrozine ( <b>potato only</b> ) (Fulfill)                    |
| clothianidin (Belay)                          | pyrifluquinazon (PQZ)   |
| cryolite (Kryocide)                           | pyrethrins (PyGanic)  |
| cyclaniliprole (Harvanta)                     | spinetoram (Radiant)  |
| cyfluthrin (Renounce, Tombstone or OLF)       | spinosad (Entrust, SpinTor)                                     |
| deltamethrin (Battalion)                      | spinosad + gamma-cyhalothrin (corn only) (Consero)              |
| diazinon (Diazinon)                           | spiromesifen (Oberon)   |
| dimethoate (Dimate or OLF)                    | spirotetramat (Movento)   |
| dinotefuran (Venom)                           | sulfoxaflor (Closer SC, potato only)                            |
| esfenvalerate (Asana)                         | thiamethoxam (Platinum, potato only) (Actara 25WDG)             |
| flonicamid (Beleaf)                           | thiamethoxam + chlorantraniliprole ( <b>potato only</b> )       |
| flupyradifurone (Sivanto Prime)               | (Voliam Flexi)  |
| gamma-cyhalothrin (Proaxis)                   | thiamethoxam + lambda-cyhalothrin (Endigo ZC)                   |
| imidacloprid (Admire PRO or OLF)              | tolfenpyrad (Torac)   |
| imidacloprid + beta-cyfluthrin (Leverage 2.7) | zeta-cypermethrin (Mustang Maxx)                                |
| indoxacarb (Avaunt, Avaunt eVo)               | zeta-cypermethrin + bifenthrin (Hero)                           |

## 4. Disease Control

# 4.1. Fungicide Mode of Action: Reducing the Risk of Fungicide Resistance Development

Pathogens may develop resistance to fungicides because of increased selection pressure with the intensive use of high-risk fungicides. High-risk fungicides may only kill susceptible individuals within a given population, while allowing resistant individuals to continue to reproduce and cause more disease. Use the practices outlined below to help reduce the chances for fungicide resistance development.

- **a.** Long and proper crop rotations with non-host crops will help break disease cycles and decrease the need for or overuse of specific fungicides. This is especially important for controlling soil-borne pathogens.
- **b.** Do NOT apply a fungicide at a higher or lower than recommended labeled rate.
- c. Fungicides are organized according to Fungicide Resistance Action Codes (FRAC codes), based on chemical structure (see Table E-8) and Mode of Action (MoA). Fungicides within a given FRAC code control pathogens in a similar manner and share the same risk for fungicide resistance development. Table E-10 lists commonly used fungicides and their FRAC codes.
- d. Some fungicides are referred to as high-risk fungicides because of their very specific MoA's and high risk for resistance development, for example, the DMI's (FRAC code 3) and the QoI's (FRAC code 11). Fungicides in high-risk codes (in bold in Table E-8 and in crop sections in chapter F) should be rotated and tank-mixed with broad spectrum, protectant fungicides to delay or reduce the potential for resistance development. All high-risk fungicides have seasonal application restrictions which should be followed precisely.
- e. Rotate as many fungicides from different FRAC codes as possible during the production season.
- **f.** If you feel control with a high-risk fungicide is no longer effective, stop using it and switch to fungicides with other MoA (*i.e.*, fungicides with other FRAC codes).

Table E-8. FRAC Codes and Corresponding Chemical Groups for Commonly Used Fungicides

| FRAC Code* | Chemical Group                      | FRAC Code* | Chemical Group                                 |  |  |  |  |
|------------|-------------------------------------|------------|--|--|--|--|--|
| P01        | Salicylic Acid Pathway              | 12         | phenylpyrroles                                 |  |  |  |  |
| P05        | Extract of Reynoutria sachalinensis | 13         | aryloxyquinoline                               |  |  |  |  |
| P07        | phosphonates; fosetyl-Al            | 14         | aromatic hydrocarbons                          |  |  |  |  |
| M01        | inorganic copper                    | 17         | hydroxylanilide                                |  |  |  |  |
| M02        | inorganic sulfur                    | 21         | quinone outside inhibitor (QiI)                |  |  |  |  |
| M03        | dithiocarbamate                     | 22         | benzamides (toluamides)                        |  |  |  |  |
| M04        | phthalimide                         | 27         | cyanoacetamideoxime                            |  |  |  |  |
| M05        | chloronitrile                       | 28         | carbamates                                     |  |  |  |  |
| 1          | benzimidazole                       | 29         | dinitroanilines                                |  |  |  |  |
| 2          | dicarboximide                       | 39         | quinazoline                                    |  |  |  |  |
| 3          | triazole                            | 40         | carboxylic acid amides                         |  |  |  |  |
| 4          | phenylamide                         | 43         | benzamides (acylpicolides) quinazoline         |  |  |  |  |
| 7          | carboxamide                         | 45         | triazolo-pyrimidylamine carboxylic acid amides |  |  |  |  |
| 9          | anilino-pyridines                   | 49         | piperidinyl-thiazole-isoxazolines              |  |  |  |  |
| 11         | quinone inside inhibitor (QoI)      | 50         | benzophenone triazolo-pyrimidylamine           |  |  |  |  |

<sup>\*</sup> FRAC Code in bold for fungicides with high risk for resistance development

## 4.2. How Biofungicides Work

Used with permission - Angela Madeiras and M. Bess Dicklow (Authors), University of Massachusetts, Amherst

Biofungicides are formulations of living organisms that are used to control the activity of plant pathogenic fungi and bacteria. The concept of biofungicides is based upon observations of natural processes where beneficial microorganisms, usually isolated from soil, hinder the activity of plant pathogens. Biocontrol microorganisms are free-living fungi, bacteria, or actinomycetes that are active in root, soil, and foliar environments. These microorganisms produce a wide range of antibiotic substances, parasitize other fungi, compete with other fungi,

and induce localized or systemic resistance in plants. The use of composts and suppressive growing medium, which both contain living microorganisms, to mitigate disease is another example of this disease management option.

- **Rhizosphere Competence** The most successful of the strains of biocontrol microorganisms exhibit rhizosphere competence, the ability to colonize and grow in association with plant roots. They can colonize entire root surfaces for several months. Here they effectively compete with plant pathogens for nutrients, infection sites, and space. Competition for glucose in the soil is involved in disease suppression. Biofungicide organisms also metabolize seed and root exudates that normally stimulate pathogen germination or zoospore attraction.
- Parasitism Parasitism, the ability of species to attack and consume plant pathogens, has been well studied. Mycoparasitism of biocontrol microorganisms includes directed growth, contact and binding, coiling of hyphae around the host fungus, penetration, and degradation. Production of cell wall degrading enzymes is almost always part of the process.
- Antibiosis Antibiosis occurs when one microorganism produces molecules that directly affect other organisms negatively by toxicity or growth inhibition. These compounds are called antibiotics and are commonly produced by a wide range of soil dwelling microorganisms in the course of their growth. A familiar antibiotic, streptomycin, is produced by *Streptomyces* species which are classified as actinomycetes or filamentous bacteria.
- Inducing Metabolic Changes An important mechanism of biocontrol microorganisms is the ability to induce metabolic changes in plants that increase their resistance to a wide range of plant pathogenic fungi and bacteria. Systemic Acquired Resistance (SAR) improves the plant response to pathogen attack by priming the production of plant defense compounds. This capacity to induce resistance to a wide range of diseases in a variety of plants appears to be widespread. Enhanced resistance is systemic because disease resistance occurs at sites distance from the location of the biocontrol microorganisms.
- Plant Growth Promotion A final way in which these organisms act is through plant growth promotion. Beneficial root-colonizing microorganisms promote plant growth and productivity. Many resistance-inducing fungi and bacteria promote both root and shoot growth in the absence of plant pathogens. When applied to growing media or as a seed treatment, some biofungicides can increase root development and improve drought resistance in some plants. Improvements in plant growth result from effects on soil microflora and direct effects on the plant. Biofungicides can also improve nutrient uptake (copper, phosphorous, iron, and manganese).

In the greenhouse industry, biofungicides are applied preventively to growth media or as a seed treatment for root and crown disease control and can be as effective as chemical fungicides. Biofungicides used for foliar disease management must be applied preventatively. Biofungicides are generally safer for growers, can be more persistent, and are sometimes less expensive than conventional fungicides.

The most effective uses of biofungicides are as a preventive treatment in growing media or as a seed treatment. They should be mixed into the growing media prior to planting or applied as a drench immediately after transplanting, making sure that the entire soil volume is treated. For foliar applications, the biofungicides must be in place before pathogen infection as their action is purely protective. They must be reapplied frequently both to protect new growth and to ensure that effective populations of the microorganisms are present. Because biofungicides consist of living organisms, they may have different storage, shelf life, and handling requirements than conventional fungicides. Most biofungicides have short reentry intervals (0-4 hours).

## 4.3. Disease Control in Seeds, Plant Growing Mix and Plant Beds

#### **Seed Treatment**

Seed treatment is essential to control seed-borne diseases in many transplanted crops. Failure to treat seed properly could lead to diseases in the plant bed that will reduce plant stands, or that are carried into the field at transplanting. Crop failure could result. Seed treatment is especially important for asparagus, broccoli, Brussels sprouts, cabbage, cauliflower, collards, eggplant, kale, kohlrabi, peppers, radish, and tomato.

Heat treatment of seeds is a non-chemical alternative to conventional chlorine treatments with the additional benefit of killing pathogens that may be found within the seed coat (*e.g.*, bacterial canker organism of tomatoes). Seed heat-treatment follows a strict time and temperature protocol and is best done with thermostatically controlled

#### E.4. Disease Control

water baths. Two baths are required: one for pre-heating and a second for the effective pathogen killing temperature. The initial pre-heat treatment is 10 minutes at 100°F (38°C). The effective temperature treatment and time in the second bath differ between crops; protocols for several important crops are listed in Table E-9.

Immediately after removal from the second bath, seeds should be rinsed with cool water to stop the heating process and dried on screen or paper. Seeds may be re-dusted with fungicide if desired. Pelleted seed is not recommended for heat treatment. Heat treat only seed that will be used during the current season. See crop sections for specific seed treatment recommendations.

Table E-9. Effective Seed Treatment Temperature Protocols (2nd Bath) for Pathogen Eradication

| Cuon   | Water Tempe | Minutes |         |
|--|-------------|---------|---------|
| Crop   | °F          | °C      | Minutes |
| Brussels sprouts, eggplant, spinach, cabbage, tomato                     | 122         | 50      | 25      |
| Broccoli, cauliflower, carrot, collard, kale, kohlrabi, rutabaga, turnip | 122         | 50      | 20      |
| Mustard, cress, radish   | 122         | 50      | 15      |
| Pepper   | 125         | 51      | 30      |
| Lettuce, celery, celeriac  | 118         | 48      | 30      |

#### **Disease Control in Plant Growing Mix**

For the best control of all soil-borne diseases, use the plant-growing mix described in Table R-4 or R-5. If this is not possible, use soil steaming or fumigation as described below.

#### **Disease Control in Plant Beds**

**Preplant: Soil steaming** is the only practice that ensures complete sterilization of soil. A temperature of 180°F (82°C) must be maintained throughout the entire mass of soil for a period of 30 minutes. **Soil fumigation** is also used to control disease. The following materials are suitable for small lots of soil:

- chloropicrin and metam-sodium (Vapam HL), see label for rates and instructions.

For larger areas, such as plant beds or seed beds, the following materials are suitable (see label for rates and instructions):

- chloropicrin
- metam-sodium (Vapam HL)
- Potassium N-methyldithiocarbamate (K-Pam HL)

Consul the Fumigation section in this chapter (section E 1.5.) for additional recommendations.

Note: The use of soil fumigants has become severely limited because of new restrictions. Check with your local county agricultural agent.

**Pre-and post-seeding treatments in transplant and greenhouse production:** See crop sections for seed treatment options and Table E-11. below for a list of selected fungicides for use in greenhouse production.

#### **Nematode Control**

See section E 1.6. Nematode Control.

## 4.4. Fungicides Registered for Vegetables

See Table E-10 "Commonly Used Fungicides Registered for Vegetables" on the following pages

#### Note:

- Table E-10 is not all inclusive; crop sections in chapter F Commodity Recommendations may include additional recommendations.
- Crop sections in chapter F should be consulted to ensure efficacy on specific pathogens.
- Guidelines for preventing fungicide resistance development can be found in section E 4.1.
  - "Fungicide Mode of Action: Reducing the Risk of Fungicide Resistance Development."

Table E-10. Commonly Used Fungicides Registered for Vegetables

X=fungicide is registered for the crop. The number next to X=PHI (days to harvest); if no number is present PHI=0 days (See also Table E-11. Selected Fungicides Labeled for Greenhouse Use).

|                             |                                 |                      |                         |   |                                      |              |                         | 1                        |  |                             |                     |                                      |  |
|-----------------------------|---------------------------------|----------------------|-------------------------|---|--------------------------------------|--------------|-------------------------|--------------------------|--|-----------------------------|---------------------|--------------------------------------|--|
| Fungicides                  | Actigard (acibenzolar-S-methyl) | Aliette (fosetyl A1) | Aproach (picoxystrobin) | Aprovia Top (difenoconazole + benzovindiflupyr) | Ariston (chlorothalonil + cymoxanil) | azoxystrobin | Cabrio (pyraclostrobin) | Cannonball (fludioxonil) | Catamaran (chlorothalonil + phosphite) | chlorothalonil <sup>a</sup> | Curzate (cymoxanil) | Dexter Max (azoxystrobin + mancozeb) | Elatus (azoxystrobin + benzovindiflupyr) |
| FRAC Code(s)                | P01                             | 33                   | 11                      | 3+<br>7   | M05<br>+ 27                          | 11           | 11                      | 12                       | M05+<br>P07                            | M05                         | 27                  | 11 +<br>M03                          | 11+<br>7                                 |
| Acporague                   |                                 | X110                 |                         |   |                                      | X100         |                         |                          |  | V100                        |                     | X180                                 |  |
| Asparagus Pages Span        | -                               | A110                 | V14                     | V14   |                                      | X100         |                         | X7                       | -                                      | X190<br>X7                  | -                   | A100                                 |  |
| Beans, Snap                 |                                 |                      | X14                     | X14   |                                      |              |                         |                          | 1                                      |                             | 1                   | 1                                    |  |
| Beans, Lima                 |                                 |                      | X14                     | X14   |                                      | X            | 37                      | X7                       |  | X14                         |                     |                                      |  |
| Beets                       | 377                             | 77.0                 |                         |   |                                      | X            | X                       |                          |  | 377                         |                     |                                      |  |
| Broccoli                    | X7                              | X3                   |                         |   |                                      | X            | X                       |                          |  | X7                          |                     |                                      |  |
| Carrots                     |                                 | 770                  |                         |   |                                      | X            | X                       | **                       |  | X                           |                     |                                      |  |
| Celery                      |                                 | X3                   |                         |   |                                      | X            | X                       | X                        |  | X7                          |                     |                                      |  |
| Chinese Cabbage             | X7                              | X3                   |                         |   |                                      | X            | X                       |                          |  | X7                          |                     |                                      |  |
| Cole Crops                  | X7                              | X3                   |                         |   |                                      | X            | X                       |                          |  | X7                          |                     |                                      |  |
| Cucumbers                   | X                               | X                    |                         | X   | X3                                   | X1           | X                       |                          |  | X                           | X3                  |                                      |  |
| Eggplants                   |                                 |                      |                         | X   |                                      | X            | X                       |                          |  | X3                          |                     |                                      |  |
| Garlic                      | X7                              |                      |                         |   |                                      | X            | X7                      | X7                       |  | X7                          |                     |                                      |  |
| Greens, Mustard             | X7                              | X3                   |                         |   |                                      | X            | X                       |                          |  |                             |                     |                                      |  |
| Greens, Turnip              | X7                              |                      |                         |   |                                      | X            |                         |                          |  |                             |                     |                                      |  |
| Horseradish                 |                                 |                      |                         |   |                                      | X            | X                       |                          |  | X14                         |                     |                                      |  |
| Leeks                       |                                 |                      |                         |   |                                      | X            | X7                      | X7                       |  | X14                         |                     |                                      |  |
| Lettuce                     | X7                              | X3                   |                         |   |                                      | X            | X                       | X                        |  |                             | X3                  |                                      |  |
| Muskmelons                  | X                               | X                    |                         | X   | X3                                   | X1           | X                       | X14                      |  | X                           | X3                  |                                      |  |
| Okra                        |                                 |                      |                         | X   |                                      | X            |                         |                          |  | X3                          |                     |                                      |  |
| Onions, Dry                 | X7                              | X7                   |                         |   |                                      | X            | X7                      | X7                       |  | X14                         |                     |                                      |  |
| Onions, Green               |                                 | X7                   |                         |   |                                      | X            | X7                      | X7                       |  | X14                         |                     |                                      |  |
| Parsley                     |                                 | X                    |                         |   |                                      | X            | X                       | X                        |  |                             |                     |                                      |  |
| Parsnips                    |                                 |                      |                         |   |                                      | X            | X                       |                          |  | X10                         |                     |                                      |  |
| Peas                        |                                 |                      |                         | X14   |                                      | X            |                         |                          |  |                             |                     |                                      |  |
| Peppers                     | X14                             |                      |                         | X   |                                      | X            | X                       |                          |  | X3                          |                     |                                      |  |
| Potatoes                    |                                 |                      |                         |   |                                      | X14          |                         |                          |  | X7                          | X14                 |                                      | X14                                      |
| Pumpkin/Winter Squash       | X                               | X                    |                         | X   | X3                                   | X1           | X                       |                          |  | X                           | X3                  |                                      |  |
| Radish                      |                                 |                      |                         |   |                                      | X            | X                       |                          |  |                             |                     |                                      |  |
| Spinach                     | X7                              | X3                   |                         |   |                                      | X            | X                       | X                        |  |                             | X1                  |                                      |  |
| Squash, Summer              | X                               | X                    |                         | X   | X3                                   | X1           | X                       |                          |  | X                           | X3                  |                                      |  |
| Strawberries                | X                               | X                    |                         |   |                                      | X            | X                       |                          |  |                             |                     |                                      |  |
| Sweet Corn                  |                                 |                      | X7                      |   |                                      | X7           |                         |                          |  | X14                         |                     | X7                                   |  |
| Sweet Potatoes              |                                 |                      |                         | X14   |                                      | X            |                         |                          |  |                             |                     |                                      |  |
| Tomatoes                    | X14                             | X14                  |                         | X   |                                      | X            | X                       |                          | X0/4                                   | X                           | X3                  | 1                                    |  |
| Watermelon                  | X                               | X                    |                         | X   | X3                                   | X1           | X                       | X14                      |  | X                           | X3                  |                                      |  |
| Superscripts: a-seed treatm |                                 |                      | 1 1 77                  |   |                                      |              |                         |                          | G 16                                   |                             |                     | / 4 1.                               | 1 1 '                                    |

Superscripts: a=seed treatment or soil use only, b=Ultra Flourish is not labeled on these crops, c=Sulfur rates above 4 lb/A applied during high temperatures may cause crop injury, d=Only in DE, PA, MD, and VA, e=See label for PHI.

Table E-10. - continued next page.

## E.4. Disease Control

Table E-10. Commonly Used Fungicides Registered for Vegetables - continued

X=fungicide is registered for the crop. The number next to X=PHI (days to harvest); if no number is present PHI=0 days (See also Table E-11. Selected Fungicides Labeled for Greenhouse Use).

| TIII=0 days (See also       | r dore L   | 2 11. 50          | recteu                    | i angio                       | raes Da                 | ocica i              | 01 0100            | omino di se                                      | 050).  |  |   |   |  |
|-----------------------------|--|-------------------|---------------------------|-------------------------------|-------------------------|----------------------|--------------------|--|--|--|---|---|--|
| Fungicides                  | Elumin (ethaboxam)                               | Endura (boscalid) | Fixed copper <sup>a</sup> | Flint Extra (trifloxystrobin) | Fontelis (penthiopyrad) | Forum (dimethomorph) | Gatten (flutianil) | Gavel (zoxamide + mancozeb)                      | Gem (trifloxystrobin)                            | Headline (pyraclostrobin)                        | Headline AMP (pyraclostrobin+metconazole) | Inspire Super (difenoconazole + cyprodonil) | iprodione  |
| FRAC Code(s)                | 22   | 7                 | M01                       | 11                            | 7                       | 40                   | U13                | 22 +<br>M03                                      | 11   | 11   | 11 + 3                                    | 3+<br>9                                     | 2  |
| Asparagus                   |  |                   |                           |                               |                         |                      |                    |  |  |  |   |   |  |
| Beans, Snap                 |  | X7                | X                         |                               | X                       |                      |                    |  |  | X7   |   |   | Xe   |
| Beans, Lima                 |  | X7                | X                         |                               | X                       | X7                   |                    |  |  | X7   |   |   | Xe   |
| Beets                       |  | 117               | X                         | X7                            | X                       | 217                  |                    |  | X7   | 117  |   |   | - 11   |
| Broccoli                    |  | X                 | X                         | 21.7                          | X                       | X7                   |                    |  | 21.7   |  |   | X7  | X  |
| Carrots                     |  | X                 | X                         |                               | X                       | 21.7                 |                    |  | X7   |  |   | 21.7  | X  |
| Celery                      |  | X                 | X                         |                               | X3                      | X7                   |                    |  | X7   |  |   |   | 71   |
| Chinese Cabbage             |  | X                 | X                         |                               | X                       | X7                   |                    |  | 21.7   |  |   | X7  |  |
| Cole Crops                  |  | X14               | X<br>X                    |                               | X                       | X7                   |                    |  |  |  |   | X7  | 1  |
| Cucumbers                   | X2   | X                 | X                         |                               | X1                      | X5                   | X                  | X5   |  |  |   | X7  |  |
| Eggplants                   | AZ   | X                 | X                         |                               | X                       | X5                   | Λ                  | AJ   | X3   |  |   | X   | 1  |
| Garlic                      |  | X7                | X                         |                               | X3                      | X5                   |                    | X7   | AS   |  |   | X7  | X  |
| Greens, Mustard             |  | X14               | V                         |                               | V                       | X7                   |                    | Λ/   |  |  |   | X7  | Λ  |
| Greens, Turnip              |  | A14               | X                         |                               | X                       | X7                   |                    |  |  |  |   | X7  |  |
| Horseradish                 |  | X                 | Λ                         |                               | X                       | Λ/                   |                    |  | X7   |  |   | Λ/  | <del> </del>                                     |
| Leeks                       |  | X7                | X                         |                               | X3                      | X5                   |                    |  | Λ/   |  |   | X7  | <del> </del>                                     |
| Lettuce                     |  | X14               | X                         |                               | X3                      | X7                   |                    |  |  |  |   | Λ/  | X14  |
|                             | va   |                   | V                         |                               | X1                      | X5                   | v                  | V5   |  |  |   | V7  | A14  |
| Muskmelons                  | X2   | X                 | X                         |                               | X                       | AJ                   | X                  | X5   |  |  |   | X7  | 1  |
| Okra Onions, Dry            |  | X7                | X                         |                               | X3                      | X5                   |                    | X7   |  |  |   | X7  | X7   |
| Onions, Green               |  | X7                | X                         |                               | X3                      | X5                   |                    | X7   |  |  |   | X14   | Λ/   |
| Parsley                     | <del>                                     </del> | X14               | X                         |                               | X3                      | X7                   |                    | Δ/   | <del>                                     </del> | <del>                                     </del> |   | Λ14   |  |
| Parsnips                    |  | Λ14               | Λ                         | X7                            | AS                      | Λ/                   |                    |  | X7   |  |   |   | -  |
| Parsilips Peas              | <del>                                     </del> | X21               | X                         | Δ/                            | X                       |                      |                    | <del>                                     </del> | Λ/   | X7   |   |   |  |
| Peppers                     |  | X                 | X                         |                               | X                       | X5                   | 1                  |  | X3   | Λ/   | 1   | X   |  |
| Potatoes                    | <del>                                     </del> | X10               | X                         | X7                            | Λ                       | X5                   |                    | X14 <sup>d</sup>                                 | X7   | X3   |   | Λ   | X14  |
| Pumpkin/Winter Squash       | X2   | X                 | X                         | Δ/                            | X1                      | X5                   | 1                  | X14"   | Δ/   | AJ   | 1   | X7  | Λ14  |
| Radish                      | 114  | Λ                 | Λ                         |                               | X                       | AJ                   | 1                  | AJ   |  |  | 1   | 11/   | -  |
| Spinach                     | -  | -                 | X                         |                               | X3                      | X7                   | -                  | -  | -  | -  | -   | -   | <del>                                     </del> |
| Squash, Summer              | X2   | X                 | X                         |                               | X1                      | X5                   | X                  | X5   | <del>                                     </del> | <del>                                     </del> |   | X7  | <del>                                     </del> |
| Strawberries                | 112  | 71                | X                         | X                             | X                       | 113                  | 71                 | 213  | <del>                                     </del> | <del>                                     </del> |   | 21/   | Xe   |
| Sweet Corn                  | <del>                                     </del> |                   | X                         | /1                            |                         |                      |                    | <del>                                     </del> | <del>                                     </del> | X7   | X7  |   | - 11   |
| Sweet Com Sweet Potatoes    | X2   | X10               |                           |                               |                         |                      |                    | <del>                                     </del> | <del>                                     </del> | X3   | 21/                                       |   | <del>                                     </del> |
| Tomatoes                    | 114  | X                 | X                         |                               | X                       | X5                   | -                  | X5   | X3   | 113  | -   | X   | +  |
| Watermelon                  | X2   | X                 | X                         |                               | X1                      | X5                   | -                  | X5   | 113  | <del>                                     </del> | -   | X7  | +  |
| Superscripts: a—seed treatm |  |                   |                           | . 51                          |                         |                      | 1 1                |  | C 16   |  | 4 11                                      |   | <u> </u>   |

Superscripts: a=seed treatment or soil use only, b=Ultra Flourish is not labeled on these crops, c=Sulfur rates above 4 lb/A applied during high temperatures may cause crop injury, d=Only in DE, PA, MD, and VA, e=See label for PHI. *Table E-10. - continued next page*.

Table E-10. Commonly Used Fungicides Registered for Vegetables - continued

X=fungicide is registered for the crop. The number next to X=PHI (days to harvest); if no number is present PHI=0 days (See also Table E-11. Selected Fungicides Labeled for Greenhouse Use).

|                                |  |  |  |                       | <u> </u>         |   |   |           |   |  |                   |  |   |  |
|--------------------------------|--|--|--|-----------------------|------------------|---|---|-----------|---|--|-------------------|--|---|--|
| Fungicides                     | Luna Experience (fluopyram + tebuconazole) | Luna Sensation (fluopyram + trifloxystrobin) | Luna Tranquility (fluopyram + pyrimethanil)      | Magister (fenazaquin) | mancozeb         | ManKocide (mancozeb + copper hydroxide) | Merivon (fluxapyroxad + pyraclostrobin) | metalaxyl | Miravis Neo (propiconazole + pydiflumetofen + azoxystrobin) | Miravis Prime (pydiflumetofen + fludioxonil) | Omega (fluazinam) | Orondis Gold (oxathiapiprolin + mefenoxam) | Orondis Opti (oxathiapiprolin + chlorothalonil) | Orondis Ultra (oxathiapiprolin + mandipropamid)  |
| FRAC Code(s)                   | 7 +  | 7 +  | 7 +  | 39                    | M03              | M03+                                    | 7 +                                     | 4         | 3+7   | 7 +  | 29                | 49 +                                       | 49 +  | 49 +   |
| Crop                           | 3  | 11   | 9  |                       |                  | M01                                     | 11                                      |           | + 11  | 12   |                   | 4  | M05   | 40   |
| Asparagus                      |  |  |  |                       | X180             |   |   | X         |   |  |                   | Xe   |   |  |
| Beans, Snap                    |  |  |  |                       |                  |   |   | X         |   |  | X14               |  |   |  |
| Beans, Lima                    |  |  |  |                       |                  |   |   | X         | X14   |  | X30               |  |   |  |
| Beets                          |  |  | X7   |                       |                  |   | X7                                      | X         |   | X7   |                   |  |   |  |
| Broccoli                       |  |  |  |                       |                  |   |   | X         |   |  | X50               |  |   |  |
| Carrots                        |  | X7   |  |                       |                  |   | X7                                      | X         |   | X7   | X7                |  |   |  |
| Celery                         |  |  |  |                       |                  |   | X1                                      | X         |   | X7   |                   |  |   |  |
| Chinese Cabbage                |  |  |  |                       |                  |   |   | X         |   |  | X20               |  |   |  |
| Cole Crops                     |  |  |  |                       |                  |   |   | X         |   |  | X20               |  | Xe  | Xe   |
| Cucumbers                      | X7   |  |  | X3                    | X5               |   | X                                       | X         |   | X1   |                   |  | Xe  | Xe   |
| Eggplants                      |  |  |  |                       |                  |   |   | X         |   | X0   | X30               | Xe   |   |  |
| Garlic                         |  |  |  |                       | X7               |   | X7                                      | X         |   |  | X7                |  |   | Xe   |
| Greens, Mustard                |  |  |  |                       |                  |   |   |           |   | X7   | X20               |  |   | Xe   |
| Greens, Turnip                 |  |  |  |                       |                  |   |   |           |   | X7   | X20               |  |   | Xe   |
| Horseradish                    |  |  |  |                       |                  |   | X7                                      | X         |   | X7   |                   |  |   |  |
| Leeks                          | X7   |  | X7   |                       |                  |   | X7                                      | X         |   |  |                   |  | Xe  |  |
| Lettuce                        |  |  |  |                       |                  |   | X1                                      | X         |   | X0   | X30               | Xe   |   | X  |
| Muskmelons                     | X7   | X  |  | X3                    | X5               |   | X                                       | X         |   | X1   | X30               |  | Xe  | X  |
| Okra                           |  |  |  |                       |                  |   |   |           |   |  | X30               |  |   |  |
| Onions, Dry                    |  |  | X7   |                       | X7               | X5                                      | X7                                      | X         |   |  | X7                |  | Xe  | ļ  |
| Onions, Green                  |  |  | X7   |                       |                  | X5                                      | X7                                      | X         |   |  |                   |  | Xe  | ļ  |
| Parsley                        |  | l  |  |                       |                  |   | X1                                      | X         |   | X7   |                   | Xe   |   | -  |
| Parsnips                       |  | X7   | X7   |                       | 1                |   | X7                                      | X         |   |  |                   |  |   | -  |
| Peas                           | -  | ļ  | 1  |                       |                  |   |   | X         |   |  | T700              | 770  |   | <b> </b>   |
| Peppers                        |  | <b> </b>                                     | 375  | <u> </u>              | 371.18           |   |   | X         |   |  | X30               | Xe   | 370   | 37   |
| Potatoes                       | VZ   | -  | X7   | V2                    | X14 <sup>d</sup> |   | v                                       | X         | 1   | V1   | X14               | <b>V</b> e                                 | X <sup>e</sup>                                  | X  |
| Pumpkin/Winter Squash          | X7   | -  | V7   | X3                    |                  |   | X                                       | X         |   | X1   |                   | Xe   | X°  | X  |
| Radish                         |  | -  | X7   |                       | 1                |   | X7                                      | X         |   | v  |                   | <b>V</b> e                                 |   |  |
| Spinach Summer                 | V7   | <b> </b>                                     | <del>                                     </del> | V2                    | V5               |   | X1                                      | X         | -   | X  |                   | X <sup>e</sup>                             | Xe  | v  |
| Squash, Summer<br>Strawberries | X7   | v  | V7   | X3                    | X5               |   | X                                       | X         | -   | X1<br>X0                                     |                   | X <sup>e</sup>                             | Λ   | X  |
| Sweet Corn                     | -  | X  | X7   |                       | X7               |   | Λ                                       | 1         | X14   | Λυ   |                   | Λ΄   |   | <del>                                     </del> |
| Sweet Corn Sweet Potatoes      |  |  | <del>                                     </del> |                       | Λ/               |   |   | X         | Λ14   |  |                   | 1  |   | <del>                                     </del> |
| Tomatoes                       | 1  |  | 1  |                       | X5               | X5                                      |   | X         | 1   |  |                   | 1  | Xe  | X  |
| Watermelon                     | X7   | X  | <del>                                     </del> | X3                    | X5               | AJ                                      | X                                       | X         | 1   | X1   | X30               | 1  | Xe  | X  |
| Superscripts: a-seed treatm    |  |  | <u> </u>   |                       |                  |   |   |           |   | ulfur ro                                     |                   | 4 11 /4                                    |   |  |

Superscripts: a=seed treatment or soil use only, b=Ultra Flourish is not labeled on these crops, c=Sulfur rates above 4 lb/A applied during high temperatures may cause crop injury, d=Only in DE, PA, MD, and VA, e=See label for PHI.

Table E-10. - continued next page

## E.4. Disease Control

Table E-10. Commonly Used Fungicides Registered for Vegetables - continued

X=fungicide is registered for the crop. The number next to X=PHI (days to harvest); if no number is present PHI=0 days (See also Table E-11. Selected Fungicides Labeled for Greenhouse Use).

| rni–0 days (See also        | Table L                   | 2-11. BC          | iccica                  | Tungic                      | ides La                                 | ocica i                              | or Gree                | Jinouse                   | osc).         |  |   |                     |   |
|-----------------------------|---------------------------|-------------------|-------------------------|-----------------------------|---|--------------------------------------|------------------------|---------------------------|---------------|--|---|---------------------|---|
| Fungicides                  | phosphonates <sup>a</sup> | Polyram (metiram) | Presidio (fluopicolide) | Previcur Flex (propamocarb) | Priaxor (fluxapyroxad + pyraclostrobin) | Pristine (pyraclostrobin + boscalid) | Procure (triflumizole) | Proline (prothioconazole) | propiconazole | Quadris Opti (azoxystrobin + chlorothalonil) | Quadris Top (difenoconazole + azoxystrobin) | Quash (metconazole) | Quilt Xcel (propiconazole + azoxystrobin) |
| FRAC Code(s)                | P07                       | M03               | 43                      | 28                          | 7 +<br>11                               | 11 +<br>7                            | 3                      | 3                         | 3             | 11 +<br>M05                                  | 3 +<br>11                                   | 3                   | 3 +<br>11                                 |
| Asparagus                   |                           |                   |                         |                             |   |                                      |                        |                           |               |  |   |                     | +   |
| Beans, Snap                 | X                         |                   |                         | <u> </u>                    | X7                                      |                                      |                        |                           | X7            |  |   |                     | X7  |
| Beans, Lima                 | X                         |                   | <u> </u>                | <u> </u>                    | X7                                      | <u> </u>                             |                        |                           | X7            | X14  |   |                     | X7  |
| Beets                       | Λ                         |                   | X7                      |                             | Α1                                      |                                      |                        |                           | X14           | A14  |   |                     | Α/  |
| Broccoli                    | X                         |                   | X2                      |                             | Х3                                      |                                      | X1                     |                           | Λ14           |  | X1  |                     | +   |
| Carrots                     | Λ                         |                   | X7                      |                             | AS                                      | X                                    | ΛI                     |                           | X14           | X  | X7  |                     | X14                                       |
| Celery                      | X                         |                   | X2                      |                             |   | X                                    |                        |                           | X14<br>X14    | X7   | Λ/  |                     | X14<br>X14                                |
| Chinese Cabbage             |                           |                   |                         |                             | V2                                      | Λ                                    | V1                     |                           | A14           | Λ/   | V1  |                     | Λ14                                       |
|                             | X                         |                   | X2                      |                             | X3                                      |                                      | X1                     |                           |               |  | X1  |                     | +   |
| Cole Crops                  | X<br>X                    |                   | X2                      | 3/2                         | X3                                      | 37                                   | X1                     | 3/7                       |               | 37.1   | X1  |                     | +   |
| Cucumbers                   | X                         |                   | X2                      | X2                          | 37                                      | X                                    | X                      | X7                        |               | X1   | X1<br>X                                     |                     | +   |
| Eggplants                   | X                         |                   | X2                      |                             | X                                       | N/T                                  |                        |                           | 3714          | N/T  | X   |                     | 371.4                                     |
| Garlic                      | X                         |                   | 370                     |                             | 77.0                                    | X7                                   | 371                    |                           | X14           | X7   | X7  |                     | X14                                       |
| Greens, Mustard             | X                         |                   | X2                      |                             | X3                                      |                                      | X1                     |                           |               |  | X1  |                     | _   |
| Greens, Turnip              | X                         |                   | ***                     |                             | X3                                      |                                      | X1                     |                           |               |  | X1  |                     | +   |
| Horseradish                 |                           |                   | X7                      |                             |   |                                      |                        |                           |               |  |   |                     |   |
| Leeks                       | X                         |                   |                         |                             |   | X7                                   |                        |                           | X14           | X14  | X7  |                     | X   |
| Lettuce                     | X                         |                   | X2                      | X2                          |   |                                      | X                      |                           |               |  |   |                     | _   |
| Muskmelons                  | X                         |                   | X2                      | X2                          |   | X                                    | X                      | X7                        |               | X1   | X1  |                     |   |
| Okra                        |                           |                   |                         |                             |   |                                      |                        |                           |               |  |   |                     |   |
| Onions, Dry                 | X                         |                   |                         |                             |   | X7                                   |                        |                           | X14           | X7   | X7  |                     | X14                                       |
| Onions, Green               | X                         |                   |                         |                             |   | X7                                   |                        |                           | X14           | X14  | X7  |                     | X   |
| Parsley                     | X                         |                   | X2                      |                             |   |                                      | X                      |                           | X14           |  |   |                     |   |
| Parsnips                    |                           |                   | X7                      |                             |   |                                      |                        |                           |               |  |   |                     |   |
| Peas                        | X                         |                   |                         |                             | X7                                      |                                      | <u> </u>               | X7                        |               |  |   | <u> </u>            | 1   |
| Peppers                     | X                         |                   | X2                      | X5                          | X                                       |                                      | ļ                      | ļ                         |               |  | X   | ļ                   | 1   |
| Potatoes                    | X                         | X14               |                         | X14                         | X7                                      |                                      |                        |                           |               | X14  | X14   | X1                  |   |
| Pumpkin/Winter Squash       | X                         |                   | X2                      | X2                          |   | X                                    | X                      | X7                        |               | X1   | X1  | <u> </u>            | 1   |
| Radish                      |                           |                   | X7                      |                             |   |                                      | <u> </u>               |                           |               |  |   | <u> </u>            | 1   |
| Spinach                     | X                         |                   | X2                      |                             |   |                                      | <b></b>                | ļ                         |               |  |   | ļ                   |   |
| Squash, Summer              | X                         |                   | X2                      | X2                          |   | X                                    | X                      | X7                        |               | X1   | X1  |                     |   |
| Strawberries                |                           |                   |                         |                             |   | X                                    | X1                     |                           | X             |  | X   |                     | X   |
| Sweet Corn                  |                           |                   |                         |                             | X7                                      |                                      |                        |                           | X14           |  |   |                     | X14                                       |
| Sweet Potatoes              |                           |                   | X7                      |                             |   |                                      |                        |                           |               |  | X14   | X1                  |   |
| Tomatoes                    | X                         |                   | X2                      | X5                          | X                                       |                                      |                        |                           |               | X  | X   |                     |   |
| Watermelon                  | X                         |                   | X2                      | X2                          |   | X                                    | X                      | X7                        |               | X1   | X1  |                     |   |
| Superscripts: a=seed treatm | ant or so                 | il uso on         | lv. b_I II4             | ma Elana                    | ich ic not                              | labalad                              | on those               | 20000                     | Culfum m      | otos obor                                    | 10 / 1h / A                                 | ommlie d            |   |

Superscripts: a=seed treatment or soil use only, b=Ultra Flourish is not labeled on these crops, c=Sulfur rates above 4 lb/A applied during high temperatures may cause crop injury, d=Only in DE, PA, MD, and VA, e=See label for PHI. *Table E-10. - continued next page.* 

Table E-10. Commonly Used Fungicides Registered for Vegetables - continued

X=fungicide is registered for the crop. The number next to X=PHI (days to harvest); if no number is present PHI=0 days (See also Table E-11. Selected Fungicides Labeled for Greenhouse Use).

|                             | 1                    | 1                    |                     |                     |                       | 1  |                    |  |   |  |  |                      |  |
|-----------------------------|----------------------|----------------------|---------------------|---------------------|-----------------------|--|--------------------|--|---|--|--|----------------------|--|
| Fungicides                  | Quintec (quinoxyfen) | Rally (myclobutanil) | Ranman (cyazofamid) | Reason (fenamidone) | Revus (mandipropamid) | Revus Top (mandipropamid + difenoconazole) | Rhyme (flutriafol) | Ridomil Gold, Ultra Flourish (mefenoxam) | Ridomil Gold Bravo (mefenoxam + chlorothalonil) | Ridomil Gold Copper (mefenoxam + copper) | Ridomil Gold MZ (mefenoxam + mancozeb) | Scala (pyrimethanil) | Stratego (propiconazole + trifloxystrobin) |
| FRAC Code(s)                | 13                   | 3                    | 21                  | 11                  | 40                    | 3 +<br>40                                  | 3                  | 4  | 4+<br>M05                                       | 4+<br>M01                                | 4+<br>M03                              | 9                    | 3 +<br>11                                  |
| Стор                        |                      |                      |                     |                     |                       | 40   |                    |  | WIOS  | MOT                                      | WIUS                                   |                      | 11   |
| Asparagus                   |                      | X180                 |                     |                     |                       |  |                    | X  |   |  |  |                      |  |
| Beans, Snap                 |                      | X                    | X                   | X3                  | X1                    |  |                    | Xb                                       |   | X7                                       |  |                      |  |
| Beans, Lima                 |                      |                      | X                   | X3                  |                       |  |                    | Xb                                       |   | X3                                       |  |                      |  |
| Beets                       |                      |                      |                     | X14                 |                       |  |                    | X  |   |  |  |                      |  |
| Broccoli                    |                      |                      | X                   | X2                  | X1                    |  |                    | X <sup>b</sup>                           | X7  |  |  |                      |  |
| Carrots                     |                      |                      | X14                 | X14                 |                       |  |                    | Xb                                       | X7  | X7                                       |  |                      |  |
| Celery                      |                      |                      |                     | X2                  | X1                    |  | X7                 | X  |   |  |  |                      |  |
| Chinese Cabbage             |                      |                      | X                   | X2                  | X1                    |  |                    | Xb                                       | X7  |  |  |                      |  |
| Cole Crops                  |                      |                      | X                   | X2                  | X1                    |  |                    | X  | X7  |  |  |                      |  |
| Cucumbers                   |                      | X                    | X                   | X14                 | X                     |  | X                  | X  | X   | X5                                       | X5                                     |                      |  |
| Eggplants                   | X3                   | X                    | X                   | X14                 | X                     |  |                    | X  |   |  |  |                      |  |
| Garlic                      |                      |                      |                     | X7                  | X7                    |  |                    | Xa                                       | X7  | X10                                      | X7                                     | X7                   |  |
| Greens, Mustard             |                      |                      | X                   | X2                  | X1                    |  |                    | Xb                                       |   |  |  |                      |  |
| Greens, Turnip              |                      |                      | X                   | X2                  | X1                    |  |                    | Xb                                       |   |  |  |                      |  |
| Horseradish                 |                      |                      |                     | X14                 |                       |  |                    | Xa                                       |   |  |  |                      |  |
| Leeks                       |                      |                      |                     | X7                  | X7                    |  |                    | X  | X14   | X10                                      | X7                                     | X7                   |  |
| Lettuce                     | X1                   | X3                   | X                   | X2                  | X1                    |  | X7                 | Xa                                       |   |  |  |                      |  |
| Muskmelons                  | X3                   | X                    | X                   | X14                 | X                     |  | X                  | X  | X   | X5                                       | X5                                     |                      |  |
| Okra                        | 110                  | X                    | X                   | X14                 | X                     |  |                    |  |   | 110                                      | 110                                    |                      |  |
| Onions, Dry                 |                      |                      |                     | X7                  | X7                    |  |                    | X  | X7  | X10                                      | X7                                     | X7                   |  |
| Onions, Green               |                      |                      |                     | X7                  | X7                    |  |                    | X  | X14   | X7                                       | 117                                    | X7                   |  |
| Parsley                     |                      |                      | X                   | X2                  | X1                    |  | X7                 | X  |   |  |  |                      |  |
| Parsnips                    |                      |                      |                     | X14                 |                       |  |                    | X  |   |  |  |                      |  |
| Peas                        |                      |                      |                     |                     |                       |  |                    | Xb                                       |   |  |  |                      |  |
| Peppers                     | X3                   | X                    | X                   | X14                 | X                     |  |                    | X  |   | X7                                       |  |                      |  |
| Potatoes                    | 120                  | 1                    | X7                  | X14                 | 1                     | X14  |                    | X  | X14   | X14                                      | X14                                    | X7                   |  |
| Pumpkin/Winter Squash       | X3                   | X                    | X                   | X14                 | X                     | 1221                                       | X                  | X  | X   | X5                                       | 1211                                   | 1/                   |  |
| Radish                      |                      |                      |                     | X14                 |                       |  |                    | X  |   | X7                                       |  |                      |  |
| Spinach                     |                      |                      | X                   | X2                  | X1                    |  |                    | X  |   | X3                                       |  |                      |  |
| Squash, Summer              |                      | X                    | X                   | X14                 | X                     |  | X                  | X  | X   | X5                                       | X5                                     |                      |  |
| Strawberries                | X1                   | X                    |                     | 1221                | †                     |  |                    | X  | 1   | 120                                      | 120                                    | X1                   |  |
| Sweet Corn                  | 411                  |                      |                     | <u> </u>            | <u> </u>              |  |                    | 11                                       |   |  |  | 111                  | X14  |
| Sweet Potatoes              |                      |                      | X7                  | X14                 | <u> </u>              |  |                    | X  |   |  |  | X7                   | 23.17                                      |
| Tomatoes                    | X3                   | X                    | X                   | X14<br>X14          |                       | X1   |                    | X  | X5  | X14                                      | X5                                     | X1                   |  |
| Watermelon                  | X3                   | X                    | X                   | X14<br>X14          | X                     | 211  | X                  | X  | X   | X14<br>X5                                | X5                                     | 211                  |  |
| Superscripts: a-seed treatm |                      |                      |                     |                     |                       |  |                    |  |   |  |  | L                    |  |

Superscripts: a=seed treatment or soil use only, b=Ultra Flourish is not labeled on these crops, c=Sulfur rates above 4 lb/A applied during high temperatures may cause crop injury, d=Only in DE, PA, MD, and VA, e=See label for PHI. *Table E-10. - continued next page.* 

#### E.4. Disease Control

Table E-10. Commonly Used Fungicides Registered for Vegetables - continued

X=fungicide is registered for the crop. The number next to X=PHI (days to harvest); if no number is present PHI=0 days (See also Table E-11. Selected Fungicides Labeled for Greenhouse Use).

| FHI=0 days (See also         | I abic I  | 7-11. DC                          | rected                         | ungic        | iucs La          | .ocica i           | or Gree              | imouse                                   | Osc).                 |   |                       | ,                                    | ,                                 |
|------------------------------|-----------|-----------------------------------|--------------------------------|--------------|------------------|--------------------|----------------------|--|-----------------------|---|-----------------------|--------------------------------------|-----------------------------------|
| Fungicides                   | Sulfur ce | Switch (cyprodinil + fludioxonil) | Tanos (famoxadone + cymoxanil) | tebuconazole | Terracior (PCNB) | thiophanate-methyl | Tilt (propiconazole) | Top Guard EQ (flutriafol + azoxystrobin) | Torino (cyflufenamid) | Uniform (mefenoxam + azoxystrobin) <sup>e</sup> | Vivando (metrafenone) | Zampro (ametoctradin + dimethomorph) | Zing! (zoxamide + chlorothalonil) |
| FRAC Code(s)                 | M02       | 9 +<br>12                         | 11 +<br>27                     | 3            | 14               | 1                  | 3                    | 3 +<br>11                                | U06                   | 4 +<br>11                                       | 50                    | 45+<br>40                            | 22+<br>M05                        |
| Asparagus                    | X         |                                   |                                | X180         |                  |                    |                      |  |                       |   |                       |                                      |                                   |
| Beans, Snap                  | X         | X7                                |                                | X14          | X14              | X14                |                      |  |                       | X   |                       |                                      | 1                                 |
| Beans, Lima                  | X         | X7                                |                                | X14          | X14              | X14                |                      |  |                       | X   |                       |                                      |                                   |
| Beets                        | Y         | X7                                |                                | X7           | 2117             | 2117               | X14                  |  |                       | X   |                       |                                      |                                   |
| Broccoli                     | X         | X7                                |                                | X7           | X                |                    | 7117                 |  |                       | 71  |                       | X                                    | 1                                 |
| Carrots                      | X         | X7                                |                                | 211          | 71               |                    |                      |  |                       |   |                       | 71                                   | 1                                 |
| Celery                       | X         | X                                 |                                |              |                  | X7                 |                      |  |                       | X   |                       | X                                    |                                   |
| Chinese Cabbage              | Λ         | X7                                |                                | X7           | X                | Α/                 |                      |  |                       | X   |                       | X                                    |                                   |
| Cole Crops                   | v         | X7                                |                                | X7           | X                |                    |                      |  |                       | X   |                       | X                                    | -                                 |
|                              | X         |                                   | X3                             |              | Λ                | V1                 |                      | V1                                       | X                     | X   | v                     | X                                    | X                                 |
| Cucumbers                    | X         | X1<br>X                           | AS                             | X7           |                  | X1                 |                      | X1                                       | Λ                     | Λ   | X                     |                                      | Λ                                 |
| Eggplants Garlic             | X         | X7                                | V2                             | X7<br>X7     | X                | Xa                 |                      |  |                       | v   | Λ                     | X4                                   | V7                                |
|                              |           |                                   | X3                             |              | Λ                | X"                 |                      |  |                       | X   |                       | X                                    | X7                                |
| Greens, Mustard              | X         | X7                                | 1                              | X7           |                  |                    |                      |  |                       | X   |                       | X                                    | -                                 |
| Greens, Turnip               | X         | X7                                |                                | X7           |                  |                    |                      |  |                       |   |                       |                                      |                                   |
| Horseradish                  | X         | X7                                | 770                            | 775          |                  |                    |                      |  |                       | ***   |                       | **                                   | 1                                 |
| Leeks                        | ***       | X7                                | X3                             | X7           |                  |                    |                      |  |                       | X   |                       | X                                    | <u> </u>                          |
| Lettuce                      | X         | X                                 | X1                             |              |                  |                    |                      |  |                       | X   |                       | X                                    |                                   |
| Muskmelons                   | X         | X1                                | X3                             | X7           |                  | X1                 |                      | X1                                       | X                     | X   | X                     | X                                    | X                                 |
| Okra                         | X         | X                                 | 775                            | X3           |                  | 770                |                      |  | ļ                     |   | X                     |                                      |                                   |
| Onions, Dry                  | X         | X7                                | X3                             | X7           |                  | Xa                 |                      |  |                       | X   |                       | X                                    | X7                                |
| Onions, Green                | X         | X7                                | X3                             | X7           |                  | Xa                 |                      |  |                       | X   |                       | X                                    |                                   |
| Parsley                      |           | X7                                | X1                             |              |                  |                    |                      | X7                                       |                       | X   |                       | X                                    | ļ                                 |
| Parsnips                     | X         | X7                                |                                |              |                  |                    |                      |  |                       |   |                       |                                      |                                   |
| Peas                         | X         |                                   |                                |              |                  |                    |                      |  |                       | X   |                       |                                      |                                   |
| Peppers                      | X         | X                                 | X3                             | X7           | X                |                    |                      | X  |                       |   | X                     | X4                                   |                                   |
| Potatoes                     | X         | X7                                | X                              |              |                  | X21                |                      |  |                       |   |                       | X4                                   | X7                                |
| Pumpkin/Winter Squash        | X         | X1                                | X3                             | X7           |                  | X1                 |                      |  | X                     | X   | X                     | X                                    | X                                 |
| Radish                       | X         | X7                                |                                |              |                  |                    | X14                  |  |                       | X   |                       |                                      |                                   |
| Spinach                      | X         | X                                 | X1                             |              |                  |                    |                      |  |                       | X   |                       | X                                    |                                   |
| Squash, Summer               | X         | X1                                | X3                             | X7           |                  | X1                 |                      |  | X                     | X   | X                     | X                                    | X                                 |
| Strawberries                 | X         | X                                 |                                |              |                  | X1                 | X                    |  | X                     |   |                       |                                      |                                   |
| Sweet Corn                   |           |                                   |                                | X7           |                  |                    |                      |  |                       |   |                       |                                      |                                   |
| Sweet Potatoes               | X         | X7                                |                                |              | X                |                    |                      |  |                       | X   |                       |                                      |                                   |
| Tomatoes                     | X         | X                                 | X3                             | X7           | X                |                    |                      | X  |                       |   | X                     | X4                                   | X5                                |
| Watermelon                   |           | X1                                | X3                             | X7           |                  | X1                 |                      | X1                                       | X                     | X   | X                     | X                                    | X                                 |
| Superscripts: a=seed treatme |           |                                   |                                |              | ah ia nat        |                    | on those             |  |                       |   |                       |                                      |                                   |

Superscripts: a=seed treatment or soil use only, b=Ultra Flourish is not labeled on these crops, c=Sulfur rates above 4 lb/A applied during high temperatures may cause crop injury, d=Only in DE, PA, MD, and VA, e=See label for PHI.

## 4.5. Disease Control for Greenhouse Production

## Table E-11. Selected Fungicides Labeled for Greenhouse Use

#### Fungicides are listed in alphabetical order within FRAC code.

BM 02 = Biological; M0x = Protectant Fungicide; P0x = Plant Defense Inducer; NC = not classified by FRAC; # = FRAC code(s)

**Note:** Some states define pesticide applications in high tunnels as greenhouse applications, others define them as field applications. Check with your extension educator or state department of agriculture for correct application. If any information in this table is inconsistent with the label, follow the label.

| Fungicide                                       | Active<br>Ingredient(s)   | FRAC<br>Code | OMRI<br>Listed | Target Diseases/Pathogens   | Labeled Crops   | Comments   |
|---|---|--------------|----------------|---|---|--|
| Actinovate<br>(Novozymes<br>BioAg, Inc.)        | Streptomyces<br>lydicus   | BM 02        | Yes            | Damping off and root rot,<br>pathogens <i>Pythium</i> , <i>Rhizoctonia</i> ,<br><i>Phytophthora</i> , <i>Verticillium</i> , and<br>foliar diseases including Downy<br>and Powdery Mildew and<br><i>Alternaria</i> and <i>Botrytis</i> | Greenhouse vegetables and herb crops  | May be applied to soil or foliage through mist systems or sprayer.   |
| Bio-Tam<br>(SePRO)                              | Trichoderma<br>asperellum +<br>Trichoderma gamsii               | BM 02        | Yes            | Damping off and root rot,<br>pathogens <i>Pythium</i> , <i>Rhizoctonia</i> ,<br><i>Phytophthora</i> , and <i>Verticillium</i>   | For cole crops, cucurbits,<br>fruiting vegetables and leafy<br>vegetables, onions, and herbs                                    | See label for specific rates.  |
| Cease, Serenade<br>ASO, Subtilex NG             | Bacillus subtilis (various) - see labels                        | BM 02        | Yes            | For suppression of soilborne and foliar diseases including damping off, Root Rot and Early Blight   | Many vegetables including fruiting and leafy vegetables, cucurbits, cole crops and herbs  | May be used in hydroponic and soilless production systems. Most effective when used preventatively.  |
| Contans<br>(Sipcam Agro)                        | Coniothyrium<br>minitans  | BM 02        | Yes            | Sclerotinia sclerotiorum,<br>S. minor   | Many vegetables including leafy vegetables, brassicas, legumes, fruiting vegetables and bulb vegetables.  Do not use on tomato. | Contains a beneficial fungus. Do not allow to stand overnight following mixture. Acts as a preventative.   |
| Howler<br>(AgBiome<br>Innovations)              | Pseudomonas<br>chlororaphis<br>strain AFS009                    | BM 02        | Yes            | For suppression of Rhizoctonia,<br>Pythium, Fusarium,<br>Phytophthora, Sclerotinia,<br>Colletotrichum and Botrytis  | Cucurbits fruiting vegetables,<br>herbs, leafy vegetables,<br>cole crops  | May be used in hydroponic and soilless production systems. Most effective when used preventatively.  |
| Lifegard WG<br>(Certis USA)                     | Bacillus mycoides<br>isolate J                                  | BM 02        | Yes            | Downy Mildew, Powdery<br>Mildew, Leaf Spots   | Brassica head and stem vegetables, cucurbits, fruiting vegetables   | Transplants can be treated in the greenhouse prior to transplanting.   |
| RootShield,<br>RootShield +<br>(Bioworks, Inc.) | Trichoderma<br>harzianum  | BM 02        | Yes            | Pythium, Rhizoctonia, and Fusarium. When applied as a foliar spray, suppresses Botrytis and Powdery Mildew.   | Greenhouse vegetables   | Contains a beneficial fungus. Avoid applications of fungicides at least one week before or after application. Acts as a preventative. Will not cure diseased plants.   |
| SoilGard 12G<br>(Certis USA)                    | Trichoderma virens GL-21 (formerly known as Gliocladium virens) | BM 02        | Yes            | Damping off and root rot caused by <i>Pythium</i> and <i>Rhizoctonia</i>  | Food crop plants in greenhouse  | Has preventative activity only, will not cure already diseased plants. Allow treated soil to incubate for one day prior to planting for best results. Do not use other soil fungicides at time of incorporation. |

Table E-11. Selected Fungicides Labeled for Greenhouse Use - continued next page

## E.4. Disease Control

Table E-11. Selected Fungicides Labeled for Greenhouse Use - continued

| Fungicide   | Active Ingredient(s)                                       | FRAC<br>Code | OMRI<br>Listed | Target Diseases/Pathogens  | Labeled Crops  | Comments   |
|---|--|--------------|----------------|--|--|--|
| Sonata<br>(Bayer Crop<br>Science LP)  | Bacillus pumilus   | BM 02        | No             | Early Blight, Late Blight,<br>Downy Mildew, Powdery Mildew   | Many vegetables including<br>brassicas, cucurbits, bulb,<br>fruiting, and leafy vegetables<br>and root and tuber crops | Preventative biological fungicide.<br>Can be used in organic production.   |
| Stargus,<br>Double Nickel   | Bacillus<br>amyloliquefaciens<br>(various)<br>- see labels | BM 02        | Yes            | Bacterial Blight, Bacterial Spot,<br>Late Blight, Grey Mold, Downy<br>Mildew, and other diseases                         | Cucurbits, tomatoes, peppers,<br>leafy vegetables, and other<br>greenhouse-grown vegetables                            | Can be used as a soil drench for soilborne diseases or as a foliar spray. Apply prior to disease infection.  |
| Badge SC,<br>Badge X2 (Gowan)   | copper hydroxide + copper oxychloride                      | M01          | No             | Leaf Spots, Bacterial Leaf Spot, and others  | Tomato, pepper, eggplant, and cucumber   | See label for rates, restrictions, and application timing. Phytotoxicity may occur.  |
| Camelot O,<br>Cueva   | copper octanoate   | M01          | Yes            | Leaf Spots, Bacterial Leaf Spot, and others  | Cucurbits, tomatoes, peppers, and others   | See labels for specific rates and usage instructions. Phytotoxicity may occur.   |
| Cuprofix Ultra 40 Disperss (United Phosphorus, Inc.)                        | basic copper sulfate                                       | M01          | No             | Many diseases including Angular<br>Leaf Spot, Downy Mildew,<br>Alternaria blight, Anthracnose,<br>Bacterial Blight, etc. | Vegetables including<br>cucumbers, eggplant, peppers,<br>tomatoes, and others  | Crops grown in the greenhouse may be more sensitive to copper injury so end user should determine plant sensitivity.   |
| Kocide 2000-O,<br>Kocide 3000-O,<br>Nu-Cop 50DF,<br>Champ WG,<br>ChampION++ | copper hydroxide   | M01          | Yes            | Leaf Spots, Anthracnose and<br>Bacterial Spots, and others   | See labels for specific crops  | See labels for specific usage instructions. Phytotoxicity may occur.   |
| Magna-Bon CS<br>2005<br>(Magna-Bon II,<br>LLC)                              | copper sulfur<br>pentahydrate                              | M01          | Yes            | Many diseases including Angular<br>Leaf Spot, Downy Mildew.<br>Alternaria blight, Anthracnose,<br>Bacterial Blight, etc. | Vegetables including cucurbits,<br>eggplant, peppers, tomatoes<br>and others   | Crops grown in the greenhouse may be more sensitive to copper injury so end user should determine plant sensitivity.   |
| Nordox<br>(Brandt<br>Consolidated)  | cuprous oxide  | M01          | No             | Bacterial Spot and Speck,  Alternaria leaf spot, Anthracnose, Early and Late Blight, etc.                                | Eggplant, pepper, and tomato   | See label for specific usage instructions.   |
| Microthiol Disperss (United Phosphorus, Inc.)                               | sulfur (S)   | M02          | Yes            | Powdery Mildew   | Crucifers, cucurbits, peppers and tomatoes   | Crops grown in greenhouses may be more sensitive to S injury, so the lowest label rate should be tried initially. Do not use within two weeks of an oil spray treatment. |
| Dithane M45<br>(Corteva<br>Agriscience US)                                  | mancozeb   | M03          | No             | Seed treatment for damping-off,<br>Seedling Blight, Seed Rots  | Tomato   | Broad-spectrum protectant fungicide.   |
| Actigard<br>(Syngenta Crop<br>Protection)                                   | acibenzolar-s-<br>methyl                                   | P01          | No             | Angular Leaf Spot, Bacterial Fruit<br>Blotch, Bacterial Leaf Spot,<br>Downy Mildew, Powdery<br>Mildew, Scab              | Summer squash production only  | See label for rates, restrictions, and application timing. Phytotoxicity may occur.  |
| Regalia, Regalia<br>CG (Marrone Bio<br>Innovations)                         | Reynoutria<br>sachalinensis                                | P05          | Yes            | Many diseases including<br>Powdery Mildew  | Cucurbits, bulb vegetables, fruiting vegetables and others   | See label for crops, application methods   |

Table E-11. Selected Fungicides Labeled for Greenhouse Use - continued next page

Table E-11. Selected Fungicides Labeled for Greenhouse Use - continued

| Fungicide   | Active<br>Ingredient(s)                         | FRAC<br>Code | OMRI<br>Listed | Target Diseases/Pathogens   | Labeled Crops  | Comments  |
|---|---|--------------|----------------|---|--|---|
| K-Phite (Plant Food<br>Systems)<br>Prophyt (Helena<br>Chemical Co.)               | phosphorous acids - mono and di-potassium salts | P07          | No             | Root Rots, damping off,<br>Downy Mildew   | Cucurbit, fruiting vegetable, and leafy vegetable crops  | See label for pre-plant seedling tray application instructions.   |
| <b>DeBug Tres, Debug</b><br><b>Turbo</b> (Agro Logistic Systems, Inc.)            | azadirachtin +<br>neem oil                      | NC           | Yes            | Nematodes.  Sclerotinia sclerotiorum and S. rolfsii diseases  | Cucurbits, fruiting vegetables and others (see label)  | See labels for specific rates and usage instructions.   |
| Majestene<br>Bionematicide<br>(Marrone Bio<br>Innovations)                        | Burkholderia spp.                               | NC           | Yes            | Root-Knot, Lesion, Sting, Stunt,<br>Ring and other nematodes  | Brassica, bulb, cucurbit,<br>fruiting and leafy vegetables   | Take soil samples prior to planting to assess nematode populations.   |
| Milstop SP (BioWorks, Inc.), Kaligreen (OAT Agrio Co.), Carb-O-Nator (Certis USA) | potassium<br>bicarbonate                        | NC           | Yes            | Powdery Mildew and others   | Many vegetables including cabbage, cucumber, eggplant, broccoli, cauliflower, lettuce, peppers, tomatoes, and squash | Works by contact. Potassium bicarbonate disrupts the potassium ion balance in the fungus cell, causing the cell walls to collapse.            |
| M-Pede<br>(Gowan Company)   | potassium salts of fatty acids                  | NC           | Yes            | Powdery Mildew  | Cucurbits, fruiting, leafy, root and tuber vegetables and others   | Contact fungicide. See label for details.   |
| Oxidate 2.0,<br>Oxidate 5.0 (Bio-<br>Safe Systems LLC)                            | hydrogen dioxide,<br>peroxyacetic acid          | NC           | Yes            | Anthracnose, Downy Mildew,<br>Powdery Mildew, Pythium Root<br>Rot, and other diseases   | Many vegetables including cole crops, cucurbit, leafy vegetables, peppers, and tomatoes                              | Strong oxidizing agent. Contact, oxidizing sanitizer.   |
| Surround WP<br>(Tessenderlo<br>Kerley, Inc.)                                      | kaolin  | NC           | Yes            | Powdery Mildew  | Cucurbit and other vegetables  | Product forms a white clay film on leaves and fruit. Reduces sunburn and heat stress.   |
| Ultra-Pure Oil<br>(BASF Corp)   | mineral oil                                     | NC           | No             | Powdery Mildew, insect pests (see label)  | Cucurbits, melons, squash, tomatoes, oriental vegetables, and others   | Application should be made when disease is first noticed. See label for information on plant safety. Use lower label rates in the greenhouse. |
| 3336 WP<br>(Cleary Chemicals,<br>LLC)   | thiophanate-methyl                              | 1            | No             | Anthracnose, Gray Mold,<br>Sclerotinia, Gummy Stem Blight,<br>Powdery Mildew, and others  | Dry and succulent beans, and cucurbits for transplant.   | Caution: Some populations of the pathogens that cause gummy stem blight, grey mold and powdery mildew, are resistant to thiophanate-methyl.   |
| Procure 480SC<br>(UPL NA Inc)   | triflumizole                                    | 3            | No             | Powdery Mildew,<br>Alternaria Leaf Spot   | Butterhead lettuce only  | See label for specific instructions.  |
| <b>Terraguard</b> (Arysta<br>Lifescience North<br>America, LLC)                   | triflumizole                                    | 3            | No             | Powdery Mildew  | Greenhouse tomato and cucumber production, including transplants   | See label for specific instructions.  |
| Fontelis<br>(Corteva<br>Agriscience US)   | penthiopyrad                                    | 7            | No             | Many diseases, including Gummy<br>Stem Blight, <i>Sclerotinia</i> Stem<br>Rot, Leaf Spots, Powdery Mildew<br>and <i>Anthracnose</i> | Tomatoes, eggplant, peppers, and edible peel cucurbits   | See label for specific usage instructions.  |

Table E-11. Selected Fungicides Labeled for Greenhouse Use - continued next page

## E.4. Disease Control

Table E-11. Selected Fungicides Labeled for Greenhouse Use - continued

| Fungicide  | Active<br>Ingredient(s)                | FRAC<br>Code | OMRI<br>Listed | Target Diseases/Pathogens   | Labeled Crops   | Comments   |
|--|--|--------------|----------------|---|---|--|
| Scala SC (Bayer<br>CropScience)                              | pyrimethanil                           | 9            | No             | Early Blight and Gray Mold, Botrytis  | Tomatoes and greenhouse grown cucumber  | Use in well-ventilated houses only and ventilate two hours after application.  |
| Heritage, Quadris,<br>A-frame, Dynasty,<br>Satori and others | azoxystrobin                           | 11           | No             | Rhizoctonia, Leaf Spots and others  | Brassica, cucurbit, fruiting vegetables and others  | Vegetable and herb plants grown for transplanting  |
| Reason<br>(Bayer/Gowan)                                      | fenamidone                             | 11           | No             | Basil Downy Mildew  | Basil only  | See label for specific instructions.   |
| Emblem, Spirato<br>GHN (Nufarm<br>Americas, Inc.)            | fludioxonil                            | 12           | No             | Alternaria Leaf Blight,<br>Cercospora Leaf Spot, Gummy<br>Stem Blight, Powdery Mildew,<br>Early Blight, Gray Mold, Septoria<br>Leaf Spot, and Sclerotinia Rot | Brassica (cole) crops,<br>cucurbits, tomatoes and other<br>fruiting vegetables, leafy<br>greens                               | Good coverage is essential for disease control. Use good resistance management practices (see label for crop use and rates.                      |
| Terraclor 400<br>(Amvac Chemical<br>Corp.)                   | pentachloro-<br>nitrobenzene<br>(PCNB) | 14           | No             | Root and Stem Rot, damping off (Rhizoctonia solani, Pellicularia filamentosa)   | Vegetable bedding plants. Limited to container-grown broccoli, Brussels sprouts, cabbage, cauliflower, peppers, and tomatoes. | Apply as a soil drench in nursery and greenhouse to seedlings grown in containers prior to transplanting.  See label for additional information. |
| <b>Decree</b> (Arysta LifeScience)                           | fenhexamid                             | 17           | No             | Botrytis  | Tomatoes, cucumber, pepper, lettuce, and eggplant   | Protectant fungicide with some plant back restrictions. See label for details.   |
| Affirm WDG<br>(Nufarm Americas,<br>Inc.)                     | polyoxin D<br>zinc salt                | 19           | No             | Powdery Mildew, Leaf Spots,<br>Botrytis   | For cucurbits, fruiting vegetables, herbs, and strawberry transplant production only  | NOT for field use or production of edible commodities  |
| Ranman<br>(FMC Corp.)  | cyazofamid                             | 21           | No             | Pythium damping-off,<br>Basil Downy Mildew  | Tomato greenhouse transplant production and basil   | Drench transplant tray with fungicide at planting or up until one week before transplant.  See label for additional details.                     |
| Segway O<br>(OHP Inc.)                                       | cyazofamid                             | 21           | No             | Basil Downy Mildew, <i>Pythium</i> , damping-off, <i>Phytophthora</i> capsica, <i>Phytophthora</i> Blight   | Greenhouse herbs, tomato, and pepper production   | See label for specific instructions.   |
| Agri-Mycin 50<br>(Nufarm Americas,<br>Inc.)                  | streptomycin<br>sulfate                | 25           | No             | Bacterial Leaf Spot, Bacterial<br>Speck   | Tomatoes and peppers grown for transplant only  | Repeated applications can result in resistant bacteria.  Do not apply through any irrigation system.   |
| Previcur Flex<br>(Bayer CropScience)                         | propamocarb<br>hydrochloride           | 28           | No             | Pythium Root Rot and damping off  | Tomatoes, leaf lettuce, cucurbits, and peppers  | See label for specific instructions.   |
| Micora<br>(Syngenta Crop<br>Protection, LLC)                 | mandipropamid                          | 40           | No             | Downy Mildews, Blue Mold,<br>Late Blight, and suppression of<br>Phytophthora blight   | Some vegetables and basil<br>grown for transplant and retail<br>sale to customers   | Registered for closed greenhouses with permanent flooring on transplants for resale to consumers.  |
| <b>Revus</b> (Syngenta<br>Crop Protection)                   | mandipropamid                          | 40           | No             | Late Blight only  | Tomato production only  | See label for rates, restrictions, and application timing.   |

Table E-11. Selected Fungicides Labeled for Greenhouse Use - continued next page

Table E-11. Selected Fungicides Labeled for Greenhouse Use - continued

| Fungicide  | Active<br>Ingredient(s)            | FRAC<br>Code | OMRI<br>Listed | Target Diseases/Pathogens   | Labeled Crops  | Comments   |
|--|------------------------------------|--------------|----------------|---|--|--|
| Inspire Super<br>(Syngenta Crop<br>Protection      | difenoconazole + cyprodinil        | 3+9          | No             | Alternaria Leaf Spot,<br>Anthracnose, Cercospora Leaf<br>Spot, Gummy Stem Blight,<br>Powdery Mildew | Cucumber production only   | See label for rates and application timing.  |
| Luna Tranquility<br>(Bayer CropScience)            | fluopyram +<br>pyrimethanil        | 7 + 9        | No             | Early Blight, Gray Leaf Spot,<br>Gray Mold, <i>Alternaria</i> , Powdery<br>Mildew                   | Tomato and strawberry only   | See label for rates, restrictions, and application timing.   |
| Mural<br>(Syngenta Crop<br>Protection LLC)         | benzovindiflupyr +<br>azoxystrobin | 7 + 11       | No             | Powdery Mildew, Leaf Mold,<br>Leaf Spots and others.  | Tomatoes, cucurbits  | Vegetable plants for re-sale to consumers.  Do not make more than two applications per crop.           |
| Pageant Intrinsic<br>(BASF Corp)                   | boscalid +<br>pyraclostrobin       | 7 + 11       | No             | Gray Mold   | Transplant and greenhouse-<br>grown tomatoes, cucurbits, and<br>leafy greens | Pageant Intrinsic is also labeled for greenhouse use on transplants grown for the home consumer market |
| Orondis Ultra<br>(Syngenta Crop<br>Protection LLC) | oxathiapiprolin +<br>mandipropamid | 49 + 40      | No             | Late Blight and Buckeye Rot   | Tomato production only   | See label for rates, restrictions, and application timing.   |

## F. Commodity Recommendations

## **Pesticide Use Disclaimer**

#### THE LABEL IS THE LAW

Before using a pesticide, check the labeling distributed with the product at the point of sale for legally enforceable rates and use restrictions and precautions. Although labels are available on the Internet from electronic label services such as CDMS (http://www.cdms.net/), Greenbook (https://www.greenbook.net), or Agrian (https://www.agrian.com/labelcenter/results.cfm) the information contained in these electronic labels may not be identical to the labeling distributed with the product. Please be advised that these electronic label services provide use disclaimers, and in some cases legally binding User Agreements assigning all liability to user of service. (See section D 3.1. Labels and Labeling for more detail.)

## **Guide to the Recommended Pesticide Tables in the Following Crop Sections:**

- 1. Pesticides are listed by group number or code based on chemical structure and mechanism of action, as classified by the Herbicide Resistance Action Committee (HRAC, https://hracglobal.com/) for herbicides, the Insecticide Resistance Action Committee (IRAC, https://irac-online.org/) for insecticides, and the Fungicide Resistance Action Committee (FRAC, https://www.frac.info/3) for fungicides.

  In this guide, if the group number or code is in bold font, there are resistance concerns for the product.
- 2. Restricted use pesticides are marked with a \* in the Tables. These products may only be used by certified and/or licensed pesticide applicators, and when stated on the label, those making applications under their direct supervision. Some labels may restrict use solely to certified and/or licensed applicators. (See section D 3.2.1 Restricted Use Classification Statement for more detail).
- 3. In addition to the pesticide products listed in the Commodity Recommendations below, other formulations or brands with the same active ingredient(s) may be commercially available. ALWAYS CHECK THE INDIVIDUAL PRODUCT LABELING:
  - a) to ensure a pesticide is labeled for the same intended use,
  - b) to ensure the pesticide is labeled for the desired crop,
  - c) for differences in application rates and % active ingredient(s), and
  - d) additional restrictions.
- **4.** All pesticide recommendations contained in this document are prescribed for spray applications to a **broadcast area of 1 acre** (43,560 square feet). **Adjust the rate accordingly for banded applications** (See section E 1.3. Calibrating Granular Applicators) **or for chemigation** (check labels for amounts per 1,000 feet).
- **5.** Check the label for and do not exceed the maximum amount of pesticide per application and the maximum number of applications per year.
- **6. Bee Toxicity Rating (Bee TR)**: N=nontoxic; L=minimum impact on bees; M=moderately toxic, can be used if dosage, timing, and method of application are correct, but should NOT be applied directly to the crop if bees are present; H=highly toxic, severe losses expected, -- = data not available.
- 7. In accordance with the USDA National Organic Program, the Organic Materials Research Institute (OMRI) maintains a directory of all products that OMRI has determined are allowed for use in organic production, processing, and handling. These products are catalogued online in the OMRI Products List (see <a href="https://www.omri.org/omri-lists">https://www.omri.org/omri-lists</a>).

## **Asparagus**

#### Recommended Varieties<sup>1</sup>

| Eclipse                    | Porthos                     |
|----------------------------|-----------------------------|
| Greenox* (NJ-1122) (RR,FT) | Purple Passion              |
| Jersey Knight* (RR,FT)     | Sequoia * (NJ-1113) (RR,FT) |
| Jersey Supreme* (RR,FT)    | Walker Deluxe               |
| Millennium*                |                             |

<sup>&</sup>lt;sup>1</sup>Listed alphabetically. \*Indicates hybrid variety. RR = Rust Resistant; FT = Fusarium Tolerant.

#### **Recommended Nutrients Based on Soil Tests**

Before using the table below, check the suggestions on rate, timing, and placement of nutrients in your soil test report and chapter B Soil and Nutrient Management. Your state's soil test report recommendations and/or your farm's nutrient management plan supersede recommendations found below.

|                          |          | Soi | il Phosp                      | horus Lo      | evel         | So  | il Potas         | sium Le       | vel          |                                       |
|--------------------------|----------|-----|-------------------------------|---------------|--------------|-----|------------------|---------------|--------------|---------------------------------------|
| Asparagus <sup>1,2</sup> |          | Low | Med                           | High<br>(Opt) | Very<br>High | Low | Med              | High<br>(Opt) | Very<br>High |                                       |
|                          | N (lb/A) |     | P <sub>2</sub> O <sub>5</sub> | (lb/A)        |              |     | K <sub>2</sub> O | (lb/A)        | <b>8</b>     | Nutrient Timing and Method            |
| Growing                  | 50       | 200 | 100                           | 50            | $0^{3}$      | 200 | 100              | 50            | $0^{3}$      | Total nutrient recommended            |
| Crowns                   | 50       | 200 | 100                           | 50            | $0^{3}$      | 200 | 100              | 50            | $0^{3}$      | Broadcast and disk-in                 |
| New Plantings            | 75-100   | 200 | 100                           | 50            | $0^{3}$      | 200 | 100              | 50            | $0^{3}$      | Total nutrient recommended            |
| Crowns and               | 50       | 200 | 100                           | 50            | $0^{3}$      | 200 | 100              | 50            | $0^{3}$      | Broadcast and disk-in                 |
| Transplants              | 25-50    | 0   | 0                             | 0             | 0            | 0   | 0                | 0             | 0            | Sidedress 4 weeks after planting      |
| Cutting Pods             | 75-100   | 200 | 150                           | 100           | $0^{3}$      | 300 | 225              | 150           | $0^{3}$      | Total nutrient recommended            |
| Cutting Beds             | 50       | 200 | 150                           | 100           | $0^{3}$      | 150 | 100              | 75            | $0^{3}$      | Apply before cutting season           |
| to Maintain              | 25-50    | 0   | 0                             | 0             | 0            | 150 | 125              | 75            | 0            | Sidedress after end of cutting season |

Apply 1-2 lb/A of boron (B) every 3 yr on most soils; see also Table B-7. in chapter B Soil and Nutrient Management.

### **Purity of Seed Lots**

The varieties listed in the table above are all male hybrids. Male asparagus hybrid varieties are preferred over standard hybrids and open-pollinated populations because male plants are more vigorous and productive. However, some seed lots may contain a significant percentage of female plants. Check with your seed supplier to determine the anticipated proportion of female and/or off-type plants in the lots you procure.

#### **Seed Treatment**

Check if seed has been treated; see also Disease Control below.

#### **Growing Crowns and Transplants**

Crowns can be purchased or grown from seed. Sow seed 1½ inches deep at a rate of 6-8 lb/A (10-12 seeds per ft) in rows 24-30 inches apart in mid-April in warmer, southern areas to mid-May in cooler areas. Crowns must be grown in an area where asparagus has never been grown.

Grow asparagus transplants in 72-100 cell trays containing artificial growing media formulated for pepper transplants. Grow seedlings for 8-10 weeks in the greenhouse, then harden-off in a protected outdoor area for 2 weeks before transplanting. **Timely irrigation, cultivation and application of herbicides are essential for successful use of seedling transplants**. Contact your County Extension Agent for specific herbicide suggestions.

#### **Planting and Spacing**

Plant crowns and transplants April 1 to May 20 when soil conditions are favorable. Early plantings produce more vegetative growth and more vigorous crowns than late plantings. Space 1-year-old crowns and transplants 12 inches apart in rows 4½-5 ft apart. Make furrows 6-8 inches deep, plant crowns 5-7 inches deep. Cover crowns with 1-2 inches of soil. Cultivate and move soil to seedlings carefully to avoid covering foliage with soil. Gradually fill trenches during the growing season and form a 2-inch ridge over the plants after the fern turns brown in the fall.

<sup>&</sup>lt;sup>2</sup>Apply 25-30 lb/A of sulfur (S) for most soils.

<sup>&</sup>lt;sup>3</sup>In VA, crop replacement values of 50 lb/A of P<sub>2</sub>O<sub>5</sub> and 75 lb/A of K<sub>2</sub>O are recommended on soils testing Very High.

#### **Harvest and Post-Harvest Considerations**

Do not harvest asparagus the year of planting. Harvest for 2 weeks the 2<sup>nd</sup> year after planting and increase to 6-8 weeks as the planting matures. Stop harvesting by June 15 if fern vigor was good the previous fall. Stop sooner if spear thickness drops. Prolonged cutting increases stress on the plant and can increase root and crown rot. If foliage diseases were severe or fern vigor was low the previous fall, stop harvesting 10 days sooner than normal. Leave soil on young beds unridged for the first 2-3 weeks of harvest. On old beds, and in fields where freezing of early emerged spears occurs frequently, begin ridging at the start of the harvest season. In areas where freeze damage to spears occurs frequently, mulch the beds with straw after herbicide application to delay spear emergence. Remove spears from field promptly after cutting to maintain freshness and a low fiber content. After harvesting, spears should be washed, cooled, trimmed to a uniform length, graded by diameter, and bunched. Spears can be stored for up to 3 weeks at 36°F (2°C) and 95% relative humidity.

#### **Mother Stalk Harvest System for Season Extension**

Like many other crop species, asparagus possesses a feedback system for spear/shoot initiation from the underground crown. If few mature shoots ("fern") exist, the crown perceives reduced phytohormone levels and releases additional spears/shoots for elongation. When a threshold number of mature shoots is reached, no more spears/shoots will elongate thereafter from the crown. It is possible to use this system for spear harvest season extension by limiting the number of mature shoots, known as the "mother stalk harvesting system" (MSHS).

MSHS begins by allowing a fixed number of spears to continue to grow into mature shoots, usually 3 to 4. After these shoots are established, all spears that subsequently emerge from the crown are harvested. Research has shown that spears will appear more or less continuously for several months, as long as the mature shoots remain healthy and adequate soil moisture and nutrient levels are maintained. The dynamics of yield are not consistent, however. Following the expected flush of spears in April-June, the rate of new spear emergence may fluctuate with temperature, soil moisture, and light levels. Yields during the summer period can be extremely low, although spear quality remains acceptable. Spears harvested after the fern canopy is present often appear lighter in color, since chlorophyll deposition is associated with light levels. Summer yields are often insufficient to justify the cost of harvesting, but harvesting must continue since new mature shoots will suppress later spear emergence. Continuous spear emergence may be sustained by MSHS to as late as mid-September in the Mid-Atlantic region, but the degree of season extension varies with weather and management practices.

Successful MSHS usually requires more intensive management than conventional harvesting. Spear yields and quality are promoted by regular irrigation and fertilization, and pest and disease management as needed. Staking of the mature foliage prevents crop damage during violent weather events and renders it easier to harvest young spears. The hope is that favorable market conditions will help to infringe the costs of additional management needs.

There are many variations on specific steps taken in MSHS. For example, research has shown that a period of conventional harvest at the beginning of the season (first 2-3 weeks) followed by the imposition of MSHS has a beneficial impact on cumulative season yield. Although data on the long-term effects of MSHS on crown viability are lacking, it is recommended that a minimum of 2 years of conventional harvest separate a season of MSHS on any given asparagus production block.

It is recommended that MSHS is practiced on a small scale by growers participating in direct marketing.

#### **Brush Removal**

For very small plantings remove and properly discard brush if possible. Mow or disk brush in February or March. Avoid damage to spear buds by shallow disking. Burn brush during the winter to destroy fungi that cause diseases, such as rust and purple spot. Obtain a burn permit in areas where required.

## **Weed Control**

# THE LABEL IS THE LAW-see the Pesticide Use Disclaimer on the first page of chapter F. Recommended Herbicides

**1.** Identify the weeds in each field and select recommended herbicides. More information is available in the "Herbicide Effectiveness on Common Weeds in Vegetables" (Table E-3) in chapter E Pest Management.

2. Minimize herbicide resistance development. Identify the herbicide mode of action group number and follow recommended good management practices; bolded group numbers in tables below are herbicides at higher risk for selecting resistant weed populations. Include non-chemical weed control whenever possible.

| 1.a. Seed | 1.a. Seedbeds, Seeded Fields and Newly Planted Crowns: Pre-plant or Preemergence |                 |                   |                        |            |            |  |
|-----------|--|-----------------|-------------------|------------------------|------------|------------|--|
| Group     | Product Name (*=Restricted Use)  | Product Rate    | Active Ingredient | Active Ingredient Rate | PHI<br>(d) | REI<br>(h) |  |
| 3         | Prowl H2O 3.8CS  | 2.4 to 8.2 pt/A | pendimethalin     | 1.14 to 3.9 lb/A       | 14         | 24         |  |

- -Apply only to newly planted crown asparagus. Assure crowns are fully covered with 2 to 4 inches of soil.
- -Do not apply to newly seeded asparagus. Do not apply more than 2.4 pt/A to sandy soils.
- -Do not apply postemergence over the top of emerged spears or severe injury may occur.

-Maximum for Prowl H2O: 8.2 pt/A per season.

| / | Lorox 50DF | 2 to 4 lb/A | linuron | 1 to 2 lb/A  | 1 | 24  |
|---|------------|-------------|---------|--------------|---|-----|
| 7 | Loroy 50DE | O 4 4 11 /A | 1*      | 1 4 0 11 / 4 | 1 | 0.4 |

- -Use lower rate on coarse-textured (sandy) soils low in organic matter, and higher rate on fine-textured (silt and clay) soils.
- -Make a single application of 2 to 4 lb/A after planting seed ½ inch deep in coarse soil and 1 inch deep in fine soils.
- -During planting operation, spray activated charcoal as a 1 inch band on soil surface directly over seeded row at rate of 300 lb/A.
- -Preemergence weed control will be reduced in soils with high organic matter (greater than 5% and peat or muck).
- -Do not use FLOWABLE (liquid) formulation, or crop injury may occur.
- **-Do not** use surfactant or fertilizer solution in spray mixture.
- -Maximum Lorox 50DF application: 4 lb/A per season.

| 9 | Roundup PowerMax 4.5L   | 16 to 32 fl oz/A | glyphosate | 0.75 to 1.1 lb    | 5 | 4 |
|---|-------------------------|------------------|------------|-------------------|---|---|
|   | "Generic" glyphosate 3L | 24 to 48 fl oz/A |            | acid equivalent/A |   |   |

- -Apply before seeding or at least 7 days prior to the emergence of the first asparagus spears.
- -Some glyphosate formulations may require an adjuvant, refer to label.
- -Tank mix with appropriate herbicides for residual weed control.
- -Glyphosate controls many perennial weeds as well as annuals if applied when the weed is actively growing and has reached the stage of growth listed on the label. Repeat applications are allowed, with maximum application of 5.3 qt/A per year.

| 22 | Gramoxone SL 2.0* | 2.5 to 4 pt/A   | paraquat | 0.6 to 1 lb/A | 6 | 24 |
|----|-------------------|-----------------|----------|---------------|---|----|
|    | Gramoxone SL 3.0* | 1.7 to 2.7 pt/A | -        |               |   |    |

- -Apply before seeding or before spear emergence. Always include an adjuvant (nonionic surfactant or crop oil concentrate).
- -Tank mix with appropriate herbicides for residual weed control. Paraquat may not control established grasses.
- -Spray coverage is essential for optimum control.
- -Rainfastness 30 min. A maximum of 3 applications per year are allowed.
- -Restricted-use pesticide. Only certified applicators, who successfully complete the paraquat-specific training, can mix, load or apply paraquat. Application of paraquat "under the direct supervision" of a certified applicator is no longer allowed. Required training link (http://usparaquattraining.com); certified applicators must repeat training every three years.

| 1.b. See | 1.b. Seedbeds, Seeded Fields, and Newly Planted Crowns: Postemergence |                                   |                   |                        |         |            |  |  |
|----------|---|-----------------------------------|-------------------|------------------------|---------|------------|--|--|
| Group    | Product Name<br>(*=Restricted Use)                                    | Product Rate                      | Active Ingredient | Active Ingredient Rate | PHI (d) | REI<br>(h) |  |  |
| 1        | Select 2EC<br>Select Max 0.97EC                                       | 6 to 8 fl oz/A<br>9 to 16 fl oz/A | clethodim         | 0.07 to 0.125 lb/A     | 1       | 24         |  |  |
|          | Poast 1.5EC   | 1 to 2.5 pt/A                     | sethoxydim        | 0.2 to 0.5 lb/A        | 1       | 12         |  |  |
|          | Fusilade DX 2EC   | 8 to 12 fl oz/A                   | fluazifop         | 0.125 to 0.188 lb/A    | 1       | 12         |  |  |

-Select 2EC: use crop oil concentrate (COC) at 1% v/v (1 gal/100 gal of spray solution). Select Max: use nonionic surfactant (NIS) at 0.25% v/v (1 qt/100 gal of spray solution). Poast: use COC at 1.0% v/v. Fusilade DX: use COC at 1.0% v/v or NIS at 0.25% v/v.

- -The use of COC may increase the risk of crop injury when hot or humid conditions prevail. To reduce the risk of crop injury, omit additives or switch to NIS when grasses are small and soil moisture is adequate.
- -Use lower labeled rates for annual grass control and higher labeled rates for perennial grass control.
- -Yellow nutsedge, wild onion, wild garlic, and broadleaf weeds will not be controlled.
- -Controls many annual and certain perennial grasses, including annual bluegrass, but Poast is preferred for goosegrass control. For best results, treat annual grasses when they are actively growing and before tillers are present. Control may be reduced if grasses are large or under hot or dry weather conditions. -Repeated applications may be necessary to control certain perennial grasses. If repeated applications are necessary, allow 14 days between applications. Rainfastness is 1 h.
- **-Do not** tank mix with or apply within 2 to 3 days of any other pesticide, unless labeled, as this may increase the risk of crop injury or reduce the control of grasses.
- **-Do not** apply more than 8 fl oz of Select 2EC in a single application and **do not** exceed 2 pt/A for the season; **Do not** apply more than 16 fl oz of Select Max in a single application and **do not** exceed 4 pt/A for the season.
- -Do not apply more than 2.5 pt/A Poast in a single application and do not exceed 5 pt/A for the season.
- -Do not apply more than 24 fl oz/A of Fusilade DX in a single application and do not exceed 3 pt/A per season.

## 2. Cutting Bed

Use a combination of grass and broadleaf weed herbicides to control a wide spectrum of weeds. Identify the weeds in your field. Split the herbicide application. Spray part of your grass herbicide before harvest and the remainder after harvest, or switch to another grass herbicide after harvest. Rotate the use of metribuzin with Karmex or Sinbar to avoid repeated use of chemically related products. Choose metribuzin or Sinbar when weeds have emerged, unless another effective postemergence herbicide is used.

| Group  | Product Name<br>(*=Restricted Use)  | Product Rate   | Active Ingredient  | Active Ingredient Rate  | PHI          | REI            |
|--|---|--|--|---|--------------|----------------|
| 3  |   | 2.4 to 8.2 mt/A  | nandimathalin  | 1 14 to 2 0 lb/A  | ( <b>d</b> ) | (h)<br>24      |
|  | Prowl H2O 3.8CS   | 2.4 to 8.2 pt/A  | pendimethalin  | 1.14 to 3.9 lb/A  | 14           | 24             |
|  |   | asparagus. Assure crowns are   |  | inches of soil.   |              |                |
|  |   | ragusDo not apply more th  |  |   |              |                |
|  |   | he top of emerged spears or se   | evere injury may occur.  |   |              |                |
| 3  | n for Prowl H2O: 8.2 pt/A<br>Treflan 4EC  |  | trifluralin  | 0.5 to 2 lb/A   | I            | 12             |
|  |   | 1 to 4 pt/A  |  |   | 1.4 1.       | 12             |
| -Apply only to established asparagus as a single or split application. See label for rates and instructions concerning split applications  |   |  |  |   |              |                |
|  | nd after harvest.   | a ava in viintan an aarly annin a  | often meetune forms have ha  | en removed or post-harvest im   | madiata      | lr, ofta       |
|  |   |  |  | en removed or post-narvest im   | mediate      | iy aitei       |
|  |   | ner just before ferns are allow  | ed to develop.   |   |              |                |
|  | pply after new spears begi  |  | nt/A on madium soils or  | 4 pt/A on fine soils per calend   | lor voor     |                |
| 5  | Metribuzin 75DF   | 1.33 to 2 lb/A   | metribuzin   | 1 to 1.5 lb/A   | 14           | 12             |
| 3  | Metribuzin 4L   |  | metribuzin   | 1 to 1.5 lb/A   | 14           | 12             |
| A maler ha   |   | 2 to 4 pt/A  | to before small among an   | is 2.67 lb (75DF) and 4 pt (  | 41 \. ofte   | n final        |
|  | s 2 lb (75DF) and 3pt (4L)  |  | te before spear emergence  | 18 2.67 10 (73DF) and 4 pt (  | 4L); arte    | er iina        |
|  |   |  | avrinal ar other residual a  | rass herbicide to control annua   | 1 ~~~        | 0              |
|  |   | when metribuzin is used in the   |  | lass herbicide to control annua   | ii grasse    | 8.             |
|  |   |  |  | nce followed by 1 to 1.5 lb ai/   | A nost-h     | arvect         |
|  |   | after last harvest of season b   |  | nee followed by 1 to 1.5 lb al/   | A post-n     | iai vesi       |
|  |   |  |  | use for metribuzin 4L:4 pt/A  | er seasc     | nn .           |
| - <u>Kaiiiiasti</u><br>5   | Sinbar 80WDG  | 1.5 to 2.5 lb/A  | terbacil   | 1.2 to 2 lb/A   | 5            | 12             |
|  |   | plication may be made immed  |  | 1.2 to 2 lb/A   | 3            | 12             |
|  |   |  |  | ne-textured (silt and clay) soils   |              |                |
|  |   | mall weeds (1/2 to 2 inches ta   |  | ie-textured (sint and cray) sons  | ·.           |                |
|  |   |  |  | king in vigor, as crop injury m   | 101/ 00011   | r              |
|  | se on soils containing less   |  | its that are diseased of fac-  | king in vigor, as crop injury in  | iay occu     | 1.             |
|  |   |  | av he planted to asparagus   | 1 year after application. <b>Do</b> i                                     | not renla    | ant ans        |
|  |   | olicationMaximum for Sint  |  |   | iot repre    | anic uniy      |
| 7  | Karmex 80DF   | 1 to 4 lb/A  | diuron   | 0.8 to 3.2 lb/A   | Ι            | 12             |
| <u> </u>   |   |  |  | newly seeded asparagus, nor   | on nlan      |                |
|  | roots as severe injury may  |  | cept as noted below), nor to   | o newly seeded asparagus, nor   | on plan      | us will        |
|  |   | after harvest when the soil is o   | lisked and free of weeds   |   |              |                |
|  |   | reduced on soils with greater  |  |   |              |                |
|  |   |  |  | in clay or organic matter, use  | 2 to 4 lb    | _/Δ            |
|  |   | per season, <b>do not</b> exceed 3 lb  |  |   | 2 10 4 10    | )/ 1 <b>1.</b> |
| 7  | Lorox 50DF  | 2 to 4 lb/A  | linuron  | 1 to 2 lb/A   | 1            | 24             |
| ,  |   | er harvest, or directed postem   |  | 1 to 2 10/11  | 1            | 27             |
|  |   |  |  | ne-textured (silt and clay) soils   |              |                |
|  |   | reduced in soils with high organic   |  |   | ·.           |                |
|  |   |  |  |   | weeds        | ev ceed        |
| <b>-Preemergence:</b> make a single application of 2 to 4 lb/A. <b>-Postemergence:</b> make 1 to 3 applications of 1 to 2 lb/A before weeds exceed 4 inches in height. Apply before cutting season or immediately after cutting. |   |  |  |   |              | CACCCC         |
| 1 inches   |   | age): make a single application  |  | oray  |              |                |
|  | 1 ostemergence (Fernist   |  |  |   | enrasz mi    | ivture         |
| -Directed  |   |  | iy occur. <b>-Do not</b> use surr  | actaint of fertilizer solution in   | spray iii    | ixtuic.        |
| - <b>Directed</b><br>- <b>Do not</b> u   | se <b>FLOWABLE</b> (liquid) i   |  |  |   |              |                |
| - <b>Directed</b><br>- <b>Do not</b> u<br>-Maximur   | se <b>FLOWABLE</b> (liquid) in use for Lorox: 4 lb/A pe   | r season.  | norflurazon  | 2 to 4 lb/A   | 14           | 12             |
| - <b>Directed</b><br>- <b>Do not</b> u<br>-Maximur<br>12   | se <b>FLOWABLE</b> (liquid) in use for Lorox: 4 lb/A pe<br>Solicam 80DF   | r season. 2.5 to 5 lb/A  | norflurazon  | 2 to 4 lb/A   | 14           | 12             |
| -Directed<br>-Do not u<br>-Maximum<br>12<br>-Apply to  | se <b>FLOWABLE</b> (liquid) in use for Lorox: 4 lb/A pe Solicam 80DF asparagus that has been es   | r season.  2.5 to 5 lb/A  stablished for at least one grow   | ving season.   | -   | 14           | 12             |
| -Directed<br>-Do not u<br>-Maximum<br>12<br>-Apply to<br>-Apply at   | se FLOWABLE (liquid) in use for Lorox: 4 lb/A pe Solicam 80DF asparagus that has been esthe end of the cutting seas   | r season.  2.5 to 5 lb/A  stablished for at least one grov on immediately after the field                                | ving season. is cultivated to level the r  | dges.   | 14           | 12             |
| -Directed<br>-Do not u<br>-Maximum<br>12<br>-Apply to<br>-Apply at<br>-Use 2.5 li  | se FLOWABLE (liquid) an use for Lorox: 4 lb/A pe<br>Solicam 80DF<br>asparagus that has been es<br>the end of the cutting seas<br>b/A on sands and loamy sa                                    | r season.  2.5 to 5 lb/A  stablished for at least one grow on immediately after the field ands, 3.75 lb/A on sandy loam. | ving season. is cultivated to level the ris, and 3.75 to 5 lb/A on m   | dges. edium and fine textured soils.                                      |              | 12             |
| -Directed<br>-Do not u<br>-Maximum<br>12<br>-Apply to<br>-Apply at<br>-Use 2.5 I<br>-Soil show   | se FLOWABLE (liquid) in use for Lorox: 4 lb/A pe<br>Solicam 80DF<br>asparagus that has been est<br>the end of the cutting seas<br>b/A on sands and loamy sa<br>lld be settled, firm, relative | r season.  2.5 to 5 lb/A  stablished for at least one grow on immediately after the field ands, 3.75 lb/A on sandy loam. | ving season. is cultivated to level the r. is, and 3.75 to 5 lb/A on m. is free of depressions around the control of the contr | dges.<br>edium and fine textured soils.<br>and asparagus at time of appli |              | 12             |

24

2.a. Cutting Bed: Before Spear Emergence and/or After Harvest Season - continued

| 13          | Command 3ME   | 2.6 pt/A                        | clomazone                     | 1 lb/A                        | 14         | 12         |  |  |
|-------------|---|---------------------------------|-------------------------------|-------------------------------|------------|------------|--|--|
| -Apply pri  | ior to spear and weed emerge  | ence. If spears have emerged    | l, make an application after  | a clean harvest. Cover expos  | sed plan   | ts with    |  |  |
| soil prior  | soil prior to applicationApply to control annual grasses and many broadleaf weeds including common lambsquarters, velvetleaf,             |                                 |                               |                               |            |            |  |  |
| spurred a   | noda, and jimsonweed. Com   | mand will not control yellow    | w nutsedge, mustards, morn    | ingglory species, or pigweed  | l species  | <b>.</b> . |  |  |
| -Use the le | -Use the lower rate on coarse-textured soils low in organic matter and higher rates on fine-textured soils and on soils with high organic |                                 |                               |                               |            |            |  |  |
| matter.     |   |                                 |                               |                               |            |            |  |  |
| -WARNI      | NGS: 1. Command spray or  | vapor drift may injure sens     | itive crops and other vegeta  | tion up to several hundred    | yards fro  | om the     |  |  |
| point of a  | application. <b>Do not</b> apply adj  | acent to sensitive crops (see   | label) or vegetation, or unde | er unfavorable wind or weat   | her cond   | litions.   |  |  |
| 2. Comm     | 2. Command may limit subsequent cropping options, see the label.  |                                 |                               |                               |            |            |  |  |
| -Maximur    | -Maximum use for Command: 2.6 pt/A per application; and 2.6 pt/A per year; no more than 1 application per year.                           |                                 |                               |                               |            |            |  |  |
| 15          | Devrinol 2-XT 2EC   | 2 gal/A                         | napropamide                   | 4 lb/A                        |            | 24         |  |  |
|             | Devrinol DF-XT 50DF   | 8 lb/A                          |                               |                               |            |            |  |  |
| -Apply to   | asparagus that has been esta  | ablished for at least one grow  | wing season. Apply before v   | veeds emerge immediately a    | ıfter ridş | ging in    |  |  |
| the sprin   | g. Split the application if ri-   | dges are leveled after harve    | st. Make the second applic    | ation immediately after leve  | eling the  | e ridge    |  |  |
|             | g the harvest season. Incorpo   |                                 |                               |                               |            |            |  |  |
|             | primarily controls annual gr  |                                 |                               | lual herbicide for broadleaf  | weed co    | ntrol.     |  |  |
| -Maximur    | n use for Devrinol: 2 gal/A p   | er season (2-XT) and 8 lb/A     | per season (DF-XT).           | <u></u>                       |            | •          |  |  |
| 15          | Dual Magnum 7.62E   | 1.33 to 2 pt/A                  | s-metolachlor                 | 1.26 to 1.9 lb/A              | 16         | 24         |  |  |
| -Special I  | -Special Local Needs Label 24(c) has been approved for NJ (DE expired in 2021 check if it has been renewed before use).                   |                                 |                               |                               |            |            |  |  |
| -The use of | of Dual Magnum 7.62E is leg   | gal ONLY if a waiver of liab    | ility has been completed      |                               |            |            |  |  |
|             | v.syngenta-us.com/labels/ind  |                                 |                               |                               |            |            |  |  |
| -Apply to   | dormant established asparag   | us beds in the spring, prior to | o spear emergence. Use low    | er rates on coarse-textured s | oils and   | higher     |  |  |

Gramoxone SL 3.0\* 1.7 to 2.7 pt/A

-Apply prior to spear emergence or immediately after the last cutting. Emerged spears sprayed after last harvest will be killed but new growth from the crown will not be affected. Always include an adjuvant (nonionic surfactant or crop oil concentrate).

paraguat

0.6 to 1 lb/A

-Does not control emerged weeds. Maximum use for Dual Magnum: 2 pt/A per season, no more than 1 application per year.

-Tank mix with appropriate herbicides for residual weed control. Paraquat may not control established grasses.

rates on fine-textured soils. Primarily controls annual grasses, certain broadleaf weeds, and nutsedge.

2.5 to 4 pt/A

-Spray coverage is essential for optimum control.

Gramoxone SL 2.0\*

- -Rainfastness 30 min. A maximum of 3 applications per year are allowed.
- -Restricted-use pesticide. Only certified applicators, who successfully complete the paraquat-specific training, can mix, load or apply paraquat. Application of paraquat "under the direct supervision" of a certified applicator is no longer allowed. Required training link (http://usparaquattraining.com); certified applicators must repeat training every three years.

**27** Callisto 4SC 3.0 to 7.7 fl oz/A **mesotrione** 0.094 to 0.24 lb/A -- 12

- -Apply in the spring after fern mowing, disking or other tillage operations but prior to spear emergence, as a post-harvest application (after final harvest), or both.
- -Use the  $3.0~\mathrm{fl}$  oz/A rate for postemergence control of emerged weeds or the  $6.6~\mathrm{to}$   $7.7~\mathrm{fl}$  oz/A rate for preemergence control.
- -Use the lower rate on coarse-textured (sandy) soils low in organic matter, and the higher rate on fine-textured (silt and clay) soils.
- -Use crop oil concentrate at 1 gal/100 gal spray solution or nonionic surfactant at 1 qt/100 gal spray solution if target weeds are emerged. A spray grade UAN at 2.5 gal/100 gal spray solution or ammonium sulfate (AMS) at 8.5 lb/100 gal spray solution may be added for improved burndown of emerged weeds. For post-harvest applications, the use of an adjuvant will increase the risk of crop injury.
- -Till field or tank mix with paraquat to eliminate emerged spears when Callisto is applied after harvest, or crop injury may be observed as bleaching or bleached streaks in the stems and ferns when treated spears grow.
- -Callisto controls horseweed and common lambsquarters but is weak on annual grasses. Tank mix with a residual annual grass herbicide to control grasses.
- -Post-harvest applications must be made in a way that minimizes contact with any standing asparagus spears or ferns.
- -Rainfastness is 1 h. -Maximum use for Callisto: 7.7 fl oz/A per season, no more than 2 applications per year.

| 2.b. Cut | 2.b. Cutting Bed: Postemergence    |                                   |                   |                        |         |            |  |  |
|----------|------------------------------------|-----------------------------------|-------------------|------------------------|---------|------------|--|--|
| Group    | Product Name<br>(*=Restricted Use) | Product Rate                      | Active Ingredient | Active Ingredient Rate | PHI (d) | REI<br>(h) |  |  |
| 1        | Select 2EC<br>Select Max 0.97EC    | 6 to 8 fl oz/A<br>9 to 16 fl oz/A | clethodim         | 0.07 to 0.125 lb/A     | 1       | 24         |  |  |
|          | Poast 1.5EC                        | 1 to 2.5 pt/A                     | sethoxydim        | 0.2 to 0.5 lb/A        | 1       | 12         |  |  |
|          | Fusilade DX 2EC                    | 8 to 12 fl oz/A                   | fluazifop         | 0.125 to 0.188 lb/A    | 1       | 12         |  |  |

-Select 2EC: use crop oil concentrate (COC) at 1% v/v (1 gal/100 gal of spray solution). Select Max: use nonionic surfactant (NIS at 0.25% v/v (1 qt/100 gal of spray solution). Poast: use COC at 1.0% v/v. Fusilade DX: use COC at 1.0% v/v or nonionic surfactant at 0.25% v/v. -The use of COC may increase the risk of crop injury when hot or humid conditions prevail. To reduce the risk of crop injury, omit additives or switch to NIS when grasses are small and soil moisture is adequate.

 $<sup>2.</sup>b.\ Cutting\ Bed:\ Postemergence\ -\ Select,\ Select\ Max,\ Poast,\ Fusilade\ -\ continued\ next\ page$ 

#### 2.b. Cutting Bed: Postemergence - Select, Select Max, Poast, Fusilade - continued

- -Use lower labeled rates for annual grass control and higher labeled rates for perennial grass control.
- -Yellow nutsedge, wild onion, wild garlic, and broadleaf weeds will not be controlled.
- -Controls many annual and certain perennial grasses, including annual bluegrass, but Poast is preferred for goosegrass control. Control may be reduced if grasses are large or under hot or dry weather conditions.
- -Repeated applications may be necessary to control certain perennial grasses. If repeated applications are necessary, allow 14 days between applications.
- -Do not tank mix with or apply within 2 to 3 days of any other pesticide, unless labeled, as this may increase the risk of crop injury or reduce the control of grasses. Rainfastness is 1 h.
- **-Do not** apply more than 8 fl oz of Select 2EC in a single application and **do not** exceed 32 fl oz for the season; **do not** apply more than 16 fl oz of Select Max in a single application and **do not** exceed 64 fl oz for the season.
- -Do not apply more than 2.5 pt/A Poast in a single application and do not exceed 5 pt/A for the season.
- -Do not apply more than 24 fl oz/A of Fusilade DX in a single application and do not exceed 48 fl oz/A per season.

2 Sandea 75DF 0.5 to 1.5 oz/A **halosulfuron** 0.024 to 0.07 lb/A 1 12

-Weed control is maximized with the addition of nonionic surfactant at 0.25% v/v (1.0 qt/100 gal of spray solution), however, the addition of surfactants and grass herbicides may enhance crop response.

- -Postemergence/Post-transplant: Apply to asparagus before or during the harvesting season.
- -Post-harvest: Nonionic surfactant should be used post-harvest. Sandea can be applied post-harvest during the fern stage.
- **-Split application for enhanced control of nutsedge:** Under heavy nutsedge pressure, split applications are recommended. Apply 0.75 to 1 oz/A Sandea during the cutting/harvesting season when the first flush of nutsedge is 3 to 5 leaves, followed by a second application of 0.75 to 1 oz/A at least 21 to 30 days later up to lay-by to control later flushes of nutsedge.
- -Sandea may cause temporary stunting or twisting of fern on certain varieties when applied during spear emergence. Contact with ferns may cause temporary yellowing. Crop injury will be minimized and weed control maximized when applications are made with drop nozzles as a directed spray below the ferns to allow for more complete coverage of target weeds.
- **-Precaution:** For first year transplants, apply no sooner than 6 weeks after fern emergence.
- -Provides control of yellow nutsedge and certain annual broadleaf weeds. Control of weeds taller than 3 inches may not be adequate.
- -Sandea is an ALS inhibiting herbicide and resistant weed populations are common in the region. **Do not** use Group 2 herbicides repeatedly in the same field. **Do not** apply Sandea to crops treated with a soil-applied organophosphate insecticide, or use a foliar applied organophosphate insecticide within 21 days before or 7 days after a Sandea application.
- -Rainfastness is 4 h. **Do not** apply more than 2 applications, or more than 2 oz of product per 12 month period.

4 Clarity 4SC 8 to 16 fl oz/A **dicamba** 0.25 to 0.5 lb ae/A 24 24

- -May be applied immediately after cutting asparagus but at least 24 h before next cutting.
- -Controls or suppresses many annual and perennial broadleaf weeds.
- -Multiple applications can be made per growing season.
- -If spray contacts emerged spears, crooking (twisting) of some spears may result. If crooking occurs, discard affected spears.
- -Do not applying Clarity postharvest on spears and young ferns as severe injury may occur.
- -Warning: Dicamba spray or vapor drift may injure sensitive crops growing adjacent to treated fields. Do not apply to fields adjacent to sensitive horticultural, fruit, or vegetable crops. Do not apply on days when the temperature is expected to exceed 85 degrees Fahrenheit. Spray residue is difficult to completely remove from sprayers used to apply dicamba. Do not apply dicamba with sprayers which will be used to apply pesticides to sensitive crops.
- -Rainfastness is 4 h. Maximum use for Clarity: 16 fl oz/A per season.

4 Spur 3A 0.5 to 0.67 pt/A **clopyralid** 0.188 to 0.25 lb/A 2 12

- -Other clopyralid formulations may not labeled (read the label).
- -Applications may be made before or during the asparagus cutting season, or after harvest is complete but prior to fern growth.
- -Apply Spur to control or suppress sensitive annual and perennial broadleaf weeds, including Canada thistle, goldenrod, mugwort, and wild aster species. Apply when majority of weeds' basal leaves have emerged, but before the flower stalk begins to grow. Use the higher rate for more effective control of perennial weeds.
- -Some crooking or twisting of treated spears may occur. Discard crooked or twisted spears. **Do not** apply if some crooking of emerged spears is not acceptable. Clear-cutting spears just before applying Spur may reduce occurrence of crooking.
- -Post-harvest layby applications should be made as soon as possible after cutting. Malformed ferns may result from application when spears are longer than 3 inches or with open seed heads.
- -Spur carryover may affect subsequent crops; observe all plant back restrictions list on label.
- -Rainfastness is 6 h. Maximum use for Spur: 0.67 pt/A per growing season.

| 4 | Weedar 64 3.8L | 3 to 4 pt/A | 2,4-D | 1.43 to 1.9 lb    | 30 | 48 |
|---|----------------|-------------|-------|-------------------|----|----|
|   |                |             |       | acid equivalent/A |    |    |

- -Apply in the spring on actively growing weeds. Use drop nozzles to avoid contact with ferns if applied post-harvest. If asparagus spears are present, treat immediately after cutting. Spears contacted by the spray may be malformed and off-flavored. If spears are malformed by spray, cut immediately and discard.
- -Warning: 2,4-D spray or vapor drift may injure sensitive crops growing adjacent to treated fields. Do not apply to fields adjacent to sensitive horticultural, fruit, or vegetable crops. Do not apply on days when the temperature is expected to exceed 85°F. Spray residue is difficult to completely remove from sprayers used to apply 2,4-D. Do not apply 2,4-D with sprayers which will be used to apply pesticides to sensitive crops.
- -Minimum of 30 days between applications. Rainfastness is 6 to 8 h. Maximum use for Weedar 64 3.8L: 2 applications per crop cycle, 4 pt/A per application, or a combined total of 4.0 lb ai/A 2,4-D per year.
- 2.b. Cutting Bed: Postemergence continued next page

2.b. Cutting Bed: Postemergence - continued

| 7 | Lorox 50DF | 2 to 4 lb/A | linuron | 1 to 2 lb/A | 1 | 24 |
|---|------------|-------------|---------|-------------|---|----|

- -Apply prior to spear emergence, after harvest, or directed postemergence in the fern stage.
- -Use lower rate on coarse-textured (sandy) soils low in organic matter, and higher rate on fine-textured (silt and clay) soils. Preemergence weed control will be reduced in soils with high organic matter (greater than 5% and peat or muck).
- **-Preemergence:** make a single application of 2 to 4 lb/A.
- **-Postemergence**: make 1 to 3 applications of 1 to 2 lb/A before weeds exceed 4 inches in height. Apply before cutting season or immediately after cutting. **-Directed Postemergence** (**Fern Stage**): make a single application of 4 lb/A as a directed spray.
- -Do not use FLOWABLE (liquid) formulation, or crop injury may occur.
- -Do not use surfactant or fertilizer solution in spray mixture. Maximum for Lorox: 4 lb/A per season.

| 3. Othe  | 3. Other Labeled Herbicides These products are labeled but limited local data are available; and/or are labeled but not |                   |  |  |  |  |  |  |  |
|--|---|-------------------|--|--|--|--|--|--|--|
| recommended in our region due to potential crop injury concerns. |   |                   |  |  |  |  |  |  |  |
| Group Product Name (*=Restricted Use)                            |   | Active Ingredient |  |  |  |  |  |  |  |
| 4  | Quinstar  | quinclorac        |  |  |  |  |  |  |  |
| 14   | Aim   | carfentrazone     |  |  |  |  |  |  |  |
| 14   | Chateau   | flumioxazin       |  |  |  |  |  |  |  |
| 14   | Zeus  | sulfentrazone     |  |  |  |  |  |  |  |
| 22   | Reglone   | diquat            |  |  |  |  |  |  |  |

## **Insect Control**

# THE LABEL IS THE LAW-see the Pesticide Use Disclaimer on the first page of chapter F. Recommended Insecticides

**Asparagus Aphids** Watch for tiny (1/16 inch long), bluish green aphids building up on brush. Protection may be important in newly seeded plantings and young cutting beds.

| Apply on | Apply one of the following formulations:    |                      |  |     |     |     |  |  |  |
|----------|---|----------------------|--|-----|-----|-----|--|--|--|
| Group    | Product Name                                | Product Rate         | Active Ingredient(s)                       |     | REI | Bee |  |  |  |
|          | (*=Restricted Use)                          |                      |  | (d) | (h) | TR  |  |  |  |
| 1B       | Malathion 57 EC                             | 1.5 to 2.0 pt/A      | malathion                                  | 1   | 12  | Н   |  |  |  |
| 3A       | PyGanic Crop protection<br>EC 5.0 II (OMRI) | 4.5 to 15.61 fl oz/A | pyrethrins                                 | 0   | 12  | Н   |  |  |  |
| 9B       | Fulfill 50WDG                               | 2.75 oz/A            | pymetrozine - apply to ferns after harvest | 170 | 12  | L   |  |  |  |

**Asparagus Beetles** Apply when needed during cutting season and late summer. Prevent large numbers of beetles from overwintering and laying eggs on spears in spring by spraying ferns in early fall. Daily harvest will minimize exposure and reduce damage.

| Apply o | Apply one of the following formulations: |                       |   |     |     |     |  |  |  |  |
|---------|--|-----------------------|---|-----|-----|-----|--|--|--|--|
| Group   | Product Name                             | Product Rate          | Active Ingredient(s)                              | PHI | REI | Bee |  |  |  |  |
|         | (*=Restricted Use)                       |                       |   | (d) | (h) | TR  |  |  |  |  |
| 1A      | Lannate LV*                              | 1.5 to 3.0 pt/A       | methomyl  | 1   | 48  | Н   |  |  |  |  |
| 1A      | Sevin XLR Plus                           | 1.0 qt/A pre-harvest  | carbaryl  | 1   | 12  | Н   |  |  |  |  |
|         |  | 2.0 qt/A post-harvest | ·   |     |     |     |  |  |  |  |
| 1B      | Malathion 57EC                           | 1.5 to 2.0 pt/A       | malathion   | 1   | 12  | Н   |  |  |  |  |
| 3A      | PyGanic Crop protec-                     | 4.5 to 15.61 fl oz/A  | pyrethrins  | 0   | 12  | Н   |  |  |  |  |
|         | tion EC 5.0 II (OMRI)                    |                       |   |     |     |     |  |  |  |  |
| 3A      | Permethrin 3.2EC*,                       | 2.0 to 4.0 fl oz/A    | permethrin  | 1   | 12  | Н   |  |  |  |  |
|         | others                                   |                       |   |     |     |     |  |  |  |  |
| 5       | Entrust SC (OMRI)                        | 4.0 to 6.0 fl oz/A    | spinosad -post-harvest protection of ferns only   | 60  | 4   | M   |  |  |  |  |
| 5       | Radiant SC                               | 4.0 to 8.0 fl oz/A    | spinetoram -post-harvest protection of ferns only | 60  | 4   | M   |  |  |  |  |

**Asparagus Fern Caterpillars (Beet Armyworms)** 

| Apply o | ne of the following formulations:        |                      |                              |     |     |     |
|---------|--|----------------------|------------------------------|-----|-----|-----|
| Group   | Product Name                             | Product Rate         | Active Ingredient(s)         | PHI | REI | Bee |
|         | (*=Restricted Use)                       |                      |                              | (d) | (h) | TR  |
| 1A      | Lannate LV*                              | 1.5 to 3.0 pt/A      | methomyl                     | 1   | 48  | Н   |
| 3A      | PyGanic Crop protection EC 5.0 II (OMRI) | 4.5 to 15.61 fl oz/A | pyrethrins                   | 0   | 12  | Н   |
| 28      | Coragen 1.67SC                           | 3.5 to 7.5 fl oz/A   | chlorantraniliprole - foliar | 1   | 4   | L   |

#### F. Asparagus

**Cutworms** See also section E 3.1. Soil Pests - Detection and Control.

**Note**. Early spears are the most heavily damaged because they are first to appear and grow slowest. Dig up to ½ inch deep around crowns and use bait if you find 1 cutworm larva or 1 severely damaged spear per 20 plants.

| Apply o | Apply one of the following formulations: |                       |  |     |     |     |  |  |  |  |
|---------|--|-----------------------|--|-----|-----|-----|--|--|--|--|
| Group   | Product Name                             | Product Rate          | Active Ingredient(s)                             | PHI | REI | Bee |  |  |  |  |
|         | (*=Restricted Use)                       |                       |  | (d) | (h) | TR  |  |  |  |  |
| 1A      | Lannate LV*                              | 1.5 to 3.0 pt/A       | methomyl   | 1   | 48  | Н   |  |  |  |  |
| 1A      | Sevin XLR Plus                           | 1.0 qt/A pre-harvest  | carbaryl   | 1   | 12  | Н   |  |  |  |  |
|         |  | 2.0 qt/A post-harvest |  |     |     |     |  |  |  |  |
| 3A      | Permethrin 3.2EC*,                       | 2.0 to 4.0 fl oz/A    | permethrin                                       | 1   | 12  | Н   |  |  |  |  |
|         | others                                   |                       |  |     |     |     |  |  |  |  |
| 5       | Seduce (OMRI)                            | 20 to 44 lb/A         | spinosad - post-harvest protection of ferns only | 60  | 4   | M   |  |  |  |  |

## **Japanese Beetles**

| oupur.   | supunese Deenes                            |             |  |              |     |     |  |  |  |  |
|----------|--|-------------|--|--------------|-----|-----|--|--|--|--|
| Apply to | Apply to foliage after the cutting season: |             |  |              |     |     |  |  |  |  |
| Group    | Group Product Name Product                 |             | Active Ingredient(s)                               | PHI          | REI | Bee |  |  |  |  |
|          | (*=Restricted Use)                         | Rate        |  | ( <b>d</b> ) | (h) | TR  |  |  |  |  |
| 3A       | Permethrin 3.2EC*, others                  | 4.0 fl oz/A | permethrin - post-harvest protection of ferns only | 1            | 12  | Н   |  |  |  |  |
| 4A       | Assail 30SG                                | 5.3 oz/A    | acetamiprid  | 1            | 12  | M   |  |  |  |  |

#### **Thrips**

| Apply o | ne of the following formulations:        |                      |                      |              |     |     |
|---------|--|----------------------|----------------------|--------------|-----|-----|
| Group   | Product Name                             | Product Rate         | Active Ingredient(s) | PHI          | REI | Bee |
| _       | (*=Restricted Use)                       |                      | _                    | ( <b>d</b> ) | (h) | TR  |
| 1B      | Malathion 57EC                           | 1.5 to 2.0 pt/A      | malathion            | 1            | 12  | Н   |
| 3A      | PyGanic Crop protection EC 5.0 II (OMRI) | 4.5 to 15.61 fl oz/A | pyrethrins           | 0            | 12  | Н   |
| 4A      | Assail 30SG                              | 5.3 oz/A             | acetamiprid          | 1            | 12  | M   |

<sup>&</sup>lt;sup>1</sup>Resistance concerns with western flower thrips <sup>2</sup>Resistance concerns with tobacco thrips

## **Disease Control**

# THE LABEL IS THE LAW-see the Pesticide Use Disclaimer on the first page of chapter F. Recommended Fungicides

## **Seed Treatment, For NJ Only**

Dip seed in a solution containing 1.0 pt/gal of Clorox in water for 1-2 minutes with constant agitation. Use 1.0 gal of this diluted Clorox solution per 2 lb of seed. Prepare a fresh solution for each batch of seed. Wash seed for 5 minutes in running water and dry thoroughly at room temperature.

## **Bacterial and Fungal Diseases**

#### **Asparagus Rust**

For long-term management of rust, plant resistant varieties; see the Recommended Varieties table above. Control is especially important in 1- or 2-year-old beds, even with the use of resistant varieties. Scout fields, particularly non-cutting beds, for disease beginning in late June. Traditionally, sprays begin in August depending on weather and disease pressure. Rotate between the fungicides in the table below at the first sign of disease or when conditions favor disease development. Use high rates under severe pressure from rust.

| Code        | Product Name                            | Product Rate           | Active Ingredient(s)    | PHI          | REI | Bee |
|-------------|---|------------------------|-------------------------|--------------|-----|-----|
|             | (*=Restricted Use)                      |                        |                         | ( <b>d</b> ) | (h) | TR  |
| Rotate or t | ank mix one of the following            | protectant fungicides  |                         |              |     |     |
| M03         | mancozeb 75DF                           | 2.0 lb/A               | lb/A mancozeb           |              | 24  | N   |
| M05         | chlorothalonil 6F                       | 2.0 to 4.0 pt/A        | chlorothalonil          | 190          | 12  | N   |
| With one o  | f the following fungicides <sup>1</sup> |                        |                         |              |     |     |
| 3           | Rally 40WSP                             | 5.0 oz/A plus adjuvant | myclobutanil            | 180          | 24  | N   |
| 3           | tebuconazole 3.6F                       | 4.0 to 6.0 fl oz/A     | tebuconazole            | 180          | 12  | N   |
| M03 + 11    | Dexter Max                              | 2.0 to 2.2 lb/A        | mancozeb + azoxystrobin | 180          | 24  |     |

<sup>&</sup>lt;sup>1</sup>Rally and tebuconazole 3.6F should not be used consecutively; overuse of FRAC code 3 fungicides could lead to fungicide resistance development.

#### **Fusarium Root Rot**

The pathogen is ubiquitous in soils and may be present in fields where no asparagus has been grown. Plant varieties with tolerance to Fusarium Root Rot; see the Recommended Varieties table above. Stress caused by heavy insect feeding damage, herbicide injury, overharvesting, low soil pH, or low fertility may predispose crowns to Fusarium infection. For crown production, always plant treated seed and select a site where asparagus has never been grown before. For production fields, always plant disease-free crowns, transplants, or seed and select well-drained sites. If this is not possible, select fields that have not been in asparagus production for at least 8 years.

## **Leaf Blights**

Excessive rainfall during the summer months may lead to fungal leaf blights caused by *Alternaria* and *Cercospora* spp. Heavy infections may lead to premature defoliation and poor plant vigor later in the season and the following spring. The most noticeable signs of early leaf blight will be sporadic 'hot spots' of brown, dying ferns. Fields should be scouted regularly, especially during periods of prolonged wet weather. Additional fungicide applications may be necessary beyond those for Purple spot and Rust control. Fungicides used to control Purple Spot and Rust, such as chlorothalonil, tebuconazole 3.6F, or mancozeb will be useful for leaf blight control. Apply and rotate the following fungicides on a 7-14 day schedule as long as weather conditions are favorable for disease development.

| Code        | Product Name             | Product Rate       | Active Ingredient(s)    |              | REI | Bee |
|-------------|--------------------------|--------------------|-------------------------|--------------|-----|-----|
|             | (*=Restricted Use)       |                    |                         | ( <b>d</b> ) | (h) | TR  |
| M03         | mancozeb 75DF            | 2.0 lb/A           | mancozeb                | 180          | 24  | N   |
| M05         | chlorothalonil 6F        | 2.0 to 4.0 pt/A    | chlorothalonil          | 190          | 12  | N   |
| With one of | the following fungicides |                    |                         |              |     |     |
| 3           | tebuconazole 3.6F        | 4.0 to 6.0 fl oz/A | tebuconazole            | 180          | 12  | N   |
| M03 + 11    | Dexter Max               | 2.0 to 2.2 lb/A    | mancozeb + azoxystrobin | 180          | 24  |     |

## Phytophthora Crown and Spear Rot

In fields with poor drainage or low areas, apply one of the following fungicides according to the label.

**Cutting fields**: Apply 30-60 days before the first harvest and make a second application prior to first cutting. **Do not** apply Ridomil Gold, Ultra Flourish, or MetaStar one day prior to harvest or illegal residues may result.

New plantings: Apply after planting seedlings or after covering crowns. See labels for specific instructions.

| Code | Product Name       | Product Rate | Active Ingredient(s) | PHI | REI          | Bee |
|------|--------------------|--------------|----------------------|-----|--------------|-----|
|      | (*=Restricted Use) |              |                      | (d) | ( <b>h</b> ) | TR  |
| 4    | Ridomil Gold 4SL   | 1.0 pt/A     | mefenoxam            | AP  | 48           | N   |
| 4    | Ultra Flourish 2E  | 2.0 pt/A     | mefenoxam            | AP  | 48           | N   |
| 4    | MetaStar 2E AG     | 2 qt/A       | metalaxyl            | AP  | 48           | N   |

#### **Purple Spot**

Remove, mow, or burn brush (*i.e.*, dead ferns) after frost or during winter months to destroy the overwintering sources of the fungi (see Brush Removal above). Fungicide applications are not practical during the production season, because new spears emerge daily. Once fern stalks are full size, scout on a weekly basis and rotate the fungicides listed below every 2 to 4 weeks as long as conditions favor disease development or until frost.

| Code   | Product Name       | Product Rate        | (-)                     |     | REI | Bee |
|--------|--------------------|---------------------|-------------------------|-----|-----|-----|
|        | (*=Restricted Use) |                     |                         | (d) | (h) | TR  |
| M05    | chlorothalonil 6F  | 2.0 to 4.0 pt/A     | chlorothalonil          | 190 | 12  | N   |
| 11     | azoxystrobin 2.08F | 6.2 to 15.5 fl oz/A | azoxystrobin            | 100 | 4   | N   |
| M03+11 | Dexter Max         | 2.0 to 2.2 lb/A     | mancozeb + azoxystrobin | 180 | 24  |     |

## Beans (Snap and Lima)

**Recommended Snap Beans (Bush) Varieties** 

| Snap            | Variety <sup>1</sup> | Color <sup>2</sup> | Length | Sieve             | Use <sup>4</sup> | Days | Heat              | Reporte | d Disease | Resi | stanc | $e^6$ |     |     |
|-----------------|----------------------|--------------------|--------|-------------------|------------------|------|-------------------|---------|-----------|------|-------|-------|-----|-----|
| Beans<br>(Bush) |                      |                    | (inch) | Size <sup>3</sup> |                  |      | Tol. <sup>5</sup> | BCMV    | BCTV      | Cl   | Ua    | Psp   | Xap | Pss |
| Green           | Annihilator          | DG                 | 6.0    | 4                 | F,P              | 53   | X                 | R       | R         |      |       |       |     |     |
| Round           | Barron               | DG                 | 5.5    | 3-4               | F,P              | 54   |                   | R       | R         |      |       | R     | I   | R   |
| Podded          | Bowie                | MDG                | 5.5    | 3-4               | F,P              | 56   |                   | R       | R         |      |       |       |     |     |
| <b>Types</b>    | Bridger              | MDG                | 5.5    | 4-5               | F,P              | 52   | X                 | R       | R         |      |       | I     |     | I   |
|                 | Bronco               | DG                 | 5.3    | 3-4               | F                | 53   |                   | R       |           |      |       |       |     |     |
|                 | Caprice              | MDG                | 5.5    | 3-4               | F,P              | 56   |                   | R       |           | R    |       | R     | R   | I   |
|                 | Colter               | MDG                | 5.5    | 4                 | F                | 53   |                   | R       | R         |      | R     |       |     |     |
|                 | Crockett             | DG                 | 5.25   | 2-3               | F,P              | 58   |                   | R       | R         |      | R     | R     | R   | R   |
|                 | Dominator            | DG                 | 6.0    | 4                 | F,P              | 53   | X                 | R       | R         |      |       |       |     |     |
|                 | Hickok               | MDG                | 5.5    | 3-4               | F                | 54   |                   | R       | R         |      | R     |       |     |     |
|                 | Jade II              | DG                 | 6.5    | 4                 | F                | 60   |                   | R       |           |      | I     |       |     |     |
|                 | Jaguar               | DG                 | 5.5    | 3-4               | F,P              | 56   | X                 | R       |           | R    | I     |       |     |     |
|                 | Lewis                | MDG                | 5.5    | 3-4               | F,P              | 53   |                   | R       | R         |      | R     | R     |     | I   |
|                 | Maxibel              | MG                 | 7.0    | 2.3               | F                | 60   |                   |         |           |      |       |       |     |     |
|                 | Momentum             | DG                 | 5.8    | 3-4               | F                | 56   |                   | R       |           |      |       |       |     |     |
|                 | Nickel               | MG                 | 4.25   | 2-3               | F                | 53   |                   |         |           |      |       | I     |     |     |
|                 | Pike                 | MDG                | 5.25   | 3                 | F                | 55   |                   | R       | R         |      |       | I     | I   | I   |
|                 | Prevail              | DG                 | 5.5    | 3-4               | F                | 54   |                   | R       | I         |      |       |       |     |     |
|                 | Provider             | MG                 | 5.5    | 4-5               | F                | 55   |                   |         |           |      |       |       |     |     |
|                 | PV857                | DG                 | 5.5    | 4-5               | F                | 54   | X                 | R       |           |      | I     |       |     |     |
|                 | Strike               | MG                 | 5.5    | 3-4               | F                | 55   |                   | R       |           |      |       |       |     |     |
|                 | SV1137GF             | MG                 | 5.5    | 3-4               | F                | 53   |                   | R       |           | R    |       |       |     |     |
|                 | Sybaris              | DG                 | 5.8    | 3-4               | F,P              | 56   |                   | R       |           |      | I     |       |     |     |
|                 | Tema                 | DG                 | 5.5    | 3                 | F                | 53   |                   | R       |           |      |       |       |     |     |
|                 | Valentino            | DG                 | 5.75   | 3                 | F                | 53   |                   | R       |           |      | R     |       |     |     |
|                 | Wyatt                | DG                 | 5.75   | 3-4               | P                | 54   |                   | R       | R         |      |       | R     | R   | R   |
| Green           | Furano               | MG                 | 5.5    |                   | F,P              | 54   |                   | R       |           |      |       |       |     |     |
| Flat            | Greencrop            | MG                 | 6.5    |                   | F                | 55   |                   |         |           |      |       |       |     |     |
| Podded          | Navajo               | MDG                | 5.5-6  |                   | P                | 55   |                   |         |           | R    |       |       |     |     |
| Types           | Roma II              | MG                 | 5.5    |                   | F,P              | 58   |                   | R       |           |      |       |       |     |     |
| Турсь           | Tapia                | MG                 | 6      |                   | F,P              | 54   |                   | R       |           |      | I     |       |     |     |
|                 | Usambara             | MG                 | 5.5    |                   | P                | 54   | X                 | R       |           |      |       | I     |     |     |
|                 | Velero               | MDG                | 6.25   |                   | P                | 56   |                   | R       | R         |      |       |       |     |     |
| Yellow          | Carson               | Y                  | 5.5    | 4-5               | F,P              | 56   |                   | R       |           | R    |       |       |     | R   |
| (Wax)           | Eureka               | Y                  | 5.5    | 4-5               | F                | 56   |                   | R       |           |      |       |       |     | R   |
| Round           | Gold Mine            | Y                  | 5.3    | 4-5               | P                | 56   |                   | R       |           |      |       | R     |     |     |
| Podded          | Gold Rush            | MY                 | 6.0    | 4                 | F                | 55   |                   | R       |           |      |       | 11    |     |     |
| Types           | Rocdor               | Y                  | 6.0    | 4                 | F                | 53   |                   | R       |           | R    |       | R     |     |     |
| rypes           | SV1003GF             | MY                 | 5.2    | 3-4               | F                | 56   |                   | R       |           | - 1  |       | 11    |     | I   |
|                 | abotically wit       |                    | 5.2    | J-T               | 1                | 50   | l                 | 11      | l         | 1    | İ     | l     | l   | _ 1 |

<sup>&</sup>lt;sup>1</sup>Listed alphabetically within type.

<sup>&</sup>lt;sup>2</sup>G=Green, Y=Yellow, M=Medium and D=Dark.

<sup>&</sup>lt;sup>3</sup>Bean diameter category for majority of beans at harvest, 2=14.5/64 to 18.5/64 inch, 3=18.5/64 to 21.0/64 inch, 4=21.0/64 to 24.0/64 inch, 5=24.0/64 to 27.0/64 inch.

<sup>&</sup>lt;sup>4</sup>F=fresh, P=processing Not all processing beans that perform well in the region are listed; consult with your processor for variety recommendations.

<sup>&</sup>lt;sup>5</sup>Heat Tol.=Heat Tolerance. Heat tolerant varieties produce a high yield and a high percent of marketable pods when plants are exposed to high temperatures during flowering and pod set.

<sup>&</sup>lt;sup>6</sup>Disease resistance reported from source seed companies. R=Resistant; I=Intermediate/partial resistance; BCMV=Bean Common Mosaic Virus; BCTV=Beet Curly Top Virus; Ua=rust caused by *Uromyces appendiculatus*; Cl=Anthracnose caused by *Colletotrichum lindemuthianum*; Psp=Halo Blight caused by *Pseudomonas savastanoi pv. phaseolicola*; Xap=Common Blight caused by *Xanthomonas axonopodis pv. phaseoli*; Pss=Bacterial Brown Spot caused by *Pseudomonas syringae pv. syringae*.

#### **Recommended Lima Beans Varieties**

| Туре                        | Variety <sup>1</sup>       | Comments and Downy Mildew Resistance <sup>2</sup>                        |
|-----------------------------|----------------------------|--|
| Lima Beans,                 | Concentrated Fordhook      | 94 days, no resistance to current races of Downy Mildew, variable yields |
| Fordhook Types <sup>3</sup> | Fordhook 242               | 77 days, no resistance to current races of Downy Mildew                  |
| Lima Beans,                 | C-elite Select             | 84 days, resistant to Downy Mildew race E                                |
| Baby Types <sup>3</sup>     | Cypress                    | 77 days, cold soil tolerance, resistant to Downy Mildew race E           |
|                             | Dixie Butter Pea           | 75 days, no resistance to current races of Downy Mildew                  |
|                             | Jackson Wonder             | 85 days, no resistance to current races of Downy Mildew, speckled type   |
|                             | Maestro                    | 77 days, resistant to Downy Mildew race E                                |
|                             | Maffei-15                  | 80 days, resistant to Downy Mildew race F                                |
|                             | Meadow                     | 77 days, resistant to Downy Mildew race E                                |
|                             | 184-85                     | 86 days, resistant to Downy Mildew race E                                |
| Lima Beans,                 | Big 6                      | No resistance to Downy Mildew  |
| Pole Types                  | Big Mama                   | No resistance to Downy Mildew  |
|                             | Dr. Martin                 | No resistance to Downy Mildew  |
|                             | King of the Garden         | No resistance to Downy Mildew  |
|                             | Locally Selected Heirlooms | No resistance to Downy Mildew  |

<sup>&</sup>lt;sup>1</sup>Listed alphabetically within type. <sup>2</sup>Based on results from University of DE tests. <sup>3</sup>Use varieties recommended by processors. Consult the University of DE Extension at: http://extension.udel.edu/ag/vegetable-fruit-resources/vegetable-small-fruits-program/variety-trial-results/for variety trial results.

### **Variety Selection and Seed Treatment**

Marketability, adaptability to the area, disease resistance and consistency in production should be considered when selecting snap bean types and varieties. Snap beans varieties can be bush types (can be harvested mechanically), or pole types (usually hand harvested). Pole types yield better in long season areas. Use seeds treated with fungicides to prevent diseases; see the Disease Control section below. Rough handling of seed greatly reduces germination.

#### Poor Pod Set, Deformed Pods, Split Set

High night temperatures during bloom (>  $75^{\circ}$ F, >  $24^{\circ}$ C) cause diminished pollen production and result in poor pod set, deformed pods with missing seeds, and "split set". Varieties differ in their heat susceptibility; choose only heat tolerant varieties for summer flowering plantings. Consult the variety recommendations table above or your seed supplier for information on heat tolerant varieties for your area.

#### **Recommended Nutrients Based on Soil Tests**

Before using the table below, check the suggestions on rate, timing, and placement of nutrients in your soil test report and chapter B Soil and Nutrient Management. Your state's soil test report recommendations and/or your farm's nutrient management plan supersede recommendations found below.

|                          |          | Soi | l Phospl                      | horus Lo      | evel        | So  | il Potas         | sium Le       | vel         |                                     |
|--------------------------|----------|-----|-------------------------------|---------------|-------------|-----|------------------|---------------|-------------|-------------------------------------|
| Beans <sup>1,2</sup>     |          | Low | Med                           | High<br>(Opt) | Very<br>Hig | Low | Med              | High<br>(Opt) | Very<br>Hig |                                     |
|                          | N (lb/A) |     | P <sub>2</sub> O <sub>5</sub> | (lb/A)        | h           |     | K <sub>2</sub> O | (lb/A)        | h           | Nutrient Timing and Method          |
| Snap Beans               | 40-80    | 80  | 60                            | 40            | $0^{3}$     | 80  | 60               | 40            | $0^{3}$     | Total nutrient recommended          |
|                          | 20-40    | 80  | 60                            | 40            | $0^{3}$     | 80  | 60               | 40            | $0^{3}$     | Broadcast and disk-in               |
| Single Crop              | 20-40    | 0   | 0                             | 0             | 0           | 0   | 0                | 0             | 0           | Sidedress 4 weeks after planting    |
| Snap Beans<br>After Peas | 20-40    | 80  | 60                            | 40            | $0^{3}$     | 80  | 60               | 40            | $0^{3}$     | Total nutrient recommended          |
|                          | 0-20     | 80  | 60                            | 40            | $0^{3}$     | 80  | 60               | 40            | $0^{3}$     | Broadcast and disk-in               |
| After Peas               | 0-20     | 0   | 0                             | 0             | 0           | 0   | 0                | 0             | 0           | Sidedress 4 weeks after planting    |
| Lima Beans               | 60-90    | 100 | 60                            | 20            | $0^{3}$     | 140 | 100              | 60            | $0^{3}$     | Total nutrient recommended          |
|                          | 30-40    | 100 | 60                            | 20            | $0^{3}$     | 140 | 100              | 60            | $0^{3}$     | Broadcast and disk-in               |
| Single Crop              | 20       | 0   | 0                             | 0             | 0           | 0   | 0                | 0             | 0           | Band place with planter             |
|                          | 20       | 0   | 0                             | 0             | 0           | 0   | 0                | 0             | 0           | Sidedress 3-5 weeks after emergence |
| Lima Beans               | 30-40    | 0   | 0                             | 0             | 0           | 0   | 0                | 0             | 0           | Total nutrient recommended          |
| After Peas               | 20       | 0   | 0                             | 0             | 0           | 0   | 0                | 0             | 0           | Band place with planter             |
| Aitei reas               | 20       | 0   | 0                             | 0             | 0           | 0   | 0                | 0             | 0           | Sidedress 3-5 weeks after emergence |

<sup>&</sup>lt;sup>1</sup>Apply 1-2 lb/A of boron (B) every 3 yr on most soils; see also Table B-7. in chapter B Soil and Nutrient Management. **Do not** place B in starter fertilizers due to sensitivity problems. <sup>2</sup>Apply 25-30 lb/A of sulfur (S) for most soils. <sup>3</sup>In VA, crop replacement values of 20 lb/A of P<sub>2</sub>O<sub>5</sub> and 40 lb/A of K<sub>2</sub>O are recommended on soils testing Very High.

#### F. Beans (Snap and Lima)

## **Plant Tissue Testing**

Plant tissue testing can be a valuable tool to assess crop nutrient status during the growing season to aid with inseason fertility programs or to evaluate potential deficiencies or toxicities. Critical snap bean tissue test values for most recently matured leaves up to first bloom: N 3-4%, P 0.3-0.5%, K 2.0-3.0%, Ca 0.8-1.5%, Mg 0.25-0.45% and S 0.2-0.4%. For additional nutrients and other growth stages consult with a tissue testing laboratory or this web link at the University of Florida: <a href="https://edis.ifas.ufl.edu/publication/ep081">https://edis.ifas.ufl.edu/publication/ep081</a>.

## Site selection, soil, and fertilization

Well-drained friable sandy loams to clay loams are well suited for legumes. Avoid compacted soils that can flood. Slightly acid soils (pH 6-6.5) are preferred. If lime is needed, apply it several months before planting. All P and K can be applied before planting. Beans respond to N applications, especially bush types.

#### **Planting and Harvesting Dates**

**Note**: In PA and normally cooler areas, delay the start of planting by 10 days and stop planting 14 days sooner than indicated below. In the southern part of the region, plantings that will result in pod set at temperatures above 90°F (commonly mid-July to early August) are at risk of blossom drop, split set, high cull percentage, and reduced yield.

| Variety         | Planting Dates   | Harvesting Dates      |
|-----------------|--|-----------------------|
| Market Snap     | April 10 - August 10                                   | June 20 - October 20  |
| Processing Snap | April 20 - August 10                                   | July 1 - October 20   |
| Fordhook Lima   | May 15 - July 10                                       | August 1 - October 20 |
|                 | (June 20 - July 10 in the southern part of the region) | _                     |
| Baby Lima       | May 15 - July 20                                       | August 1 - October 30 |
| Pole Lima       | May 15 - June 15                                       | July 15 - October 30  |

## **Spacing**

#### Snap Beans.

Rows 30-36 inches apart, 6-10 plants/ft. Plant 50-75 lb/A of seed depending on seed size (lower rate for lighter seeds). Narrow rows increase yields but render late-season tillage difficult. Plant in rows 18-24 inches apart with 5-7 plants/ft. Plant 75-120 lb/A of seed, depending on seed size. Calibrate planter according to seed size. Sow 1-1½ inches deep in light sandy soil; shallower in heavier soil.

#### Lima Beans, Fordhook Type.

Rows 30-36 inches apart, 2 plants/ft. Plant 85 lb/A of seed, 1½ inches deep.

#### Lima Beans, Baby Types.

Rows 30-36 inches apart, 3-4 plants/ft. Plant 50 lb/A of seed, 1½ inches deep (deeper if soil is dry). For irrigated fields: Rows 18-30 inches apart, 4-5 inches between plants; plant 96 lb/A of seed at close spacing and 78 lb/A at wider spacing.

#### Lima Beans, Pole Types.

Large-seeded pole lima beans are often started in a cold frame or greenhouse which results in higher germination percentages and earlier crops. Plant 1 seed per cell at a depth of 1 inch in containers or plug flats with cells that are at least 1.5 inches in diameter and 2 inches deep. Use a sterile commercial greenhouse medium. Bottom heat will stimulate growth and help produce transplants quicker. Transplant to the field once plants have the first true leaves. Do not allow transplants to become completely root bound. Do not disturb roots during the transplanting process or stunting may occur. Pole lima beans are very vigorous and should not be planted too close together or excessive vine growth may reduce yields. Space plants at a distance of 3-6 ft in the row (less vigorous types closer, more vigorous types further apart) with a minimum of 5 ft between rows.

#### **Irrigation**

Snap and lima beans are grown under irrigated and dryland conditions. Bean crops respond to irrigation and highest yields are obtained when soil moisture is maintained at 50% of field capacity or higher, from the 2 trifoliate leaf stage through pod sizing. Water use during flowering and pod sizing can be over 0.25 inches/day and water deficit during this period will have the greatest negative impact on yield and pod quality. However, a balance must be struck between maintaining adequate moisture for pod growth and minimizing wetness in the canopy which promotes White Mold in all beans and Downy Mildew and Pod Blight in lima beans.

### **Trellising Pole Lima Beans**

Sturdy wooden or metal posts should be spaced every 15-20 ft in the row. Additional smaller spacer stakes may be needed in between posts. At least 5 ft, preferably 6 ft, of the posts or stakes should be above ground. Tightly stretch a 10-12 gauge wire and nail it to the tops of the stakes. Stretch a smaller wire or twine and nail it to the posts halfway up above the ground. Then tie the twine in a crisscross fashion to the top wire and to the bottom wire (or twine) on which the beans will climb. An individual stake or line should be placed at each plant for initial climbing to the trellis. Bean supports should be put up before the bean plants begin producing "runners" and falling over. A ground wire may also be used and then twine is woven in a V fashion over the top wire and under the bottom wire. An alternative system would use 6 ft plastic netting attached to the posts and a top and bottom wire. Trellises have to be sturdy enough to support the heavy lima bean vines.

#### **No-Till / Conservation Tillage**

Snap and lima beans have been successfully grown in no-till and conservation tillage systems, though lima bean yields are often lower, and residues can make harvest more difficult. In no-till systems, bean seeds are usually drilled into the stubble/plant residue of a small grain crop. Consider bean variety, date of planting, soil fertility practices, insect control, planting equipment, mulch, residue at harvest, and weed species in the field. For more information on this production method, see section A 6. Conservation Tillage Crop Production.

#### **Harvest and Post-Harvest Considerations**

<u>Processing snap beans</u> are usually harvested when 50% of the beans are sieve size 4 or smaller, but this percentage will depend on processor needs and variety. Yield of processing snap beans ranges from 4 to 6 ton/A. Processing should occur soon after harvest and transport times should be minimized. Washing and precooling shelled beans is recommended for distance transport.

<u>Fresh market snap beans</u> are either hand harvested multiple times at the desired size or machine harvested when the highest percentage of marketable beans can be obtained. Yield of fresh market snap beans ranges from 150 to 250 bushel/A. Beans for fresh market shipping should meat US No. 1 standards or higher.

<u>Baby lima beans</u> for mechanical picking are harvested when the highest percentage of full pods can be obtained and when plants have approximately 10% dry pods. Hand-picked lima beans are picked at the full green seed stage. <u>Fordhook lima beans</u> are harvested when the highest percentage of full pods can be obtained but before any pods have dried.

#### **Grading and Packing**

A grading line will typically have offloading and conveying belts, a gravity separator to remove soil, rocks, and heavy field trash, an air blast trash remover for leaves, stems, and other light field trash, a rotating drum tumbler to remove pin beans and immature pods through slots, a broken bean eliminator, vibrating tables where good pods are further segregated from field trash, a sizer for processing beans, vibrating washers where pods are rinsed with water to remove soil particles and to remove some of the field heat, grading tables where pods are manually inspected to remove overmature, blemished, decayed, or other defective pods, and for fresh market beans, a box filler. Beans are moved by vibration into wire bound crates or waxed cartons, which are weighed and unloaded onto a box closing machine after which boxes go to a cold storage area. In smaller operations, many of these tasks will be done by hand at a sorting table. Field packing is practical mainly for direct market and local sales. Beans may also be harvested directly by consumers or local wholesalers as U-pick.

#### **Cooling and Storage**

Fresh market snap beans are highly perishable and should be cooled rapidly after harvest, preferably to 40-43°F (4-6°C). Vacuum or forced-air cooling can be effective, but the preferred method is hydrocooling as the cold water cools beans rapidly and the free moisture helps prevent wilting or shriveling. Use chlorinated water with a 55-70 ppm free chlorine concentration and pH of 6.5-7 (neutral) for washing and hydrocooling.

Beans should be stored at 39-45°F (4-7°C) and 95% relative humidity. Under these conditions, beans will maintain quality for 7-10 days. Temperatures of 38°F (3°C) and lower may cause significant chilling injury. Beans lose moisture rapidly if not properly protected by packaging or by a relative humidity of 95% or above. When the relative humidity approaches saturation, as in consumer packages, temperatures above 45°F (7°C) must be avoided to prevent serious decay within a few days. Beans should not be stored or shipped with ethylene generating fruits and vegetables.

## Weed Control

## THE LABEL IS THE LAW-see the Pesticide Use Disclaimer on the first page of chapter F. Recommended Herbicides

- **1.** Identify the weeds in each field and select recommended herbicides. More information is available in the "Herbicide Effectiveness on Common Weeds in Vegetables" (Table E-3) in chapter E Pest Management.
- 2. Minimize herbicide resistance development. Identify the herbicide mode of action group number and follow recommended good management practices; bolded group numbers in tables below are herbicides at higher risk for selecting resistant weed populations. Include non-chemical weed control whenever possible.

| 1. Non-    | selective or Burndown              |                               |                              |                                |            |            |
|------------|------------------------------------|-------------------------------|------------------------------|--------------------------------|------------|------------|
| Group      | Product Name<br>(*=Restricted Use) | Product Rate                  | Active Ingredient            | Active Ingredient Rate         | PHI<br>(d) | REI<br>(h) |
| 9          | Roundup PowerMax 4.5L              | 16 to 32 fl oz/A              | glyphosate                   | 0.75 to 1.13 lb acid           |            | 24         |
|            | "Generic" glyphosate 3L            | 24 to 48 fl oz/A              |                              | equivalent/A                   |            |            |
| -Apply pre | e-plant or preemergence.           | ·                             | ·                            | ·                              |            |            |
| -Some gly  | phosate formulations may req       | uire an adjuvant, refer to la | abel. Tank mix with appropr  | iate herbicides for residual v | weed cor   | ntrol.     |
| -Glyphosa  | te controls many perennial we      | eeds as well as annuals if a  | pplied when the weed is acti | vely growing and has reach     | ed the st  | tage of    |
| growth lis | sted on the labelRepeat app        | olications are allowed, with  | maximum application of 5.    | 3 qt/A per year.               |            |            |
| 22         | Gramoxone SL 2.0*                  | 2.5 to 4 pt/A                 | paraquat                     | 0.6 to 1 lb/A                  |            | 12         |
|            | Gramoxone SL 3.0*                  | 1.7 to 2.7 pt/A               |                              |                                |            |            |

<sup>-</sup>Apply pre-plant or preemergence. Always include an adjuvant (nonionic surfactant or crop oil concentrate). Tank mix with appropriate herbicides for residual weed control. -Paraquat may not control established grasses. Spray coverage is essential for optimum control.

-Rainfastness 30 min. A maximum of 3 applications per year are allowed.

-Restricted-use pesticide. Only certified applicators, who successfully complete the paraquat-specific training, can mix, load or apply paraquat. Application of paraquat "under the direct supervision" of a certified applicator is no longer allowed. Required training link (http://usparaquattraining.com); certified applicators must repeat training every three years.

| Group                   | Product Name (*=Restricted Use)  | Product Rate   | Active Ingredient   | Active Ingredient Rate                    | PHI (d)  | REI<br>(h) |
|-------------------------|--|--|---|---|----------|------------|
| 2                       | Pursuit 2L   | 1.5 to 2.0 fl oz/A   | imazethapyr   | 0.024 to 0.031 lb/A                       | 30       | 4          |
| -Lima be                | ans; labeled for snap bean   | in NJ only.  |   | •   | •        |            |
| dry weat<br>-Pursuit re | pre-plant incorporated or to<br>her follows application. Prin<br>esidues persist in the soil after<br>an ALS inhibitor, Group 2  | narily controls broadleaf wee<br>or harvest and may affect fol | eds. Combine with another h<br>lowing crops. Follow label i | erbicide to control annual grantructions. | rasses.  | when       |
|                         | m Pursuit application at plan  | C  | s and 1.5 fl oz for snap bean                               | s.  |          |            |
| -Maximu                 | m number of applications per   | year: 1.   |   |   |          |            |
| 2                       | Sandea 75DF  | 0.5 to 1.0 oz/A  | halosulfuron  | 0.024 to 0.047 lb/A                       | 30       | 12         |
| most cor<br>-Use the l  | ter seeding but before cracking<br>sistent when the application<br>ower rate on coarse-textured<br>infalls before crop emergency | was followed by rainfall or (sandy) soils low in organic       | irrigation. matter, and the higher rate                     |   |          |            |
|                         | pply Sandea to crops treated   | 1 0  |   | foliar applied organophosph               | ate inse | cticide    |
| within 2                | I days before or 7 days after<br>e in the region to this family  | a Sandea applicationSa   | andea is an ALS inhibitor, C                                | Group 2 herbicide, and there              |          |            |
| 3                       | Prowl H2O 3.8CS  | 1.0 to 3.0 pt/A  | pendimethalin   | 0.48 to 1 lb/A                            |          | 24         |
| 3                       | Prowl 3.3 EC   | 1.2 to 3.6 pt  | penamemann  | 0.5 to 1.5 lb/A                           |          | 2-7        |
| -Labeled                | only for pre-plant incorporat  | 1  | planting and incorporate the                                |   | nches o  | f soil.    |
|                         | er rates are recommended for   |  |   |   |          |            |
|                         |  |  | s are anticipated during eme                                |   |          |            |
| weeds                   | 20 Hot use when some ure ex  |  |   |   |          |            |
|                         | pply more than once per crop   |  |   |   |          |            |

-Primarily controls annual grasses and a few broadleaf weeds (weak on ragweed). Poor incorporation can reduce overall weed control. -Treflan may be applied up to 4 weeks prior to planting. -**Do not** use or reduce the rate used when cold, wet soil conditions are expected,

-Snap beans only. Pre-plant incorporated applications only; incorporate by disking twice into 3-4 inches of soil immediately after

**EPTC** 

2.5 to 3 lb/A

application. Useful for nutsedge control, annual grasses, and some broadleaf weeds.

2. Soil-Applied (Pre-plant Incorporated or Preemergence) Eptam - continued next page

3 to 3.5 pt/A

or crop injury may result. -Maximum application not addressed on label.

-Labeled for pre-plant incorporation only; incorporate into 2-3 inches of soil within 8 h after application.

Eptam 7E

2. Soil-Applied (Pre-plant Incorporated or Preemergence) Eptam - continued

| -Combin | -Combining Eptam with Dual Magnum may improve weed control but may increase the risk of crop injury when weather conditions are |                |           |                    |    |    |  |  |
|---------|---|----------------|-----------|--------------------|----|----|--|--|
| adverse | adverse. <b>Do not</b> exceed 9 pt/A per year (3.5 pt/A on coarse-textured soils).  |                |           |                    |    |    |  |  |
| 13      | Command 3MF   | 4 to 6 fl oz/A | clomazone | 0.094 to 0.14 lb/A | 45 | 12 |  |  |

- -Lima beans only. Special Local Needs Label 24(c) has been approved for the use of Command in DE, MD, NJ, and VA (expires 4/29/2025 in DE; 12/31/2025 in MD; 12/31/2024 in VA; 12/31/2022 in NJ).
- -Apply to suppress annual grasses and certain broadleaf weeds including common lambsquarters, velvetleaf, spurred anoda, and jimsonweed. Use the lower rate on coarse-textured soils low in organic matter and higher rates on fine-textured soils and on soils with high organic matter. Some temporary crop injury (partial whitening of leaf or stem tissue) may be apparent after crop emergence; beans recover from minor early injury without affecting yield or earliness.

-Observe all precautions. Maximum number of applications per season: 1.

| 13        | Command 3ME                | 6.4 to 10.7 fl oz/A       | clomazone                  | 0.15 to 0.25 lb/A          | 45        | 12     |
|-----------|----------------------------|---------------------------|----------------------------|----------------------------|-----------|--------|
| -Snap bea | ans only. Apply to control | annual grasses and many b | roadleaf weeds including c | ommon lambsquarters, velve | etleaf, s | purred |

- anoda, and jimsonweed. Command will not control yellow nutsedge, mustards, morningglory species, or pigweed species.
- -Use the lower rate on coarse-textured soils low in organic matter and higher rates on fine-textured soils and on soils with high organic matter. Some temporary crop injury (partial whitening of leaf or stem tissue) may be apparent after crop emergence; beans recover from minor early injury without affecting yield or earliness.
- -WARNINGS: Command spray or vapor drift may injure sensitive crops and other vegetation up to several hundred yards from the point of application. **Do not** apply adjacent to sensitive crops (see label) or vegetation, or under unfavorable wind or weather conditions. Command may limit subsequent cropping options, see the label. -Maximum number of applications per season: 1.

Reflex 2SL 1 to 1.5 pt/A fomesafen 0.25 to 0.375 lb/A

- -Snap beans only. Controls several common broadleaf weeds. Tank mix for control of annual grasses.
- -Maximum of 1.25-1.5 pt/A may be applied either preemergence or postemergence in one year. Maximum rates vary by state (see Regional Use Map on herbicide label for details).

-Do not apply more than once in a 2-year period (alternate year applications). Rotational restrictions for most vegetables is 18 months.

| 14+14 | Spartan Charge 3.5EC | 3 to 3.75 fl oz/A | sulfentrazone + | 0.082 to 0.103 lb/A | <br>24 |
|-------|----------------------|-------------------|-----------------|---------------------|--------|
|       |                      |                   | carfentrazone   |                     |        |

- -Lima beans only. -A Special Local Needs Label 24(c) has been approved for the use of Spartan Charge for lima beans in DE only (expired in 2021, check if it has been renewed before use). Labeled for ALS-resistant pigweed (Group 2 herbicides). Do not use Spartan Charge if temporary crop injury is not acceptable.
- -Combine with another herbicide to control annual grasses. Apply no later than 3 days after seeding, but **do not** apply after cracking. Expect some temporary crop injury after emergence.

Dual Magnum 7.62E 1 to 2 pt/A s-metolachlor 0.95 to 1.91 lb/A

-Pre-plant incorporated or preemergence; incorporated applications should be worked into the soil 2-3 inches deep by disking twice with blades set 4-6 inches deep. Primarily controls annual grasses and nutsedge; nutsedge control is improved with pre-plant incorporation. Dual will not control emerged weeds. A postemergence herbicide, may be required for adequate broadleaf weed control.

-Do not apply more than 2 pt/A during any one crop year.

## 3. Postemergence

| Group | Product Name<br>(*=Restricted Use) | Product Rate                      | Active Ingredient | Active Ingredient Rate | PHI (d) | REI<br>(h) |
|-------|------------------------------------|-----------------------------------|-------------------|------------------------|---------|------------|
| 1     | Select 2EC<br>Select Max 0.97EC    | 6 to 8 fl oz/A<br>9 to 16 fl oz/A | clethodim         | 0.07 to 0.125 lb/A     | 21      | 12         |
|       | Assure II/Targa 0.88EC             | 6 to 14 fl oz/A                   | quizalofop        | 0.04 to 0.10 lb/A      | 15      | 12         |
|       | Poast 1.5EC                        | 1 to 2 pt/A                       | sethoxydim        | 0.2 to 0.5 lb/A        | 15      | 12         |

- -Select Max and Poast can be applied to snap beans and lima beans; Assure II/Targa labeled for snap beans only.
- -Select 2EC: use crop oil concentrate (COC) at 1% v/v (1 gal/100 gal spray solution). Select Max: use nonionic surfactant (NIS) at 0.25% v/v (1 qt/100 gal spray solution). **Poast**: use COC at 1% v/v. **Assure II/Targa**: use COC at 1% v/v.
- -The use of COC may increase the risk of crop injury under hot or humid conditions. To reduce this risk, omit additives or switch to NIS when grasses are small and soil moisture is adequate.
- -Use lower labeled rates for annual grass control and higher labeled rates for perennial grass control.
- -Addition of nitrogen is not recommended.
- -Yellow nutsedge, wild onion, wild garlic, and broadleaf weeds will not be controlled. -Controls many annual and certain perennial grasses, including annual bluegrass, but Poast is preferred for goosegrass control. For best results, treat annual grasses when they are actively growing and before tillers are present. Control may be reduced if grasses are large or under hot or dry weather conditions.
- -Repeated applications may be necessary to control certain perennial grasses. If repeat applications are necessary, allow 14 days between applications. -Do not tank mix with or apply within 2 to 3 days of any other pesticide, unless labeled, as this may increase the risk of crop injury or reduce the control of grasses. -Rainfastness is 1 h.
- -Do not apply more than 8 fl oz of Select 2EC in a single application and do not exceed 2 pt/A for the season; do not apply more than 16 fl oz of Select Max in a single application and **do not** apply more than 1 application per season.
- -Do not apply Assure II/Targa within 7 days of another Assure II/Targa application. Do not make more than 2 applications per season, and **do not** exceed 14 fl oz/A for the season.
- -Do not apply more than 2.5 pt/A Poast in a single application and do not exceed 4 pt/A for the season.

<sup>3.</sup> Postemergence - continued next page

#### F. Beans (Snap and Lima)

#### 3. Postemergence - continued

| 2 | Raptor 1L | 4 fl oz/A | imazamox | 0.031 lb/A | <br>4 |
|---|-----------|-----------|----------|------------|-------|
| _ |           |           |          | 0.000.1    | 1     |

- -Apply to control annual broadleaf weeds when the crop has 1-2 fully expanded trifoliate leaves but before bloom stage of bean growth
- -Add nonionic surfactant to be 0.25% of the spray solution (1 qt/100 gal of spray).
- -Add 0.5 to 1 pt/A of bentazon (Basagran) to reduce the expression of injury symptoms or use **Varisto 4.18L** which is a prepackaged mixture of Raptor plus Basagran; 21 fl oz of Varisto = 4 fl oz of Raptor and 21 fl oz of Basagran 4L
- -Strictly observe all plant back restrictions.
- -Raptor is an ALS inhibitor, Group 2 herbicide, and there is widespread resistance in the region to this family of herbicides.
- -Rainfastness is 1 h. **Do not** apply more than 4 fl oz/A per year and more than one application per growing season.

 2
 Sandea 75DF
 0.50 to 0.66 oz/A
 halosulfuron
 0.023 to 0.031 lb/A
 30
 12

- -Apply with nonionic surfactant at 0.25% of the spray solution (1 qt/100 gal of spray solution) to control yellow nutsedge and certain annual broadleaf weeds. Use only the lower rate when treating snap beans.
- -Applications should be sprayed when the crop has 2-3 trifoliate leaves and annual weeds are less than 2 inches tall. (Treatments applied when beans are younger increases the risk of temporary stunting, and applications after the 3 trifoliate leaf stage increases the risk of a split set.) Occasionally, slight yellowing of the crop may be observed within a week of Sandea application. When observed, recovery is rapid with no effect on yield or maturity.
- -Sandea provides both residual and postemergence control of susceptible weed species. Provides control of yellow nutsedge and certain annual broadleaf weeds. Control of weeds taller than 3 inches may not be adequate.
- -Sandea is an ALS inhibiting herbicide and resistant weed populations are common in the region. **Do not** use Group 2 herbicides repeatedly in the same field.
- **-Do not** apply Sandea to crops treated with a soil-applied organophosphate insecticide, or use a foliar applied organophosphate insecticide within 21 days before or 7 days after a Sandea application.
- -Rainfastness is 4 h. Do not apply more than 2 applications, or more than 2 oz of product per year.

| _ | D 47        | 1 . 2 ./4   |          | 0.7 : 1.11 /4 | 20 40   |
|---|-------------|-------------|----------|---------------|---------|
| 6 | Basagran 4L | 1 to 2 pt/A | bentazon | 0.5 to 1 lb/A | 30   48 |

- -Apply when beans have fully expanded first trifoliate leaves. Use lower rate to control common cocklebur, mustards, and jimsonweed and the higher rate to control yellow nutsedge, common lambsquarters, common ragweed, and Canada thistle (2 applications may be needed to control nutsedge and thistle). Basagran will not control pigweed species.
- -Temporary, pronounced crop injury may be observed that can result in delayed maturity.
- -The use of oil concentrate may increase the risk and severity of crop injury. To reduce the risk of crop injury, omit additives or switch to a nonionic surfactant when weeds are small and soil moisture is adequate. **Do not** spray when temperatures are over  $90^{\circ}F$  ( $32^{\circ}C$ ).
- -Rainfastness is 4 h.

| 14 | Reflex 2SL | Rates vary, refer to the | fomesafen | 0.125 to 0.375 lb/A | 30 | 24 |
|----|------------|--------------------------|-----------|---------------------|----|----|
|    |            | specific label           |           |                     |    |    |

- -Snap beans only. Apply when snap beans have 1-2 fully expanded trifoliate leaves.
- -The recommended rate is 0.5 to 0.75 pt/A based on local research. This is lower than the labeled rate to reduce the risk of crop injury.
- -Use the lower recommended rate when weeds are small or when there is good soil moisture, high humidity, and warm cloudy weather causing "soft" growing conditions. Add nonionic surfactant to be 0.25% of the spray solution (1 qt/100 gal of spray).
- -Tank mix with bentazon to improve the control of common lambsquarters, smartweed, velvetleaf, cocklebur, galinsoga, and yellow nutsedge. Use of crop oil can improve weed control but may slightly reduce crop tolerance.

Do not use urea ammonium nitrate (UAN) or ammonium sulfate (AMS) on snap beans or severe injury may occur.

- -Lima beans and most other vegetables are sensitive to fomesafen.
- -Reflex provides both residual and postemergence control of susceptible weed species.
- -Be sure to consider rotational crops when deciding to apply fomesafen. Rainfastness is 1 h.
- -Maximum Reflex application: 1.25 to 1.5 pt/A IN ALTERNATE YEARS.

#### 3. Postharvest

| Group | Product Name<br>(*=Restricted Use) | Product Rate   | Active Ingredient | Active Ingredient Rate | PHI<br>(d) | REI<br>(h) |
|-------|------------------------------------|----------------|-------------------|------------------------|------------|------------|
| 22    | Gramoxone SL 2.0*                  | 2.25 to 3 pt/A | paraquat          | 0.56 to 0.75 lb/A      |            | 24         |
|       | Gramoxone SL 3.0*                  | 1.5 to 2 pt/A  |                   |                        |            |            |

- -A Special Local Needs 24(c) label has been approved for Gramoxone SL 2.0 in VA (expires 12/31/2022) and a Supplemental Label in DE for the use of Gramoxone SL 2.0 and Gramoxone SL 3.0 for postharvest application to desiccate the crop.
- -Apply after the last harvest for bareground or plasticulture. Always include an adjuvant.
- -Spray coverage is essential for optimum effectiveness. See the label for additional information and warnings.
- -Rainfastness 30 min. A maximum of 2 applications for crop desiccation are allowed.
- -Restricted-use pesticide. Only certified applicators, who successfully complete the paraquat-specific training, can mix, load or apply paraquat. Application of paraquat "under the direct supervision" of a certified applicator is no longer allowed. Required training link (http://usparaquattraining.com); certified applicators must repeat training every three years.

|   | 4.   | Other | Labeled       | Herbicides       | These    | products  | are  | labeled | but | limited | local | data | are | available; | and/or | are | labeled | but | not |
|---|------|-------|---------------|------------------|----------|-----------|------|---------|-----|---------|-------|------|-----|------------|--------|-----|---------|-----|-----|
| ı | rece | mmend | ed in our rea | gion due to note | ntial cr | on injury | conc | erne    |     |         |       |      |     |            |        |     |         |     |     |

| recommended in our region due to potential crop injury concerns. |                                 |                   |  |  |  |
|--|---------------------------------|-------------------|--|--|--|
| Group  | Product Name (*=Restricted Use) | Active Ingredient |  |  |  |
| 14   | Aim                             | carfentrazone     |  |  |  |

## **Insect Control**

## THE LABEL IS THE LAW-see the Pesticide Use Disclaimer on the first page of chapter F. Recommended Insecticides

#### **Soil Pests**

**Seed Maggots** Seed maggots are mostly a problem in soils high in organic matter, under moist conditions, and when cool springs delay seed germination. For the best control, plant seeds commercially treated with thiamethoxam (Cruiser 5FS) - **commercially applied seed treatment only.** 

## **Above-ground Pests**

#### **Aphids**

Treat only if aphids are well distributed throughout the field (50% or more of terminals with 5 or more aphids), when weather favors population increase, and if beneficial species are lacking.

| Apply on | e of the following formulation  | ons:                |                              |           |     |     |  |  |  |
|----------|---|---------------------|------------------------------|-----------|-----|-----|--|--|--|
| Group    | Product Name  | Product Rate        | Active Ingredient(s)         | PHI       | REI | Bee |  |  |  |
|          | (*=Restricted Use)  |                     |                              | (d)       | (h) | TR  |  |  |  |
| 1A       | Lannate LV*   | 1.5 to 3.0 pt/A     | methomyl                     | see label | 48  | H   |  |  |  |
| 1B       | Dimethoate 400  | 0.5 to 1.0 pt/A     | dimethoate                   | $0^{1}$   | 48  | Н   |  |  |  |
| 4A       | Neonicotinoid insecticides registered for use on Beans: see table at the end of Insect Control. |                     |                              |           |     |     |  |  |  |
| 4C       | Transform WG  | 0.75 to 1.0 oz/A    | sulfoxaflor                  | 7         | 24  | Н   |  |  |  |
| 4D       | Sivanto Prime or 200SL  | 7.0 to 14.0 fl oz/A | flupyradifurone              | 7         | 4   | M   |  |  |  |
| 23       | Movento   | 4.0 to 5.0 fl oz/A  | spirotetramat                | 1         | 24  | L   |  |  |  |
| 23       | Movento HL  | 2.0 to 2.5 fl oz/A  | spirotetramat                | 1         | 24  | L   |  |  |  |
| 23 + 7C  | Senstar   | 8.0 to 10.0 fl oz/A | spirotetramat + pyriproxyfen | 7         | 24  | L   |  |  |  |
| 29       | Beleaf 50SG   | 2.8 oz/A            | flonicamid                   | 7         | 12  | L   |  |  |  |

<sup>&</sup>lt;sup>1</sup>Mechanical Harvest only

#### Bean Leaf Beetles (BLB) and Mexican Bean Beetles (MBB)

Bean leaf beetle adults, which are similar in size to spotted cucumber beetles, and Mexican bean beetle adults (copper-colored ladybeetles with black spots), and larvae (yellow with spines) chew holes in leaves, but also may cause direct injury to pods. Early control measures are recommended to reduce yield loss from defoliation and reduce population levels later in the season. Begin spraying at 20% defoliation or 1 beetle per plant.

| Apply on | Apply one of the following formulations:   |                            |  |            |            |           |  |  |  |  |
|----------|--|----------------------------|--|------------|------------|-----------|--|--|--|--|
| Group    | Product Name<br>(*=Restricted Use)   | Product Rate               | Active Ingredient(s) and Crop Restrictions | PHI<br>(d) | REI<br>(h) | Bee<br>TR |  |  |  |  |
| 1A       | Sevin XLR Plus   | carbaryl - snap beans only | 3  | 12         | Н          |           |  |  |  |  |
| 1B       | Dimethoate 400   | 0.5 to 1.0 pt/A            | dimethoate                                 | 01         | 48         | Н         |  |  |  |  |
| 3A       | Pyrethroid insecticides registered for use on Beans: see table at the end of Insect Control. |                            |  |            |            |           |  |  |  |  |
| 4A       | Neonicotinoid insecticides r   | egistered for use on Beans | : see table at the end of Insect Control.  |            |            |           |  |  |  |  |

<sup>&</sup>lt;sup>1</sup>Mechanical Harvest only

#### **Cutworms** See also section E 3.1. Soil Pests - Detection and Control.

| Apply on | Apply one of the following formulations:   |                    |  |            |            |           |  |  |  |  |
|----------|--|--------------------|--|------------|------------|-----------|--|--|--|--|
| Group    | Product Name<br>(*=Restricted Use)   | Product Rate       | Active Ingredient(s) and Crop Restrictions | PHI<br>(d) | REI<br>(h) | Bee<br>TR |  |  |  |  |
| 1A       | Lannate LV*  | 1.5 pt/A           | methomyl                                   | 1          | 48         | Н         |  |  |  |  |
| 1A       | Sevin XLR Plus   | 1.0 to 1.5 qt/A    | carbaryl                                   | 3          | 12         | Н         |  |  |  |  |
| 1B       | Diazinon AG500*1   | 2.0 to 4.0 qt/A    | diazinon                                   | 45         | 72         | Н         |  |  |  |  |
| 3A       | Pyrethroid insecticides registered for use on Beans: see table at the end of Insect Control. |                    |  |            |            |           |  |  |  |  |
| 28       | Coragen 1.67SC   | 3.5 to 7.5 fl oz/A | chlorantraniliprole - foliar               | 1          | 4          | L         |  |  |  |  |

<sup>&</sup>lt;sup>1</sup>Broadcast just before planting and immediately incorporate into the soil.

#### Leafminers

| Apply one | Apply one of the following formulations: |                 |                      |       |     |     |  |  |  |
|-----------|--|-----------------|----------------------|-------|-----|-----|--|--|--|
| Group     | Product Name                             | Product Rate    | Active Ingredient(s) | PHI   | REI | Bee |  |  |  |
|           | (*=Restricted Use)                       |                 | (*=Restricted Use)   | (d)   | (h) | TR  |  |  |  |
| 1B        | Dimethoate 400                           | 0.5 to 1.0 pt/A | dimethoate           | $0_1$ | 48  | Н   |  |  |  |

Leafminers - continued next page

#### F. Beans (Snap and Lima)

Leafminers - continued

| 5      | Blackhawk 36WG <sup>2</sup> | 2.5 to 3.3 oz/A      | spinosad                     | 3   | 4  | M |
|--------|-----------------------------|----------------------|------------------------------|-----|----|---|
| 5      | Radiant SC <sup>2</sup>     | 5.0 to 8.0 fl oz/A   | spinetoram                   | 3   | 4  | M |
| 6      | Agri-Mek SC*                | 1.75 to 3.5 fl oz/A  | abamectin                    | 7   | 12 | Н |
| 17     | Trigard 75WSP               | 2.66 oz/A            | cyromazine                   | 7   | 12 | Н |
| 28 + 6 | Minecto Pro*                | 7.5 to 10.0 fl oz/A  | cyantraniliprole + abamectin | 7   | 12 | Н |
| 28     | Exirel                      | 10.0 to 20.5 fl oz/A | cyantraniliprole             | 1   | 12 | Н |
| 28     | Verimark                    | 6.75 to 13.5 fl oz   | cyantraniliprole             | n/a | 4  | Н |

<sup>&</sup>lt;sup>1</sup>Mechanical Harvest only; <sup>2</sup> Control may be improved by addition of an adjuvant

#### **Mites**

Spot-treat areas along edges of fields when white stippling along veins on the underside of leaves is first noticed. Broadspectrum insecticides (Groups 1B, 3) will provide initial knockdown, but continued use may result in outbreaks.

| Apply or | e of the following formula | ntions:              |                                 |              |     |     |
|----------|----------------------------|----------------------|---------------------------------|--------------|-----|-----|
| Group    | Product Name               | Product Rate         | Active Ingredient(s)            | PHI          | REI | Bee |
|          | (*=Restricted Use)         |                      | and Crop Restrictions           | ( <b>d</b> ) | (h) | TR  |
| 1B       | Dimethoate 400             | 0.5 to 1.0 pt/A      | dimethoate                      | 01           | 48  | Н   |
| 6        | Agri-Mek SC*               | 1.75 to 3.5 fl oz/A  | abamectin                       | 7            | 12  | Н   |
| 20B      | Kanemite 15SC              | 31.0 fl oz/A         | acequinocyl                     | 7            | 12  | L   |
| 20D      | Acramite 50WS              | 1.0 to 1.5 lb/A      | bifenazate                      | 3            | 12  | M   |
| 21A      | Magister SC                | 32.0 to 36.0 fl oz/A | fenazaquin                      | 7            | 12  | Н   |
| 21A      | Portal                     | 2.0 pt/A             | fenpyroximate - snap beans only | 1            | 12  | L   |
| 28 + 6   | Minecto Pro*               | 7.5 to 10.0 fl oz/A  | cyantraniliprole + abamectin    | 7            | 12  | Н   |

<sup>&</sup>lt;sup>1</sup>Mechanical Harvest only

#### **Potato Leafhoppers (PLH)**

PLH can cause hopperburn on leaves, which can reduce photosynthesis and yield. Seeds treated commercially with thiamethoxam (Cruiser 5FS) are protected from PLH for about 3 weeks post-planting. Sweep netting can help determine if pest densities warrant control. Treat if the number of adults plus nymphs exceeds 100 per 20 sweeps.

| e of the following formulatio   | ns:  |  |  |   |   |  |  |  |
|---|--|--|--|---|---|--|--|--|
| Product Name  | Product Rate   | Active Ingredient(s)   | PHI  | REI   | Bee   |  |  |  |
| (*=Restricted Use)  |  | and Crop Restrictions  | ( <b>d</b> )   | (h)   | TR  |  |  |  |
| Sevin XLR Plus 1.0 qt/A carbaryl - <b>snap beans only</b> 3 12 H                                |  |  |  |   |   |  |  |  |
| Lannate LV*   | methomyl   | see label  | 48   | Н   |   |  |  |  |
| Dimethoate 400  | 0.5 to 1.0 pt/A  | dimethoate   | 01   | 48  | Н   |  |  |  |
| Pyrethroid insecticides regis   | stered for use on Beans:   | see table at the end of Insect Control.  |  |   |   |  |  |  |
| Neonicotinoid insecticides registered for use on Beans: see table at the end of Insect Control. |  |  |  |   |   |  |  |  |
| Sivanto Prime or 200SL  | 7.0 to 14.0 fl oz/A  | flupyradifurone  | 7  | 4   | M   |  |  |  |
|   | Product Name (*=Restricted Use) Sevin XLR Plus Lannate LV* Dimethoate 400 Pyrethroid insecticides regis Neonicotinoid insecticides r | Product Name (*=Restricted Use)  Sevin XLR Plus Lannate LV* 0.75 to 3.0 pt/A  Dimethoate 400 0.5 to 1.0 pt/A  Pyrethroid insecticides registered for use on Beans: Neonicotinoid insecticides registered for use on Beans: | Product Name<br>(*=Restricted Use)     Product Rate<br>and Crop Restrictions       Sevin XLR Plus     1.0 qt/A     carbaryl - snap beans only       Lannate LV*     0.75 to 3.0 pt/A     methomyl       Dimethoate 400     0.5 to 1.0 pt/A     dimethoate       Pyrethroid insecticides registered for use on Beans: see table at the end of Insect Control.       Neonicotinoid insecticides registered for use on Beans: see table at the end of Insect Control. | (*=Restricted Use)     and Crop Restrictions     (d)       Sevin XLR Plus     1.0 qt/A     carbaryl - snap beans only     3       Lannate LV*     0.75 to 3.0 pt/A     methomyl     see label       Dimethoate 400     0.5 to 1.0 pt/A     dimethoate     0¹       Pyrethroid insecticides registered for use on Beans: see table at the end of Insect Control.       Neonicotinoid insecticides registered for use on Beans: see table at the end of Insect Control. | Product Name (*=Restricted Use)       Product Rate and Crop Restrictions       Active Ingredient(s) and Crop Restrictions       PHI (d) (h)         Sevin XLR Plus       1.0 qt/A       carbaryl - snap beans only       3       12         Lannate LV*       0.75 to 3.0 pt/A       methomyl       see label       48         Dimethoate 400       0.5 to 1.0 pt/A       dimethoate       0¹       48         Pyrethroid insecticides registered for use on Beans: see table at the end of Insect Control.         Neonicotinoid insecticides registered for use on Beans: see table at the end of Insect Control. |  |  |  |

<sup>&</sup>lt;sup>1</sup>Mechanical Harvest only

**Stink Bugs** Sweep netting can be useful to detect stink bugs. Treatment is recommended if adults and nymphs exceed 7 per 50 sweeps during pod development.

| Apply on | Apply one of the following formulations:   |              |                      |     |     |     |  |  |  |
|----------|--|--------------|----------------------|-----|-----|-----|--|--|--|
| Group    | Product Name   | Product Rate | Active Ingredient(s) | PHI | REI | Bee |  |  |  |
|          | (*=Restricted Use)   |              |                      | (d) | (h) | TR  |  |  |  |
| 3A       | Pyrethroid insecticides registered for use on Beans: see table at the end of Insect Control. |              |                      |     |     |     |  |  |  |

### **Tarnished Plant Bugs**

Treat only if the number of adults and/or nymphs exceeds 15 per 50 sweeps from the pin pod stage until harvest.

| Apply on | Apply one of the following formulations: |                            |                                       |           |     |           |  |  |  |  |  |
|----------|--|----------------------------|---------------------------------------|-----------|-----|-----------|--|--|--|--|--|
| Group    | Product Name<br>(*=Restricted Use)       | Product Rate               | Active Ingredient(s)                  | PHI       | REI | Bee<br>TR |  |  |  |  |  |
| 1.4      |  | 1.5. 2/.                   | .1 1                                  | (d)       | (h) | l         |  |  |  |  |  |
| 1A       | Lannate LV*                              | 1.5 to 3 pt/A              | methomyl                              | see label | 48  | Н         |  |  |  |  |  |
| 1A       | Sevin XLR Plus                           | 1.0 to 1.5 qt/A            | carbaryl                              | 3         | 12  | Н         |  |  |  |  |  |
| 1B       | Dimethoate 400                           | 0.5 to 1.0 pt/A            | dimethoate                            | $0^{1}$   | 48  | Н         |  |  |  |  |  |
| 3A       | Pyrethroid insecticides regis            | tered for use on Beans: se | e table at the end of Insect Control. |           |     |           |  |  |  |  |  |
| 4C       | Transform WG                             | 1.5 to 2.25 oz/A           | sulfoxaflor                           | 7         | 24  | Н         |  |  |  |  |  |
| 29       | Beleaf 50SG                              | 2.8 oz/A                   | flonicamid                            | 7         | 12  | L         |  |  |  |  |  |

<sup>&</sup>lt;sup>1</sup>Mechanical Harvest only

## **Thrips**

Treatments should be applied if thrips are present from cotyledon stage to when the first true leaves are established and/or when first blossoms form.

| Apply on        | e of the following formulatio | ns:                                    |   |           |     |     |  |  |  |  |  |
|-----------------|-------------------------------|--|---|-----------|-----|-----|--|--|--|--|--|
| Group           | Product Name                  | Product Rate                           | Active Ingredient(s)                      | PHI       | REI | Bee |  |  |  |  |  |
|                 | (*=Restricted Use)            |  |   | (d)       | (h) | TR  |  |  |  |  |  |
| 1A              | Lannate LV*                   | 1.5 to 3 pt/A                          | methomyl                                  | see label | 48  | Н   |  |  |  |  |  |
| 3A <sup>1</sup> | Pyrethroid insecticides regis | stered for use on Beans: se            | e table at the end of Insect Control.     |           |     |     |  |  |  |  |  |
| 4A <sup>2</sup> | Neonicotinoid insecticides r  | egistered for use on Beans             | : see table at the end of Insect Control. |           |     |     |  |  |  |  |  |
| 5               | Radiant SC <sup>3</sup>       | 5.0 to 8.0 fl oz/A                     | spinetoram                                | 3         | 4   | M   |  |  |  |  |  |
| 5               | Blackhawk 36WG <sup>3</sup>   | ************************************** |   |           |     |     |  |  |  |  |  |

<sup>&</sup>lt;sup>1</sup>Resistance concerns with western flower thrips; <sup>2</sup>Resistance concerns with tobacco thrips

#### Whiteflies

| Apply on | Apply one of the following formulations:  |                      |                                 |     |     |     |  |  |  |  |  |
|----------|---|----------------------|---------------------------------|-----|-----|-----|--|--|--|--|--|
| Group    | Product Name  | Product Rate         | Active Ingredient(s)            | PHI | REI | Bee |  |  |  |  |  |
| -        | (*=Restricted Use)  |                      |                                 | (d) | (h) | TR  |  |  |  |  |  |
| 4A       | Neonicotinoid insecticides registered for use on Beans: see table at the end of Insect Control. |                      |                                 |     |     |     |  |  |  |  |  |
| 4D       | Sivanto Prime or 200SL  | 10.5 to 14.0 fl oz/A | flupyradifurone                 | 7   | 4   | M   |  |  |  |  |  |
| 21A      | Magister SC   | 32.0 to 36.0 fl oz/A | fenazaquin                      | 7   | 12  | Н   |  |  |  |  |  |
| 21A      | Portal  | 2.0 pt/A             | fenpyroximate - snap beans only | 1   | 12  | L   |  |  |  |  |  |
| 23       | Movento   | 4.0 to 5.0 fl oz/A   | spirotetramat                   | 1   | 24  | L   |  |  |  |  |  |
| 23       | Movento HL  | 2.0 to 2.5 fl oz/A   | spirotetramat                   | 1   | 24  | L   |  |  |  |  |  |
| 23 + 7C  | Senstar   | 8.0 to 10.0 fl oz/A  | spirotetramat + pyriproxyfen    | 7   | 24  | L   |  |  |  |  |  |
| 28       | Exirel <sup>1</sup>   | 10.0 to 20.5 fl oz/A | cyantraniliprole                | 1   | 12  | Н   |  |  |  |  |  |
| 28       | Verimark  | 6.75 to 13.5 fl oz   | cyantraniliprole                | n/a | 4   | Н   |  |  |  |  |  |
| 28 + 6   | Minecto Pro*  | 10.0 fl oz/A         | cyantraniliprole + abamectin    | 7   | 12  | Н   |  |  |  |  |  |

<sup>&</sup>lt;sup>1</sup> Control may be improved by addition of an adjuvant

# "Worm" Pests, Including: Corn Earworms (CEW), Beet Armyworms (BAW), European Corn Borers (ECB), Yellow-Striped Armyworms, and Loopers

There are several species of lepidopteran "worm" pests that can attack beans. These pests feed on leaves and also attack pods. An action threshold of 30 larvae per 3 ft of row or about 20% defoliation is often used pre-pod. Once bean pods form, control measures are often needed weekly to protect the crop from direct damage or infestation of the pods. In processing snap beans, treat every 5-7 days if CEW catches in local blacklight traps average 20 or more per night and most corn in the area is mature. For lima beans, treat when CEW populations exceed 1 per 6 ft of row. **Note that some localized CEW, BAW, and soybean looper populations have developed resistance to** 

pyrethroids (Group 3A), and that these insecticides should be used with caution and rotated to other insecticide classes within a season

| Apply o | ne of the following for            | mulations:                                     |   |           |            |           |
|---------|------------------------------------|--|---|-----------|------------|-----------|
| Group   | Product Name<br>(*=Restricted Use) | Product Rate                                   | Active Ingredient(s)<br>and Crop Restrictions | PHI (d)   | REI<br>(h) | Bee<br>TR |
| 1A      | Lannate LV*                        | 1.5 to 3 pt/A                                  | methomyl                                      | see label | 48         | Н         |
| 3A      | Pyrethroid insecticide             | es registered for use on Bean                  | s: see table at the end of Insect Control.    |           |            |           |
| 5       | Blackhawk 36WG                     | 2.2 to 3.3 oz/A                                | spinosad                                      | 3         | 4          | M         |
| 5       | Radiant SC                         | 4.0 to 8.0 fl oz/A                             | spinetoram - except yellow striped armyworm   | 3         | 4          | M         |
| 11A     | XenTari (OMRI)                     | 0.5 to 2.0 lb/A                                | Bacillus thuringiensis aizawai                | 0         | 4          | N         |
| 11A     | Dipel DF,<br>others (OMRI)         | 0.5 to 2.0 lb/A                                | Bacillus thuringiensis kurstaki               | 0         | 4          | N         |
| 18      | Intrepid 2F                        | 4.0 to16.0 fl oz/A<br>10.0 to 16.0 fl oz/A CEW | methoxyfenozide                               | 7         | 4          | L         |
| 22      | Avaunt eVo                         | 3.5 to 6.0 oz/A                                | indoxacarb (CEW, ECB only)                    | 3         | 12         | Н         |
| 28      | Coragen 1.67SC                     | 5.0 to 7.5 fl oz/A                             | chlorantraniliprole - soil                    | 1         | 4          | L         |
| 28      | Coragen 1.67SC                     | 3.5 to 7.5 fl oz/A                             | chlorantraniliprole - foliar                  | 1         | 4          | L         |
| 28      | Exirel                             | 10.0 to 20.5 fl oz/A                           | cyantraniliprole (CEW, ECB only)              | 1         | 12         | Н         |
| 28      | Vantacor                           | 1.7 to 2.5 fl oz/A                             | chlorantraniliprole - soil                    | 1         | 4          | L         |
| 28      | Vantacor                           | 1.2 to 2.5 fl oz/A                             | chlorantraniliprole - foliar                  | 1         | 4          | L         |
| 28 + 6  | Minecto Pro*                       | 7.5 to 10.0 fl oz/A                            | cyantraniliprole + abamectin (CEW, ECB only)  | 7         | 12         | Н         |

<sup>&</sup>lt;sup>3</sup>Control may be improved by addition of an adjuvant

| <b>Group 3A Pyre</b>   | throid Insecticides Re            | egistered for Use on Beans                                |              |     |     |  |  |  |  |
|--|-----------------------------------|---|--------------|-----|-----|--|--|--|--|
| Apply one of the following formulations (check if the product label lists the insect you intend to spray; the label is the law): |                                   |   |              |     |     |  |  |  |  |
| Product Name   | Product Rate                      | Active Ingredient(s)                                      | PHI          | REI | Bee |  |  |  |  |
| (*=Restricted Use)   |                                   |   | ( <b>d</b> ) | (h) | TR  |  |  |  |  |
| Asana XL*1   | 2.9 to 9.6 fl oz/A <sup>1</sup>   | esfenvalerate - snap beans only                           | 3            | 12  | Н   |  |  |  |  |
| Brigade 2EC*, others   | 1.6 to 6.4 fl oz/A                | bifenthrin  | 3            | 12  | Н   |  |  |  |  |
| Declare*   | 0.77 to 1,54 fl oz/A              | gamma-cyhalothrin   | 7            | 24  | Н   |  |  |  |  |
| Hero EW*   | 4.0 to 10.3 fl oz/A               | zeta-cypermethrin + bifenthrin                            | 3            | 12  | Н   |  |  |  |  |
| Lambda-Cy 1EC*,  | 1.92 to 3.84 fl oz/A <sup>1</sup> | lambda-cyhalothrin  | 7            | 24  | Н   |  |  |  |  |
| others1  |                                   |   |              |     |     |  |  |  |  |
| Mustang Maxx*1   | 1.28 to 4.0 fl oz/A <sup>1</sup>  | zeta-cypermethrin   | 1            | 12  | Н   |  |  |  |  |
| Warrior II*1   | 0.96 to 1.92 fl oz/A <sup>1</sup> | lambda-cyhalothrin  | 7            | 24  | Н   |  |  |  |  |
| Combo products conta   | ining a pyrethroid                |   |              |     |     |  |  |  |  |
| Besiege*   | 5.0 to 10.0 fl oz/A <sup>1</sup>  | lambda-cyhalothrin + chlorantraniliprole (Group 28)       | 7            | 12  | Н   |  |  |  |  |
| Brigadier*1  | 3.8 to 5.6 fl oz/A                | bifenthrin + imidacloprid (Group 4A) - <b>foliar only</b> | 7            | 12  | Н   |  |  |  |  |
| Ethos XB*  | 6.8 to 8.5 fl oz/A                | bifenthrin + Bacillus amyloliquefaciens - soil            | 3            | 12  | Н   |  |  |  |  |
| Ethos XB*1   | 2.1 to 8.5 fl oz/A                | bifenthrin + Bacillus amyloliquefaciens - foliar          | 3            | 12  | Н   |  |  |  |  |
| Elevest*   | 4.8 to 9.6 fl oz/A (see label)    | bifenthrin + chlorantraniliprole (Group 28)               | 3            | 12  | Н   |  |  |  |  |

<sup>&#</sup>x27;Not recommended for BAW or soybean looper due to resistance issues.

| Group 4A Neo                              | Group 4A Neonicotinoid Insecticides Registered for Use on Beans  |  |            |            |           |  |  |  |  |  |  |
|---|--|--|------------|------------|-----------|--|--|--|--|--|--|
| Apply one of the follo                    | Apply one of the following formulations (check if the product label lists the insect you intend to spray; the label is the law): |  |            |            |           |  |  |  |  |  |  |
| Product Name<br>(*=Restricted Use)        | Product Rate   | Active Ingredient(s)                               | PHI<br>(d) | REI<br>(h) | Bee<br>TR |  |  |  |  |  |  |
| Admire Pro                                | 7.0 to 10.5 fl oz/A  | imidacloprid - soil                                | 21         | 12         | Н         |  |  |  |  |  |  |
| Admire Pro                                | 1.2 fl oz/A  | imidacloprid - foliar                              | 7          | 12         | Н         |  |  |  |  |  |  |
| Assail 30SG                               | 2.5 to 5.3 oz/A  | acetamiprid  | 7          | 12         | M         |  |  |  |  |  |  |
| Combo products containing a neonicotinoid |  |  |            |            |           |  |  |  |  |  |  |
| Brigadier*                                | 3.8 to 5.6 fl oz/A   | imidacloprid + bifenthrin (Group 3A) - foliar only | 7          | 12         | Н         |  |  |  |  |  |  |

## **Disease Control**

# THE LABEL IS THE LAW-see the Pesticide Use Disclaimer on the first page of chapter F. Recommended Fungicides

<u>Nematodes</u> See also sections E 1.5. Soil Fumigation and E 1.6. Nematode Control. Use fumigants listed in the Pest Management chapter or Mocap 15G at 13 to 20 lb/A (0.9 to 1.4 lb/1000 linear feet of row) in a 12-in. band over the row. Do not use as an in-furrow treatment. A Special Local Needs Label 24(c) is available for use of Mocap EC (2.0 to 3.9 fl oz/1000 linear feet of row or 1.33 to 2.75 qt/A broadcast) on lima and snap beans in DE and MD.

Taking soil samples in the fall for soybean cyst nematode (SCN) and root knot nematode determinations from fields to be planted the following season is highly recommended. Growers who rotate snap beans with soybeans should be alert for problems caused by SCN in infested fields. Snap beans are susceptible, where baby lima beans are resistant to SCN. Snap beans and lima beans are very susceptible to root knot nematode.

#### **Seed Treatment**

Use treated seed and avoid rough handling of seed as it greatly reduces germination.

| IMPOR    | TANT: Do not use treat  | ed seed for food or feed!      | -                       |        |        |     |  |  |
|----------|---|--------------------------------|-------------------------|--------|--------|-----|--|--|
| Code     | Product Name  | Product Rate                   | Active Ingredient(s)    | PHI(d) | REI(h) | Bee |  |  |
|          | (*=Restricted Use)  |                                |                         |        |        | TR  |  |  |
| For Rhiz | octonia and Fusarium:   |                                |                         |        |        |     |  |  |
| 12       | Maxim 4FS   | 0.08 to 0.16 fl oz/100 lb seed | fludioxonil             | AP     | 12     | L   |  |  |
| For Rhiz | zoctonia:   |                                |                         |        |        |     |  |  |
| 11       | Dynasty   | 0.15 to 0.76 fl oz/100 lb seed | azoxystrobin            | AP     | 4      | N   |  |  |
| For Pyth | ium/Phytophthora:   |                                |                         |        |        |     |  |  |
| 4        | Apron XL  | 0.16 to 0.64 fl oz/100 lb seed | mefenoxam               | AP     | 48     | N   |  |  |
| For Rhiz | For Rhizoctonia, Fusarium, Pythium, and Phytophthora: (additional Apron XL may be needed under high pressure) |                                |                         |        |        |     |  |  |
| 4 + 12   | Apron Maxx RFC  | 0.15 oz/100 lb seed            | mefenoxam + fludioxonil | AP     | 48     | N   |  |  |

### Damping-off caused by Phytophthora, Pythium, and Rhizoctonia

Damping-off and root rots are caused by a complex of soilborne fungi including *Rhizoctonia*, *Pythium*, *Phytophthora*, and *Fusarium* spp. In the mid-Atlantic region, the primary cause of root rot in bean are *Pythium* spp., which often cause extensive damage during periods of warm, wet, humid weather in July and August. On snap beans, *Pythium* spp. can also cause extensive pod rot.

Rotate beans with non-legume crops. Avoid fields with low lying areas, poorly drained soils, and minimize soil compaction. Plow under previous crop residue rather than disking. Select cultivars that set pods high in the plant, are more upright in architecture and use a close row spacing to help avoid pod contact with the soil surface.

| Code     | Product Name<br>(*=Restricted Use) | Product Rate                        | Active Ingredient(s)     | PHI (d) | REI<br>(h) | Bee<br>TR |
|----------|------------------------------------|-------------------------------------|--------------------------|---------|------------|-----------|
| Apply or | ,                                  | ng (see label for application me    | thods and restrictions): | ( )     | , ,        | 1         |
| Pythium  | root rot                           |                                     |                          |         |            |           |
| 4        | Ridomil Gold 4SL                   | 0.5 to 1.0 pt/A                     | mefenoxam                | AP      | 48         | N         |
| Pythium  | and Rhizoctonia root rot           |                                     |                          |         |            |           |
| 4 + 11   | Uniform 3.66SE                     | 0.34 fl oz/1000 ft row <sup>1</sup> | mefenoxam + azoxystrobin | AP      | 0          | N         |
| Rhizocto | onia root rot                      |                                     |                          |         |            |           |
| 7        | Fontelis 1.67SC                    | 1.2 to 1.6 fl oz/1000 ft row        | penthiopyrad             | AP      | 12         | L         |
| 11       | azoxystrobin 2.08F                 | 0.4 to 0.8 fl oz/1000 ft row        | azoxystrobin             | AP      | 4          | N         |

<sup>&</sup>lt;sup>1</sup>Avoid direct seed contact, which may cause delayed emergence.

### **Bacterial and Fungal Diseases**

#### Anthracnose (Colletotrichum sp.) and Web Blight (Rhizoctonia sp.)

Use western-grown, certified seed and rotate to allow 2 years between bean plantings.

| Code     | Product Name   | Product Rate         | Active Ingredient(s)          | PHI  | REI          | Bee |  |  |  |
|----------|--|----------------------|-------------------------------|------|--------------|-----|--|--|--|
|          | (*=Restricted Use)   |                      |                               | (d)  | ( <b>h</b> ) | TR  |  |  |  |
| Apply on | Apply one of the following formulations on a 7 to 14-day schedule and rotate between different fungicides: |                      |                               |      |              |     |  |  |  |
| 3 + 11   | Quilt Xcel 2.2SE   | 10.5 to 14.0 fl oz/A | propiconazole + azoxystrobin  | 7    | 12           | N   |  |  |  |
| 11       | azoxystrobin 2.08F   | 6.2 to 15.5 fl oz/A  | azoxystrobin                  | 14   | 4            | N   |  |  |  |
| 11       | Headline 2.09EC  | 6.0 to 9.0 fl oz/A   | pyraclostrobin                | 7/21 | 12           | N   |  |  |  |
| 7 + 11   | Priaxor 4.17SC   | 4.0 to 8.0 fl oz/A   | fluxapyroxad + pyraclostrobin | 7/21 | 12           | N   |  |  |  |

#### **Bacterial Blight**

Use western-grown, certified seed. Apply copper as a preventative prior to the onset of disease and on a weekly basis under favorable conditions for disease development to help mitigate the spread of the pathogen. Avoid harvesting during wet conditions.

| Code     | Product Name<br>(*=Restricted Use)                                    | Product Rate     | Active Ingredient(s) | PHI<br>(d) | REI<br>(h) | Bee<br>TR |  |  |  |  |
|----------|---|------------------|----------------------|------------|------------|-----------|--|--|--|--|
| When inc | When incidence is low, apply the following on a 7 to 10-day schedule: |                  |                      |            |            |           |  |  |  |  |
| M01      | copper (OMRI) <sup>1</sup>  | at labeled rates | copper               | 0          | 48         | N         |  |  |  |  |

<sup>&</sup>lt;sup>1</sup>There are several OMRI listed copper-based products; see labels for specifics. Copper applications for bacterial disease management may also help suppress some fungal pathogens in organic production systems.

## **Bacterial Brown Spot**

Use certified pathogen-free seed. Bacterial Brown Spot occurs primarily on lima beans and is more troublesome in irrigated fields and during wet seasons. Apply copper as a preventative prior to the onset of disease and on a weekly basis under favorable conditions for disease development to help mitigate the spread of the pathogen. Avoid harvesting during wet conditions.

| Code     | Product Name<br>(*=Restricted Use)                                   | Product Rate     | Active Ingredient(s) | PHI<br>(d) | REI<br>(h) | Bee<br>TR |  |  |  |  |
|----------|--|------------------|----------------------|------------|------------|-----------|--|--|--|--|
| When inc | When incidence is low, apply the following on a 7to 10-day schedule: |                  |                      |            |            |           |  |  |  |  |
| M01      | copper (OMRI) 1  | at labeled rates | copper               | 0          | 48         | N         |  |  |  |  |

There are several OMRI listed copper-based products; see labels for specifics. Copper applications for bacterial disease control may help suppress some fungal pathogens in organic production systems.

## Common Bean Rust (Uromyces appendiculatus) on Snap Bean

Rust is often a problem during late summer and early fall. Plant resistant cultivars whenever possible. For

susceptible cultivars, start fungicide applications when the disease symptoms first appear.

| Code     | Product Name  | Product Rate         | Active Ingredient(s)         | PHI  | REI | Bee |  |  |  |  |  |
|----------|---|----------------------|------------------------------|------|-----|-----|--|--|--|--|--|
|          | (*=Restricted Use)  |                      |                              | (d)  | (h) | TR  |  |  |  |  |  |
| Apply or | Apply one of the following formulations on a 7 to 14-day schedule and rotate between fungicides with different modes of action: |                      |                              |      |     |     |  |  |  |  |  |
| M05      | chlorothalonil 6F   | 2.0 to 4.0 pt/A      | chlorothalonil               | 14   | 12  | N   |  |  |  |  |  |
| 3        | Rally 40WSP   | 4.0 to 5.0 oz/A      | myclobutanil                 | 0    | 24  | N   |  |  |  |  |  |
| 3        | tebuconazole 3.6F   | 4.0 to 6.0 fl oz/A   | tebuconazole                 | 7    | 12  | N   |  |  |  |  |  |
| 3 + 11   | Quilt Xcel 2.2SE  | 10.5 to 14.0 fl oz/A | propiconazole + azoxystrobin | 7    | 12  | N   |  |  |  |  |  |
| 7        | Fontelis 1.67SC   | 14.0 to 30.0 fl oz/A | penthiopyrad                 | 0    | 12  | L   |  |  |  |  |  |
| 11       | Headline 2.09EC   | 6.0 to 9.0 fl oz/A   | pyraclostrobin               | 7/21 | 12  | N   |  |  |  |  |  |
| 11       | azoxystrobin 2.08F  | 6.2 to 15.5 fl oz/A  | azoxystrobin                 | 0    | 4   | N   |  |  |  |  |  |

## Lima Bean Downy Mildew (Phytophthora phaseoli)

Races B, D, E, and F of the pathogen have been found in the mid-Atlantic area over the past 15 years. **Race F has been the only race detected in Delaware since 2006.** Plant resistant varieties when possible (see varieties table above). Avoid excessive irrigation and poorly drained soils.

| Code       | Product Name  | Product Rate               | Active Ingredient(s) | PHI   | REI | Bee |  |  |  |  |  |
|------------|---|----------------------------|----------------------|-------|-----|-----|--|--|--|--|--|
|            | (*=Restricted Use)  |                            |                      | (d)   | (h) | TR  |  |  |  |  |  |
| When we    | When weather conditions are favorable for disease development, apply and rotate between the following fungicides with |                            |                      |       |     |     |  |  |  |  |  |
| different  | modes of action:  |                            |                      |       |     |     |  |  |  |  |  |
| 4 + M01    | Ridomil Gold Copper 65WP  | 2.0 lb/A                   | mefenoxam + copper   | 3     | 48  | N   |  |  |  |  |  |
| 11         | Headline 2.09EC   | 6.0 to 9.0 fl oz/A         | pyraclostrobin       | 7/21  | 12  | N   |  |  |  |  |  |
| 21         | Ranman 400SC  | 2.75 fl oz/A               | cyazofamid           | 0     | 12  | L   |  |  |  |  |  |
| 29         | Omega 500F  | 0.5 to 0.85 pt/A           | fluazinam            | 14/30 | 12  | N   |  |  |  |  |  |
| 40         | Forum 4.17SC (seed only)  | 6.0 fl oz/A                | dimethomorph         | 0     | 12  | N   |  |  |  |  |  |
| If lima be | an Downy Mildew is observed   | in the field, apply one of | f the following:     |       |     |     |  |  |  |  |  |
| 4 + M01    | Ridomil Gold Copper 65WP  | 2.0 lb/A                   | mefenoxam + copper   | 3     | 48  | N   |  |  |  |  |  |
| P07        | Phosphite   | 4.0 to 6.0 pt/A            | phosphite            | 0     | 4   | N   |  |  |  |  |  |

## Lima Bean Pod Blight (Phytophthora capsici)

*P. capsici* has a very broad host range and can survive in the soil for several years. Avoid heavy irrigation and irrigating at night, especially after pod set. Avoid planting on poorly drained or compacted soils and in fields with rotations of cucurbits and peppers that are also hosts

| Code      | Product Name  | Product Rate     | Active Ingredient(s) | PHI          | REI | Bee |  |  |  |  |
|-----------|---|------------------|----------------------|--------------|-----|-----|--|--|--|--|
|           | (*=Restricted Use)  |                  |                      | ( <b>d</b> ) | (h) | TR  |  |  |  |  |
| When we   | When weather conditions are favorable for disease development, apply and rotate between the following fungicides with |                  |                      |              |     |     |  |  |  |  |
| different | modes of action:  |                  |                      |              |     |     |  |  |  |  |
| 4 + M01   | Ridomil Gold Copper 65WP  | 2.0 lb/A         | mefenoxam + copper   | 3            | 48  | N   |  |  |  |  |
| 7         | Endura 70W  | 8.0 to 11.0 oz/A | boscalid             | 7            | 12  |     |  |  |  |  |
| 21        | Ranman 400SC  | 2.75 fl oz/A     | cyazofamid           | 0            | 12  | L   |  |  |  |  |
| 29        | Omega 500F <sup>1,2</sup>   | 8.0 fl oz/A      | fluazinam            | 14/30        | 12  | N   |  |  |  |  |
| 40        | Forum 4.17SC  | 6.0 fl. oz/A     | dimethomorph         | 0            | 12  | N   |  |  |  |  |
| P07       | Phosphite   | 4.0 to 6.0 pt/A  | phosphite            | 0            | 4   | N   |  |  |  |  |

<sup>&</sup>lt;sup>1</sup>Applied for Downy Mildew management may also control *P. capsici*. <sup>2</sup>Not labeled for aerial applications.

## Pythium blight (Cottony leak)

Cottony leak can be a serious problem during prolonged periods of hot, humid, wet weather. Select cultivars with good plant architecture that keep the pods off the soil surface. Pods in contact with the soil surface are more prone to infection. Using a narrower row spacing may help keep plants more erect and pods from contacting the soil. Select fields with good drainage and avoid planting in low-lying areas. Avoid overhead watering.

|  | 0                        | 1 0             | , ,                  | 0   |     |     |  |
|--|--------------------------|-----------------|----------------------|-----|-----|-----|--|
| Code   | Product Name             | Product Rate    | Active Ingredient(s) | PHI | REI | Bee |  |
|  | (*=Restricted Use)       |                 |                      | (d) | (h) | TR  |  |
| Apply one of the following formulations at disease onset and rotate between different modes of action: |                          |                 |                      |     |     |     |  |
| 4 + M01  | Ridomil Gold Copper 65WP | 2.5 to 5.0 lb/A | mefenoxam + copper   | 3   | 48  | N   |  |
| 21   | Ranman 400SC             | 2.75 fl oz/A    | cyazofamid           | 0   | 12  | L   |  |
| P07  | Phosphite                | 4.0 to 6.0 pt/A | phosphite            | 0   | 4   | N   |  |

#### Southern Blight (Sclerotium rolfsii)

Southern Blight can be a serious disease of snap and lima beans in the southern most areas of the region. The pathogen may survive in the soil for many years so avoid planting in fields with a known history of the pathogen. Disease development is favored by high temperatures and wet weather conditions. Rotations will not eliminate the pathogen, but rotations with corn, sorghum, small grains or grasses may help reduce disease severity. Avoid overhead irrigation. Apply the following in a preventative manner, especially in fields with a history of the disease.

| Code | Product Name       | Product Rate | Active Ingredient(s) | PHI | REI | Bee | 1 |
|------|--------------------|--------------|----------------------|-----|-----|-----|---|
|      | (*=Restricted Use) |              |                      | (d) | (h) | TR  |   |
| 11   | azoxystrobin 2.08F | 15.5 fl oz/A | azoxystrobin         | 0   | 4   | N   | 1 |

## Tan Spot on Lima Bean (Didymella americana)

Tan Spot was recently confirmed on lima bean in DE and MD although its occurrence is sporadic. Lesions are tan and irregular in shape with reddish borders. The products listed below are labeled for use on the crop but do not specifically list Tan Spot as a target disease.

| Code       | Product Name       | Product Rate Active Ingredient(s) |   | PHI | REI | Bee |
|------------|--------------------|-----------------------------------|---|-----|-----|-----|
|            | (*=Restricted Use) |                                   |   | (d) | (h) | TR  |
| 3 + 11     | Quilt Xcel 2.2SE   | 10.5 to 14.0 fl oz/A              | propiconazole + azoxystrobin                  | 7   | 12  | N   |
| 7          | Endura 70W         | 6.0 oz/A                          | boscalid                                      | 7   | 12  |     |
| 7 + 3 + 11 | Miravis Neo        | 13.7 fl oz/A                      | pydiflumetofen + propiconazole + azoxystrobin | 14  | 12  | N   |

#### White Mold (Sclerotinia) and Gray Mold (Botrytis)

White Mold is caused by *Sclerotinia* which has a broad host range and can persist in the soil for over 5 years. Avoid poorly drained soils and excessive overhead irrigation, especially preceding and during flowering. Rotation to non-hosts (such as corn or small grains) for at least 3 years may help reduce disease levels but will not completely eliminate the pathogen. Always harvest infested fields **after** non-infested fields to help minimize potential spread.

| Code        | Product Name  | Product Rate    | Active Ingredient(s)  | PHI | REI | Bee |  |  |  |
|-------------|---|-----------------|-----------------------|-----|-----|-----|--|--|--|
|             | (*=Restricted Use)  |                 |                       |     |     | TR  |  |  |  |
| Pre-plant   | <b>Pre-plant: For White Mold only.</b> Apply 3-4 months prior to disease onset to allow the active agent to reduce levels of sclerotia in the   |                 |                       |     |     |     |  |  |  |
| soil. Incor | soil. Incorporate 1-2 in. deep but <b>do not plow before seeding</b> to avoid spreading of untreated sclerotia from lower to upper soil layers. |                 |                       |     |     |     |  |  |  |
| 44          | Contans 5.3WG (OMRI)  | 1.0 to 4.0 lb/A | Coniothyrium minitans |     |     | N   |  |  |  |

Post seeding: Close spacing of snap beans may increase the potential for White Mold.

Fungicide sprays are needed *only* when the soil has been wet for 6-10 days before or during bloom. This causes sclerotia to germinate and eject spores.

For snap beans, a fungicide should be applied at 10-20% bloom.

A second spray should be made 7-10 days after the first spray if the soil remains wet and blossoms are still present.

Check labels for details on fungicide timing.

For lima beans, later fungicide applications have been beneficial if favorable environmental conditions persist.

Apply one of the following:

| 1      | Topsin M WSB    | 1.5 to 2.0 lb/A      | thiophanate-methyl            | 14    | 24 | N |
|--------|-----------------|----------------------|-------------------------------|-------|----|---|
| 2      | iprodione 4F    | 1.5 to 2.0 pt/A      | iprodione                     |       | 24 | N |
| 7      | Endura 70W      | 8.0 to 11.0 oz/A     | boscalid                      | 7     | 12 |   |
| 7      | Fontelis 1.67SC | 16.0 to 30.0 fl oz/A | penthiopyrad                  | 0     | 12 | L |
| 7 + 11 | Priaxor 4.17SC  | 4.0 to 8.0 fl oz/A   | fluxapyroxad + pyraclostrobin | 7     | 12 | N |
| 9 + 12 | Switch 62.5WG   | 11.0 to 14.0 oz/A    | cyprodinil + fludioxonil      | 7     | 12 | L |
| 29     | Omega 500F      | 8.0 fl oz /A         | fluazinam                     | 14/30 | 12 | N |

## Beets (Garden)

Beets are frost tolerant and produce the best commercial quality when grown during cool temperatures (50-65°F, 10-18°C). Lighter color and wider zoning occur during rapid growth in warm temperatures. Beets will form seed stalks if exposed to temperatures below 50°F (10°C) for 2 or 3 weeks after several true leaves have formed. Beets have a high boron requirement - see Plant Nutrient Recommendations below.

#### Recommended Varieties<sup>1</sup>

| Market              | Hybrid | Days | Color                   | Shape       | Use                               |
|---------------------|--------|------|-------------------------|-------------|-----------------------------------|
| Avalanche           | No     | 50   | White                   | Round       | Roots, bunching                   |
| Boro                | Yes    | 51   | Red                     | Globe       | Roots, tops, bunching, baby beets |
| Bulls Blood         | No     | 58   | Red with White Zones    | Globe       | Roots, tops (red)                 |
| Chioggia Guardsmark | No     | 60   | Purple with White Zones | Globe       | Roots                             |
| Cylindra            | No     | 54   | Red                     | Cylindrical | Roots, bunching                   |
| Eagle               | Yes    | 50   | Red                     | Globe       | Roots, bunching                   |
| Early Wonder        | No     | 52   | Red                     | Globe       | Greens, bunching                  |
| Fresh Pak           | Yes    | 40   | Green-Red leaves        | Long        | Greens                            |
| Greentop Bunching   | No     | 58   | Red                     | Round       | Greens, bunching                  |
| Kestrel             | Yes    | 53   | Red                     | Globe       | Roots, Bunching                   |
| Merlin              | Yes    | 55   | Red                     | Globe       | Roots                             |
| Moneta (monogerm)   | Yes    | 46   | Red                     | Glove       | Roots, Bunching                   |
| Red Ace             | Yes    | 53   | Red                     | Globe       | Roots, bunching                   |
| Red Cloud           | Yes    | 53   | Red                     | Round       | Roots, bunching                   |
| Ruby Queen          | No     | 55   | Red                     | Round       | Roots, bunching                   |
| Solo                | Yes    | 50   | Red                     | Globe       | Roots, bunching (mono-germ)       |
| Touchstone Gold     | No     | 60   | Gold                    | Round       | Roots, bunching                   |
| Zeppo               | Yes    | 50   | Red                     | Round       | Roots, bunching                   |

<sup>&</sup>lt;sup>1</sup>Listed alphabetically.

#### **Recommended Nutrients Based on Soil Tests**

In addition to using the table below, check the suggestions on rate, timing, and placement of nutrients in your soil test report and chapter B Soil and Nutrient Management. Your state's soil test report recommendations and/or your farm's nutrient management plan supersede recommendations found below.

|                      |          | Soi                                  | l Phospl | horus Le | evel                         | So  | il Potas | sium Le | vel                        |                                    |
|----------------------|----------|--------------------------------------|----------|----------|------------------------------|-----|----------|---------|----------------------------|------------------------------------|
|                      |          | Low                                  | Med      | High     | Very                         | Low | Med      | High    | Very                       |                                    |
|                      |          |                                      |          | (Opt)    | High                         |     |          | (Opt)   | High                       |                                    |
| Beets <sup>1,2</sup> | N (lb/A) | P <sub>2</sub> O <sub>5</sub> (lb/A) |          |          | <b>K<sub>2</sub>O</b> (lb/A) |     |          |         | Nutrient Timing and Method |                                    |
|                      | 75-100   | 150                                  | 100      | 50       | 0                            | 150 | 100      | 50      | 0                          | Total nutrient recommended         |
|                      | 50       | 150                                  | 100      | 50       | 0                            | 150 | 100      | 50      | 0                          | Broadcast and disk-in              |
|                      | 25-50    | 0                                    | 0        | 0        | 0                            | 0   | 0        | 0       | 0                          | Sidedress 4-6 weeks after planting |

<sup>&</sup>lt;sup>1</sup>Apply 1.5-3 lb/A of boron (B); see also Table B-7. in chapter B Soil and Nutrient Management.

## **Boron Deficiency and Black Spot**

Boron (B) deficiency can cause black spots inside roots and large black dry rots on root surfaces. B deficiency is most likely to occur in alkaline soils high in calcium and is exacerbated by dry conditions. Apply B at planting according to soil test results.

#### **Seed Treatment**

Use treated seed to prevent disease, see Disease Control below for more information.

#### **Seeding and Spacing**

Seed from early April to mid-August. Germination temperatures range from 50-85°F (10-29°C). For fresh market beets, sow seeds ½ inch deep at the rate of 12 seeds/ft of row. Space rows 15-20 inches apart; thin plants to 3 inches apart. Narrow row systems with between row spacings of 6-12 inches and in-row seeding rates of 8 seeds per foot are appropriate for processing beets. Processing beets are precision planted to achieve final stands for intended processing use. Beet "seeds" are dried fruits with 1-3 seeds. Seed companies can provide sprout counts to determine seeding rates more accurately for precision planting.

<sup>&</sup>lt;sup>2</sup>Apply 25-30 lb/A of sulfur (S) for most soils.

#### **Harvest and Post-Harvest Considerations**

Market beets are harvested when they reach a size of 1.5-3 inches in diameter. Beet tops for greens may be cut and handled like spinach or Swiss chard. For bunching beets, roots are undercut and carefully pulled by the tops. For larger acreages, beets for roots may be topped and machine dug using a modified potato digger.

Store beets at 32°F (0°C) and 98-100% relative humidity. Like other root crops, beets are well adapted to storage. Topped beets stored at 32°F can keep 4-6 months. Cold storage or cool-cellar storage are both suitable, provided the humidity is kept sufficiently high to prevent dehydration. Before storage, beets should be topped and sorted to remove the ones with disease symptoms or mechanical injuries. Beets should not be stored in large bulk. They should be stored in well-ventilated containers such as ventilated bin boxes or slatted crates to help dissipate respiratory heat. Increased carbon dioxide concentrations (5-10%) in beet storage increases fungal spoilage.

Bunched beets and beet greens are much more perishable than topped beets, but they can be stored at 32°F for 10-14 days. A relative humidity of at least 95% is desirable to prevent wilting. Air circulation should be adequate to remove respiration heat but not so rapid that it speeds up transpiration and wilting. Satisfactory precooling is accomplished by vacuum cooling or hydrocooling. Crushed ice helps keep the bunched beets cold, especially if refrigeration is not available. Bunched beets are commonly shipped with package and top ice to maintain freshness.

# **Weed Control**

# THE LABEL IS THE LAW-see the Pesticide Use Disclaimer on the first page of chapter F. Recommended Herbicides

- **1.** Identify the weeds in each field and select recommended herbicides. More information is available in the "Herbicide Effectiveness on Common Weeds in Vegetables" (Table E-3) in chapter E Pest Management.
- 2. Minimize herbicide resistance development. Identify the herbicide mode of action group number and follow recommended good management practices; **bolded group numbers in tables below are herbicides at higher risk for selecting resistant weed populations.** Include non-chemical weed control whenever possible.

| 1. Soil-Applied (Pre-plant Incorporated) |  |                |                   |                        |            |            |  |
|--|--|----------------|-------------------|------------------------|------------|------------|--|
| Group                                    | Product Name<br>(*=Restricted Use)   | Product Rate   | Active Ingredient | Active Ingredient Rate | PHI<br>(d) | REI<br>(h) |  |
| 8  | Ro-Neet 6E   | 1.67 to 2 qt/A | cycloate          | 2.5 to 3 lb/A          |            | 48         |  |
| mineral so                               | -Pre-plant incorporated only; incorporate into 3 to 4 inches of soil immediately after application. Plant any time after treatment. Use on mineral soils <b>only</b> . Use lower rate on sandy soils and higher rate on heavier soils.  - <b>Do not</b> apply over 150 lb N/A when applying this herbicide in conjunction with a fluid fertilizer. |                |                   |                        |            |            |  |

| 2. Postemergence |                    |                 |                   |                        |              |     |
|------------------|--------------------|-----------------|-------------------|------------------------|--------------|-----|
| Group            | Product Name       | Product Rate    | Active Ingredient | Active Ingredient Rate | PHI          | REI |
|                  | (*=Restricted Use) |                 |                   |                        | ( <b>d</b> ) | (h) |
| 1                | Select 2EC         | 6 to 8 fl oz/A, | clethodim         | 0.07 to 0.125 lb/A     | 30           | 24  |
|                  | Select Max 0.97EC  | 9 to 16 fl oz/A |                   |                        |              |     |
|                  | Poast 1.5EC        | 1 to 2.5 pt/A   | sethoxydim        | 0.2 to 0.5 lb/A        | 60           | 12  |

-Select 2EC: use crop oil concentrate (COC) at 1% v/v (1 gal/100 gal of spray solution). Select Max: use nonionic surfactant (NIS) at 0.25% v/v (1 qt/100 gal of spray solution). Poast: Apply with COC at 1.0% v/v. -The use of COC may increase the risk of crop injury when hot or humid conditions prevail. To reduce the risk of crop injury, omit additives or switch to NIS when grasses are small and soil moisture is adequate. -Use lower labeled rates for annual grass control and higher labeled rates for perennial grass control.

- -Yellow nutsedge, wild onion, wild garlic, and broadleaf weeds will not be controlled.
- -Controls many annual and certain perennial grasses, including annual bluegrass, but Poast is preferred for goosegrass control. For best results, treat annual grasses when they are actively growing and before tillers are present. Control may be reduced if grasses are large or under hot or dry weather conditions. Repeated applications may be necessary to control certain perennial grasses. If repeated applications are necessary, allow 14 days between applications.
- **-Do not** tank mix with or apply within 2 to 3 days of any other pesticide, unless labeled, as this may increase the risk of crop injury or reduce the control of grasses. **Do not** apply more than 8 fl oz of Select 2EC in a single application and **do not** exceed 2 pt/A for the season; **do not** apply more than 16 fl oz of Select Max in a single application and **do not** exceed 4 pt/A for the season.

-Do not apply more than 2.5 pt/A Poast in a single application and do not exceed 5 pt/A for the season. Rainfastness is 1 h.

5 Spin-Aid 1.3EC\* 1.5 to 3 pt/A **phenmedipham** 0.244 to 0.488 lb/A 60 12

-For use in DE, MD, NJ, PA, and VA only. See label for application restrictions, mixing instructions, and weather restriction to prevent crop injury or herbicide failure. Multiple applications may be applied to ground to control early germinating weeds. Apply

<sup>2.</sup> Postemergence Spin-Aid - continued next page

#### F. Beets (Garden)

#### 2. Postemergence Spin-Aid - continued

1.5 pt/A after the 2-leaf stage. Increase rate up to 2.3 pt/A after the 4-leaf stage. Increase rate up to 3 pt/A after the 6-leaf stage. Repeat applications may be made 5 to 7 days later, or when another flush of weeds germinates. A maximum of 3 applications is allowed.

-Spin-Aid is effective on brassica species including wild mustard, shepherdspurse, and London rocket. Other weeds controlled include common chickweed, common lambsquarters, groundcherry, purslane, common ragweed, and annual sowthistle.

**-Do not** apply this product through any type of irrigation system. **Do not** spray when conditions for drift are favorable or while dew is present. Leave a 16 ft buffer from the treated area when the wind direction is toward sensitive plants.

-Spin-Aid may cause injury if the crop is under stress as the result of rapid changes in weather from cool, overcast days to hot (>75°F), bright days; windy conditions; drought; use of pre-plant herbicides, preemergence herbicides, or other chemicals; insect or disease injury; or close cultivation. Rainfastness is 6 h.

**3.** Other Labeled Herbicides These products are labeled but limited local data are available; and/or are labeled but not recommended in our region due to potential crop injury concerns.

| Group | Product Name (*=Restricted Use) | Active Ingredient |
|-------|---------------------------------|-------------------|
| 2     | UpBeet                          | triflusulfuron    |
| 4     | Stinger                         | clopyralid        |
| 14    | Vida                            | pyraflufen        |
| 14    | Aim                             | carfentrazone     |

# **Insect Control**

# THE LABEL IS THE LAW-see the Pesticide Use Disclaimer on the first page of chapter F. Recommended Insecticides

# **Aphids**

| Apply o | ne of the following forn | nulations:           |                          |              |              |     |
|---------|--------------------------|----------------------|--------------------------|--------------|--------------|-----|
| Group   | Product Name             | Product Rate         | Active Ingredient(s)     | PHI          | REI          | Bee |
|         | (*=Restricted Use)       |                      |                          | ( <b>d</b> ) | ( <b>h</b> ) | TR  |
| 3A      | Brigade 2EC*             | 5.12 to 6.40 fl oz/A | bifenthrin               | 1            | 12           | Н   |
| 4A      | Admire Pro               | 4.4 to 10.5 fl oz/A  | imidacloprid - soil      | 21           | 12           | Н   |
| 4A      | Admire Pro               | 1.2 fl oz/A          | imidacloprid - foliar    | 7            | 12           | Н   |
| 4A      | Actara 25WDG             | 1.5 to 3.0 oz/A      | thiamethoxam             | 7            | 12           | Н   |
| 4A      | Platinum 75SG            | 1.70 to 4.01 oz/A    | thiamethoxam             | AP           | 12           | Н   |
| 4C      | Transform WG             | 0.75 to 1.5 oz/A     | sulfoxaflor              | 7            | 24           | Н   |
| 4D      | Sivanto Prime            | 7.0 to 14.0 fl oz/A  | flupyradifurone - foliar | 7            | 4            | M   |
| 29      | Beleaf 50SG              | 2.0 to 2.8 oz./A     | flonicamid               | 3            | 12           | L   |

# **Beet Armyworms and Webworms**

| Apply o | Apply one of the following formulations: |                     |                                  |            |            |           |  |  |
|---------|--|---------------------|----------------------------------|------------|------------|-----------|--|--|
| Group   | Product Name<br>(*=Restricted Use)       | Product Rate        | Active Ingredient(s)             | PHI<br>(d) | REI<br>(h) | Bee<br>TR |  |  |
| 5       | Blackhawk 36WG                           | 2.25 to 3.5 oz/A    | spinosad                         | 3          | 4          | M         |  |  |
| 5       | Radiant SC                               | 6.0 to 8.0 fl oz/A  | spinetoram                       | 7          | 4          | M         |  |  |
| 11A     | XenTari (OMRI)                           | 0.5 to 2.0 lb/A     | Bacillus thuringiensis aizawai   | 0          | 4          | N         |  |  |
| 18      | Intrepid 2F                              | 4.0 to 10.0 fl oz/A | methoxyfenozide                  | 1          | 4          | L         |  |  |
| 22      | Avaunt 30WDG, Avaunt eVo                 | 3.5 to 6.0 oz/A     | indoxacarb                       | 7          | 12         | Н         |  |  |
| 28      | Coragen 1.67SC                           | 3.5 to 7.5 fl oz/A  | chlorantraniliprole - foliar     | 1          | 4          | L         |  |  |
| 28      | Vantacor                                 | 1.2 to 2.5 fl oz/A  | chlorantraniliprole - foliar     | 1          | 4          | L         |  |  |
| 28+3A   | Elevest*                                 | 5.6 to 9.6 fl oz/A  | chlorantraniliprole + bifenthrin | 21         | 12         | Н         |  |  |

## Flea Beetles

| Apply or | Apply one of the following formulations: |                      |                                |     |     |     |  |
|----------|--|----------------------|--------------------------------|-----|-----|-----|--|
| Group    | Product Name                             | Product Rate         | Active Ingredient(s)           | PHI | REI | Bee |  |
|          | (*=Restricted Use)                       |                      |                                | (d) | (h) | TR  |  |
| 1A       | Sevin XLR Plus                           | 0.5 to 1.0 qt/A      | carbaryl                       | 7   | 12  | Н   |  |
| 3A       | Brigade 2EC*                             | 5.12 to 6.40 fl oz/A | bifenthrin                     | 1   | 12  | Н   |  |
| 3A       | Hero EW*                                 | 2.6 to 6.1 fl oz/A   | zeta-cypermethrin + bifenthrin | 1   | 12  | Н   |  |
| 3A       | Mustang Maxx*                            | 1.76 to 4.0 fl oz/A  | zeta-cypermethrin              | 1   | 12  | Н   |  |

Flea Beetles - continued next page

Flea Beetles - continued

| 4A | Admire Pro    | 4.4 to 10.5 fl oz/A | imidacloprid - soil   | 21 | 12 | Н |
|----|---------------|---------------------|-----------------------|----|----|---|
| 4A | Admire Pro    | 1.2 fl oz/A         | imidacloprid - foliar | 7  | 12 | Н |
| 4A | Actara 25WDG  | 1.5 to 3.0 oz/A     | thiamethoxam          | 7  | 12 | Н |
| 4A | Platinum 75SG | 1.70 to 4.01 oz/A   | thiamethoxam          | AP | 12 | Н |

# Leafminers

| Apply or | Apply one of the following formulations: |                     |                      |              |              |     |  |  |
|----------|--|---------------------|----------------------|--------------|--------------|-----|--|--|
| Group    | Product Name                             | Product Rate        | Active Ingredient(s) | PHI          | REI          | Bee |  |  |
|          | (*=Restricted Use)                       |                     | _                    | ( <b>d</b> ) | ( <b>h</b> ) | TR  |  |  |
| 5        | Blackhawk 36WG                           | 2.25 to 3.5 oz/A    | spinosad             | 3            | 4            | M   |  |  |
| 5        | Entrust SC (OMRI)                        | 4.5 to 10.0 fl oz/A | spinosad             | 3            | 4            | M   |  |  |
| 5        | Radiant SC                               | 6.0 to 8.0 fl oz/A  | spinetoram           | 7            | 4            | M   |  |  |

# **Disease Control**

# THE LABEL IS THE LAW-see the Pesticide Use Disclaimer on the first page of chapter F. Recommended Fungicides

# **Seed Treatment**

Use seed treated with Apron XL (0.085 to 0.64 fl oz/100 lb) or Allegiance FL (0.75 fl oz/100 lb) for *Pythium* damping-off protection *plus* Maxim 4FS (0.08 to 0.16 fl oz/100 lb) for *Rhizoctonia* and *Fusarium* protection. Seed treatments are not a substitute for high quality seed.

# Damping-off caused by Phytophthora, Pythium, and Rhizoctonia

| Code  | Product Name                | Product Rate           | Active Ingredient(s)     | PHI | REI | Bee |  |
|---|-----------------------------|------------------------|--------------------------|-----|-----|-----|--|
|   | (*=Restricted Use)          |                        |                          | (d) | (h) | TR  |  |
| Apply one of the following pre-plant incorporated or as a soil-surface spray after planting:      |                             |                        |                          |     |     |     |  |
| 4   | Ridomil Gold 4SL            | 1.0 to 2.0 pt/A        | mefenoxam                | 0   | 48  | N   |  |
| 4   | Ultra Flourish 2E           | 2.0 to 4.0 pt/A        | mefenoxam                | 0   | 48  | N   |  |
| 4   | MetaStar 2E AG (see label)  | 4.0 to 8.0 pt/A        | metalaxyl                | 14  | 48  | N   |  |
| Apply the following as an in-furrow spray only for <i>Pythium</i> and <i>Rhizoctonia</i> control: |                             |                        |                          |     |     |     |  |
| 4 + 11  | Uniform 3.66SE <sup>1</sup> | 0.34 fl oz/1000 ft row | mefenoxam + azoxystrobin | AP  | 0   | N   |  |

# **Bacterial and Fungal Diseases**

## Leaf Spots (Cercospora and Alternaria) and other foliar diseases

Allow 2 to 3 years between beet plantings. Thoroughly disc under crop residues as pathogens can overwinter on residues. Warm, wet weather and rainfall favor leaf spot development. Scout plantings regularly, especially if wet weather persists. Apply one of the fungicides listed below preventatively and/or when weather conditions are favorable for disease development. Repeat every 7 to 10 days.

**Do not** make more than 2 sequential applications of Cabrio, or 1 application of a FRAC code 11 fungicide, before alternating to a non-FRAC code 11 fungicide. **Tank mix fungicides with fixed copper** to help reduce fungicide resistance development. Resistance of Cercospora Leaf Spot (CLS) to FRAC code 11 has been reported in table and sugar beets and to FRAC code 3 in sugar beets. In cases of suspected resistance, tank mixing a copper-based fungicide with the biofungicides Double Nickel (OMRI), LifeGard (OMRI) or Regalia (OMRI) have provided some suppression of CLS. Repeated scouted is needed during the season to identify potential cases of fungicide resistance.

| Code      | Product Name                      | Product Rate                       | Active Ingredient(s)        | PHI | REI          | Bee |
|-----------|-----------------------------------|------------------------------------|-----------------------------|-----|--------------|-----|
|           | (*=Restricted Use)                |                                    |                             | (d) | ( <b>h</b> ) | TR  |
| M01       | copper (OMRI) <sup>1</sup>        | at labeled rates                   | copper                      | 0   | 48           | N   |
| Rotate on | e of the following FRAC cod       | e 11 fungicides plus a fix         | ed copper at labeled rates: |     |              |     |
| 11        | azoxystrobin 2.08F <sup>2,3</sup> | 6.0 to 15.5 fl oz/A <sup>2,3</sup> | azoxystrobin                | 0   | 4            | N   |
| 11        | Cabrio 20EG                       | 8.0 to 12.0 oz/A                   | pyraclostrobin              | 0   | 12           | N   |

 $Leaf\,Spots\,(Cercospora\,\,and\,\,Alternaria)\,\,and\,\,other\,foliar\,\,diseases\,\,-\,\,continued\,\,next\,page$ 

## F. Beets (Garden)

Leaf Spots (Cercospora and Alternaria) and other foliar diseases - continued

| 11       | Flint Extra 500SC         | 2.0 to 2.9 fl oz/A                      | trifloxystrobin ( <b>Do not apply near Concord grapes</b> , see label) | 7  | 12 | N |
|----------|---------------------------|---|--|----|----|---|
| 11       | Reason 500SC <sup>4</sup> | 8.2 fl oz/A <sup>4</sup>                | fenamidone   | 14 | 12 |   |
| With one | of the following:         |   |  |    |    |   |
| 3        | tebuconazole 3.6F         | 4.0 to 6.0 fl oz/A                      | tebuconazole   | 7  | 12 | N |
| 3        | Tilt 3.6EC <sup>5</sup>   | $3.0 \text{ to } 4.0 \text{ fl oz/A}^5$ | propiconazole  | 14 | 12 | N |
| 7        | Fontelis 1.67SC           | 16.0 to 30.0 fl oz/A                    | penthiopyrad   | 0  | 12 | L |
| 7 + 9    | Luna Tranquility 4.16SC   | 8.0 to 11.2 fl oz/A                     | fluopyram + pyrimethanil   | 7  | 12 |   |
| 7 + 11   | Merivon 2.09SC            | $4.0 \text{ to } 5.5 \text{ fl oz/A}^6$ | fluxapyroxad + pyraclostrobin  | 7  | 12 | N |
| 7 + 12   | Miravis Prime             | 6.8 fl oz/A                             | pydiflumetofen + fludioxonil   | 7  | 12 |   |

<sup>&</sup>lt;sup>1</sup>There are several OMRI listed copper-based products; see labels for specifics. Copper applications may help suppress some fungal pathogens in organic production systems.

# Pocket Rot, Wirestem, Stem Canker, and Crown Rot (Rhizoctonia solani)

Pocket rot and other diseases caused by *Rhizoctonia* are most prevalent in cool, wet soils and especially in plantings

showing poor plant vigor. Rotate between fields each year and scout on a regular basis.

| Group  | Product Name                    | Product Rate  | Active Ingredient(s)     | PHI | REI | Bee |
|--------|---------------------------------|---|--------------------------|-----|-----|-----|
|        | (*=Restricted Use)              |   |                          | (d) | (h) | TR  |
| 11     | azoxystrobin 2.08F <sup>1</sup> | 0.40 to 0.80 fl oz/1000 ft row, banded or in-furrow | azoxystrobin             | 0   | 4   | N   |
| 4 + 11 | Uniform 3.66SE 1,2              | 0.34 fl oz/1000 ft row                              | mefenoxam + azoxystrobin | AP  | 0   | N   |

<sup>&</sup>lt;sup>1</sup>See label for specific details. <sup>2</sup>Also for *Pythium* damping-off

<sup>&</sup>lt;sup>2</sup>Use 9.0 to 15.5 fl oz/A for Cercospora Leaf Spot

<sup>&</sup>lt;sup>3</sup>Poor control with azoxystrobin (FRAC code 11) has been reported in southern NJ and across NY

<sup>&</sup>lt;sup>4</sup>Alternaria Leaf Spot suppression only

<sup>&</sup>lt;sup>5</sup>Cercospora Leaf Spot only

<sup>&</sup>lt;sup>6</sup>Use 5.5 fl oz/A for Cercospora Leaf Spot

# **Carrots**

#### Recommended Varieties<sup>1</sup>

| Fresh Market | Bolero*             | <b>Processing:</b> | Danvers 126         |
|--------------|---------------------|--------------------|---------------------|
|              | Cellobunch*         | Dicing             | Danvers Half Long   |
|              | Enterprise*         |                    | Hercules*           |
|              | Envy* (early)       |                    | Red Cored Chantenay |
|              | Fuerte* (early)     |                    | Royal Chantenay*    |
|              | Goldfinger* (early) |                    |                     |
|              | Kuroda*             |                    |                     |
|              | Maverick (early)*   |                    |                     |
|              | Nantindo* (early)   |                    |                     |
|              | Napoli              | <b>Processing:</b> | Bolero (early)*     |
|              | Romance             | "Coins"            | Goldfinger*         |
|              | Sugarsnax 54        |                    | Scarlet Nantes      |
|              | Tendersnax*         |                    | SV2384DL*           |
|              | Tendersweet*        |                    | YaYa*               |

<sup>&</sup>lt;sup>1</sup>Listed alphabetically within type. \*Indicates hybrid variety

#### **Recommended Nutrients Based on Soil Tests**

In addition to using the table below, check the suggestions on rate, timing, and placement of nutrients in your soil test report and chapter B Soil and Nutrient Management. Your state's soil test report recommendations and/or your farm's nutrient management plan supersede recommendations found below.

|                        |                                 | Soi | l Phospl                      | norus Le      | evel         | So  | il Potass          | sium Le       | vel          |                            |
|------------------------|---------------------------------|-----|-------------------------------|---------------|--------------|-----|--------------------|---------------|--------------|----------------------------|
|                        |                                 | Low | Med                           | High<br>(Opt) | Very<br>High | Low | Med                | High<br>(Opt) | Very<br>High |                            |
| Carrots <sup>1,2</sup> | Carrots <sup>1,2</sup> N (lb/A) |     | P <sub>2</sub> O <sub>5</sub> | (lb/A)        | mgn          |     | K <sub>2</sub> O ( |               | ı.ı.gıı      | Nutrient Timing and Method |
|                        | 50-80                           | 150 | 100                           | 50            | 0            | 150 | 100                | 50            | 0            | Total nutrient recommended |
|                        | 50                              | 150 | 100                           | 50            | 0            | 150 | 100                | 50            | 0            | Broadcast and disk-in      |
|                        | 25-30                           | 0   | 0                             | 0             | 0            | 0   | 0                  | 0             | 0            | Sidedress if needed        |

<sup>&</sup>lt;sup>1</sup>Apply 12 lb/A of boron (B) with broadcast fertilizer; see also Table B-7. in chapter B Soil and Nutrient Management.

#### **Seed Treatment**

See Disease Control below. Seed treatments are not a substitute for high-quality seed.

#### **Seeding Dates**

For early harvest (late June to September), sow March 20 to April 30. For late harvest, sow May 1 to July 5 (May 1 to June 15 in PA and northern NJ). Practice crop rotation and plant after a small grain crop for highest yields.

#### **Seeding Rate and Spacing**

**Processing**: Rows 18-36 inches apart. "Coins": sow at a density of 16 plants/ft. Dicing: sow 6 plants/ft (8 if soil is fine-textured). Dicers: 1-2 lb/A using 2-inch scatter shoe. Depth of seeding should be no greater than \(^1/4\) inch.

<u>Fresh market and Cut and Peel</u>: Rows 18-36 inches apart; sow for 6-8 plants/ft or 2-4 lb/A using 4-inch scatter shoe. Depth of seeding should be no greater than ¼ inch.

**Processing and Fresh**: Sowing with a precision vacuum seeder produces more uniform carrots. In a row, each vacuum plate meters seed to three separate lines. Lines are generally 1.5-2 inches apart and seeds are dropped about 1.5-2 inches apart within the line, resulting in 4-6 seeds/ft of seed-line for dicers and 6-8 plants/ft for slicers or fresh market. If triple line sets are used, increase the distance between seeds in the center row.

**Cultivation** Hill with 2 inches of soil to cover shoulders to minimize greening.

#### **Harvest and Post-Harvest Considerations**

Early fresh market carrots are harvested from July to September. Late market carrots are harvested from September into early winter. Fresh market carrots should be over 5 inches long and 0.751.5 inches in diameter. Carrots harvested and handled in hot weather are more prone to rapid decay, and care should be exercised in handling to

<sup>&</sup>lt;sup>2</sup>Apply 25-30 lb/A of sulfur (S) for most soils.

#### F. Carrots

prevent wilting. Fresh market carrots in small plantings are harvested by loosening the soil around the plants with a garden fork and then pulling carrots gently out of the ground by the tops. For larger acreages carrots with intact tops are harvested with a belt pick-up harvester that lifts carrots by their foliage. Belt pick up, coulter pick up, or modified potato harvester types are used for processing carrots.

Carrots are processed immediately after harvest. Most are scalped (tops removed) just before digging. A reduction in yield of about 15-20% occurs when carrots are field scalped. Scalped carrots, and those with inadequate, or frozen tops are harvested with a coulter pick-up or a modified potato harvester. Carrots with intact tops are harvested with a belt pick-up harvester that lifts carrots by their foliage then cuts off the tops.

Fresh market carrots are washed, sorted, and packed into 48 1-lb plastic bags, or 24 2-lb plastic bags per carton, or loose in 50-lb mesh or plastic sacks. Store carrots at 32°F (0°C) and 98100% relative humidity. Carrots for processing may be given a pre-storage dip treatment in a 0.1% solution of sodium o-phenylphenate- (SOPP) to reduce storage decay. The solution is not rinsed off after treatment. Careful handling during and after harvest to avoid bruising, cutting and breakage, will help ensure successful storage.

Mature topped carrots can be stored 7-9 months at 32-34°F (0- 1°C) and 98100% relative humidity. Prompt cooling- to 40°F (4°C) or below is essential for extended storage. Humidity should be kept high to prevent wilting. Carrots stored at 98-100% relative humidity develop less decay, lose less moisture, and remain crisper than those stored at 90-95% relative humidity. A temperature of 32-34°F is essential to minimize decay and sprouting.

Pre-storage washing of carrots may be desirable if they are harvested under wet conditions. Many potential decay-causing organisms are removed by washing and air circulation is improved. Air circulation between crates or pallet boxes with carrots is desirable to remove respiratory heat, maintain uniform temperatures, and help prevent condensation. An air velocity of about 14-20 ft/min is adequate at low storage temperatures.

Bitterness in carrots, which may develop in storage, is due to ethylene exposure. This gas is given off by apples, pears, and certain other fruits and vegetables and from decaying tissues. Bitterness can be prevented by storing carrots away from such products. Also, ethylene and development of bitterness can be minimized by low temperature. Surface browning or oxidative discoloration often develops in carrots stored for extended periods.

# **Weed Control**

# THE LABEL IS THE LAW-see the Pesticide Use Disclaimer on the first page of chapter F. Recommended Herbicides

- **1.** Identify the weeds in each field and select recommended herbicides. More information is available in the "Herbicide Effectiveness on Common Weeds in Vegetables" (Table E-3) in chapter E Pest Management.
- 2. Minimize herbicide resistance development. Identify the herbicide mode of action group number and follow recommended good management practices; bolded group numbers in tables below are herbicides at higher risk for selecting resistant weed populations. Include non-chemical weed control whenever possible.

| Group      | Product Name<br>(*=Restricted Use) | Product Rate            | <b>Active Ingredient</b>   | Active Ingredient Rate   | PHI<br>(d) | REI (h) |
|------------|------------------------------------|-------------------------|--|--|------------|---------|
| 3          | Treflan 4EC                        | 1 to 2 pt/A             | trifluralin  | 0.50 to 1 lb/A   |            | 12      |
| -Labeled 1 |                                    |                         | inches of soil within 8 h after                                      | · ·  | 1          |         |
| expected   | , or crop injury may result        |                         | s. <b>Do not</b> use (or reduce the ram application not addressed or | ate) when cold, wet soil condition label.                            | ons are    |         |
| 5          | Caparol 4L                         | 2 to 4 pt/A             | prometryn  | 1 to 2 lb/A  | 30         | 12      |
| -Apply af  | ter seeding, but before cro        | emergence. Use lower ra | ate on lighter coarse-textured                                       | sandy soils and the higher rate                                      | on heav    | ier     |
|            | ured soils. Follow with over       |                         |  | ,  |            |         |
|            | controls annual broadleaf          |                         |  |  |            |         |
| 7          | Lorox 50DF                         | 1 to 3 lb/A             | linuron  | 0.5 to 1.5 lb/A  | 14         | 24      |
|            |                                    |                         |  | ox prior to use. Sow seed at lea<br>fine-textured soils. Follow with |            |         |
|            | if rainfall does not occur.        |                         |  |  |            |         |
|            |                                    |                         |  |  |            |         |
| U          | controls annual broadleaf          | weeds. Annual grasses m | nay only be suppressed.  |  |            |         |

<sup>1.</sup> Soil-Applied (Pre-plant Incorporated or Preemergence) - continued next page

1. Soil-Applied (Pre-plant Incorporated or Preemergence) - continued

| 15 | Dual Magnum 7.62E | 1.33 to 2 pt/A | s-metolachlor | 1.26 to 1.9 lb/A | 64 | 24 |
|----|-------------------|----------------|---------------|------------------|----|----|
|    |                   |                |               |                  |    |    |

- -A Special Local Needs Label 24(c) has been approved for the use of Dual Magnum 7.62E to control weeds in carrots in NJ (expires 1/30/2022). The use of Dual Magnum is legal ONLY if a waiver of liability has been completed (see www.syngenta-us.com/labels/indemnified-label-login).
- -Do not incorporate. Use only on high organic matter (>20%) muck soils.
- -Primarily controls annual grasses, certain broadleaf weeds, and nutsedge. Dual will not control emerged weeds.
- -Do not apply more than 2 pt/A during any one crop year.
- -Other generic versions of metolachlor and s-metolachlor may be available and may or may not be labeled for use in the crop.

#### 2. Postemergence

| Group | Product Name<br>(*=Restricted Use) | Product Rate                   | Active Ingredient | Active Ingredient Rate | PHI<br>(d) | REI<br>(h) |
|-------|------------------------------------|--------------------------------|-------------------|------------------------|------------|------------|
| 1     | Select 2 EC<br>Select Max 0.97EC   | 6-8 fl oz/A<br>9 to 16 fl oz/A | clethodim         | 0.07 to 0.125          | 30         | 24         |
|       | Poast 1.5EC                        | 1 to 2.5 pt/A                  | sethoxydim        | 0.2 to 0.5 lb/A        | 30         | 12         |
|       | Fusilade DX 2EC                    | 8 to 12 fl oz/A                | fluazifop         | 0.125 to 0.188 lb/A    | 45         | 12         |

- -Select 2EC: use crop oil concentrate (COC) at 1% v/v (1 gal/100 gal of spray solution). Select Max: use nonionic surfactant (NIS) at 0.25% v/v (1 qt/100 gal of spray solution). Poast: use COC at 1.0% v/v. Fusilade DX: use COC at 1.0% v/v or NIS at 0.25% v/v.
- -The use of COC may increase the risk of crop injury when hot or humid conditions prevail. To reduce the risk of crop injury, omit additives or switch to NIS when grasses are small and soil moisture is adequate.
- -Use lower labeled rates for annual grass control and higher labeled rates for perennial grass control.
- -Yellow nutsedge, wild onion, wild garlic, and broadleaf weeds will not be controlled.
- -Controls many annual and certain perennial grasses, including annual bluegrass, but Poast is preferred for goosegrass control. For best results, treat annual grasses when they are actively growing and before tillers are present. Control may be reduced if grasses are large or under hot or dry weather conditions.
- -Repeated applications may be necessary to control certain perennial grasses. If repeated applications are necessary, allow 14 days between applications.
- **-Do not** tank mix with or apply within 2 to 3 days of any other pesticide, unless labeled, as this may increase the risk of crop injury or reduce the control of grasses. Rainfastness is 1 h.
- **-Do not** apply more than 8 fl oz of Select 2EC in a single application and **do not** exceed 2 pt/A for the season; **do not** apply more than 16 fl oz of Select Max in a single application and **do not** exceed 4 pt/A for the season.
- -Do not apply more than 2.5 pt/A of Poast in a single application and do not exceed 5 pt/A for the season.
- -Do not apply more than 24 fl oz/A of Fusilade DX in a single application and do not exceed 3 pt/A per season.

|   | 1 /        | · · · · · · · · · · · · · · · · · · · |           |        |        |    |    |
|---|------------|---------------------------------------|-----------|--------|--------|----|----|
| 5 | Caparol 4L | 2 to 4 pt/A                           | prometryn | 1 to 2 | 2 lb/A | 30 | 12 |
|   |            |                                       |           |        |        |    |    |

- -Apply 4L after the crop has 3 true leaves, through the 6 true leaf stage of growth.
- -Add nonionic surfactant at 0.5% of the spray solution (2 qt/100 gal) or oil concentrate at 1% of the spray solution (1 gal/100 gal).
- -Primarily controls many seedling annual broadleaf weeds less than 2 inches tall. Annual grasses may only be suppressed.
- -Follow with overhead irrigation if rainfall does not occur.
- -Use lower rate when the crop and weeds are small, or when cloudy, humid growing conditions prevail and the higher rate when the crop and weeds are more mature and hot dry growing conditions prevail. -One preemergence treatment of up to 4 pt/A plus two postemergence treatments of 2 pt/A may be applied, but **do not** exceed 8 pt/A per crop cycle.

| 5 | Metribuzin 75DF | 0.33 lb/A | metribuzin | 0.25 lb/A | 60 | 12 |
|---|-----------------|-----------|------------|-----------|----|----|
|   | Metribuzin 4L   | 0.5 pt/A  |            |           |    |    |

- -Apply after carrots have formed 5 to 6 true leaves, but before weeds are 1 inch in height or diameter.
- -Controls many broadleaf weeds, including tropic croton, spotted spurge, and horseweed.
- -Do not use to control triazine-resistant weeds. -Do not apply to carrots grown for seed.
- **-Do not** apply within 3 days after periods of cool, wet, cloudy weather.
- -Do not tank mix with any other pesticide or apply within 3 days, or excessive crop injury may result.
- -If needed a second application may be made after an interval of at least 3 weeks. **Do not** apply more than 0.67 lb/A per season of metribuzin 75DF or 1 pt/A per season of metribuzin 4L.
- -Following application of metribuzin chlorosis (yellowing) and burning of the leaf tissue may occur. Varietal differences exist in carrot tolerance to metribuzin. Use caution when treating new varieties. Rainfastness is 6 h.

| 7 | Lorox 50DF | 1.5 to 3 lb/A     | linuron | 0.75 to 1.5 lb/A | 14      | 24   |
|---|------------|-------------------|---------|------------------|---------|------|
|   |            | 0 : < 1 1 11 4 11 |         | 1 1 11           | 00E (00 | 0.00 |

- -Apply when carrots are approximately 3 to 6 inches tall. Avoid postemergence applications when daily temperatures are 90°F (32°C) or above or during a period of cloudy weather or just after rain or irrigation.
- -Linuron is effective on most weeds including ragweed.
- -Do not plant treated area to crops not on the label within a 4-month period after treatment.

| 3. Other Labeled Herbicides These products are labeled but limited local data are available; and/or are label | ed but not |
|---|------------|
| recommended in our region due to notential crop injury concerns   |            |

| Group | Product Name (*=Restricted Use) | Active Ingredient |
|-------|---------------------------------|-------------------|
| 3     | Prowl H2O                       | pendimethalin     |
| 14    | Aim                             | carfentrazone     |

# **Insect Control**

# THE LABEL IS THE LAW-see the Pesticide Use Disclaimer on the first page of chapter F. Recommended Insecticides

# **Aphids**

| Apply on | e of the following formula | tions:               |                                       |              |              |     |
|----------|----------------------------|----------------------|---------------------------------------|--------------|--------------|-----|
| Group    | Product Name               | Product Rate         | Active Ingredient(s)                  | PHI          | REI          | Bee |
|          | (*=Restricted Use)         |                      |                                       | ( <b>d</b> ) | ( <b>h</b> ) | TR  |
| 1B       | Malathion 57 EC            | 1.5 to 2.0 pt/A      | malathion                             | 7            | 24           | Н   |
| 4A       | Actara 25WDG               | 1.5 to 3.0 oz/A      | thiamethoxam                          | 7            | 12           | Н   |
| 4A       | Admire Pro                 | 4.4 to 10.5 fl oz/A  | imidacloprid - soil (in furrow spray) | 21           | 12           | Н   |
| 4A       | Admire Pro                 | 1.2 fl oz/A          | imidacloprid - foliar                 | 7            | 12           | Н   |
| 4C       | Transform WG               | 0.75 to 1.0 oz/A     | sulfloxaflor                          | 7            | 24           | Н   |
| 4D       | Sivanto Prime              | 7.0 to 14.0 fl oz/A  | flupyradifurone                       | 7            | 4            | M   |
| 23+7C    | Senstar                    | 10 fl oz/A           | spirotetramat + pyriproxifen          | 7            | 24           | L   |
| 28       | Exirel                     | 13.5 to 20.5 fl oz/A | cyantraniliprole                      | 1            | 12           | Н   |
| 29       | Beleaf 50SG                | 2.0 to 2.8 oz/A      | flonicamid                            | 3            | 12           | L   |

# **Carrot Weevils**

Begin treatment when weevils become active usually when the soil surface reaches 60°F (16°C).

| Apply on | Apply one of the following formulations: |                    |                                |         |            |           |  |  |  |  |
|----------|--|--------------------|--------------------------------|---------|------------|-----------|--|--|--|--|
| Group    | Product Name<br>(*=Restricted Use)       | Product Rate       | Active Ingredient(s)           | PHI (d) | REI<br>(h) | Bee<br>TR |  |  |  |  |
| 1A       | Vydate L*                                | 2.0 to 4.0 pt/A    | oxamyl – <b>foliar</b>         | 14      | 48         | Н         |  |  |  |  |
| 3A       | Asana XL*                                | 9.6 fl oz/A        | esfenvalerate                  | 7       | 12         | Н         |  |  |  |  |
| 3A       | Baythroid XL*                            | 2.8 fl oz/A        | beta-cyfluthrin                | 0       | 12         | Н         |  |  |  |  |
| 3A       | Tombstone*, others                       | 2.8 fl oz/A        | cyfluthrin                     | 0       | 12         | Н         |  |  |  |  |
| 3A + 4A  | Leverage 360*                            | 2.4 to 2.8 fl oz/A | imidacloprid + beta-cyfluthrin | 7       | 12         | Н         |  |  |  |  |

#### **Cutworms**

See also section E 3.1. Soil Pests - Detection and Control.

| Apply on | Apply one of the following formulations: |                    |                                  |            |            |           |  |  |  |  |
|----------|--|--------------------|----------------------------------|------------|------------|-----------|--|--|--|--|
| Group    | Product Name<br>(*=Restricted Use)       | Product Rate       | Active Ingredient(s)             | PHI<br>(d) | REI<br>(h) | Bee<br>TR |  |  |  |  |
| 1A       | Lannate LV*                              | 0.75 to 1.5 pt/A   | methomyl                         | 1          | 48         | Н         |  |  |  |  |
| 3A       | Asana XL*                                | 5.8 to 9.6 fl oz/A | esfenvalerate                    | 7          | 12         | Н         |  |  |  |  |
| 3A       | Baythroid XL*                            | 0.8 to 1.6 fl oz/A | beta-cyfluthrin                  | 0          | 12         | Н         |  |  |  |  |
| 3A       | Tombstone*, others                       | 0.8 to 1.6 fl oz/A | cyfluthrin                       | 0          | 12         | Н         |  |  |  |  |
| 28       | Exirel                                   | 10 to 20.5 fl oz/A | cyantraniliprole                 | 1          | 12         | Н         |  |  |  |  |
| 28+3A    | Elevest*                                 | 5.6 to 9.6 fl oz/A | chlorantraniliprole + bifenthrin | 21         | 12         | Н         |  |  |  |  |

# Leafhoppers

Begin spraying when true leaves first appear. Repeat every 14 days or as needed. Leafhoppers transmit Aster Yellows. Seedling protection from leafhoppers is important.

| Apply one | e of the following formula | ations:             |                                |              |              |     |
|-----------|----------------------------|---------------------|--------------------------------|--------------|--------------|-----|
| Group     | Product Name               | Product Rate        | Active Ingredient(s)           | PHI          | REI          | Bee |
| -         | (*=Restricted Use)         |                     |                                | ( <b>d</b> ) | ( <b>h</b> ) | TR  |
| 1A        | Lannate LV*                | 1.5 to 3.0 pt/A     | methomyl                       | 1            | 48           | Н   |
| 1B        | Malathion 57 EC            | 2.0 pt/A            | malathion                      | 7            | 24           | Н   |
| 3A        | Asana XL*                  | 5.8 to 9.6 fl oz/A  | esfenvalerate                  | 7            | 12           | Н   |
| 3A        | Baythroid XL*              | 1.6 to 2.8 fl oz/A  | beta-cyfluthrin                | 0            | 12           | Н   |
| 3A        | Tombstone*, others         | 1.6 to 2.8 fl oz/A  | cyfluthrin                     | 0            | 12           | Н   |
| 3A + 4A   | Leverage 360*              | 2.4 to 2.8 fl oz/A  | imidacloprid + beta-cyfluthrin | 7            | 12           | Н   |
| 4A        | Actara 25WDG               | 1.5 to 3.0 oz/A     | thiamethoxam                   | 7            | 12           | Н   |
| 4A        | Admire Pro                 | 4.4 to 10.5 fl oz/A | imidacloprid - soil            | 7            | 12           | Н   |
| 4A        | Admire Pro                 | 1.2 fl oz/A         | imidacloprid - foliar          | 7            | 12           | Н   |
| 4C        | Transform WG               | 1.5 to 2.75 oz/A    | sulfloxaflor                   | 7            | 24           | Н   |

# **Disease Control**

# THE LABEL IS THE LAW-see the Pesticide Use Disclaimer on the first page of chapter F. Recommended Fungicides

## **Nematodes**

Avoid seeding in fields with a known history of nematode problems. Nematode control is essential for successful production. See fumigants listed in sections E 1.5. Soil Fumigation and E 1.6. Nematode Control.

# **Seed Treatment**

Use seed treated with Maxim 4FS (0.08 to 0.16 fl oz/100 lb seed) for *Rhizoctonia* and *Fusarium* control or Apron XL (0.32 to 0.64 fl oz/100 lb seed) or Allegiance FL (0.75 fl oz/100 lb seed) for *Pythium* damping-off protection. Seed treatments are not a substitute for high-quality seed.

# Damping-off caused by Phytophthora and Pythium

Use seed treatments as instructed above.

|      | Apply one of the following pre-plant incorporated or as a soil-surface spray after seeding.  Note: If seed treatment contains mefenoxam (Apron XL) or metalaxyl (Allegiance) do not use soil application. |                 |           |     |     |    |  |  |  |
|------|---|-----------------|-----------|-----|-----|----|--|--|--|
| Code | Product Name Product Rate Active Ingredient(s)  |                 | PHI       | REI | Bee |    |  |  |  |
|      | (*=Restricted Use)  |                 |           | (d) | (h) | TR |  |  |  |
| 4    | Ridomil Gold 4SL  | 0.5 to 1.3 pt/A | mefenoxam | AP  | 48  | N  |  |  |  |
| 4    | Ultra Flourish 2E   | 2.0 to 4.0 pt/A | mefenoxam | AP  | 48  | N  |  |  |  |

# **Bacterial and Fungal Diseases**

## **Aster Yellows**

Use insecticides to control leafhoppers. Control weed populations (including carrot volunteers) on the periphery of fields early in the season to prevent transmission by leafhoppers from the weeds into the crop. The severity of Aster Yellows and damage to the crop will depend on the age of the crop. The earlier the infection occurs, the more severe and widespread the symptoms may become later in the season. See leafhopper management under Insect Control.

## **Bacterial Blight** (*Xanthomonas*)

Initiate a fixed copper-based program as soon as symptoms are observed. Copper content and active ingredient(s) vary between copper-based products. See label for specific rates and use. Avoid working in fields when the foliage is wet to reduce spread of the disease. Some copper-based products are OMRI listed and may be helpful in suppressing Bacterial Blight and some fungal leaf blights in organic production systems.

#### Leaf Blights (Alternaria and Cercospora)

Begin fungicide applications when disease threatens or start preventative fungicide programs in early July and continue every 7 to 10 days as long as conditions favor disease development. For processing crops or situations where the crop is not being marketed with its foliage, a 25% disease incidence threshold may be used to time the first fungicide application. Scout carrot fields by variety. While walking across the field in a 'V' or 'W' shaped transect for each variety, evaluate disease incidence on 5 leaves from 5 adjacent plants in a minimum of 10 locations. A leaf is infected if one or more fungal leaf blight lesions are observed. Apply the first fungicide spray when 12 of the 50 leaves (~25%) scouted show symptoms. Subsequent sprays should be applied based on the label recommended spray interval or on increased disease severity. Under severe defoliation, add urea (10.0 lb/A) to encourage new leaf growth.

| Code     | Product Name  | Product Rate         | Active Ingredient(s)         | PHI          | REI | Bee |  |  |  |  |  |
|----------|---|----------------------|------------------------------|--------------|-----|-----|--|--|--|--|--|
|          | (*=Restricted Use)  |                      |                              | ( <b>d</b> ) | (h) | TR  |  |  |  |  |  |
| Tank mix | Tank mix one of the following fungicides with chlorothalonil 6F 1.5 to 2.0 pt/A and rotate between different FRAC codes <sup>1</sup> from |                      |                              |              |     |     |  |  |  |  |  |
| below:   |   |                      |                              |              |     |     |  |  |  |  |  |
| 7        | Fontelis 1.67SC   | 16.0 to 30.0 fl oz/A | penthiopyrad                 | 0            | 12  | L   |  |  |  |  |  |
| 7 + 11   | Pristine 38WG   | 8.0 to 10.5 oz/A     | boscalid + pyraclostrobin    | 0            | 12  |     |  |  |  |  |  |
| 7 + 11   | Luna Sensation 4.2SC  | 4.0 to 7.6 fl oz/A   | fluopyram + trifloxystrobin  | 0            | 12  |     |  |  |  |  |  |
| 7 + 12   | Miravis Prime   | 6.8 fl oz/A          | pydiflumetofen + fludioxonil | 7            | 12  |     |  |  |  |  |  |

Leaf Blights (Alternaria and Cercospora) - continued next page

#### F. Carrots

Leaf Blights (Alternaria and Cercospora) - continued

| 11  | azoxystrobin 2.08F                          | 9.0 to 15.5 fl oz/A          | azoxystrobin                  | 0 | 4  | N |  |  |  |
|---|---|------------------------------|-------------------------------|---|----|---|--|--|--|
| 11  | Cabrio 20EG                                 | 8.0 to 12.0 oz/A             | pyraclostrobin                | 0 | 12 | N |  |  |  |
| For Alternaria Leaf Blight only, tank mix one of the following fungicides with chlorothalonil 6F 1.5 to 2.0 pt/A and rotate |   |                              |                               |   |    |   |  |  |  |
| between d   | between different FRAC codes <sup>1</sup> : |                              |                               |   |    |   |  |  |  |
| 2   | iprodione 4F <sup>2</sup>                   | 1.0 to 2.0 pt/A <sup>2</sup> | iprodione                     | 0 | 24 | N |  |  |  |
| 7   | Endura 70W                                  | 4.5 oz /A                    | boscalid                      | 0 | 12 |   |  |  |  |
| 3 + 9   | Inspire Super 2.82EW                        | 16.0 to 20.0 fl oz/A         | difenoconazole + cyprodinil   | 7 | 12 |   |  |  |  |
| 7 + 11  | Merivon 2.09SC                              | 4.0 to 5.5 fl oz/A           | fluxapyroxad + pyraclostrobin | 7 | 12 | N |  |  |  |
| 9 + 12  | Switch 62.5WG                               | 11.0 to 14.0 oz/A            | cyprodinil + fludioxonil      | 7 | 12 | L |  |  |  |

<sup>&</sup>lt;sup>1</sup>Chlorothalonil applied alone will not provide adequate control of *Cercospora*, *Alternaria*, or Powdery Mildew.

<sup>&</sup>lt;sup>2</sup>Check label for rotational restrictions.

|      | For Alternaria Leaf Blight only in organic production systems apply one of the following every 7 to 14 days to help suppress disease development: |                   |                                    |           |   |   |  |  |  |
|------|---|-------------------|------------------------------------|-----------|---|---|--|--|--|
| Code | Product Name<br>(*=Restricted Use)  | PHI (d)           | REI<br>(h)                         | Bee<br>TR |   |   |  |  |  |
| 44   | Serenade Opti (OMRI)  | 14.0 to 20.0 oz/A | Bacillus subtilis (QST 713 strain) | 0         | 4 | N |  |  |  |
| 44   | LifeGard WG (OMRI)  | 4.5 oz/100 gal    | Bacillus mycoides isolate J        | 0         | 4 | N |  |  |  |

# **Powdery Mildew**

Initiate a fungicide program to protect foliage if symptoms are observed early in the season. Disease development mid- to late-season rarely results in reduced yield. Under severe defoliation, add urea (10.0 lb/A) to encourage new leaf growth.

| Code       | Product Name   | Product Rate             | Active Ingredient(s)          | PHI | REI | Bee |  |  |
|------------|--|--------------------------|-------------------------------|-----|-----|-----|--|--|
|            | (*=Restricted Use)   |                          |                               | (d) | (h) | TR  |  |  |
| Tank mix   | Tank mix one of the following fungicides with chlorothalonil 6F <sup>1</sup> 1.5 to 2.0 pt/A and rotate: |                          |                               |     |     |     |  |  |
| 7          | Fontelis 1.67SC  | 16.0 to 30.0 fl oz/A     | penthiopyrad                  | 0   | 12  | L   |  |  |
| 11         | Cabrio 20EG  | 8.0 to 12.0 oz/A         | pyraclostrobin                | 0   | 12  | N   |  |  |
| with one o | of the following fungicides pl   | us chlorothalonil 6F 1.5 | to 2.0 pt/A:                  |     |     |     |  |  |
| 3 + 9      | Inspire Super 2.82EW   | 16.0 to 20.0 fl oz/A     | difenoconazole + cyprodinil   | 7   | 12  |     |  |  |
| 7 + 11     | Merivon 2.09SC   | 4.0-5.5 fl oz/A          | fluxapyroxad + pyraclostrobin | 7   | 12  | N   |  |  |
| 7 + 11     | Pristine 38WG  | 8.0 to 10.5 oz/A         | boscalid + pyraclostrobin     | 0   | 12  |     |  |  |

<sup>&</sup>lt;sup>1</sup>Chlorothalonil applied alone will not provide adequate control of *Cercospora*, *Alternaria*, or Powdery Mildew.

#### Southern Blight (Sclerotium rolfsii)

Southern Blight can cause significant losses. Once established, Southern Blight will persist in infested soils for many years. Rotate away from known infested fields. Apply a fungicide every 7-14 days and rotate between the following fungicides with different modes of action when symptoms appear:

| Code   | Product Name       | Product Rate         | Active Ingredient(s)          | PHI          | REI | Bee |
|--------|--------------------|----------------------|-------------------------------|--------------|-----|-----|
|        | (*=Restricted Use) |                      |                               | ( <b>d</b> ) | (h) | TR  |
| 3 + 11 | Quadris Top 1.67SC | 14.0 fl oz/A         | difenoconazole + azoxystrobin | 7            | 12  |     |
| 7      | Fontelis 1.67SC    | 16.0 to 30.0 fl oz A | penthiopyrad                  | 0            | 12  | L   |
| 11     | azoxystrobin 2.08F | 15.5 fl oz/A         | azoxystrobin                  | 0            | 4   | N   |
| 29     | Omega 500F         | 1.0 pt/A             | fluazinam                     | 7            | 12  | N   |

## Storage Rots caused by *Botrytis* and White Mold (*Sclerotinia sclerotiorum*)

Remove roots from field, separate and discard all damaged roots before placing them in storage at 32°F (0°C) and 90-95% relative humidity immediately after digging.

| Code       | Product Name<br>(*=Restricted Use)                | Product Rate                              | Active Ingredient(s) | PHI (d) | REI<br>(h) | Bee<br>TR |  |  |  |
|------------|---|---|----------------------|---------|------------|-----------|--|--|--|
| Prior to h | Prior to harvest apply:                           |   |                      |         |            |           |  |  |  |
| 7          | Fontelis 1.67SC                                   | 16.0 to 30.0 fl oz/A                      | penthiopyrad         | 0       | 12         | L         |  |  |  |
| Or, as car | Or, as carrots are placed into storage, dip into: |   |                      |         |            |           |  |  |  |
| 1          | Mertect 340-F                                     | 41.0 fl oz/100 gal water for 5-10 seconds | thiabendazole        | NA      | NA         | N         |  |  |  |

# **Celery**

#### **Recommended Varieties**

The varieties Conga, Merengo (hybrid), Samba, and Tango are recommended for PA and other areas where climate conditions are favorable for celery production. Varieties are listed by maturity (earliest listed first).

#### **Recommended Nutrients Based on Soil Tests**

In addition to using the table below, check the suggestions on rate, timing, and placement of nutrients in your soil test report and chapter B Soil and Nutrient Management. Your state's soil test report recommendations and/or your farm's nutrient management plan supersede recommendations found below.

|                     |          | Soi                                  | l Phospl | horus Lo | evel | So                      | il Potas | sium Le | vel  |                                    |
|---------------------|----------|--------------------------------------|----------|----------|------|-------------------------|----------|---------|------|------------------------------------|
|                     |          | Low                                  | Med      | High     | Very | Low                     | Med      | High    | Very |                                    |
|                     |          |                                      |          | (Opt)    | High |                         |          | (Opt)   | High |                                    |
| Celery <sup>1</sup> | N (lb/A) | P <sub>2</sub> O <sub>5</sub> (lb/A) |          |          |      | K <sub>2</sub> O (lb/A) |          |         |      | <b>Nutrient Timing and Method</b>  |
| Celely              | 150-175  | 250                                  | 150      | 100      | 0    | 250                     | 150      | 100     | 0    | Total nutrient recommended         |
|                     | 50-75    | 250                                  | 150      | 100      | 0    | 250                     | 150      | 100     | 0    | Broadcast and disk-in              |
|                     | 25-50    | 0                                    | 0        | 0        | 0    | 0                       | 0        | 0       | 0    | Sidedress 2-3 weeks after planting |
|                     | 25-50    | 0                                    | 0        | 0        | 0    | 0                       | 0        | 0       | 0    | Sidedress 6-8 weeks after planting |

<sup>&</sup>lt;sup>1</sup>Apply 1.5-3 lb/A of boron (B) with broadcast fertilizer; see also Table B-7. in chapter B Soil and Nutrient Management. See also **Brown Check** under Celery Disorders below.

#### **Seed Treatment**

Freshly harvested seed may exhibit dormancy leading to poor germination. Seeds should either be stored below 40°F (4°C) for 6 months or longer or treated with phytohormones. For seed treatments, see Disease Control below.

# **Transplant Production**

Transplants grown locally in greenhouses or imported from Florida are commonly used. Sow seed 10-12 weeks before field planting. About 35,000 plants can be produced from 2½ oz seed. Maintain the greenhouse at 70-75°F (21-24°C) until emergence, and after that at 65-70°F (18-21°C) for steady growth. Maintain night temperatures above 55°F (13°C) to avoid the production of "seeders". Plants for an early crop should be set in the field when there is no more risk of frost or a cold period. If plants become too tall or spindly before field setting, they can be clipped back to a height of 5-6 inches. Plants can be hardened by withholding water 7-10 days before field planting. Never harden celery plants by lowering temperatures.

# **Planting and Spacing**

Celery is a cool-season crop that grows most rapidly and develops the best yield and quality at moderately cool temperatures (55-75°F, 13-24°C), good soil moisture, and relatively high humidity. Satisfactory crops can be produced on fertile, medium-textured mineral soils with irrigation. The usual planting period is May 1 to June 30 with rows 16-32 inches apart and plants 8 inches apart in row. Set 30,000-45,000 plants/A.

Celery will withstand light freezes, but both young and old plants are damaged by moderate freezes. After exposure to temperatures below 55°F (13°C) for a number of days, celery (a biennial) initiates seed stalks (bolts). Under satisfactory growing conditions, celery reaches usable size 85-100 days from transplanting. High plant populations can promote blanching. For non self-blanching cultivars, blanching can be accomplished by trenching or other mechanical means. Special blanching practices can improve color and eating quality.

Since celery is expensive to grow, experience in both production and marketing is desirable before large-scale operations are attempted.

## **Harvest and Post-Harvest Considerations**

Harvest when stalks are of sufficient size but before any pithiness has developed in the petioles. Harvested celery should be cooled quickly to temperatures below  $45^{\circ}F$  ( $7^{\circ}C$ ) by hydrocooling, vacuum-cooling, icing, or other means of refrigeration. Stalks can be held 5-7 weeks if storage is near  $32^{\circ}F$  ( $0^{\circ}C$ ) with 98% relative humidity.

# **Celery Disorders**

Blackheart: Internal leaves develop a brown discoloration which eventually becomes deep black. The cause is similar to tip-burn of lettuce or blossom-end rot of tomato. The development of blackheart is promoted by environmental conditions that favor rapid growth, such as heavy rain or irrigation before drought, or high nitrogen, potassium, and sodium levels. Water stress may result in a calcium deficiency disorder causing cell death. The risk of blackheart is reduced by avoiding wide fluctuations in moisture and nutrients and ensuring steady plant growth. Drip irrigation, which provides more even moisture levels can help reduce the risk. Drench applications of soluble calcium can lessen or prevent the development of blackheart.

Brown Check: A physiological disorder called "brown check," is characterized by russeting and cracking on the inner side of the petiole. Brown check may be caused by high levels of soil potassium and/or high potassium fertilization rates, although boron nutrition may also be involved.

# **Weed Control**

# THE LABEL IS THE LAW-see the Pesticide Use Disclaimer on the first page of chapter F. **Recommended Herbicides**

- 1. Identify the weeds in each field and select recommended herbicides. More information is available in the "Herbicide Effectiveness on Common Weeds in Vegetables" (Table E-3) in chapter E Pest Management.
- 2. Minimize herbicide resistance development. Identify the herbicide mode of action group number and follow recommended good management practices; bolded group numbers in tables below are herbicides at higher risk for selecting resistant weed populations. Include non-chemical weed control whenever possible.

| 1. Soil-A | 1. Soil-Applied (Pre-plant Incorporated or Preemergence) |                 |                   |                        |              |     |  |  |  |
|-----------|--|-----------------|-------------------|------------------------|--------------|-----|--|--|--|
| Group     | Product Name   | Product Rate    | Active Ingredient | Active Ingredient Rate | PHI          | REI |  |  |  |
|           | (*=Restricted Use)                                       |                 |                   |                        | ( <b>d</b> ) | (h) |  |  |  |
| 5         | Caparol 4L   | 2.4 to 3.3 pt/A | prometryn         | 1.2 to 1.6 lb/A        |              | 12  |  |  |  |
| 4 1 C     | 11 1 1 0   | ** 1            | 11 1              | 1 11 1.1 1.1 .         | •            |     |  |  |  |

-Apply after seeding, but before crop emergence. Use lower rate on lighter coarse-textured sandy soils and the higher rate on heavier fine-textured soils; **Do not** use on sand or loamy sand soils, or crop injury may occur. Follow with overhead irrigation if rainfall does not occur. Primarily controls annual broadleaf weeds; annual grasses may only be suppressed.

-Only 1 application per crop per year, Do not use both at planting and postemergence applications. Prefar 4E bensulide 5 to 6 lb/A

5 to 6 qt/A

| <ul> <li>-Labeled for pre-plant incorporated or p</li> </ul> | preemergence applications: <b>do not</b> i | incorporate more than 2 inches dee | ep (1 inch is optimum). |
|--|--|------------------------------------|-------------------------|
|  |  |                                    |                         |

<sup>-</sup>Irrigate within 36 h of application with ½ inch of water; if not incorporated with irrigation or rainfall within 36 h, weed control maybe reduced. Provides control/suppression of some annual grass weeds and pigweeds, purslane, and lambsquarters.

-Do not apply more than 6 lb ai/A per season.

# 2. Postemergence

| Group | Product Name       | Product Rate    | Active Ingredient | Active Ingredient Rate | PHI          | REI |
|-------|--------------------|-----------------|-------------------|------------------------|--------------|-----|
|       | (*=Restricted Use) |                 | _                 | _                      | ( <b>d</b> ) | (h) |
| 1     | Select 2EC         | 6 to 8 fl oz/A  | clethodim         | 0.07 to 0.125 lb/A     | 30           | 24  |
|       | SelectMax 0.97EC   | 9 to 16 fl oz/A |                   |                        |              |     |
|       | Poast 1.5EC        | 1 to 1.5 pt/A   | sethoxydim        | 0.2 to 0.3 lb/A        | 30           | 12  |

-Select 2EC: use crop oil concentrate (COC) at 1% v/v (1 gal/100 gal of spray solution).

-Select Max: use nonionic surfactant (NIS) at 0.25% v/v (1 qt/100 gal of spray solution). Poast: use COC at 1.0% v/v.

-The use of COC may increase the risk of crop injury when hot or humid conditions prevail. To reduce the risk of crop injury, omit additives or switch to NIS when grasses are small and soil moisture is adequate.

-Use lower labeled rates for annual grass control and higher labeled rates for perennial grass control.

-Yellow nutsedge, wild onion, wild garlic, and broadleaf weeds will not be controlled.

-Controls many annual and certain perennial grasses, including annual bluegrass, but Poast is preferred for goosegrass control. For best results, treat annual grasses when they are actively growing and before tillers are present. Control may be reduced if grasses are large or under hot or dry weather conditions. If repeated applications are necessary, allow 14 days between applications.

-Do not tank mix with or apply within 2 to 3 days of any other pesticide, unless labeled, as this may increase the risk of crop injury or reduce the control of grasses. -Rainfastness is 1 h.

-Do not apply more than 8 fl oz of Select 2EC in a single application and do not exceed 2 pt/A for the season; do not apply more than 16 fl oz of Select Max in a single application and **do not** exceed 4 pt/A for the season.

-Do not apply more than 1.5 pt/A Poast in a single application and do not exceed 3 pt/A for the season.

<sup>2.</sup> Postemergence - continued next page

2. Postemergence - continued

5 Caparol 4L 1.6 to 2 pt/A **prometryn** 0.8 to 1 lb/A 40 12

-Postemergence application can be made after the crop has 3 to 5 true leaves. Primarily controls many seedling annual broadleaf weeds less than 2 inches tall. Annual grasses may only be suppressed. Use lower rate when the crop and weeds are small, or when cloudy, humid growing conditions prevail and the higher rate when the crop and weeds are larger or hot dry growing conditions prevail.

-Do not use on sand or loamy sand soils, or crop injury may occur.

-Do not tank mix Caparol with any other pesticide.

-Do not use spray additives such as nonionic surfactant or oil concentrate.

-Do not apply within 2 weeks of any herbicidal oil such as "carrot oil" or Stoddard Solvent.

-Only 1 application per crop per year.

-Do not use both at planting and postemergence applications.

7 Lorox 50DF 1.5 to 3 lb/A **linuron** 0.75 to 1.5 lb/A 45 24

#### -For use on celery grown on muck soils only.

-Make a single application after celery transplants are established, but before celery is 8 inches tall Lorox will provide broadleaf weed control when applied to small weeds; will not control grass weeds.

-Do not exceed 40 psi or apply when temperatures exceed 85°F.

-Do not add surfactants, oil concentrate, or liquid fertilizer.

-Use only the Lorox 50DF formulation of linuron. Only 1 application per season is allowed.

| 3. Othe  | 3. Other Labeled Herbicides These products are labeled but limited local data are available; and/or are labeled but not |               |  |  |  |  |  |
|----------|---|---------------|--|--|--|--|--|
| recommen | recommended in our region due to potential crop injury concerns.  |               |  |  |  |  |  |
| Group    | oup Product Name (*=Restricted Use) Active Ingredient   |               |  |  |  |  |  |
| 3        | Treflan   | trifluralin   |  |  |  |  |  |
| 14       | Aim   | carfentrazone |  |  |  |  |  |
| 14       | Tuscany SC, numerous  | flumioxazin   |  |  |  |  |  |
| 15       | 15 Zidua SC pyroxasulfone   |               |  |  |  |  |  |

# **Insect Control**

# THE LABEL IS THE LAW-see the Pesticide Use Disclaimer on the first page of chapter F. Recommended Insecticides

# **Aphids**

There are many species of aphids that feed on celery with green peach being the most common. Aphids feed with their needle-like mouths and suck the plant's juices. While feeding they also can inject toxins and viruses that affect the plant's growth. There are no thresholds for aphids. Application of systemic insecticides can be effective but will not stop the transmission of most viruses.

| Apply on | e of the following formulati       | ons:                 |                              |         |            |           |
|----------|------------------------------------|----------------------|------------------------------|---------|------------|-----------|
| Group    | Product Name<br>(*=Restricted Use) | Product Rate         | Active Ingredient(s)         | PHI (d) | REI<br>(h) | Bee<br>TR |
| 1B       | Acephate 97 UP                     | 0.5 to 1 lb/A        | acephate                     | 21      | 24         | Н         |
| 1B       | Malathion 57 EC                    | 1.5 pt/A             | malathion                    | 7       | 24         | Н         |
| 4A       | Actara 25WDG                       | 1.5 to 3.0 oz/A      | thiamethoxam                 | 7       | 12         | Н         |
| 4A       | Admire Pro                         | 4.4 to 10.5 fl oz/A  | imidacloprid - soil          | 45      | 12         | Н         |
| 4A       | Assail 30SG                        | 2.0 to 4.0 oz/A      | acetamiprid                  | 7       | 12         | M         |
| 4A       | Belay 2.13SC                       | 9.0 to 12.0 fl oz/A  | clothianidin - soil          | 21      | 12         | Н         |
| 4A       | Belay 2.13SC                       | 3.0 to 4.0 fl oz/A   | clothianidin - foliar        | 7       | 12         | Н         |
| 4C       | Closer SC                          | 1.5 to 2 fl oz/A     | sulfoxaflor                  | 3       | 12         | Н         |
| 4D       | Sivanto Prime or 200SL             | 21 to 28 fl oz/A     | flupyradifurone - soil       | 21      | 4          | M         |
| 4D       | Sivanto Prime or 200SL             | 7 to 14 fl oz/A      | flupyradifurone - foliar     | 1       | 4          | M         |
| 9B       | Fulfill 50WDG                      | 2.75 oz/A            | pymetrozine                  | 7       | 12         | L         |
| 9B       | PQZ                                | 2.4 to 3.2 fl oz/A   | pyrifluquinazon              | 1       | 12         | L         |
| 9D       | Versys                             | 1.5 fl oz/A          | afidopyropen                 | 0       | 12         | L         |
| 23       | Movento                            | 4 to 5 fl oz/A       | spirotetramat                | 1       | 24         | L         |
| 23 + 7C  | Senstar                            | 8.0 to 10.0 fl oz/A  | spirotetramat + pyriproxyfen | 14      | 24         | L         |
| 28       | Exirel                             | 13.5 to 20.5 fl oz/A | cyantraniliprole             | 1       | 12         | Н         |
| 28       | Verimark                           | 6.75 to 13.5 fl oz/A | cyantraniliprole             | n/a     | 4          | Н         |
| 28       | Harvanta 50SL                      | 10.9 to 16.4 fl oz/A | cyclaniliprole               | 1       | 4          | Н         |
| 28 + 6   | Minecto Pro*                       | 10 fl oz/A           | cyantraniliprole + abamectin | 7       | 12         | Н         |

# Beet Armyworms (BAW), Fall Armyworms (FAW)

Small beet armyworm larvae feed on celery leaves while larger larvae feed on petioles which can cause significant damage. In addition to the feeding damage larvae drop fecal matter throughout the plant, which makes the celery unmarketable. Moths lay masses of eggs and cover them with scales, giving them a cottony appearance. Check fields weekly for damage, look for egg masses on leaves, and consider using pheromone traps to monitor moths.

| Apply or | e of the following formulations:   |                      |                              |         |            |           |
|----------|------------------------------------|----------------------|------------------------------|---------|------------|-----------|
| Group    | Product Name<br>(*=Restricted Use) | Product Rate         | Active Ingredient(s)         | PHI (d) | REI<br>(h) | Bee<br>TR |
| 1A       | Lannate LV*                        | 1.5 to 3.0 pt/A      | methomyl                     | 7       | 48         | Н         |
| 1B       | Acephate 97 UP                     | 1 lb/A               | acephate                     | 21      | 24         | Н         |
| 5        | Entrust SC (OMRI)                  | 4.0 to 8.0 fl oz/A   | spinosad                     | 1       | 4          | M         |
| 5        | Radiant SC                         | 5.0 to 10.0 fl oz/A  | spinetoram                   | 1       | 4          | M         |
| 6        | Proclaim 5SG*                      | 2.4 to 4.8 oz/A      | emamectin benzoate           | 7       | 12         | Н         |
| 22       | Avaunt 30WDG, Avaunt eVo           | 3.5 oz/A             | indoxacarb                   | 3       | 12         | Н         |
| 28       | Coragen 1.67SC                     | 3.5 to 7.5 fl oz/A   | chlorantraniliprole - foliar | 1       | 4          | L         |
| 28       | Exirel                             | 7.0 to 13.5 fl oz/A  | cyantraniliprole             | 1       | 12         | Н         |
| 28       | Verimark                           | 5 to 10 fl oz/A      | cyantraniliprole             | n/a     | 4          | Н         |
| 28       | Harvanta 50SL                      | 10.9 to 16.4 fl oz/A | cyclaniliprole               | 1       | 4          | Н         |
| 28 + 6   | Minecto Pro*                       | 5.5 to 10 fl oz/A    | cyantraniliprole + abamectin | 7       | 12         | Н         |

# **Cabbage Loopers**

Larvae cause similar damage as beet armyworm but is not as serious. Like the beat armyworm, fields should be scouted weekly for cabbage looper. Natural enemies, such as parasitoid wasps and flies, can help in control.

| Apply or | ne of the following formulations: |                      | -                               | <u>-</u>     |            |     |
|----------|-----------------------------------|----------------------|---------------------------------|--------------|------------|-----|
| Group    | Product Name                      | Product Rate         | Active Ingredient(s)            | PHI          | REI        | Bee |
|          | (*=Restricted Use)                |                      |                                 | ( <b>d</b> ) | <b>(h)</b> | TR  |
| 1A       | Lannate LV*                       | 3 pt/A               | methomyl                        | 7            | 48         | Н   |
| 1B       | Acephate 97 UP                    | 1 lb/A               | acephate                        | 21           | 24         | Н   |
| 3A       | Permethrin 3.2EC*, others         | 2 to 8 fl oz/A       | permethrin                      | 1            | 12         | Н   |
| 3A       | Tombstone*, others                | 1.6 to 2.4 fl oz/A   | cyfluthrin                      | 0            | 12         | Н   |
| 5        | Entrust SC (OMRI)                 | 3.0 to 6.0 fl oz/A   | spinosad                        | 1            | 4          | M   |
| 5        | Radiant SC                        | 5.0 to 10.0 fl oz/A  | spinetoram                      | 1            | 4          | M   |
| 6        | Proclaim 5SG*                     | 3.2 to 4.8 oz/A      | emamectin benzoate              | 7            | 12         | Н   |
| 11A      | Dipel DF, others (OMRI)           | 1.0 to 2.0 lb/A      | Bacillus thuringiensis kurstaki | 0            | 4          | N   |
| 11A      | XenTari (OMRI)                    | 0.5 to 1.5 lb/A      | Bacillus thuringiensis aizawai  | 0            | 4          | N   |
| 22       | Avaunt 30WDG, Avaunt eVo          | 3.5 oz/A             | indoxacarb                      | 3            | 12         | Н   |
| 28       | Coragen 1.67SC                    | 3.5 to 7.5 fl oz/A   | chlorantraniliprole - foliar    | 1            | 4          | L   |
| 28       | Exirel                            | 10 to 17 fl oz/A     | cyantraniliprole                | 1            | 12         | Н   |
| 28       | Verimark                          | 6.75 to 13.5 fl oz/A | cyantraniliprole                | n/a          | 4          | Н   |
| 28       | Harvanta 50SL                     | 10.9 to 16.4 fl oz/A | cyclaniliprole                  | 1            | 4          | Н   |

#### **Cutworms** See also section E 3.1. Soil Pests - Detection and Control.

| Apply on | Apply one of the following formulations: |                    |                      |     |              |     |  |  |
|----------|--|--------------------|----------------------|-----|--------------|-----|--|--|
| Group    | Product Name                             | Product Rate       | Active Ingredient(s) | PHI | REI          | Bee |  |  |
| _        | (*=Restricted Use)                       |                    | _                    | (d) | ( <b>h</b> ) | TR  |  |  |
| 1A       | Lannate LV*                              | 1.5 pt/A           | methomyl             | 7   | 48           | Н   |  |  |
| 3A       | Baythroid XL*                            | 0.8 to 1.6 fl oz/A | beta-cyfluthrin      | 0   | 12           | Н   |  |  |
| 3A       | Permethrin 3.2EC*, others                | 4.0 to 8.0 fl oz/A | permethrin           | 1   | 12           | Н   |  |  |
| 3A       | Tombstone*, others                       | 0.8 to 1.6 fl oz/A | cyfluthrin           | 0   | 12           | Н   |  |  |

#### Leafhoppers

Leafhoppers feed by sucking sap from leaf material, which causes a stippling mark on the leaf. If there is very heavy feeding this can cause leaves to turn brown and wither at the edges. Aster leafhoppers can vector Aster Yellows a phytoplasmid disease that causes a general yellowing and stunting but seldom occurs in Mid-Atlantic celery crops.

| Apply one | Apply one of the following formulations: |                 |                      |            |            |     |  |
|-----------|--|-----------------|----------------------|------------|------------|-----|--|
| Group     | Product Name                             | Product Rate    | Active Ingredient(s) | PHI        | REI        | Bee |  |
| _         | (*=Restricted Use)                       |                 |                      | <b>(d)</b> | <b>(h)</b> | TR  |  |
| 1A        | Lannate LV*                              | 1.5 to 3.0 pt/A | methomyl             | 7          | 48         | Н   |  |

Leafhoppers - continued next page

Leafhoppers - continued

| Bedjitopp | it is communica        |                     |                          |    |    |   |
|-----------|------------------------|---------------------|--------------------------|----|----|---|
| 1A        | Sevin XLR Plus         | 0.5 to 1 qt/A       | carbaryl                 | 14 | 12 | Н |
| 3A        | Baythroid XL*          | 2.4 to 3.2 fl oz/A  | beta-cyfluthrin          | 0  | 12 | Н |
| 3A        | Tombstone*, others     | 2.4 to 3.2 fl oz/A  | cyfluthrin               | 0  | 12 | Н |
| 4A        | Actara 25WDG           | 1.5 to 3.0 oz/A     | thiamethoxam             | 7  | 12 | Н |
| 4A        | Admire Pro             | 4.4 to 10.5 fl oz/A | imidacloprid - soil      | 45 | 12 | Н |
| 4A        | Belay 2.13SC           | 9.0 to 12.0 fl oz/A | clothianidin - soil      | 21 | 12 | Н |
| 4A        | Belay 2.13SC           | 3.0 to 4.0 fl oz/A  | clothianidin - foliar    | 7  | 12 | Н |
| 4A        | Scorpion 35 SL         | 9 to 10.5 fl oz/A   | dinetofuran - soil       | 21 | 12 | Н |
| 4A        | Scorpion 35 SL         | 2 to 5.25 fl oz/A   | dinotefuran - foliar     | 7  | 12 | Н |
| 4A        | Venom 70SG             | 5 to 7.5 oz/A       | dinotefuran - soil       | 21 | 12 | Н |
| 4A        | Venom 70SG             | 1.0 to 3.0 oz/A     | dinotefuran - foliar     | 7  | 12 | Н |
| 4D        | Sivanto Prime or 200SL | 21 to 28 fl oz/A    | flupyradifurone - soil   | 21 | 4  | M |
| 4D        | Sivanto Prime or 200SL | 7 to 14 fl oz/A     | flupyradifurone - foliar | 1  | 4  | M |
| 16        | Courier SC             | 9.0 to 13.6 fl oz/A | buprofezin               | 7  | 12 | L |

#### Leafminers

Adults are small black/gray flies with yellow markings. Females puncture leaves with their ovipositor and feed on plant sap and lay eggs within the leaf tissues. When eggs hatch larvae begin feeding between the upper and lower surface of the leaves, making meandering mines. These pests usually only cause minor damage in our area as long as broad-spectrum insecticides are not commonly used.

| Apply or | Apply one of the following formulations: |                      |                              |         |            |           |  |  |  |
|----------|--|----------------------|------------------------------|---------|------------|-----------|--|--|--|
| Group    | Product Name<br>(*=Restricted Use)       | Product Rate         | Active Ingredient(s)         | PHI (d) | REI<br>(h) | Bee<br>TR |  |  |  |
| 4A       | Scorpion 35 SL                           | 9 to 10.5 fl oz/A    | dinotefuran - soil           | 21      | 12         | Н         |  |  |  |
| 4A       | Scorpion 35 SL                           | 2 to 5.25 fl oz/A    | dinotefuran - foliar         | 7       | 12         | Н         |  |  |  |
| 4A       | Venom 70SG                               | 5 to 7.5 oz/A        | dinotefuran - soil           | 21      | 12         | Н         |  |  |  |
| 4A       | Venom 70SG                               | 1.0 to 3.0 oz/A      | dinotefuran - foliar         | 7       | 12         | Н         |  |  |  |
| 5        | Entrust SC (OMRI)                        | 6.0 to 10.0 fl oz/A  | spinosad                     | 1       | 4          | M         |  |  |  |
| 5        | Radiant SC                               | 6.0 to 10.0 fl oz/A  | spinetoram                   | 1       | 4          | M         |  |  |  |
| 6        | Agri-Mek SC*                             | 1.75 to 3.5 fl oz/A  | abamectin                    | 7       | 12         | Н         |  |  |  |
| 17       | Trigard 75WSP                            | 2.66 oz/A            | cyromazine                   | 7       | 12         | Н         |  |  |  |
| 28       | Coragen 1.67SC                           | 5.0 to 7.5 fl oz/A   | chlorantraniliprole - foliar | 1       | 4          | L         |  |  |  |
| 28       | Exirel                                   | 13.5 to 20.5 fl oz/A | cyantraniliprole             | 1       | 12         | Н         |  |  |  |
| 28       | Verimark                                 | 6.75 to 13.5 fl oz/A | cyantraniliprole             | n/a     | 4          | Н         |  |  |  |
| 28       | Harvanta 50SL                            | 10.9 to 16.4 fl oz/A | cyclaniliprole               | 1       | 4          | Н         |  |  |  |
| 28 + 6   | Minecto Pro*                             | 5.5 to 10 fl oz/A    | cyantraniliprole + abamectin | 7       | 12         | Н         |  |  |  |

#### **Mites**

Feeding damage is recognized by stippling (small scratches) marks on the foliage. Watch for mite activity in midlate summer during hot dry periods.

| Apply one | Apply one of the following formulations: |                     |                              |     |     |    |  |  |
|-----------|--|---------------------|------------------------------|-----|-----|----|--|--|
| Group     | Product Name                             |                     |                              |     |     |    |  |  |
|           | (*=Restricted Use)                       |                     |                              | (d) | (h) | TR |  |  |
| 6         | Agri-Mek SC*                             | 1.75 to 3.5 fl oz/A | abamectin                    | 7   | 12  | Н  |  |  |
| 28 + 6    | Minecto Pro*                             | 5.5 to 10 fl oz/A   | cyantraniliprole + abamectin | 7   | 12  | Н  |  |  |

# **Tarnished Plant Bugs**

This pest feeds using its needle-like mouth parts to suck fluids from the plant. Early season feeding can cause heart injury, while late-season feeding can produce large dark spots at the celery joint, resulting in 'black joint'. Look for bugs on leaves shortly after transplanting and when nearby alfalfa or grain is cut.

| Apply on | Apply one of the following formulations: |                    |                      |              |              |     |  |  |  |
|----------|--|--------------------|----------------------|--------------|--------------|-----|--|--|--|
| Group    | Product Name                             | Product Rate       | Active Ingredient(s) | PHI          | REI          | Bee |  |  |  |
|          | (*=Restricted Use)                       |                    |                      | ( <b>d</b> ) | ( <b>h</b> ) | TR  |  |  |  |
| 1A       | Sevin XLR Plus                           | 1 to 2 qt/A        | carbaryl             | 14           | 12           | Н   |  |  |  |
| 3A       | Baythroid XL*                            | 2.4 to 3.2 fl oz/A | beta-cyfluthrin      | 0            | 12           | Н   |  |  |  |
| 3A       | Tombstone*, others                       | 2.4 to 3.2 fl oz/A | cyfluthrin           | 0            | 12           | Н   |  |  |  |
| 29       | Beleaf 50SG                              | 2.0 to 2.8 fl oz/A | flonicamid           | 0            | 12           | L   |  |  |  |

# **Disease Control**

# THE LABEL IS THE LAW-see the Pesticide Use Disclaimer on the first page of chapter F. Recommended Fungicides

#### **Seed Treatment**

Use seed that is at least 2 years old. Soak new seed in hot water at 118°F (48°C) for 30 minutes. Use seed treated with Maxim 4F (0.08 to 0.16 fl oz/100 lb) for *Rhizoctonia* and *Fusarium* management and Apron XL (0.085 to 0.64 fl oz/100 lb seed) for *Pythium* damping-off protection.

# Damping-off caused by *Phytophthora*, *Pythium* and *Rhizoctonia*

Damping-off is favored by excessive soil moisture. Avoid over-saturation of seedbeds and do not transplant unhealthy plants in the field.

| Code       | Product Name                     | Product Rate                                | Active Ingredient(s)     | PHI          | REI          | Bee |  |
|------------|----------------------------------|---|--------------------------|--------------|--------------|-----|--|
|            | (*=Restricted Use)               |   |                          | ( <b>d</b> ) | ( <b>h</b> ) | TR  |  |
| Apply one  | of the following in a 7          | 7-inch band:                                |                          |              |              |     |  |
| Phytophtho | ra and Pythium root ro           | t   |                          |              |              |     |  |
| 4          | Ridomil Gold 4SL                 | 1.0 to 2.0 pt/A                             | mefenoxam                | 0            | 48           | N   |  |
| 4          | Ultra Flourish 2E                | 2.0 to 4.0 pt/A                             | mefenoxam                | 7            | 48           | N   |  |
| Pythium an | Pythium and Rhizoctonia root rot |   |                          |              |              |     |  |
| 4 + 11     | Uniform 3.66SE                   | 0.34 fl oz/1000 ft row in-furrow, see label | mefenoxam + azoxystrobin | AP           | 0            | N   |  |

# **Bacterial and Fungal Diseases**

# Celery Leaf Curl/Anthracnose (*Colletotrichum* spp.)

This relatively new disease is characterized by curled, cupped, and twisted leaves, and dark, brownish necrotic lesions near the base of the petioles. It is suspected to be seedborne; planting high quality seed is recommended. Consider hot water seed treatment.

| Code       | Product Name               | Product Rate               | act Rate Active Ingredient(s)          |              | REI          | Bee |
|------------|----------------------------|----------------------------|--|--------------|--------------|-----|
|            | (*=Restricted Use)         |                            |  | ( <b>d</b> ) | ( <b>h</b> ) | TR  |
| For resist | ance management, alternate | one of the following pro   | tectant fungicides:                    |              |              |     |
| M01        | copper (OMRI) <sup>1</sup> | at labeled rates           | copper                                 | 0            | see label    | N   |
| M05        | chlorothalonil 6F          | 2.0 pt/A                   | chlorothalonil                         | 7            | 12           | N   |
| With one   | of the following FRAC code | 3 or 11 fungicides also ta | ank mixed with a protectant fungicide: |              |              |     |
| 3          | Rhyme 2.08SC               | 5.0 to 7.0 fl oz/A         | flutriafol                             | 7            | 12           |     |
| 7 + 11     | Pristine 38WG              | 10.0 to 15.0 oz/A          | boscalid + pyraclostrobin              | 0            | 12           |     |
| 11         | azoxystrobin 2.08F         | 9.0 to 15.5 fl oz/A        | azoxystrobin                           | 0            | 4            | N   |
| 11         | Cabrio 20EG                | 12.0 to 16.0 oz/A          | pyraclostrobin                         | 0            | 12           | N   |

<sup>&</sup>lt;sup>1</sup>There are several OMRI listed copper-based products; see labels for specifics. Copper applications may help suppress some fungal pathogens in organic production systems.

#### Crater and Petiole Rot or Basal Stalk Rot (*Rhizoctonia*)

Rotate out of celery for at least 3 years to ensure crop residue is thoroughly decomposed. Avoid planting transplants too deep and in poorly drained soils. In soils where problems occur, apply fungicides regularly.

| Code       | Product Name  | Product Rate                   | Active Ingredient(s)          | PHI | REI | Bee |  |  |
|------------|---|--------------------------------|-------------------------------|-----|-----|-----|--|--|
|            | (*=Restricted Use)  |                                |                               | (d) | (h) | TR  |  |  |
| Apply in a | Apply in a 7-in band in-furrow or shortly after emergence directed at the stem: |                                |                               |     |     |     |  |  |
| 11         | azoxystrobin 2.08F  | 0.40 to 0.80 fl oz/1000 ft row | azoxystrobin                  | 0   | 4   | N   |  |  |
| 11+M05     | Quadris Opti 5.5SC  | 2.4 to 3.7 pt/A                | azoxystrobin + chlorothalonil | 7   | 12  | N   |  |  |
| M05        | chlorothalonil 6F   | 2.0 pt/A                       | chlorothalonil                | 7   | 12  | N   |  |  |

## **Fusarium Yellows**

Do not obtain plants from areas of known infestation. There are no means of chemical management. Avoid seeding or transplanting into infested soil or use resistant cultivars.

# Leaf Blights (Cercospora and Septoria)

Use certified, pathogen-free seed or hot water treated seed or fungicide seed treatments. Practice careful sanitation in transplant production. Use 3 or 4-year crop rotation.

| Code      | Product Name                 | Product Rate         | Active Ingredient(s)          | PHI | REI          | Bee |
|-----------|------------------------------|----------------------|-------------------------------|-----|--------------|-----|
|           | (*=Restricted Use)           |                      |                               | (d) | ( <b>h</b> ) | TR  |
| Alternate | one of the following FRAC    | code 11 fungicides:  |                               |     |              |     |
| 7 + 11    | Merivon 2.09SC               | 4.0 to 11.0 fl oz/A  | fluxapyroxad + pyraclostrobin | 1   | 12           | N   |
| 11+M05    | Quadris Opti 5.5SC           | 2.4 to 3.7 pt/A      | azoxystrobin + chlorothalonil | 7   | 12           | N   |
| 11        | azoxystrobin 2.08F           | 9.0 to 15.5 fl oz/A  | azoxystrobin                  | 0   | 4            | N   |
| 11        | Cabrio 20EG                  | 12.0 to 16.0 oz/A    | pyraclostrobin                | 0   | 12           | N   |
| With one  | of the following fungicides: |                      |                               |     |              |     |
| M01       | copper (OMRI) <sup>1</sup>   | at labeled rates     | copper                        | 0   | see label    | N   |
| M05       | chlorothalonil 6F            | 2.0 pt/A             | chlorothalonil                | 7   | 12           | N   |
| 3         | Tilt 3.6EC                   | 4.0 fl oz/A          | propiconazole                 | 14  | 12           | N   |
| 3         | Rhyme 2.08SC                 | 5.0 to 7.0 fl oz/A   | flutriafol                    | 7   | 12           |     |
| 7         | Fontelis 1.67SC              | 14.0 to 24.0 fl oz/A | penthiopyrad                  | 3   | 12           | L   |
| 7 + 12    | Miravis Prime                | 9.2 to 13.4 fl oz/A  | pydiflumetofen + fludioxonil  | 0   | 12           |     |

<sup>&</sup>lt;sup>1</sup>There are several OMRI listed copper-based products; see labels for specifics. Copper applications may help suppress some fungal pathogens in organic production systems.

# Pink Rot (Sclerotinia sclerotiorum)

Under moist conditions, white to pinkish cottony growth develops on the petioles and around the base of the plant. This is followed by a pink, watery, soft rot that causes a rapid collapse and death of the plant. Few products are available for managing Pink Rot. Avoid planting in shaded or poorly drained areas and areas with a history of Pink Rot. Rotate fields for at least 2 or 3 years. Maximize air movement through the plant canopy.

Apply Contans 3 to 4 months prior to the onset of disease to allow the mycoparasite to reduce soil inoculum (sclerotia) levels. Following application, incorporate 1-2 inches deep; however, to avoid the chance of infesting the upper soil layer with untreated sclerotia from the lower soil layer, **do not plow** between treatment and planting.

| Code       | Product Name   | Product Rate              | Product Rate Active Ingredient(s)            |     | REI | Bee |  |  |  |  |
|------------|--|---------------------------|--|-----|-----|-----|--|--|--|--|
|            | (*=Restricted Use)   |                           |  | (d) | (h) | TR  |  |  |  |  |
| Apply 3 to | Apply 3 to 4 months prior to the onset of disease (see instructions above and on the label): |                           |  |     |     |     |  |  |  |  |
| 44         | Contans 5.3WG (OMRI)   | 1.0 to 4.0 lb/A           | Coniothyrium minitans                        | 0   | 4   | N   |  |  |  |  |
| Rotate be  | tween the following fungicid   | es as long as weather con | ditions are favorable for disease developmen | t:  |     |     |  |  |  |  |
| M05        | chlorothalonil 6F <sup>1</sup>   | 3.0 pt/A <sup>1</sup>     | chlorothalonil                               | 7   | 12  | N   |  |  |  |  |
| 9 + 12     | Switch 62.5WG  | 11.0 to 14.0 oz/A         | cyprodinil + fludioxonil                     | 0   | 12  | L   |  |  |  |  |
| 12         | Cannonball 50WP  | 7.0 oz/A                  | fludioxonil                                  | 0   | 12  | L   |  |  |  |  |

<sup>&</sup>lt;sup>1</sup>Shortly after plants emerge and repeat on a 7-day schedule (suppression only).

# Cole Crops: Broccoli, Brussels Sprouts, Cabbage, Cauliflower, Collards, Kale and Kohlrabi

# Recommended Varieties For all Cole Crops, varieties are listed alphabetically.

| Crop     | Variety                             | F1 <sup>1</sup> | Maturity <sup>2</sup> | BR <sup>3</sup> | $DM^3$ | $HS^3$ | Cold <sup>3</sup> | Heat <sup>3</sup> | S/F <sup>4</sup> |
|----------|-------------------------------------|-----------------|-----------------------|-----------------|--------|--------|-------------------|-------------------|------------------|
| Broccoli | Abrams                              | Yes             | Mid                   |                 |        |        |                   | X                 | S,F              |
|          | Appolo (Sprouting) <sup>5</sup>     | Yes             | Mid                   |                 |        |        |                   |                   | S,F              |
|          | Atlantis (Sprouting) 5              | Yes             | Mid                   |                 |        |        |                   |                   | S,F              |
|          | Bay Meadows                         | Yes             | Mid                   |                 |        |        |                   | X                 | S,F              |
|          | BC1611 (Sprouting) <sup>5</sup>     | Yes             | Early                 |                 |        |        |                   |                   | S,F              |
|          | BC1691                              | Yes             | Late                  |                 |        |        |                   | X                 | S,F              |
|          | BC1764                              | Yes             | Early                 |                 |        |        |                   |                   | F                |
|          | Burney                              | Yes             | Mid                   |                 |        |        |                   | X                 | S,F              |
|          | DeCicco (Sprouting) <sup>5</sup>    | No              | Mid                   |                 |        |        | X                 |                   | F                |
|          | Diamante                            | Yes             | Late                  |                 |        |        |                   |                   | F                |
|          | Diplomat                            | Yes             | Early                 |                 | X      | X      | X                 | X                 | S,F              |
|          | Durapak 16                          | Yes             | Mid                   |                 |        |        |                   | X                 | S,F              |
|          | Eastern Crown                       | Yes             | Early-Mid             |                 |        |        |                   | X                 | S,F              |
|          | Emerald Crown                       | Yes             | Early-Mid             |                 |        |        | X                 |                   | F                |
|          | Emerald Jewel                       | Yes             | Late                  |                 |        |        |                   |                   | F                |
|          | Emerald Pride                       | Yes             | Mid                   |                 | X      |        |                   |                   | F                |
|          | Everest                             | Yes             | Mid                   |                 | X      |        | X                 |                   | F                |
|          | Fiesta                              | Yes             | Early                 |                 |        |        | X                 |                   | F                |
|          | Green Gold                          | Yes             | Mid                   |                 |        |        |                   | X                 | S,F              |
|          | Green Magic                         | Yes             | Early                 |                 |        |        |                   | X                 | S,F              |
|          | Gypsy                               | Yes             | Mid                   |                 | X      |        | X                 |                   | F                |
|          | Imperial                            | Yes             | Mid-Late              |                 |        |        |                   | X                 | S,F              |
|          | Ironman                             | Yes             | Late                  |                 |        | X      |                   |                   | F                |
|          | Lieutenant                          | Yes             | Mid                   |                 |        | X      |                   | X                 | S,F              |
|          | Luna                                | Yes             | Mid                   |                 |        |        |                   | X                 | S,F              |
|          | Marathon                            | Yes             | Mid                   |                 |        |        | X                 |                   | F                |
|          | Millennium                          | Yes             | Mid                   |                 |        |        |                   | X                 | S,F              |
|          | Montebello (Sprouting) <sup>5</sup> | Yes             | Mid                   |                 |        |        |                   |                   | S,               |
|          | Patron                              | Yes             | Early                 |                 | X      |        |                   |                   | F                |
|          | Virgo                               | Yes             | Mid                   |                 |        |        |                   |                   | F                |

<sup>&</sup>lt;sup>1</sup>F1=Hybrid. <sup>2</sup>Early, Midseason (Mid), or Late. <sup>3</sup>X denotes some degree of resistance or tolerance to disease or environmental condition. BR=Black Rot, DM=Downy Mildew, HS=Hollow Stem. <sup>4</sup>Recommended for Spring (S) or Fall (F) production. <sup>5</sup>Sprouting types produce a loose head for spear production.

| Crop     | Variety | Hybrid | Maturity  |
|----------|---------|--------|-----------|
| Brussels | Dagan   | Yes    | Midseason |
| Sprouts  | Dimitri | Yes    | Midseason |
| - F      | Gustus  | Yes    | Midseason |
|          | Hestia  | Yes    | Early     |

| Crop    | Variety      | F1 <sup>1</sup> | Maturity <sup>2</sup> | Lbs  | Shape | Use <sup>3</sup> | $\mathbf{Y}^4$ | BR <sup>4</sup> | $TB^4$ | Thr <sup>4</sup> | $\mathbf{SH}^4$ |
|---------|--------------|-----------------|-----------------------|------|-------|------------------|----------------|-----------------|--------|------------------|-----------------|
| Green   | Bajonet      | Yes             | Midseason             | 3-5  | Round | F                | Н              |                 |        |                  |                 |
| Cabbage | Blue Dynasty | Yes             | Midseason             | 4    | Round | F                | Н              | Н               |        |                  | Н               |
| Cubbuge | Blue Lagoon  | Yes             | Early                 | 3-5  | Round | F                | Н              | M               |        |                  |                 |
|         | Blue Vantage | Yes             | Midseason             | 4    | Round | F                | Н              | L               | Н      | Н                |                 |
|         | Bobcat       | Yes             | Midseason             | 4-6  | Round | F                | Н              |                 | Н      | Н                | Н               |
|         | Bravo        | Yes             | Late                  | 4-10 | Round | F, P             | Н              | Н               |        |                  |                 |
|         | Bronco       | Yes             | Midseason             | 3-5  | Round | F                | Н              |                 | M      | M                |                 |
|         | Bruno        | Yes             | Late                  | 4    | Round | F                | Н              | Н               |        |                  |                 |

Cabbage - continued next page

Cabbage - continued

| Crop       | Variety          | F1 <sup>1</sup> | Maturity <sup>2</sup> | Lbs   | Shape   | Use <sup>3</sup> | $\mathbf{Y}^4$ | $\mathbf{BR}^4$ | $TB^4$   | Thr <sup>4</sup> | SH <sup>4</sup> |
|------------|------------------|-----------------|-----------------------|-------|---------|------------------|----------------|-----------------|----------|------------------|-----------------|
| Green      | Caraflex         | Yes             | Early                 | 2-3   | Pointed | F                | Н              |                 |          | Н                |                 |
| Cabbage    | Charmant         | Yes             | Early                 | 3     | Round   | F                | Н              | Н               |          | L                | Н               |
| Cabbage    | Cheers           | Yes             | Midseason             | 5     | Round   | F                | Н              | Н               |          | Н                |                 |
|            | Early Thunder    | Yes             | Midseason             | 3-4   | Round   | F                | Н              | M               | M        | Н                |                 |
|            | Emblem           | Yes             | Late                  | 3-5   | Round   | F                | Н              | Н               | Н        |                  | Н               |
|            | Grand Vantage    | Yes             | Midseason             | 5-6   | Round   | F                | Н              |                 |          |                  |                 |
|            | Megaton          | Yes             | Late                  | 10-20 | Round   | P                | Н              |                 | Н        |                  |                 |
|            | Padoc            | Yes             | Midseason             | 5-8   | Round   | P                | Н              |                 | Н        |                  |                 |
|            | Platinum Dynasty | Yes             | Midseason             | 4-10  | Round   | F, P             | Н              | Н               | Н        |                  | Н               |
|            | Primo Vantage    | Yes             | Midseason             | 4-5   | Round   | F                | Н              |                 |          |                  |                 |
|            | Quick Start      | Yes             | Early                 | 3-4   | Round   | F                | Н              |                 | Н        | M                |                 |
|            | Ramada           | Yes             | Late                  | 3-6   | Round   | F                | Н              | Н               |          |                  |                 |
|            | Royal Vantage    | Yes             | Midseason             | 3-5   | Round   | F                | Н              | Н               | Н        | Н                |                 |
|            | Superstar        | Yes             | Late                  | 3-4   | Round   | F                | Н              | Н               | Н        | M                |                 |
|            | Supreme Vantage  | Yes             | Early                 | 4-5   | Round   | F, P             | Н              |                 |          |                  |                 |
|            | Thunderhead      | Yes             | Midseason             | 3-5   | Round   | F                | Н              | Н               | Н        | Н                |                 |
|            | Vantage Point    | Yes             | Late                  | 5-6   | Round   | F                | Н              | Н               | Н        | Н                |                 |
|            | Viceroy          | Yes             | Late                  | 4-8   | Round   | F, P             | Н              | I               | Н        | Н                |                 |
| Green      | Alcosa           | Yes             | Early                 | 2-4   | Round   | F                | Н              |                 | Н        |                  |                 |
| Savoy      | Clarissa         | Yes             | Midseason             | 2-3   | Round   | F                | Н              |                 | Н        |                  |                 |
| Cabbage    | Melissa          | Yes             | Midseason             | 2-4   | Round   | F                | Н              |                 | Н        |                  |                 |
| Cabbage    | Miletta          | Yes             | Late                  | 3-4   | Round   | F                |                |                 | Н        |                  |                 |
|            | Savoy Ace        | Yes             | Midseason             | 3-4   | Round   | F                | M              |                 |          |                  |                 |
|            | Savoy Blue       | Yes             | Late                  | 3-5   | Round   | F                |                |                 |          |                  |                 |
|            | Savoy King       | Yes             | Midseason             | 4     | Round   | F                |                |                 | Н        |                  |                 |
| Red        | Azurro           | Yes             | Midseason             | 3-4   | Round   | F                |                |                 | Н        | Н                |                 |
| Cabbage    | Cairo            | Yes             | Late                  | 3-6   | Round   | F                | M              |                 | Н        | Н                | Н               |
| Cabbage    | Red Dynasty      | Yes             | Midseason             | 5-12  | Round   | F, P             |                |                 | Н        |                  | Н               |
|            | Red Jewel        | Yes             | Midseason             | 3-5   | Round   | F                |                |                 | Н        |                  |                 |
|            | Ruby Perfection  | Yes             | Late                  | 3-4   | Round   | F                | M              | M               | M        | Н                |                 |
| Red Savoy  | Deadon           | Yes             | Late                  | 3-5   | Round   | F                |                |                 |          |                  |                 |
| Cabbage 22 |                  |                 |                       |       |         |                  |                |                 | A 1 · .· |                  |                 |

<sup>1</sup>F1=Hybrid. <sup>2</sup>Early, Midseason (Mid), or Late. <sup>3</sup>F=Fresh market, P=Processing (slaw, kraut). <sup>4</sup>Pest or Abiotic Stress Reaction: Y=Yellows, BR=Black rot, TB=Tip Burn, Thr=Thrips, SH=Split Head; M=Moderate or intermediate and H=high level of resistance or tolerance.

| Crop     | Variety        | Shape/Color   | Hybrid | Days to maturity |
|----------|----------------|---------------|--------|------------------|
| Chinese  | Blues          | Napa (barrel) | Yes    | 57               |
| Cabbage  | China Express  | Napa (barrel) | Yes    | 62               |
| Cubbuge  | China Gold     | Napa (barrel) | Yes    | 65               |
|          | Emiko          | Napa (barrel) | Yes    | 55               |
|          | Green Rocket   | Narrow        | Yes    | 70               |
|          | Optiko         | Napa (barrel) | Yes    | 60               |
|          | Rubicon        | Napa (barrel) | Yes    | 52               |
|          | Spring Crisp   | Napa (barrel) | Yes    | 75               |
|          | Yuki           | Napa (barrel) | Yes    | 67               |
| Pak Choi | Black Summer   | Green petiole | Yes    | 45               |
|          | Bopak          | White petiole | Yes    | 45               |
|          | Joi Choi       | White petiole | Yes    | 50               |
|          | Mei Quing Choi | Green petiole | Yes    | 40               |

| Crop        | Variety  | Hybrid | Color | Maturity  | Season      | Self-Wrapping |
|-------------|----------|--------|-------|-----------|-------------|---------------|
| Cauliflower | Absolute | Yes    | White | Midseason | Fall        | Yes           |
|             | Alcala   | Yes    | White | Mid-Late  | Fall        | Yes           |
|             | Amazing  | No     | White | Midseason | Fall        | Yes           |
|             | Apex     | Yes    | White | Midseason | Fall        | Yes           |
|             | Aquarius | Yes    | White | Midseason | Fall        | Yes           |
|             | Bermeo   | Yes    | White | Early-Mid | Spring-Fall | Yes           |

Cauliflower - continued next page

# F. Cole Crops

Cauliflower - continued

| Cauliflower | Bishop       | Yes | White  | Early     | Spring-Fall | Partial |
|-------------|--------------|-----|--------|-----------|-------------|---------|
|             | Candid Charm | Yes | White  | Midseason | Fall        | Partial |
|             | Casper       | Yes | White  | Early     | Fall        | Yes     |
|             | Cheddar      | Yes | Orange | Late      | Fall        | No      |
|             | Denali       | Yes | White  | Early     | Spring-Fall | Yes     |
|             | Flamenco     | Yes | White  | Midseason | Fall        | Yes     |
|             | Flame Star   | Yes | Yellow | Early     | Fall        | No      |
|             | Freedom      | Yes | White  | Early     | Fall        | Yes     |
|             | Fujiyama     | Yes | White  | Early     | Summer-Fall | Partial |
|             | Graffiti     | Yes | Purple | Late      | Fall        | No      |
|             | Minuteman    | Yes | White  | Early     | Spring-Fall | No      |
|             | Snow Crown   | Yes | White  | Early     | Spring-Fall | No      |
|             | Steady       | Yes | White  | Early     | Fall        | Partial |
|             | Synergy      | Yes | White  | Midseason | Fall        | Yes     |
|             | Vitaverde    | Yes | Green  | Midseason | Fall        | No      |
|             | 26-701 RZ    | Yes | Green  | Midseason | Fall        | No      |

| Crop     | Variety                   | Hybrid | Color            | Comments                                |
|----------|---------------------------|--------|------------------|---|
| Collards | Champion                  | No     | Deep Green       | Flat to lightly waved leaves            |
|          | Flash                     | Yes    | Deep Green       | Flat to lightly waved leaves            |
|          | Hi-Crop                   | Yes    | Deep Green       | Semi-savoyed leaves                     |
|          | Tiger                     | Yes    | Deep Blue Green  | Flat to lightly waved leaves            |
|          | Top Bunch                 | Yes    | Blue Green       | Lightly savoyed leaves                  |
|          | Vates                     | No     | Deep Green       | Flat to lightly waved leaves            |
| Kale     | Black Magic               | No     | Dark Blue Green  | Broader leaved lance leaf type          |
|          | Blue Armor                | Yes    | Blue Green       | Very curled leaf                        |
|          | Blue Knight               | Yes    | Blue Green       | Curled leaf                             |
|          | Blue Ridge                | Yes    | Blue Green       | Very curled leaf                        |
|          | Dwarf Blue Curled (Vates) | No     | Blue Green       | Curled leaf                             |
|          | Dwarf Siberian            | No     | Green            | Light to medium curl, overwinters       |
|          | Lacinato                  | No     | Blue Green       | Puckered strap-like lance leaf          |
|          | Redbor                    | Yes    | Deep Red         | Curled leaf                             |
|          | Red Russian               | No     | Blue Green-Red   | Flat toothed leaf green with red midrib |
|          | Starbor                   | Yes    | Blue Green       | Curled leaf                             |
|          | Winterbor                 | Yes    | Dark Green       | Curled leaf                             |
| Kohlrabi | Azure Star                | Yes    | Deep Blue-Purple |   |
|          | Grand Duke                | Yes    | Light Green      |   |
|          | Kolibri                   | Yes    | Deep Purple      |   |
|          | Konan                     | Yes    | Light Green      |   |
|          | Quickstar                 | Yes    | Light Green      |   |
|          | Winner                    | Yes    | Light Green      |   |

# **Recommended Nutrients Based on Soil Tests**

In addition to using the table below, check the suggestions on rate, timing, and placement of nutrients in your soil test report and chapter B Soil and Nutrient Management. Your state's soil test report recommendations and/or your farm's nutrient management plan supersede recommendations found below.

| Tarin S nume         | in manage |                                      | l Phospi |               |             |                         |     | sium Le       |             |                                    |
|----------------------|-----------|--------------------------------------|----------|---------------|-------------|-------------------------|-----|---------------|-------------|------------------------------------|
| Cole                 |           | Low                                  | Med      | High<br>(Opt) | Very<br>Hig | Low                     | Med | High<br>(Opt) | Very<br>Hig |                                    |
| Crops <sup>1,2</sup> |           |                                      |          |               | h           |                         |     |               | h           |                                    |
|                      | N (lb/A)  | P <sub>2</sub> O <sub>5</sub> (lb/A) |          |               |             | K <sub>2</sub> O (lb/A) |     |               |             | Nutrient Timing and Method         |
|                      | 150-200   | 200                                  | 100      | 50            | $0^{3}$     | 200                     | 100 | 50            | $0^{3}$     | Total nutrient recommended         |
| Broccoli             | 50-100    | 200                                  | 100      | 50            | $0^{3}$     | 200                     | 100 | 50            | $0^{3}$     | Broadcast and disk-in              |
| Broccon              | 50        | 0                                    | 0        | 0             | 0           | 0                       | 0   | 0             | 0           | Sidedress 2-3 weeks after planting |
|                      | 50        | 0                                    | 0        | 0             | 0           | 0                       | 0   | 0             | 0           | Sidedress 4-6 weeks after planting |
| Brussels             | 100-150   | 200                                  | 100      | 50            | $0^{3}$     | 200                     | 100 | 50            | $0^{3}$     | Total nutrient recommended         |
| Sprouts,             | 50-75     | 200                                  | 100      | 50            | $0^{3}$     | 200                     | 100 | 50            | $0^{3}$     | Broadcast and disk-in              |
| Cabbage,             | 25-50     | 0                                    | 0        | 0             | 0           | 0                       | 0   | 0             | 0           | Sidedress 2-3 weeks after planting |
| Cauliflower          |           |                                      |          |               |             |                         |     |               |             | ·                                  |

Recommended Nutrients Based on Soil Tests - continued next page

Recommended Nutrients Based on Soil Tests - continued

|                              |   | Soi | l Phospl | norus Le      | evel                    | So  | il Potass | ium Le         | vel                        |   |
|------------------------------|---|-----|----------|---------------|-------------------------|-----|-----------|----------------|----------------------------|---|
| Cole<br>Crops <sup>1,2</sup> |   | Low | Med      | High<br>(Opt) | Very<br>Hig             | Low | Med       | High<br>(Opt)  | Very<br>Hig                |   |
| Crops <sup>1,2</sup>         |   |     |          | (0)           | h                       |     |           | ( <b>OP</b> 1) | h                          |   |
|                              | N (lb/A) P <sub>2</sub> O <sub>5</sub> (lb/A) |     |          |               | K <sub>2</sub> O (lb/A) |     |           |                | Nutrient Timing and Method |   |
| Kale,                        | 100-200                                       | 200 | 100      | 50            | $0^{3}$                 | 200 | 100       | 50             | $0^{3}$                    | Total nutrient recommended                |
| Collards                     | 50-100  | 200 | 100      | 50            | $0^{3}$                 | 200 | 100       | 50             | $0^{3}$                    | Broadcast and disk-in                     |
| Collarus                     | 25-50   | 0   | 0        | 0             | 0                       | 0   | 0         | 0              | 0                          | Sidedress after each cutting or stripping |
| Kohlrabi                     | 25-50   | 0   | 0        | 0             | 0                       | 0   | 0         | 0              | 0                          | Total nutrient recommended                |
| Kollirabi                    | 25-50   | 0   | 0        | 0             | 0                       | 0   | 0         | 0              | 0                          | Sidedress if needed according to weather  |

<sup>&</sup>lt;sup>1</sup>For broccoli, apply 1.5-3 lb/A of boron (B). For Brussels sprouts, cabbage and cauliflower, apply 1.5-3 lb/A of B and 0.2 lb molybdenum (Mo) applied as 0.5 lb/A sodium molybdate with broadcast fertilizer; see also Table B-7. in chapter B Soil and Nutrient Management. <sup>2</sup>Include 25-40 lb/A of sulfur (S) in the fertilizer program for cole crops.

# **Plant Tissue Testing**

Plant tissue testing can be a valuable tool to assess crop nutrient status during the growing season to aid with inseason fertility programs or to evaluate potential deficiencies or toxicities. Critical cabbage tissue test values for most recently matured leaves 8 weeks after transplanting: N 3-6%, P 0.3-0.6 %, K 2.0-4.0 %, Ca 1.5-2.0%, Mg 0.25-0.6% and S 0.3%. For additional nutrients, other cole crops and other growth stages consult with a tissue testing laboratory or this web link at the University of Florida: <a href="https://edis.ifas.ufl.edu/publication/ep081">https://edis.ifas.ufl.edu/publication/ep081</a>.

#### **Seed Treatment**

Check with your seed company if seed is hot water-treated for Black Rot; see also Disease Control below.

# **Planting and Spacing**

All cole crops may be direct seeded or transplanted.

#### **Direct Seeding**

Precision seeders are recommended. Sow 15-20 days before the normal transplant date for the same maturity date.

#### **Transplant Production and Handling for All Cole Crops**

Sow in 72-128 cell plug trays or in transplant production beds at 10 seeds/ft of row in rows 12-18 inches apart. Early transplant production will require heated greenhouse facilities or frames. Transplants for summer plantings may be produced in field beds. Transplants are ready in 4-6 weeks. Bare root transplants should be planted soon after lifting. Storage of pulled, field-grown cabbage transplants should not exceed 9 days at 32°F (0°C) or 5 days at 66°F (19°C) prior to planting in the field.

## **Broccoli - Fall Production**

**Direct field seeding:** Rows 30-36 inches apart; seed: ½-1 lb/A so that plants are 12-18 inches apart in row. Make successive plantings June 20 to July 20 (June 20 to July 5 in PA and northern NJ).

**Transplants:** Successive plantings between July 15 and August 20, depending on location. Set transplants 12-18 inches apart in rows 36 inches apart (14,520 plants/A).

**High population planting for crown cut and bunched broccoli:** 2-4 rows per bed, rows 18-20 inches apart, plants 9-12 inches in row (27,000-32,000 plants/A). Seed June 25 to July 10; transplant July 20 to August 20, depending on location.

**For fall plasticulture double cropping**, remove previous crop debris and set broccoli transplants 12-21 inches apart in double rows 10-12 inches apart. For larger heads allow greater in-row spacing. Set plants in late July through mid-August, depending on variety maturity and location.

<u>Broccoli - Spring Production</u> Spring production of broccoli is successful in cooler areas of the region but is limited by heat in southern areas. Use heat tolerant varieties. For spring production transplant March 15-April 20.

**Brussels Sprouts** Brussels sprouts are a long season crop grown for fall production. Transplant rows 3 ft apart; plants 15 inches apart in row. Start planting transplants June 20. Start field seeding June 1.

<u>Cabbage</u> Cabbage is planted from March through early August depending on location, variety, and intended harvest date. Early varieties require 85-90 days from seeding to harvest, and main-season crops require 110-115 days. Crops

<sup>&</sup>lt;sup>3</sup>In VA, crop replacement values of 25 lb/A of P<sub>2</sub>O<sub>5</sub> and 25 lb/A of K<sub>2</sub>O are recommended on soils testing Very High.

#### F. Cole Crops

grown from transplants are 14-21 days earlier. Transplants are set in rows 2-3 ft apart and 9-15 inches apart in the row for early plantings and 9-18 inches apart for late plantings, depending on variety, fertility, and market use.

<u>Cauliflower</u> Transplants are set in rows 3-4 ft apart, and plants are set 18-24 inches apart in the row. Make successive plantings in the field between July 15 and August 20, depending on location. **Note**. In PA and other cool areas, early maturing cultivars can be grown in the spring. Transplant to the field in early April. Spring production in the southern part of the region is not recommended.

Collards Direct seeded: Seed at the rate of 2 lb/A. Transplanting: Transplants are set in rows 16-36 inches apart and 6-12 inches apart in the row. Use wider between-row and in-row spacing for multiple hand harvests by stripping leaves. Collards for spring and early summer harvest can be transplanted or seeded starting April 1 in VA and warmer, southern areas and April 20 in PA and normally cooler areas. Collards can be seeded starting in mid-July through late August for fall harvest. Collards for processing are planted in 4-6 row beds, 12-16 inches between rows at a rate of 10-16 seeds/ft of row.

<u>Kale</u> Direct Seeding: Sow seed at 3-4 lb/A in rows spaced 16-36 inches apart. Thin to 4-5 inches apart in the row. Transplanting: Transplants are set in rows 16-36 inches apart and 6-12 inches apart in the row. Use wider betweenrow and in-row spacing for multiple hand harvests by stripping leaves. Kale for spring and early summer harvest can be transplanted or seeded starting April 1 in VA and warmer, southern areas and April 20 in PA and normally cooler areas. Kale can be seeded or transplanted starting in mid-July through late August for fall harvest. Kale for processing is planted in 4-6 row beds, 12-16 inches between rows at a rate of 10-16 seeds per foot of row.

<u>Kohlrabi</u> Transplants may be used for a spring crop. Plant in the field at the same time as broccoli or cabbage. Fall crops can be established by direct seeding between June 25 and July 15. Seed open-pollinated varieties at the rate of 2-3 lb/A and thin to 6-8 inches between plants in the row. Precision-seed hybrid varieties. Set transplants July 20 to August 15. Space rows 18-24 inches apart.

# **No-Till / Conservation Tillage**

Cabbage and broccoli have been successfully grown by transplanting into rolled or herbicide killed cover crops using a no-till transplanter.

# **Irrigation and Water Use**

All cole crops benefit from irrigation to achieve the highest yields and quality. Cole crops require a seasonal total of 10-15 inches of water. Amounts will depend on planting date, seasonal variation, variety, and number of times the field is harvested. For spring crops highest demand is near harvest. For fall crops highest demand is mid-season Consistent soil moisture level is especially critical to achieve maximum quality in cauliflower. Any moisture stress, especially when plants reach the 6-7 leaf stage may cause cauliflower to button or form heads prematurely.

# **Common Physiological Disorders**

**Black Petiole in Cabbage** Black petiole or black midrib is an internal disorder of cabbage that has been observed in recent years. As heads approach maturity, the underside of the internal leaf petioles or midribs turn dark gray or black at or near the point where the midrib attaches to the main stem. It is believed that this disorder is associated with a potassium (K) -phosphorus (P) imbalance. Proper nutrient management and choice of cultivar will help minimize this condition.

Blanching and Off-Colors in Cauliflower Heads exposed to sunlight may develop a yellow and/or red to purple pigment. Certain varieties (*e.g.*, Snow Crown) are more predisposed to purple off-colors, especially in hot weather. Self-blanching varieties have been developed to reduce problems with curd yellowing. For open headed varieties, the usual method to exclude light is to tie the outer leaves when the curd is 8 cm in diameter. Leaves may also be broken over the curd to prevent yellowing. In hot weather, blanching may take 3-4 days, but in cool weather, 8-12 or more days may be required. Cauliflower fields scheduled to mature in cool weather (September and October) that are well supplied with water and planted with "self-blanching" cultivars do not require tying. Newer orange cauliflower and green broccoflower varieties are less susceptible to off-colors but can still turn purple under warm conditions.

**Bolting/Buttoning Due to Low Temperatures in Broccoli, Cabbage, Cauliflower, Collards and Kale** Bolting in cabbage, collards and kale, and "buttoning" in cauliflower can occur if early planted crops are subjected to low temperatures (between 35-50°F/2-10°C for 10 or more continuous days). Temperature-induced bolting responses depend on variety.

**Boron Deficiencies** Cole crops have a high boron requirement. Boron deficiency results in cracked and corky stems, petioles, and midribs for most cole crops. For broccoli, cabbage and cauliflower, stems can be hollow and sometimes discolored. Cauliflower curds become brown, and leaves may roll and curl, while cabbage heads may be small and yellow.

#### Brown Floret (Bead) and Yellowing Floret in Broccoli

**Brown Floret** is thought to be caused by plant nutritional imbalances but also may be due to insect feeding damage (*e.g.*, harlequin bugs). Areas of florets do not develop properly, die and lead to brown discolored areas.

**Yellowing florets** may be due to over-maturity at harvest, high storage temperatures and/or exposure to ethylene. Any development of yellow beads ends commercial marketability. Bead yellowing due to senescence should not be confused with the yellow to light-green color of areas of florets not exposed to light during growth, sometimes called "marginal yellowing". Proper post-harvest handling and packaging will help minimize this problem.

**Curd Bracts in Cauliflower** Development of curd bracts or small green leaves between the segments of the curd in cauliflower is caused by high temperature or drought. Heat-resistant cultivars and proper water management can help minimize this condition.

**Edema on Cole Crop Leaves** Edema is water blistering on cole crop leaves. The most common cause of edema is the presence of abundant, warm soil water and a cool, moist atmosphere. Proper water management can help to minimize this condition.

Hollow Stem in Broccoli and Cauliflower Not Caused by Boron Deficiency This condition starts with gaps that develop in stem tissues. These gaps gradually enlarge to create a hollow stem. Ordinarily, there is no discoloration of the surface of these openings at harvest but both discoloration and tissue breakdown may develop soon after harvest. Some cultivars of hybrid cauliflower and broccoli may have openings from the stem into the head. Hollow stem increases with wider plant spacing and as the rate of nitrogen increases. The incidence of hollow stem can be greatly reduced by increasing the density of the plant population.

**Lack of Heads in Broccoli and Cauliflower** During periods of extremely warm weather, *i.e.*, days over 86°F (30°C) and nights over 77°F (25°C), broccoli and cauliflower can remain vegetative due to inadequate cold exposure. This can cause a problem in scheduling the maturation and marketing dates for these crops.

**Premature Heading (Buttoning) in Broccoli and Cauliflower** Losses are usually most severe when transplants have gone past the juvenile stage before setting in the field. Stress factors such as low soil nitrogen, low soil moisture, disease, insects, or micronutrient deficiencies can also cause this problem. Some cultivars, particularly early ones, are more susceptible to buttoning than others.

**Ricing and Fuzziness in Cauliflower** "Riciness" and "fuzziness" in heads is caused by high temperatures, exposure to direct sun, rapid growth after the head is formed, high humidity, or high nitrogen. When "ricing" occurs, flower buds develop, elongate and separate, making the curd unmarketable. Proper cultivar and nutrient management can help minimize this condition.

**Splitting in Cabbage** Cabbage splitting mainly occurs in early cabbage when moisture stress is followed by heavy rain. Rapid growth associated with rain, high temperatures and high fertility can cause splitting. Proper irrigation and deep cultivation may help prevent splitting. There are significant differences between cultivars in their susceptibility to this problem.

**Tipburn in Cauliflower, Cabbage, and Brussels Sprouts** Tipburn is a breakdown of plant tissue inside the head of cabbage, individual sprouts in Brussels sprouts, and on the inner wrapper leaves of cauliflower. It is associated with an inadequate supply of calcium in the affected leaves, causing a collapse of the tissue and death of the cells. Calcium deficiency may occur where the soil calcium is low or where there is an imbalance of nutrients in the soil along with certain weather conditions (high humidity, low soil moisture, high potash and high nitrogen aggravate calcium availability). Secondary rots caused by bacteria can follow the onset of tipburn and heads of cauliflower can be severely affected. Some cabbage and cauliflower cultivars are relatively free of tipburn problems. This problem can cause severe economic losses.

#### **Harvest and Post-Harvest Considerations**

#### Broccoli

Broccoli should be harvested when heads have reached maximum diameter and flower buds (beads) are still tight. Bunched broccoli heads are tied together in groups of 3-4 with a rubber band. Broccoli should be hydrocooled or packed in ice immediately after harvest and stored at 32°F (0°C) and relative humidity of 95-100% to maintain salable condition. Under these conditions, broccoli should keep satisfactorily 10-14 days. For processing, broccoli has the potential to be machine harvested but due to uniformity differences at harvest, hand harvest produces the highest yields and best quality.

## **Cabbage**

Cabbage is harvested when heads are tight and have reached the desired size for the variety and spacing. The head is harvested by bending it to one side and cutting the base with a knife. Harvesting knives should be sharpened frequently. The stalk should be cut flat and as close to the head as possible, yet long enough to retain 2-4 wrapper leaves. Extra leaves act as cushions during handling and may be desired in certain markets. Yellowed, damaged, or diseased wrapper leaves should be removed. Heads with insect damage and other defects should be discarded. It is important that unharvested immature heads are undamaged because fields will be harvested multiple times. Harvested cabbage can be placed in bags, boxes, wagons, or pallet bins, depending on the harvesting method. Holding cabbage too long past harvest maturity will result in head splitting. Store harvested cabbage at 32°F (0°C) and a relative humidity of 98-100%. For processing, cabbage has the potential to be machine harvested but due to uniformity differences at harvest, hand harvest produces the highest yields and the best quality.

# Cauliflower

Cauliflower is harvested while the heads are pure white and before the curds become loose and ricey. Most varieties are self-blanching. For those that are not, blanching is achieved by tying outer leaves over the heads when heads are 3 to 4 inches in diameter. Blanching takes about 1 week in hot weather and 2 weeks in cooler weather. Store harvested cauliflower at 32°F (0°C) and a relative humidity of at least 95%. Avoid bruising heads in harvest, handling, and packing.

#### **Kale and Collards**

Kale and Collards are harvested by cutting off entire plants near ground level. Whole plants are then bunched, or lower leaves may be stripped from plants and packed individually. For processing, kale and collards are machine cut 4-6 inches from the ground when full tonnage has been achieved but before petioles have elongated. Multiple harvests are possible. Because of their perishability, kale and collards should be held as close to 32°F (0°C) as possible. At this temperature, they can be held for 10-14 days. Relative humidity of at least 95% is desirable to prevent wilting. Air circulation should be adequate to remove heat of respiration, but excessive air circulation will speed transpiration and wilting. Satisfactory precooling is accomplished by vacuum cooling or hydrocooling. These leafy greens are commonly shipped with package and top ice to maintain freshness. Kale packed in polyethylenelined crates and protected by crushed ice keeps in excellent condition for 3 weeks at 32°F (0°C).

#### Kohlrabi

Kohlrabi is harvested when stems are full sized but before they begin to split.

# **Weed Control**

# THE LABEL IS THE LAW-see the Pesticide Use Disclaimer on the first page of chapter F. Recommended Herbicides

- **1.** Identify the weeds in each field and select recommended herbicides. More information is available in the "Herbicide Effectiveness on Common Weeds in Vegetables" (Table E-3) in chapter E Pest Management.
- 2. Minimize herbicide resistance development. Identify the herbicide mode of action group number and follow recommended good management practices; bolded group numbers in tables below are herbicides at higher risk for selecting resistant weed populations. Include non-chemical weed control whenever possible.

#### F. Cole Crops 1.a. Soil-Applied (Pre-plant Incorporated or Preemergence) **Product Name Product Rate Active Ingredient** REI Group **Active Ingredient Rate** PHI (\*=Restricted Use) (d) (h) Dacthal 6F 6 to 14 pt/A DCPA 4.5 to 10.5 lb/A 12 Dacthal W-75 6 to 14 lb/A -Labeled for broccoli, Brussels sprouts, cabbage, cauliflower, collards, kale, and kohlrabi. -Apply after seeding to a clean, weed-free soil. Primarily controls annual grasses and a few broadleaf weeds, including common purslane. Results have been most consistent when used in fields with coarse-textured soils low in organic matter, and when the application is followed by rainfall or irrigation. Maximum application not addressed on label. Treflan HFP Seeded: 1 to 1.5 pt/A trifluralin Seeded: 0.50 to 0.75 lb/A 12 Transplanted: to 2 pt/A Transplanted: 0.5 to 1 lb/A -Labeled for broccoli, Brussels sprouts, cabbage, cauliflower, collards, and kale only. Labeled seeded-crop as well as transplants. -Apply only as pre-plant incorporated and incorporate into 2-3 inches of soil within 8 h after application. -See label for incorporation equipment recommendations. Primarily controls annual grasses and a few broadleaf weeds. -Do not use (or reduce the rate) used when cold, wet soil conditions are expected, or crop injury may result. -Poor incorporation can reduce overall weed control. Maximum application not addressed on label. Prefar 4E 5 to 6 qt/A bensulide 5 to 6 lb/A 12 -Labeled for broccoli, Brussels sprouts, cabbage, cauliflower, collards, kale, and kohlrabi. -Labeled for seeded-crop as well as transplants. -Labeled for pre-plant incorporated or preemergence applications; **do not** incorporate more than 2 inches deep (1 inch is optimum). -If applied preemergence, irrigate within 36 h of application with ½ inch of water; if not incorporated with irrigation or rainfall within 36 h, weed control maybe reduced. Provides control/suppression of some annual grass weeds and some broadleaves including pigweeds, purslane, and lambsquarters. **Do not** apply more than 6 lb ai/A per season. 14 Goal 2XL or Galigan 2E 1 to 2 pt/A oxyfluorfen 0.25 to 0.5 lb/A 24 GoalTender 4F 0.5 to 1 pt/A -Labeled for broccoli, cabbage, and cauliflower only. -Labeled for transplanting only. Apply before transplanting and transplant through the herbicide on the soil surface -Use lower rates on coarse-textured soils low in organic matter. Cold, wet conditions in early spring may increase the risk of temporary crop injury which could delay maturity. Use of transplants less than 5 weeks old or use of succulent transplants grown in containers less than 1-inch square may increase severity of crop injury. -Controls broadleaf weeds including common lambsquarters, common purslane, common ragweed, pigweed sp., and galinsoga. -Treflan or Dual Magnum may increase the potential for crop injury, especially when conditions are cold and wet, and it is not recommended for use prior to Goal application. -Delay cultivation after Goal application, when possible, to reduce deactivation of the Goal by incorporation. -Do not apply more than 1 pt/A per season of GoalTender or more than 2 pt/A of Goal 2XL. Devrinol 2-XT 2EC 24 napropamide 2 qt/A2 lb/A Devrinol DF-XT 50DF -Labeled for broccoli, Brussels sprouts, cabbage, cauliflower, collards, and kale only. Recommended in PA ONLY! -Labeled for direct seeded-crops as well as transplants. -Apply pre-plant incorporated or preemergence; if incorporated do no incorporate deeper than seeding depth; if surface applied then irrigate within 24-72 h with sufficient water to wet the soil to a depth of 4 to 8 inches. Controls annual grasses and certain broadleaf weeds. -Tank mix with minimum recommended rate of Treflan 4EC to improve the spectrum of broadleaf weeds controlled. -Use only on fine-textured soils such as silt or clay loams with more than 2% organic matter. Crop injury has occurred when used on coarse-textured soils low in organic matter. -Do not exceed a maximum application rate of 2 qt/A (2-XT) or 2 lb/A (DF-XT) per crop cycle. Dual Magnum 7.62E 0.5 to 1.33 pt/A s-metolachlor 0.48 to 1.27 lb/A 24

# -Labeled for transplanted cabbage in DE and PA only!

- -A Special Local Needs Label 24(c) has been approved for the use of Dual Magnum 7.62E and the use of this product is legal ONLY if a waiver of liability has been completed (see www.syngenta-us.com/labels/indemnified-label-login).
- -Apply before transplanting. **Do not** mechanically incorporate Dual Magnum prior to transplanting.
- -Risk of injury is less with post-transplanted applications than pre-transplant applications. Chinese cabbage varieties are more sensitive to Dual injury. Make only 1 application per crop and **do not** apply more than 1.33 pt/A.

| 1.b. Pos | 1.b. Post-Transplant Application / Preemergence Control |              |                   |                        |            |            |  |  |  |  |
|----------|---|--------------|-------------------|------------------------|------------|------------|--|--|--|--|
| Group    | Product Name (*=Restricted Use)                         | Product Rate | Active Ingredient | Active Ingredient Rate | PHI<br>(d) | REI<br>(h) |  |  |  |  |
| 2        | ` /   | C+= 14+/A    | DCDA              | 4.5.4 10.5.11./A       | (u)        |            |  |  |  |  |
| 3        | Dacthal 6F  | 6 to 14 pt/A | DCPA              | 4.5 to 10.5 lb/A       |            | 12         |  |  |  |  |
|          | Dacthal W-75  | 6 to 14 lb/A |                   |                        |            |            |  |  |  |  |

-Labeled for broccoli, Brussels sprouts, cabbage, cauliflower, collards, kale, and kohlrabi,

-Apply after seeding or transplanting to a clean, weed-free soil. Labeled for over the top application of transplants without injury (will not control emerged weeds). Primarily controls annual grasses and a few broadleaf weeds, including common purslane.

#### F. Cole Crops

1.b. Post-Transplant Application / Preemergence Control - continued

| -Results l | -Results have been most consistent when used in fields with coarse-textured soils low in organic matter, and when the application is |                  |               |                   |    |    |  |  |  |
|------------|--|------------------|---------------|-------------------|----|----|--|--|--|
| followed   | followed by rainfall or irrigation. Maximum application not addressed on label.  |                  |               |                   |    |    |  |  |  |
| 15         | Dual Magnum 7.62E  | 0.5 to 1.33 pt/A | s-metolachlor | 0.48 to 1.27 lb/A | 60 | 24 |  |  |  |

- -Labeled for transplanted cabbage or emerged cabbage ONLY in NJ and PA! Transplanted broccoli, cabbage, cauliflower, collard, and kale in VA (VA expired in 2021, check if it has been renewed before use).
- -A Special Local Needs Label 24(c) has been approved for the use of Dual Magnum 7.62E and the use of this product is legal ONLY if a waiver of liability has been completed (see www.syngenta-us.com/labels/indemnified-label-login).
- -Apply directly over the top of transplants within 48 h of transplanting.
- **-Do not** mechanically incorporate prior to transplanting. May be applied over the top of direct-seeded cabbage after cabbage has developed 3 to 4 leaves. **Do not** apply to direct-seeded cabbage prior to the 3 to 4-leaf growth stage or the risk of crop injury may be increased.
- -Use of an adjuvant or another registered herbicide will increase the risk of injury from postemergence applications
- -Risk of injury is less with post-transplanted applications than pre-transplant applications. -Chinese cabbage varieties are more sensitive to Dual injury. -Dual Magnum will **not** control emerged weeds. Emerged weeds should be controlled by cultivation, hoeing, or postemergence herbicides prior to Dual Magnum application.
- -Make only 1 application per crop and do not apply more than 1.3 pt/A

| 2. Poste | 2. Postemergence   |                 |                   |                        |              |     |  |  |  |  |
|----------|--------------------|-----------------|-------------------|------------------------|--------------|-----|--|--|--|--|
| Group    | Product Name       | Product Rate    | Active Ingredient | Active Ingredient Rate | PHI          | REI |  |  |  |  |
|          | (*=Restricted Use) |                 |                   |                        | ( <b>d</b> ) | (h) |  |  |  |  |
| 1        | Select 2EC         | 6 to 8 fl oz/A  | clethodim         | 0.068 to 0.125 lb/A    | 30/14        | 24  |  |  |  |  |
|          | Select Max 0.97EC  | 9 to 16 fl oz/A |                   |                        |              |     |  |  |  |  |
|          | Poast 1.5EC        | 1 to 1.5 pt/A   | sethoxydim        | 0.2 to 0.3 lb/A        | 30           | 12  |  |  |  |  |

- -Select 2EC: use crop oil concentrate (COC) at 1% v/v (1 gal/100 gal of spray solution). Select Max: use nonionic surfactant (NIS) at 0.25% v/v (1 qt/100 gal of spray solution). Poast: use COC at 1% v/v
- -The use of COC may increase the risk of crop injury when hot or humid conditions prevail. To reduce the risk of crop injury, omit additives or switch to NIS when grasses are small and soil moisture is adequate.
- -Use lower labeled rates for annual grass control and higher labeled rates for perennial grass control.
- -Yellow nutsedge, wild onion, wild garlic, and broadleaf weeds will not be controlled. -Controls many annual and certain perennial grasses, including annual bluegrass, but Poast is preferred for goosegrass control. For best results, treat annual grasses when they are actively growing and before tillers are present. Control may be reduced if grasses are large or under hot or dry weather conditions.
- -Repeated applications may be necessary to control certain perennial grasses. If repeat applications are necessary, allow 14 days between applications. -Rainfastness 1 h.
- **-Do not** tank mix with or apply within 2 to 3 days of any other pesticide, unless labeled, as this may increase the risk of crop injury or reduce the control of grasses.
- -PHI of Select and Select Max for broccoli, Brussel sprouts, cabbage, cauliflower, and kohlrabi is 30 d; PHI for collards and kale is 14 d.
- -**Do not** apply more than 8 fl oz of Select 2EC in a single application and **do not** exceed 2 pt/A for the season; do **not** apply more than 16 fl oz of Select Max in a single application and **do not** exceed 4 pt/A for the season.
- -Do not apply more than 1.5 pt/A Poast in a single application and do not exceed 3 pt/A for the season.

| 4 | Stinger 3A | 4 to 8fl oz/A | clopyralid | 0.047 to 0.188 lb/A | 30 | 12 |
|---|------------|---------------|------------|---------------------|----|----|

- -Spray additives are not required by the label and are not recommended.
- -Stinger controls composite and legume weeds including galinsoga, ragweed species, common cocklebur, groundsel, pineappleweed, clover, and vetch. Perennials suppressed or controlled include Canada thistle, goldenrod species, aster species, and mugwort.
- -Stinger is very effective on small seedling annual and emerging perennial weeds less than 2-4 inches tall but is less effective and takes longer to work when weeds are larger. Use 2 to 4 fl oz/A to control annual weeds less than 2 inches tall. Increase the rate to 4 to 8 fl oz/A to control larger annual weeds. Apply the maximum rate of 8 fl oz/A to suppress or control perennial weeds.
- -Observe crop restrictions or injury may occur from herbicide carryover.
- -Rainfastness is 6 h. Maximum Stinger applications per year is 2, but not to exceed a total of 8 fl oz/A per season.

| 14 | GoalTender 4F | 4 to 6 fl oz/A | oxyfluorfen | 0.125 to 0.188 lb/A | 35 | 24 |
|----|---------------|----------------|-------------|---------------------|----|----|
|    |               |                | V           |                     |    |    |

- -Labeled for use on broccoli, cabbage and cauliflower in DE, NJ, PA ONLY! A Special Local Needs Label 24(c) for broccoli, cabbage, and cauliflower has been approved for the use of GoalTender postemergence in DE, NJ, and PA (DE expires 3/3/2022)
- -Apply after direct-seeded crops reach a minimum of 4 true leaves; for transplanted crops apply after a minimum of 2 weeks after transplanting. Expect some temporary crop injury (speckling and/or crinkling of foliage) after treatment.
- -Do not tank mix with any other pesticide or use any spray additive, or severe crop injury may result.
- -Do not use any oxyfluorfen formulation other than GoalTender 4F, or severe crop injury may result.
- -GoalTender will provide residual control, but **do not** cultivate after application, or the herbicide will be deactivated. Weeds controlled or suppressed include common groundsel, common lambsquarters, pigweeds, purslane, shepherdspurse, and annual sowthistle when applied to weeds with 1 to 4 true leaves. Rainfastness is not specified. -Maximum GoalTender per application is 8 fl oz/A; a pretransplant application followed by a post-transplant application can be made but the combined amount may not exceed 16 fl oz/A per season.

| 3. Posth | 3. Postharvest                         |                                 |                   |                        |         |            |  |  |  |  |
|----------|--|---------------------------------|-------------------|------------------------|---------|------------|--|--|--|--|
| Group    | Product Name<br>(*=Restricted Use)     | Product Rate                    | Active Ingredient | Active Ingredient Rate | PHI (d) | REI<br>(h) |  |  |  |  |
| 22       | Gramoxone SL 2.0*<br>Gramoxone SL 3.0* | 2.25 to 3 pt/A<br>1.5 to 2 pt/A | paraquat          | 0.56 to 0.75 lb/A      |         | 24         |  |  |  |  |

- -A Supplemental Label in DE for the use of both Gramoxone formulations for postharvest application to desiccate the crop.
- -Apply after the last harvest for bareground or plasticulture. Always include an adjuvant.
- -Spray coverage is essential for optimum effectiveness. See the label for additional information and warnings.
- -Rainfastness 30 min. A maximum of 2 applications for crop desiccation are allowed.
- -Restricted-use pesticide. Only certified applicators, who successfully complete the paraquat-specific training, can mix, load or apply paraquat. Application of paraquat "under the direct supervision" of a certified applicator is no longer allowed. Required training link (http://usparaquattraining.com); certified applicators must repeat training every three years.

|       | r Labeled Herbicides These nded in our region due to potential | products are labeled but limited local data are available; and/or are labeled but not crop injury concerns. |
|-------|--|---|
| Group | Product Name<br>(*=Restricted Use)                             | Active Ingredient   |
| 3     | Prowl H2O  | pendimethalin (broccoli, Brussel sprouts, cabbage, cauliflower)   |
| 3     | Satellite Hydrocap   | pendimethalin (broccoli, Brussel sprouts, cabbage, cauliflower, collards, kohlrabi)                         |
| 13    | Command  | clomazone (broccoli, cabbage)   |
| 14    | Aim  | carfentrazone (broccoli, Brussel sprouts, cabbage, cauliflower, collards, kale, kohlrabi)                   |
| 14    | Spartan Charge   | carfentrazone + sulfentrazone (cabbage)   |
| 14    | Spartan/Zeus   | sulfentrazone (cabbage)   |
| 14    | Vida   | <b>pyraflufen</b> (broccoli, Brussel sprouts, cabbage, cauliflower, collards, kale, kohlrabi)               |

# **Insect Control**

# THE LABEL IS THE LAW-see the Pesticide Use Disclaimer on the first page of chapter F. Recommended Insecticides

#### **Soil Pests**

## **Cabbage Maggots**

Cabbage maggots overwinter as pupae. Overwintered adults (flies) emerge when yellow rocket (mustard) first blooms, then begin laying eggs on roots or soil near roots. All cole crops are affected. Eggs hatch within 3-7 days. As maggots feed on roots, plants begin to wilt. Ultimately, infested plants become severely stunted, or die outright. This pest has 3-4 generations per growing season, although the first generation is often the most economically damaging. The last larval generation is in October, particularly in warmer years. Treatments for cabbage maggot must be done preventively, as once damage is evident, loss of plants is unavoidable. Barriers, such as row covers, may be useful in excluding flies from smaller plantings. Prompt and complete destruction of crop residue is helpful. Chemical treatments should be applied pre-plant, or at planting, depending on the product used.

| Apply o | ne of the following for | nulations:                                  |                                    |     |     |     |
|---------|-------------------------|---|------------------------------------|-----|-----|-----|
| Group   | Product Name            | Product Rate                                | Active Ingredient(s)               | PHI | REI | Bee |
|         | (*=Restricted Use)      |   | and Crop Restrictions              | (d) | (h) | TR  |
| 1B      | Diazinon AG500*         | 2.0 to 3.0 qt/A pre-plant broadcast         | diazinon - not labeled for cabbage | AP  | 96  | Н   |
|         |                         | OR  | maggot control on collards, kale,  |     |     |     |
|         |                         | 4.0 to 8.0 fl oz/50 gal transplant water    | and kohlrabi                       |     |     |     |
| 3A      | Pyrethroid insecticides | s registered for use on Cole Crops: see tab | le at the end of Insect Control.   |     |     |     |
| 21A     | Torac                   | 21.0 fl oz/A                                | tolfenpyrad - <b>soil</b>          | 1   | 12  | Н   |
| 28      | Verimark                | 10.0 to 13.5 fl oz/A                        | cyantraniliprole                   | AP  | 4   | Н   |

#### Cutworms

See also section E 3.1. Soil Pests - Detection and Control.

Cutworms are moth larvae (caterpillars) that live in the soil and feed on plant roots and stems. Cutworms chew through plant stems at or near the soil line, causing young plants to topple over. Larvae are typically active at night and spend most of this stage belowground. Conventional tillage and incorporation of crop debris into the soil helps

#### F. Cole Crops

reduce populations. There are several species that are capable of causing injury to young plants. In general, there are two generations per season. If cutworm damage is anticipated, it is best to treat preventively with insecticide.

| Apply o | Apply one of the following formulations:  |                 |                            |              |              |     |  |  |  |  |  |
|---------|---|-----------------|----------------------------|--------------|--------------|-----|--|--|--|--|--|
| Group   | Product Name  | Product Rate    | Active Ingredient(s)       | PHI          | REI          | Bee |  |  |  |  |  |
|         | (*=Restricted Use)  |                 | and Crop Restrictions      | ( <b>d</b> ) | ( <b>h</b> ) | TR  |  |  |  |  |  |
| 1A      | Lannate LV*   | 1.5 pt/A        | methomyl                   | see          | 48           | Н   |  |  |  |  |  |
|         |   |                 | - not labeled for kohlrabi | label        |              |     |  |  |  |  |  |
| 1B      | Diazinon AG500*   | 2.0 to 4.0 qt/A | diazinon                   | AP           | 96           | Н   |  |  |  |  |  |
| 3A      | Pyrethroid insecticides registered for use on Cole Crops: see Group 3A table below. |                 |                            |              |              |     |  |  |  |  |  |

<sup>&</sup>lt;sup>1</sup>REI on cauliflower 72 h

# **Aboveground Pests**

# **Aphids**

Aphids can occasionally become a problem, particularly as a contaminant in Brussels sprouts, cabbage and some types of kale. To prevent flare-ups, avoid overuse of pyrethroid (Group 3A) insecticides for caterpillar control. If growing transplants for field use, control aphid populations in the greenhouse to avoid transplanting infested crops.

| Apply o | ne of the following formul         | ations:                   |  |         |            |           |
|---------|------------------------------------|---------------------------|--|---------|------------|-----------|
| Group   | Product Name<br>(*=Restricted Use) | Product Rate              | Active Ingredient(s)<br>and Crop Restrictions      | PHI (d) | REI<br>(h) | Bee<br>TR |
| 1B      | Orthene 97                         | 0.5 to 1.0 lb/A           | acephate - Brussels sprouts and cauliflower only   | 14      | 24         | Н         |
| 4A      | Neonicotinoid insecticides         | s registered for use on C | ole Crops: see table at the end of Insect Control. |         |            |           |
| 4C      | Closer SC                          | 1.5 to 2.0 fl oz/A        | sulfoxaflor  | 3       | 12         | Н         |
| 4D      | Sivanto Prime or 200SL             | 7.0 to 14.0 fl oz/A       | flupyradifurone                                    | 1       | 4          | M         |
| 9B      | Fulfill 50WDG                      | 2.75 oz/A                 | pymetrozine  | 7       | 12         | L         |
| 9B      | PQZ                                | 2.4 to 3.2 fl oz/A        | pyrifluquinazon                                    | 1       | 12         | L         |
| 9D      | Versys                             | 1.5 fl oz/A               | afidopyropen                                       | 0       | 12         | L         |
| 21A     | Torac                              | 17.0 to 21.0 fl oz/A      | tolfenpyrad  | 1       | 12         | Н         |
| 23      | Movento                            | 4.0 to 5.0 fl oz/A        | spirotetramat                                      | 1       | 24         | L         |
| 28      | Exirel                             | 13.5 to 20.5 fl oz/A      | cyantraniliprole                                   | 1       | 12         | Н         |
| 28      | Verimark                           | 6.75 to 13.5 fl oz/A      | cyantraniliprole                                   | AP      | 4          | Н         |
| 29      | Beleaf 50SG                        | 2.0 to 2.8 oz/A           | flonicamid   | 0       | 12         | L         |

# Caterpillar "Worm" Pests Including:

# Cabbage Loopers (CL), Diamondback Moths (DBM), Imported Cabbageworms (ICW), Cross-striped Cabbageworms, Cabbage Webworms, and Armyworms

Cole crops may require multiple treatments per season. Not all materials are labeled for all crops, insects, or application methods; be sure to read the label. Due to resistance development, pyrethroid insecticides (Group 3A) are not recommended for control of DBM or beet armyworm (BAW). Other insecticides may no longer be effective in certain areas due to DBM resistance; consult your county Extension office for most effective insecticides in your area. Rotation of insecticides with different modes of action is recommended to reduce the development of resistance.

**Threshold**: For fresh-market cabbage, Brussels sprouts, broccoli and cauliflower, treat when 20% or more of the plants are infested with any species during seedling stage, then 30% infestation from early vegetative to cupping stage. From early head to harvest in cabbage and Brussels sprouts use a 5% threshold. For broccoli and cauliflower, use 15% at curd initiation/cupping, then 5% from curd development to harvest. Spray coverage under the leaves is essential for effective control particularly with *Bacillus thuringiensis* and contact materials. With boom-type rigs, apply spray with at least 3 nozzles per row - one directed downward, and one directed toward each side. Evaluate effectiveness to consider need for further treatment.

| Apply or | Apply one of the following formulations: |   |   |       |     |     |  |  |  |
|----------|--|---|---|-------|-----|-----|--|--|--|
| Group    | Product Name                             | Product Rate  | Active Ingredient(s)                                | PHI   | REI | Bee |  |  |  |
|          | (*=Restricted Use)                       |   | and Crop Restrictions                               | (d)   | (h) | TR  |  |  |  |
| 1A       | Lannate LV*                              | 0.75 to 3.0 pt/A  | methomyl  | see   | 48  | Н   |  |  |  |
|          |  |   | - not labeled for kohlrabi                          | label |     |     |  |  |  |
| 1B       | Orthene 97                               | 1.0 lb/A  | acephate  | 14    | 24  | Н   |  |  |  |
|          |  |   | - only labeled for Brussels sprouts and cauliflower |       |     |     |  |  |  |
| 3A       | Pyrethroid insecticide                   | Pyrethroid insecticides registered for use on Cole Crops: see table at the end of Insect Control. |   |       |     |     |  |  |  |

Caterpillar "Worm" Pests - continued next page

Caterpillar "Worm" Pests - continued

| Carerpinar | TOTAL TESTS CO.  |                      |  |      |    |   |
|------------|------------------|----------------------|--|------|----|---|
| 5          | Entrust SC       | 3.0 to 10.0 fl oz/A  | spinosad   | 1    | 4  | M |
|            | (OMRI)           |                      |  |      |    |   |
| 5          | Radiant SC       | 5.0 to 10.0 fl oz/A  | spinetoram   | 1    | 4  | M |
| 6          | Proclaim 5SG*    | 3.2 to 4.8 oz/A      | emamectin benzoate (PHI on collards and kale 14 d) | 7/14 | 12 | Н |
| 11A        | XenTari (OMRI)   | 0.5 to 1.5 lb/A      | Bacillus thuringiensis aizawai                     | 0    | 4  | N |
| 11A        | Dipel DF, others | 0.5 to 2.0 lb/A      | Bacillus thuringiensis kurstaki                    | 0    | 4  | N |
|            | (OMRI)           |                      |  |      |    |   |
| 15         | Rimon 0.83EC     | 6.0 to 12.0 fl oz/A  | novaluron - not labeled for collards and kale      | 7    | 12 | M |
| 18         | Confirm 2F       | 6.0 to 8.0 fl oz/A   | tebufenozide                                       | 7    | 4  | M |
| 18         | Intrepid 2F      | 10 to 16 fl oz/A     | methoxyfenozide                                    | 1    | 4  | L |
| 21A        | Torac            | 21.0 fl oz/A         | tolfenpyrad – not for cabbage looper               | 1    | 12 | Н |
| 22         | Avaunt 30WDG,    | 2.5 to 3.5 oz/A      | indoxacarb   | 3    | 12 | Н |
|            | Avaunt eVo       |                      |  |      |    |   |
| 28         | Coragen 1.67SC   | 7.5 fl oz/A          | chlorantraniliprole                                | 3    | 4  | L |
| 28         | Exirel           | 10.0 to 17 fl oz/A   | cyantraniliprole – <b>foliar</b>                   | 1    | 12 | Н |
| 28         | Verimark         | 5.0 to 10.0 fl oz/A  | cyantraniliprole – <b>soil</b>                     | 1    | 4  | Н |
| 28         | Harvanta 50SL    | 10.9 to 16.4 fl oz/A | cyclaniliprole                                     | 1    | 4  | Н |
| 28 +3A     | Besiege*         | 5.0 to 9.0 fl oz/A   | chlorantraniliprole + lambda-cyhalothrin           | 3    | 24 | Н |
| 28+4A      | Durivo           | 10.0 to 13.0 fl oz/A | thiamethoxam + chlorantraniliprole - soil          | 30   | 12 | Н |
| 28+4A      | Voliam Flexi     | 4.0 to 7.0 oz/A      | thiamethoxam + chlorantraniliprole                 | 3/7  | 12 | Н |
|            |                  |                      | (PHI on collards and kale 7 days)                  |      |    |   |
| 32         | Spear-Lep        | 1.0 to 2.0 pt/A      | GS-omega/kappa-Hxtx-Hv1a (must use a B.t.)         | 0    | 4  | L |

## Flea Beetles

Treat if the population reaches 1 beetle per transplant or 5 beetles per 10 plants during cotyledon stage. Crop rotation, management of wild hosts (wild mustard, rocket etc.) and prompt destruction of crop residue are helpful in population suppression. Sequential plantings of host crops can result in population build-up.

| Apply on | e of the following formulation   | ns:                  |   |         |            |           |  |  |
|----------|--|----------------------|---|---------|------------|-----------|--|--|
| Group    | Product Name<br>(*=Restricted Use)   | Product Rate         | Active Ingredient(s)<br>and Crop Restrictions | PHI (d) | REI<br>(h) | Bee<br>TR |  |  |
| 1A       | Sevin XLR Plus   | 0.5 to 1.0 qt/A      | carbaryl (PHI on leafy brassicas 14 d)        | 3/14    | 12         | Н         |  |  |
| 3A       | Pyrethroid insecticides registered for use on Cole Crops: see table at the end of Insect Control.    |                      |   |         |            |           |  |  |
| 4A       | Neonicotinoid insecticides registered for use on Cole Crops: see table at the end of Insect Control. |                      |   |         |            |           |  |  |
| 5        | Entrust SC (OMRI)  | 4.0 to 8.0 fl oz/A   | spinosad (suppression only)                   | 1       | 4          | M         |  |  |
| 21A      | Torac  | 17.0 to 21.0 fl oz/A | tolfenpyrad                                   | 1       | 12         | Н         |  |  |
| 28       | Harvanta 50SL  | 10.9 to 16.4 fl oz/A | cyclaniliprole                                | 1       | 4          | Н         |  |  |
| 28       | Exirel   | 13.5 to 20.5 fl oz/A | cyantraniliprole                              | 1       | 12         | Н         |  |  |
| 28       | Verimark   | 6.75 to 13.5 fl oz/A | cyantraniliprole - soil                       | 1       | 4          | Н         |  |  |

# **Harlequin Bugs**

These orange, black and white stinkbugs can be quite destructive, particularly on leafy cole crops like collards. Egg masses consist of numerous white and black barrel-shaped eggs in neat rows. Nymphs remain clustered near the eggs until molting. Infestations can be quite heavy. Feeding results in pale blotches with scalloped edges on foliage.

| Apply one | of the following formulation  | ns:  |  |     |     |     |
|-----------|-------------------------------|--|--|-----|-----|-----|
| Group     | Product Name                  | Product Rate   | Active Ingredient(s)                           | PHI | REI | Bee |
|           | (*=Restricted Use)            |  | and Crop Restrictions                          | (d) | (h) | TR  |
| 3A        | Pyrethroid insecticides regis | yrethroid insecticides registered for use on Cole Crops: see table at the end of Insect Control. |  |     |     |     |
| 4A        | Neonicotinoid insecticides re | egistered for use on Cole (  | Crops: see table at the end of Insect Control. | •   |     | _   |

Slugs

| Apply one | e of the following formulation | ns:              |                       |     |     |     |
|-----------|--------------------------------|------------------|-----------------------|-----|-----|-----|
| Group     | Product Name                   | Product Rate     | Active Ingredient(s)  | PHI | REI | Bee |
|           | (*=Restricted Use)             |                  | and Crop Restrictions | (d) | (h) | TR  |
| n/a       | Sluggo (OMRI)                  | 20 to 44.0 lb/A  | iron phosphate        | 0   | 0   | N   |
| n/a       | Ferroxx AQ                     | 4.0 to 15.0 lb/A | iron phosphate        | 0   | 4   | N   |
| n/a       | Deadline Bullets               | Up to 25 lb/A    | metaldehyde           | 0   | 12  | N   |

# **Swede Midge**

Swede midge was confirmed in Pennsylvania in 2020. Larval feeding results in growth distortions and can be mistaken for molybdenum injury, herbicide injury, and abiotic stressors. Symptoms include 'blind heads', leaf puckering, multiple shoots, many small heads, brown corky scarring, swollen flower buds/florets or leaves. Field rotation is important to limit population growth. Adults are poor fliers and move into plantings from overwintering sites in previous cole crops and weedy brassica host locations.

| Apply on | e of the following formula | ntions:              |                                    | •            |            |     |
|----------|----------------------------|----------------------|------------------------------------|--------------|------------|-----|
| Group    | Product Name               | Product Rate         | Active Ingredient(s)               | PHI          | REI        | Bee |
|          | (*=Restricted Use)         |                      | and Crop Restrictions              | ( <b>d</b> ) | <b>(h)</b> | TR  |
| 4A       | Assail 30SG                | 4.0 to 5.3 oz/A      | acetamiprid                        | 3            | 12         | M   |
| 4A + 15  | Cormoran                   | 12.0 fl oz           | acetamiprid + novaluron            | 7            | 12         | M   |
|          |                            |                      | - not labeled for collards or kale |              |            |     |
| 23       | Movento                    | 4.0 to 5.0 fl oz/A   | spirotetramat                      | 1            | 24         | L   |
| 23 + 7C  | Senstar                    | 6.0 to 10.0 fl oz/A  | spirotetramat + pyriproxyfen       | 7            | 24         | L   |
| 28       | Exirel                     | 13.5 to 20.5 fl oz/A | cyantraniliprole                   | 1            | 12         | Н   |

# **Thrips**

The small size of thrips, their habit of feeding near growing points, and the waxy nature of cole crop foliage can result in poor control with contact insecticides. The addition of a wetting agent may improve efficacy. Thrips can cause leaf distortions on cabbage.

|                 | i distortions on edecage.       |  |   |              |     |     |  |
|-----------------|---------------------------------|--|---|--------------|-----|-----|--|
| Apply on        | ne of the following formulation | ons:   |   |              |     |     |  |
| Group           | Product Name                    | Product Rate   | Active Ingredient(s)                        | PHI          | REI | Bee |  |
| _               | (*=Restricted Use)              |  | and Crop Restrictions                       | ( <b>d</b> ) | (h) | TR  |  |
| $3A^1$          | Pyrethroid insecticides regi    | stered for use on Cole Crop  | os: see table at the end of Insect Control. |              |     |     |  |
| 4A <sup>2</sup> | Neonicotinoid insecticides      | Neonicotinoid insecticides registered for use on Cole Crops: see table at the end of Insect Control. |   |              |     |     |  |
| 5               | Entrust SC (OMRI)               | 4.0 to 10.0 fl oz/A  | spinosad                                    | 1            | 4   | M   |  |
| 5               | Radiant SC                      | 6.0 to 10.0 fl oz/A  | spinetoram                                  | 1            | 4   | M   |  |
| 21A             | Torac                           | 21.0 fl oz/A   | tolfenpyrad                                 | 1            | 12  | Н   |  |
| 28              | Harvanta 50SL                   | 10.9 to 16.4 fl oz/A   | cyclaniliprole                              | 1            | 4   | Н   |  |

<sup>&</sup>lt;sup>1</sup>Resistance concerns for western flower thrips <sup>2</sup>Resistance concerns for tobacco thrips

#### Whiteflies

Due to insecticide resistance issues with several species, rotation among insecticide groups is essential for control and management of resistance in local populations. Thorough coverage, use of wetting agents, and initiation of treatment at low population levels will all improve control.

| Apply or | ne of the following formulation | ons:                       |  |         |            |           |
|----------|---------------------------------|----------------------------|--|---------|------------|-----------|
| Group    | Product Name (*=Restricted Use) | Product Rate               | Active Ingredient(s) and Crop Restrictions     | PHI (d) | REI<br>(h) | Bee<br>TR |
| 4A       | Neonicotinoid insecticides      | registered for use on Cole | Crops: see table at the end of Insect Control. |         |            |           |
| 4C       | Closer SC                       | 4.25 to 5.75 fl oz/A       | sulfoxaflor                                    | 3       | 12         | Н         |
| 4D       | Sivanto Prime or 200SL          | 10.5 to 14.0 fl oz/A       | flupyradifurone                                | 1       | 4          | M         |
| 7C       | Knack                           | 8.0 to 10.0 fl oz/A        | pyriproxifen                                   | 7       | 12         | L         |
| 9B       | PQZ                             | 2.4 to 3.2 fl oz/A         | pyrifluquinazon                                | 1       | 12         | L         |
| 9D       | Versys                          | 5.0 to 7.0 fl oz/A         | afidopyropen                                   | 0       | 12         | L         |
| 15       | Rimon 0.83EC                    | 12.0 fl oz/A               | novaluron - not labeled for collards and kale  | 7       | 12         | M         |
| 16       | Courier SC                      | 9.0 to 13.6 fl oz/A        | buprofezin                                     | 1       | 12         | L         |
| 23       | Movento                         | 4.0 to 5.0 fl oz/A         | spirotetramat                                  | 1       | 24         | L         |
| 28       | Exirel                          | 13.5 to 20.5 fl oz/A       | cyantraniliprole                               | 1       | 12         | Н         |
| 28       | Verimark                        | 6.75 to 13.5 fl oz/A       | cyantraniliprole - soil                        | 1       | 4          | Н         |

| <b>Group 3A Pyret</b>                                      | Group 3A Pyrethroid Insecticides Registered for Use on Cole Crops  |                                      |              |     |    |  |  |  |  |
|--|--|--------------------------------------|--------------|-----|----|--|--|--|--|
|  | Apply one of the following formulations (check if the product label lists the insect you intend to spray; not all pyrethroids are labeled for all Cole Crops; the label is the law): |                                      |              |     |    |  |  |  |  |
| Product Name Product Rate Active Ingredient(s) PHI REI Bee |  |                                      |              |     |    |  |  |  |  |
| (*=Restricted Use)   |  |                                      | ( <b>d</b> ) | (h) | TR |  |  |  |  |
| Asana XL*  | 2.9 to 9.6 fl oz/A   | esfenvalerate - not labeled for kale | 3/7 collards | 12  | Н  |  |  |  |  |
| Baythroid XL*  | 1.6 to 3.2 fl oz/A   | beta-cyfluthrin                      | 0            | 12  | Н  |  |  |  |  |

Group 3A Pyrethroid Insecticides Registered for Use on Cole Crops - continued next page

Group 3A Pyrethroid Insecticides Registered for Use on Cole Crops - continued

| <u> </u>             |                      |  |    |    |   |
|----------------------|----------------------|--|----|----|---|
| Brigade 2EC*, others | 2.1 to 6.4 fl oz/A   | bifenthrin   | 7  | 12 | Н |
| Capture LFR*         | 3.4 to 6.8 fl oz/A   | bifenthrin   | AP | 12 | Н |
| Declare*             | 0.77 to 1.54 fl oz/A | gamma-cyhalothrin                                    | 1  | 24 | Н |
|                      |                      | - not labeled for kale or collards                   |    |    |   |
| Fastac CS*           | 2.2 to 3.8 fl oz/A   | alpha-cypermethrin                                   | 1  | 12 | H |
|                      |                      | - not labeled for kale or collards                   |    |    |   |
| Proaxis*             | 1.92 to 3.84 fl oz/A | gamma-cyhalothrin                                    | 1  | 24 | H |
|                      |                      | - not labeled for kale or collards                   |    |    |   |
| Lambda-Cy 1EC*,      | 2.56 to 3.84 fl oz/A | lambda-cyhalothrin                                   | 1  | 24 | H |
| others               |                      | - not labeled for kale or collards                   |    |    |   |
| Warrior II*          | 0.96 to 1.92 fl oz/A | lambda-cyhalothrin                                   | 1  | 24 | H |
|                      |                      | - not labeled for kale or collards                   |    |    |   |
| Permethrin 3.2EC*    | 2.0 to 8.0 fl oz/A   | permethrin - not labeled for kale or collards        | 1  | 12 | Н |
| Mustang Maxx*        | 2.24 to 4.0 fl oz/A  | zeta-cypermethrin                                    | 1  | 12 | Н |
| Hero EW*             | 4.0 to 10.3 fl oz/A  | zeta-cypermethrin + bifenthrin                       | 7  | 12 | Н |
| Tombstone*, others   | 0.8 to 3.2 fl oz/A   | cyfluthrin   | 0  | 12 | Н |
| Combo products conta | aining a pyrethroid  | •  |    |    |   |
| Besiege*             | 5.0 to 9.0 fl oz/A   | lambda-cyhalothrin + chlorantraniliprole (Group      | 3  | 24 | Н |
|                      |                      | 28) - not labeled for kale                           |    |    |   |
| Brigadier*           | 3.8 to 6.1 fl oz/A   | bifenthrin + imidacloprid (Group 4A) - foliar        | 7  | 12 | Н |
| Endigo ZC*           | 4.0 to 4.5 fl oz/A   | lambda-cyhalothrin + thiamethoxam (Group <b>4A</b> ) | 1  | 24 | Н |
| Leverage 360*        | 3.0 fl oz/A          | beta-cyfluthrin + imidacloprid (Group <b>4A</b> )    | 7  | 12 | Н |

| Group 4A Nec       | onicotinoid Insect                                      | ticides Registered for Use on Cole Cro   | os              |          |        |
|--------------------|---|--|-----------------|----------|--------|
|                    | lowing formulations (che<br>Crops; the label is the lav | ock if the product label lists the insect you intend to spra<br>w):                | y; not all neon | icotinoi | ds are |
| Product Name       | Product Rate  | Active Ingredient(s)   | PHI             | REI      | Bee    |
| (*=Restricted Use) |   |  | ( <b>d</b> )    | (h)      | TR     |
| Actara 25WDG       | 1.5 to 5.5 oz/A   | thiamethoxam (PHI on collards, kale, kohlrabi 7 d)                                 | 0/7             | 12       | Н      |
| Platinum 75SG      | 1.66 to 3.67 oz/A                                       | thiamethoxam   | 30              | 12       | Н      |
| Admire Pro         | 4.4 to 10.5 fl oz/A                                     | imidacloprid - soil  | 21              | 12       | Н      |
| Admire Pro         | 1.3 fl oz/A   | imidacloprid - foliar  | 7               | 12       | Н      |
| Assail 30SG        | 2.0 to 5.3 oz/A   | acetamiprid  | 7/3 (leafy)     | 12       | M      |
| Belay 2.13SC       | 9.0 to 12.0 fl oz/A                                     | clothianidin - soil  | 21              | 12       | Н      |
| Belay 2.13SC       | 3.0 to 4.0 fl oz/A                                      | clothianidin - foliar  | 7               | 12       | Н      |
| Venom 70SG         | 5.0 to 7.5 oz/A   | dinotefuran - soil   | 21              | 12       | Н      |
| Venom 70SG         | 1.0 to 4.0 oz/A   | dinotefuran - foliar   | 1               | 12       | Н      |
| Combo products con | ntaining a neonicotinoid                                |  |                 |          |        |
| Brigadier*         | 3.8 to 6.1 fl oz/A                                      | imidacloprid + bifenthrin (Group 3A) - <b>foliar</b>                               | 7               | 12       | Н      |
| Durivo             | 10.0 to 13.0 fl oz/A                                    | thiamethoxam + chlorantraniliprole (Group 28) - soil                               | 30              | 12       | Н      |
| Endigo ZC*         | 4.0 to 4.5 fl oz/A                                      | thiamethoxam + lambda-cyhalothrin (Group 3A)                                       | 1               | 24       | Н      |
| Leverage 360*      | 3.0 fl oz/A   | imidacloprid + beta-cyfluthrin (Group 3A)  | 7               | 12       | Н      |
| Savoy EC*          | 4.9 to 9.6 fl oz/A                                      | acetamiprid + bifenthrin (Group 3A)  | 7               | 12       | Н      |
| Voliam Flexi       | 4.0 to 7.0 oz/A   | thiamethoxam + chlorantraniliprole (Group 28)<br>(PHI on collards and kale 7 days) | 3/7             | 12       | Н      |

# **Disease Control**

# THE LABEL IS THE LAW-see the Pesticide Use Disclaimer on the first page of chapter F. Recommended Fungicides

## **Nematodes**

See sections E 1.5. Soil Fumigation and E 1.6. Nematode Control.

# **Seed Treatment**

Purchase hot water treated, certified seed, or request hot water seed treatment by the seed company. If you are unsure whether your seeds have been treated, consult a qualified seed testing service.

#### F. Cole Crops

Hot water seed treatment is a non-chemical alternative to conventional chlorine treatment which only kills pathogens on the surface of the seed. Heat-treatment done correctly kills pathogens inside the seed as well. If done incorrectly, it may not eradicate pathogens and may reduce germination and vigor. For cole crops, it is especially important to follow treatment protocols as seeds can split.

Seed heat treatment follows a strict time and temperature protocol and is best done with thermostatically controlled water baths. Two baths are required: one for pre-heating, and a second for the effective (pathogen killing) temperature. For cole crops, the initial pre-heating is at 100°F (38°C) for 10 minutes. The effective temperature is 122°F (50°C). Soaking at the effective temperature should be done for 20 minutes for broccoli, cauliflower, collards, kale, and Chinese cabbage, and 25 minutes for Brussels sprouts and cabbage. Immediately after removal from the bath, seeds should be rinsed with cool water to stop the heating process. After that, seeds should be dried on a screen or paper. Pelleted seeds are not recommended for heat treatment. **Only treat seed that will be used immediately.** 

As an alternative to hot water seed treatment, use 1 part Alcide (sodium chlorite), 1 part lactic acid, and 18 parts water as a seed soak. Treat seed 1-2 minutes and rinse for 5 minutes in running water at room temperature.

Following hot water or chlorine treatment, dust the dried seed with Captan 50WP or Thiram 480DP at 1 level tsp/lb of seed (3 oz/100 lb).

# Damping-off caused by Pythium, Phytophthora, and Rhizoctonia

| Code      | one of the following form  Product Name | Product Rate                                     | Active Ingredient(s)     | PHI     | REI | Bee |
|-----------|---|--|--------------------------|---------|-----|-----|
| Code      | (*=Restricted Use)                      | 1 Todact Rate                                    | Active ingredient(s)     | (d)     | (h) | TR  |
| After see | eding, apply one of the fol             | lowing in a band up to 7 inches wide. See labels | for rates based on row s | pacing. |     |     |
| Phytoph   | thora and Pythium root r                | ot   |                          |         |     |     |
| 4         | Ridomil Gold 4SL                        | 0.5 to 1.0 pt/A                                  | mefenoxam                | AP      | 48  | N   |
| Phytoph   | thora, Pythium, and Rhiz                | octonia root rot                                 |                          |         |     |     |
| 4 + 11    | Uniform 3.66SE                          | 0.34 fl oz/1000 ft row. Avoid direct seed        | mefenoxam +              | AP      | 0   | N   |
|           |   | contact, which may cause delayed emergence.      | azoxystrobin             |         |     |     |
| Rhizocto  | onia root rot                           |  | •                        |         | •   |     |
| 11        | azoxystrobin 2.08F                      | 0.40 to 0.80 fl oz/1000 ft row                   | azoxystrobin             | AP      | 4   | N   |

# **Bacterial and Fungal Diseases**

## **Bacterial Head Rot**

Bacterial head rot can be a problem on broccoli. The only effective control strategy is to plant tolerant varieties. Tolerant varieties to bacterial head rot have dome-shaped, tight heads with very small beads.

#### **Black Rot**

Black rot caused by a bacterium, *Xanthomonas campestris*, and can cause serious losses. Symptoms of black rot include large, V-shaped chlorotic lesions that develop on the margins of leaves and its development is favored by warm, wet weather. The pathogen can be seed borne, thus purchase certified seed or use hot water seed treatment.

For black rot control, rotate at least 2 years between plantings. Fixed copper sprays (1.0 lb active ingredient/A) will reduce spread of black rot if treatments are started as soon as the disease is present and applied throughout the season. Some copper-based products are OMRI listed and may help suppress these diseases in organic production systems. Copper applied at high rates may cause phytotoxicity for some cabbage cultivars in the form of flecking on the wrapper leaves.

## **Blackleg**

Blackleg (Phoma Stem Canker) is caused by the fungus, *Phoma lingam*, and can survive in the soil for up to 3 years and on related weed hosts. On seedlings, pale gray lesions develop near the soil line causing the seedling to die off. On infected stems, elongated light brown sunken lesions with purple margins develop. Spores are spread rapidly via rainfall and overhead irrigation. Blackleg can be seed borne, thus purchase certified seed or use hot water seed treatment. For blackleg control, rotate fields to allow 4 years between plantings and control related weeds. (*continued next page*)

Blackleg - continued

| Code     | Product Name                    | Product Rate              | Active Ingredient(s)                         | PHI          | REI          | Bee |
|----------|---------------------------------|---------------------------|--|--------------|--------------|-----|
|          | (*=Restricted Use)              |                           |  | ( <b>d</b> ) | ( <b>h</b> ) | TR  |
| Apply on | e of the following at the first | sign of disease and conti | nue every 7-10 days. Rotate between fungicid | es with      | differen     | t   |
| modes of | action as long as conditions    | favor disease developme   | nt.  |              |              |     |
| M01      | copper (OMRI) <sup>1</sup>      | at labeled rates          | copper                                       | 0            | 48           | N   |
| 3        | tebuconazole 3.6F               | 3.0 to 4.0 fl oz/A        | tebuconazole                                 | 7            | 12           | N   |
| 3 + 9    | Inspire Super 2.82EW            | 16.0 to 20.0 fl oz/A      | difenoconazole + cyprodinil                  | 7            | 12           |     |
| 3 + 11   | Quadris Top 1.67SC              | 12.0 to 14.0 fl oz/A      | difenoconazole + azoxystrobin                | 1            | 12           |     |
| 7 + 11   | Priaxor 4.17SC                  | 6.0 to 8.2 fl oz/A        | fluxapyroxad + pyraclostrobin                | 3            | 12           | N   |
| 11       | Cabrio 20EG <sup>2</sup>        | 12.0 to 16.0 oz/A         | pyraclostrobin                               | 0/32         | 12           | N   |

<sup>&</sup>lt;sup>1</sup>Some copper-based products are OMRI listed and may help suppress some fungal diseases in organic production systems. Copper applied at high rates may cause phytotoxicity for some cabbage cultivars in the form of flecking on the wrapper leaves. For Cabrio, PHI=0 d for broccoli, Brussels sprouts, cabbage, tight-heading varieties of Chinese cabbage, cauliflower, and kohlrabi; PHI=3 d for collards and kale.

**For blackleg control in <u>broccoli only</u>**: use iprodione 4L at 2.0 lb/A immediately after thinning as a directed spray to the base of the plant and adjacent soil surface. A second application may be made up to the day of harvest.

#### Clubroot

Use of irrigation water containing clubroot spores is the principal way the disease is spread to other fields. If clubroot occurs, clean and disinfest all equipment. Adjust soil pH with hydrated lime to as close to 7.0 as possible. Improve the drainage in the field and grow the crop on raised beds.

| Code   | Product Name            | Product Rate   | Active                                 | PHI | REI | Bee |
|--------|-------------------------|--|--|-----|-----|-----|
|        | (*=Restricted Use)      |  | Ingredient(s)                          | (d) | (h) | TR  |
| Use Te | erraclor 75WP in one of | f the following ways. Do not use the Terraclor 2EC formulation.  |  |     |     |     |
| 14     | Terraclor 75WP          | <b>Option 1:</b> Use 30.0 lb/A or 37.0 oz/1000 ft of row. Apply in a 12-15 inch band and incorporate 4-6 inches deep before planting <b>Option 2:</b> Use 40.0 lb/A, broadcast and incorporate 4-6 inches deep before planting, <b>Option 3:</b> Use 2.0 lb/100 gal of solution and 0.5 pt/plant as a transplant solution. | pentachloro<br>-nitrobenzene<br>(PCNB) | AP  | 12  | Н   |
| In add | ition, Ranman 400SC c   | an be used in the following ways, see label for additional instruc   | ctions.                                |     |     |     |
| 21     | Ranman 400SC            | <b>Option 1:</b> 12.9 to 25.75 fl oz/A use as a transplant soil drench <b>Option 2:</b> 20.0 fl oz/A use incorporated into the soil  | cyazofamid                             | 0   | 0   | L   |

# **Downy Mildew**

Downy Mildew can cause serious losses if left uncontrolled. Symptoms include light green, chlorotic spots on the upper leaf surface. During periods of high humidity, grayish white spores may develop on the underside of leaves. High humidity, fog, drizzling rains, and heavy dew favor disease development. Optimum conditions for disease development are night temperatures of 46-61°F for 4 or more successive nights, and day temperature ~75°F or lower. Control related weeds and avoid overhead irrigation. Initiate fungicide applications prior to the onset of disease symptoms and continue as long as weather conditions favor disease development. Rotate and/or tank mix chlorothalonil 6F with one of the following fungicides. Rotate between fungicides with different modes of action.

| Code     | Product Name                        | Product Rate                    | Active Ingredient(s)             | PHI          | REI          | Bee |
|----------|-------------------------------------|---------------------------------|----------------------------------|--------------|--------------|-----|
|          | (*=Restricted Use)                  |                                 | _                                | ( <b>d</b> ) | ( <b>h</b> ) | TR  |
| M05      | chlorothalonil 6F (not labeled      | 1.5 pt/A                        | chorothalonil                    | 7            | 12           | N   |
|          | for collards, kale, and kohlrabi)   |                                 |                                  |              |              |     |
| 11       | azoxystrobin 2.08F                  | 6.0 to 15.5 fl oz/A             | azoxystrobin                     | 0            | 4            | N   |
| 11       | Cabrio 20EG                         | 12.0 to 16.0 oz/A               | pyraclostrobin                   | $0/3^{2}$    | 12           | N   |
| 21       | Ranman 400SC                        | 2.75 fl oz/A                    | cyazofamid                       | 0            | 0            | L   |
| 40       | Revus 2.08F                         | 8.0 fl oz/A                     | mandipropamid                    | 1            | 4            |     |
| 40 + 45  | Zampro 5.25SC                       | 14.0 fl oz/A                    | dimethomorph + ametoctradin      | 0            | 12           |     |
| 40 + 49  | Orondis Ultra 2.33SC                | 5.5 to 8.0 fl oz/A              | mandipropamid + oxathiapiprolin  | 1            | 4            |     |
| 43       | Presidio 4SC                        | 3.0 to 4.0 fl oz/A              | fluopicolide                     | 2            | 12           | L   |
| 49+M05   | Orondis Opti                        | 1.75 to 2.5 pt/A                | oxathiapiprolin + chlorothalonil | 7            | 12           | N   |
| P07      | Aliette 80WDG                       | 3.0 to 5.0 lb/A (every 14 d)    | fosetyl-Al                       | 3            | 12           | N   |
| P07      | Phosphite                           | 1.0 to 3.0 qt/A                 | phosphite                        | 0            | 4            | N   |
| Actigard | is a plant defense activator.       | · -                             |                                  | •            | •            |     |
|          | olications 7-10 d after thinning an | d reapply every 7 d for a total | of 4 applications per season.    |              |              |     |
| P01      | Actigard 50WG                       | 1.0 oz/A                        | acibenzolar-S-methyl             | 7            | 12           | N   |

#### F. Cole Crops

# Leaf Spots (Caused by Alternaria and Pseudocercosporella)

Leaf Spots can cause serious losses if left uncontrolled. Leaf Spots caused by *Alternaria* and *Pseudocercosporella* are favored by long extended periods of cool, wet weather and favored by rain, heavy dews, and overhead irrigation. Symptoms of *Alternaria* spp. include yellow, dark brown to black circular leaf spots with target like, concentric rings. *Pseudocercospora capsallae*, also known as White Leaf Spot, causes tannish-white, irregular, or roundish spots develop on infected leaves, especially near leaf tips and edges, spots later become ash-gray to white with a brownish margin and sometimes have a yellowish halo. Initiate fungicide applications prior to the onset of disease symptoms and continue as long as weather conditions favor disease development. Rotate and/or tank mix chlorothalonil 6F at 1.5 pt/A with one of the following fungicides.

| Code      | Product Name  | Product Rate         | Active Ingredient(s)                            | PHI        | REI | Bee |  |  |  |  |
|-----------|---|----------------------|---|------------|-----|-----|--|--|--|--|
|           | (*=Restricted Use)  |                      | _   | (d)        | (h) | TR  |  |  |  |  |
| Tank mix  | Tank mix one of the following with chlorothalonil at the first sign of disease and continue every 7-10 days. Rotate between |                      |   |            |     |     |  |  |  |  |
| fungicide | fungicides with different modes of action as long as conditions favor disease development.                                  |                      |   |            |     |     |  |  |  |  |
| M01       | copper (OMRI) <sup>1</sup>  | at labeled rates     | copper  | 0          | 48  | N   |  |  |  |  |
| 3 + 9     | Inspire Super 2.82EW  | 16.0 to 20.0 fl oz/A | difenoconazole + cyprodinil                     | 7          | 12  |     |  |  |  |  |
| 3 + 11    | Quadris Top 1.67SC  | 12.0 to 14.0 fl oz/A | difenoconazole + azoxystrobin                   | 1          | 12  |     |  |  |  |  |
| 4 + M05   | Ridomil Gold Bravo 76WP   | 1.5 lb/A             | mefenoxam + chlorothalonil - <b>not labeled</b> | 7          | 48  | N   |  |  |  |  |
|           |   | (14-day schedule)    | for collards, kale, and kohlrabi                |            |     |     |  |  |  |  |
| 7         | Endura 70W <sup>2</sup>   | 6.0 to 9.0 oz/A      | boscalid  | $0/14^{1}$ | 12  |     |  |  |  |  |
| 7         | Fontelis 1.67SC   | 14.0 to 30.0 fl oz/A | penthiopyrad                                    | 0          | 12  | L   |  |  |  |  |
| 7 + 11    | Priaxor 4.17SC  | 6.0 to 8.2 fl oz/A   | fluxapyroxad + pyraclostrobin                   | 3          | 12  | N   |  |  |  |  |
| 9 + 12    | Switch 62.5WG   | 11.0 to 14.0 oz/A    | cyprodinil + fludioxonil                        | 7          | 12  | L   |  |  |  |  |
| 49+M05    | Orondis Opti  | 1.75 to 2.5 pt/A     | oxathiapiprolin + chlorothalonil                | 7          | 12  | N   |  |  |  |  |
| 11        | Cabrio 20EG <sup>3</sup>  | 12.0 to 16.0 oz/A    | pyraclostrobin                                  | 0/32       | 12  | N   |  |  |  |  |

<sup>&</sup>lt;sup>1</sup>There are several OMRI listed copper-based products; see labels for specifics. Copper applications may help suppress some fungal pathogens in organic production systems.

#### White Mold

| Code        | Product Name   | Product Rate                | Active Ingredient(s)                           | PHI        | REI          | Bee |  |  |  |
|-------------|--|-----------------------------|--|------------|--------------|-----|--|--|--|
|             | (*=Restricted Use)   |                             |  | (d)        | ( <b>h</b> ) | TR  |  |  |  |
| Apply Cor   | Apply Contans 5.3WG 3-4 months prior to the onset of disease to allow the active agent to reduce inoculum levels of sclerotia in the |                             |  |            |              |     |  |  |  |
|             |  |                             | low before seeding cole crops to avoid untreat | ted sclere | otia in lo   | wer |  |  |  |
| soil layers | from infesting the upper soil lay  | er. See label for specifics |  |            |              |     |  |  |  |
| 44          | Contans 5.3WG (OMRI)   | 2.0 to 4.0 lb/A             | Coniothyrium minitans                          |            |              | N   |  |  |  |
| Alternativ  | vely, during seasons when soils  | remain wet for an exten     | ded period of time apply one of the followir   | ng preve   | ntativel     | y:  |  |  |  |
| 7           | Endura 70W   | 6.0 to 9.0 oz/A             | boscalid                                       | $0/14^{1}$ | 12           |     |  |  |  |
| 7           | Fontelis 1.67SC  | 16.0 to 30.0 fl oz/A        | penthiopyrad                                   | 0          | 12           | L   |  |  |  |

<sup>&</sup>lt;sup>1</sup>See Endura label for specific recommendations.

#### Yellows (Fusarium)

Use resistant varieties when possible and practice long crop rotations.

<sup>&</sup>lt;sup>2</sup>See Endura label for specific recommendations.

<sup>&</sup>lt;sup>3</sup>For Cabrio, PHI=0 d for broccoli, Brussels sprouts, cabbage, tight-heading varieties of Chinese cabbage, cauliflower, and kohlrabi, and PHI=3 d for collards and kale.

# **Cucumbers**

For earlier cucumber production and higher, more concentrated yields, use gynoecious varieties. A gynoecious plant produces a high percentage of female flowers and fruit. To produce pollen, 1 to 15% of pollinator must be planted and seed companies add this seed to the gynoecious variety. Both pickling and slicing gynoecious varieties are available. Parthenocarpic cucumbers that produce fruit without pollination are also available for protected culture and field production.

## **Recommended Varieties**

|            |                      |      | F1 <sup>2</sup> | Type <sup>3</sup> | Use <sup>4</sup> | Reported Disease Resistance <sup>5</sup> |            |            |                       |              |     |     |     |      |
|------------|----------------------|------|-----------------|-------------------|------------------|--|------------|------------|-----------------------|--------------|-----|-----|-----|------|
| Type       | Variety <sup>1</sup> | Days |                 |                   |                  | Scab<br>(Ccu)                            | PM<br>(Px) | AN<br>(Co) | DM <sup>6</sup> (Pcu) | ALS<br>(Psl) | CMV | WMV | ZMV | PRSV |
| Standard   | Bristol              | 54   | Yes             | Gyn               | F                | X  | X          | X          |                       | X            | X   | X   | X   | X    |
| Slicing    | Dasher II            | 58   | Yes             | Gyn               | F                | X  | X          | X          |                       | X            | X   |     |     |      |
| Varieties  | Dominator            | 55   | Yes             | Gyn               | F                | X  | X          | X          |                       | X            | X   |     |     |      |
|            | General Lee          | 66   | Yes             | Gyn               | F                | X  | X          |            |                       |              | X   |     |     |      |
|            | Intimidator          | 53   | Yes             | Gyn               | F                | X  | X          | X          |                       | X            | X   |     |     |      |
|            | Mongoose             | 55   | Yes             | Gyn               | F                | X  | X          | X          |                       | X            | X   | X   | X   | X    |
|            | Speedway             | 56   | Yes             | Gyn               | F                | X  | X          | X          |                       | X            | X   |     |     |      |
|            | Stonewall            | 53   | Yes             | Gyn               | F                | X  | X          | X          |                       | X            | X   |     |     |      |
|            | SV4719CS             | 56   | Yes             | Gyn               | F                | X  | X          | X          | X                     | X            |     |     | X   |      |
|            | Thunder              | 58   | Yes             | Gyn               | F                | X  | X          | X          |                       | X            | X   |     | X   |      |
| Slicers    | Suyo Long            | 61   | No              | Mon               | F                |  | X          |            |                       |              |     |     |     |      |
| Long Types | Tasty Green          | 52   | Yes             | Mon               | F                |  | X          |            |                       |              |     |     |     |      |
| Pickles    | Bernstein            | 52   | Yes             | Parth             | MHP              | X  | X          |            |                       |              |     |     |     |      |
|            | Bowie                | 51   | Yes             | Parth             | MP               | X  | X          |            |                       |              |     |     |     |      |
|            | Citadel              | 52   | Yes             | Gyn               | HMP              | X  | X          | X          | X                     | X            | X   |     |     |      |
|            | Eureka               | 57   | Yes             | Mon               | HF               | X  | X          | X          |                       | X            | X   | X   |     | X    |
|            | Expedition           | 50   | Yes             | Gyn               | MP               | X  | X          | X          |                       | X            | X   |     |     |      |
|            | Jackson              | 52   | Yes             | Gyn               | HMFP             | X  | X          | X          |                       | X            | X   |     |     |      |
|            | Supr.                |      |                 |                   |                  |  |            |            |                       |              |     |     |     |      |
|            | Lennon               | 51   | Yes             | Parth             | MPH              | X  | X          |            |                       |              |     |     |     |      |
|            | Liszt                | 51   | Yes             | Parth             | MP               | X  | X          |            |                       |              |     |     |     |      |
|            | Logan                | 51   | Yes             | Gyn               | MP               | X  | X          | X          |                       | X            | X   |     |     |      |
|            | Max Pack             | 57   | Yes             | Mon               | FH               | X  | X          | X          |                       | X            | X   | X   | X   | X    |
|            | Peacemaker           | 52   | Yes             | Gyn               | MHP              | X  | X          | X          | X                     | X            | X   |     |     |      |
|            | Puccini              | 50   | Yes             | Parth             | HMFP             | X  | X          | X          |                       | X            | X   |     |     |      |
|            | Rubenstein           | 51   | Yes             | Parth             | MP               | X  | X          |            |                       |              |     |     |     |      |
|            | SV7140CN             | 50   | Yes             | Gyn               | MP               | X  | X          | X          |                       | X            | X   |     |     |      |
|            | SVCN6404             | 52   | Yes             | Gyn               | MHP              | X  | X          | X          | X                     | X            | X   |     |     |      |
|            | Vlaspik              | 51   | Yes             | Gyn               | MP               | X  | X          | X          |                       | X            | X   |     |     |      |
|            | V5016                | 49   | Yes             | Parth             | MHP              | X  | X          |            |                       |              |     |     |     |      |
|            | V5025                | 49   | Yes             | Parth             | MHP              | X  | X          |            |                       |              |     |     |     |      |
|            | V5031                | 49   | Yes             | Parth             | MHP              | X  | X          |            |                       |              |     |     |     |      |
| Protected  | Corinto              | 48   | Yes             | Parth             | F                | X  |            |            |                       |              | X   |     |     |      |
| Culture /  | Cucapa               | 48   | Yes             | Parth             | F                |  | X          | t          |                       |              | X   |     |     |      |
| High       | Excelsior            | 50   | Yes             | Parth             | F                | X  | X          |            |                       |              | X   |     |     |      |
| Tunnels    | Lisboa               | 60   | Yes             | Parth             | F                | X  |            |            |                       |              |     |     |     |      |
| 1 unners   | Picolino             | 45   | Yes             | Parth             | F                |  | X          |            |                       |              | X   |     |     |      |
|            | Rocky                | 46   | Yes             | Parth             | F                | X  | X          |            |                       |              |     |     |     |      |
|            | Socrates             | 52   | Yes             | Parth             | F                | X  | X          |            |                       |              |     |     |     |      |

<sup>&</sup>lt;sup>1</sup>Listed alphabetically within type.

<sup>&</sup>lt;sup>2</sup>Hybrid.

<sup>&</sup>lt;sup>3</sup>Gyn=Gynoecious or mostly female flowers; 5-15% of a monoecious pollinizer variety added; Mon=Monoecious type with female and male flowers; Parth=Parthenocarpic type that sets fruit without pollination.

<sup>&</sup>lt;sup>4</sup>F=Fresh Market, P=Processing (pickling), H=Hand harvest multiple times, M=Machine harvest once.

<sup>&</sup>lt;sup>5</sup>X=high or intermediate level of resistance to Scab, PM=Powdery Mildew, AN=Anthracnose, DM=Downy Mildew,

ALS=Angular Leaf Spot, CMV=Cucumber Mosaic Virus, WMV=Watermelon Mosaic Virus, ZMV=Zucchini Yellows Mosaic Virus, PRSV=Papaya Ring Spot Virus.

<sup>&</sup>lt;sup>6</sup>Only varieties with some resistance to Downy Mildew are noted with an X.

#### **Recommended Nutrients Based on Soil Tests**

In addition to using the table below, check the suggestions on rate, timing, and placement of nutrients in your soil test report and chapter B Soil and Nutrient Management. Your state's soil test report recommendations and/or your farm's nutrient management plan supersede recommendations found below.

|                        | Ū        | Soi | l Phospl                      | orus Le       | evel         | So  | il Potas         | sium Le       | vel          |                                   |  |  |
|------------------------|----------|-----|-------------------------------|---------------|--------------|-----|------------------|---------------|--------------|-----------------------------------|--|--|
|                        |          | Low | Med                           | High<br>(Opt) | Very<br>High | Low | Med              | High<br>(Opt) | Very<br>High |                                   |  |  |
| Cucumbers <sup>1</sup> | N (lb/A) |     | P <sub>2</sub> O <sub>5</sub> | (lb/A)        | . –          |     | K <sub>2</sub> O | (lb/A)        |              | Nutrient Timing and Method        |  |  |
| Cucumbers              | 80-150   | 150 | 100                           | 50            | $0^{2}$      | 200 | 150              | 100           | $0^{2}$      | Total nutrient recommended        |  |  |
|                        | 25-50    | 125 | 75                            | 25            | $0^{2}$      | 175 | 125              | 75            | $0^{2}$      | Broadcast and disk-in             |  |  |
|                        | 25       | 25  | 25                            | 25            | 0            | 25  | 25               | 25            | 0            | Band place with planter           |  |  |
|                        | 25-75    | 0   | 0                             | 0             | 0            | 0   | 0                | 0             | 0            | Sidedress when vines begin to run |  |  |

For plasticulture, fertilization rates are based on a standard row spacing of 6 ft.

# **Fertigation Schedule Examples**

This table provides examples of fertigation schedules based on two common scenarios - sandy coastal plain soils and heavier upland soils. It should be modified according to specific soil tests and base fertility.

| Fertigation recommendation    | ons for 125 lb | N and 125    |                 | 9 »F            |              |                  | <u> </u>         |                  |  |
|-------------------------------|----------------|--------------|-----------------|-----------------|--------------|------------------|------------------|------------------|--|
| For soils with organic matter | content less   | than 2% or c | oarse texture   | and low to m    | edium or def | icient K         |                  |                  |  |
|                               |                |              | Nitrogen        | l               |              | Potash           |                  |                  |  |
| Pre-plant (lb/A) <sup>3</sup> |                |              | 25              |                 |              | 50               |                  |                  |  |
|                               |                |              | N               | N               | N            | K <sub>2</sub> O | K <sub>2</sub> O | K <sub>2</sub> O |  |
| Stage and Description         | Weeks          | Days         | lb/day          | lb/week         | lb/stage     | lb/day           | lb/week          | lb/stage         |  |
| 1 Early vegetative            | 1              | 1-7          | 0.5             | 3.5             | 3.5          | 0.4              | 2.8              | 2.8              |  |
| 2 Late vegetative             | 2-3            | 8-14         | 0.9             | 6.3             | 12.6         | 0.7              | 4.9              | 9.8              |  |
| 3 Fruiting and harvest        | 4-7            | 15-42        | 1.4             | 9.8             | 39.2         | 0.9              | 6.3              | 25.2             |  |
| 4 Later harvest <sup>4</sup>  | 8-10           | 43-70        | 0.9             | 6.3             | 18.9         | 0.6              | 4.2              | 12.6             |  |
| Fertigation recommendation    | ons for 75 lb  | N and 50 lb  | $K_20^{1,2}$    |                 |              |                  |                  |                  |  |
| For soils with organic matter | content grea   | ter than 2%  | or fine texture | e and high or o | optimum K    |                  |                  |                  |  |
|                               |                |              | Nitrogen        | l               |              | Potash           |                  |                  |  |
| Pre-plant (lb/A) <sup>3</sup> |                |              | 50              |                 |              | 50               |                  |                  |  |
|                               |                |              | N               | N               | N            | K <sub>2</sub> O | K <sub>2</sub> O | K <sub>2</sub> O |  |
| Stage and Description         | Weeks          | Days         | lb/day          | lb/week         | lb/stage     | lb/day           | lb/week          | lb/stage         |  |
| 1 Early vegetative            | 1              | 1-7          | 1               | 7               | 7            | 1                | 7                | 7                |  |
| 2 Late vegetative             | 2-3            | 8-14         | 1.5             | 10.5            | 21           | 1.6              | 11.2             | 22.4             |  |
| 3 Fruiting and harvest        | 4-7            | 15-42        | 2.2             | 15.4            | 61.6         | 2.2              | 15.4             | 61.6             |  |
| 4 Later harvest <sup>4</sup>  | 8-10           | 43-70        | 1.7             | 11.9            | 35.7         | 1.6              | 11.2             | 33.6             |  |

<sup>&</sup>lt;sup>1</sup>Rates are based on 7,260 linear bed ft/A (6 ft bed spacing). If beds are closer or wider, fertilizer rates should be adjusted proportionally. Drive rows should not be used in acreage calculations (see section C 3. Fertigation). <sup>2</sup>Base overall application rate on soil test recommendations. <sup>3</sup>Applied under plastic mulch to effective bed area using modified broadcast method. <sup>4</sup>For extended harvest after 10 weeks continue fertigation at this rate.

# **Plant Tissue Testing**

Plant tissue testing can be a valuable tool to assess crop nutrient status during the growing season, to aid with inseason fertility programs or to evaluate potential deficiencies or toxicities. Critical cucumber tissue test values for most recently matured leaves at first bloom are: N 3.5-6 %, P 0.3-0.6 %, K 1.6-3.0 %, Ca 2-4 %, Mg 0.5-0.7% and S 0.3-0.8%. For additional nutrients and other growth stages consult with a tissue testing laboratory or this weblink at the University of Florida: <a href="https://edis.ifas.ufl.edu/publication/ep081">https://edis.ifas.ufl.edu/publication/ep081</a>.

# **Seed Treatment**

Seed should be treated; check with your seed company and see Disease Control below.

# **Planting Dates**

Direct seeding starts late-April in warmer, southern areas and after May 10 in PA and other cool areas. Successive plantings can be made through early August. Container-grown plug plants are started 3 weeks ahead of transplanting. On plastic mulch, planting starts when daily mean temperatures have reached 60°F (16°C). First

<sup>&</sup>lt;sup>1</sup>Sulfur (S) at a rate of 25-30 lb/A is recommended for most soils.

<sup>&</sup>lt;sup>2</sup>In VA, crop replacement values of 25 lb/A of P<sub>2</sub>O<sub>5</sub> and 50 lb/A of K<sub>2</sub>O are recommended on soils testing Very High.

transplanting dates vary from April 10 in southern regions to June 1 in northern areas. Early plantings should be protected from winds with row covers or rye windbreaks.

## **Spacing**

<u>Slicers</u>: Space rows 3-4 ft apart with plants 9-12 inches apart. Seeding rate: apart with plants 9-12 inches apart for direct seeding bare ground. For plasticulture, space beds 6-8 feet apart and seed or transplant 1- 2 rows per bed, 9-12 inches apart in the row.

<u>Machine Harvest Pickles</u>: Research and field data have shown that 55,000-65,000 plants/A is the optimum population for yield and quality. Parthenocarpic pickles are being used more widely in the region. These are planted to achieve 22,000 to 30,000 plants/A.

Hand Harvest Pickles: Space rows 3-4 ft apart with plants 6-8 inches apart. Seeding rate: 1.5-2 lb/A.

### **Mulching and Fumigation**

Plastic mulch laid on moist soil before field planting conserves moisture and increases soil temperature and early and total yield. Various widths of plastic are available; choose one that works with your production system and equipment. Fumigation will be necessary when there is a history of soil-borne diseases in the field; several fumigants can be used on cucumber depending on what the predominant pests are (see section E 1.5. Soil Fumigation). Fumigation also aids in the control of weeds. Fumigant and mulch should be applied to well-prepared planting beds; check the fumigant label for the plant-back period that must be adhered to for crop safety. Plastic should be laid immediately over the fumigated soil. Fumigation alone may not provide satisfactory weed control under plastic. Black plastic can be used without a herbicide to provide control of most weeds.

Fertilizer must be applied during bed preparation. At least 50% of the N should be in the nitrate (NO<sub>3</sub><sup>-</sup>) form. Drip (trickle) irrigation is recommended for plastic mulch systems and tape is laid at the same time as mulch. Foil and highly reflective mulches can be used to repel aphids that transmit viruses in fall-planted (after July 1) cucurbits. Direct seeding through the mulch is recommended for maximum virus protection; transplants should not be used with foil mulches. Also, an herbicide is not necessary.

Cucumbers also have been successfully grown in no-till systems on cover crop mulch.

## **Irrigation**

Cucumbers require irrigation for best yield and quality. During flowering and fruiting water use can be over 0.25 inches/day and water deficit during this period will have the greatest negative impact on yield and fruit quality. A balance must be struck, however, between maintaining adequate moisture for fruiting while minimizing wetness in the canopy and on the soil surface which promotes fruit rots and Downy Mildew.

#### **Trellising**

Fresh market slicer cucumbers and pickles may be produced on trellises which may result in 2-3 times greater average yield than in non-trellised fields. Trellising is the preferred system in high tunnels. Trellising incurs a higher cost than growing cucumbers on the ground, but it has the following benefits:

- 1. Improved fruit quality, particularly with respect to color and shape (no yellow "ground spot").
- 2. More effective control of many diseases and insects.
- 3. Less damage to vines resulting in a longer harvest season.
- 4. More consistent and thorough harvesting resulting in fewer jumbos and culls.
- 5. Easier harvesting than ground grown cucumbers.

Erect the trellis so that it is 6 ft high with a top (No. 8) and bottom (No. 12) wire and plastic twine or netting tied between the two wires at each plant. Posts or poles should be no more than 15 ft apart and the top wire should be very taut. An additional brace between posts may be required when the fruit load becomes heavy. In high tunnels, wires are stretched at the height desired and plastic twine is used to train plants. Training the main stem is required until it reaches and extends over the top wire. Pruning lateral runners near the base of the plant will result in higher yields. The first 4-6 lateral runners that appear should be removed. Other runners above this point should be allowed to run. Single stem systems are often used in high tunnels.

#### **Pollination**

Honey bees, squash bees, bumble bees and other wild bees are important for proper cucumber pollination and fruit set. In high tunnels bumble bees are particularly effective. Populations of pollinating insects may be adversely

#### F. Cucumbers

affected by insecticides applied to flowers or weeds in bloom. Apply insecticides only in the evening hours or wait until bloom is completed before application (see also section A 12. Pollination). Follow all label requirements for pollinator protection. Bee Toxicity ratings are available in the insecticide tables that follow.

## **Parthenocarpic Cucumbers**

Parthenocarpic cucumbers do not require pollination to set fruit. They will be nearly seedless or have unformed seeds. They should be isolated from seeded cucumber types to increase productivity and maintain the seedless nature. Parthenocarpic types should be considered when bee activity is limited such as in high tunnels, under row covers, or in very early plantings.

#### **Season Extension**

Low Tunnel Cucumber Production Cucumbers for early production may be successfully grown in high tunnels, in low tunnels with perforated clear plastic row covers, or using floating row covers. Use plastic mulch and trickle irrigation as discussed above. The following field system - similar to that used for early sweet corn - is also successful: A modified bedshaper is used to form a ridge on each side of the plant row, leaving a suitable area for planting. A 36-inch wide piece of embossed clear plastic is then used to cover the plant row, leaving a 5-6 inch high space between the planted row and the plastic cover. It is estimated that temperatures may be increased 10-20°F depending on time of planting and sunlight availability and intensity.

High Tunnel Cucumber Production Cucumbers are a potentially profitable crop for spring and fall production within a high tunnel. Cucumbers mature in approximately half the length of time required for tomato ripening. Cucumbers are also amenable to vertical trellising which increases production and quality. High tunnel cucumber varieties are often parthenocarpic (requiring no pollenizers) although gynoecious varieties can also be used (with pollenizers). Cucumbers can be established by direct seeding or transplanting. Space plants 12-18 inches apart inrow on 42-48 inch bed centers. High tunnel varieties can remain unpruned, though pruning can reduce pest infestation and improve marketable yield. If pruning is done, the lower laterals (suckers) should be pruned on the bottom 2 ft leaving 1 or 2 stems per plant to trellis. More information on relative planting and harvesting dates is available in section A 9 High Tunnels in the General Production Recommendations chapter.

<u>Greenhouse Production</u> Varieties are usually parthenocarpic varieties bred specifically for the lower light conditions of fall, winter, and early spring. European "English" or "Dutch" types and Asian types are available. Hydroponic nutrient solution systems are commonly used, and cucumbers are trellised with single or double stems trained onto twine; see also section A 10. Greenhouse Production.

## **Harvest and Storage**

Cucumbers should be harvested when they have reached full size for the variety but while seeds are still soft. For slicers and manually harvested pickles, multiple harvests at 2-3 day intervals will be necessary. Machine-harvested pickles are harvested once when less than 5% have become oversized, as this produces the highest bushel yields. Size requirements of processors will also dictate schedules for machine and hand harvesting pickles.

Cucumbers can be held for 10-14 days at 50-54°F with a relative humidity of 85-90%. At 50°F and above, cucumbers ripen rapidly, with the green color changing to yellow, starting after about 10 days. The color change is accelerated if cucumbers are stored in the same room as apples, tomatoes, or other ethylene-producing crops. Cucumbers for fresh market are usually waxed to reduce moisture loss. Cucumbers are subject to chilling injury if held below 50°F for longer than about 2 days

## **Weed Control**

# THE LABEL IS THE LAW-see the Pesticide Use Disclaimer on the first page of chapter F. Recommended Herbicides

- **1.** Identify the weeds in each field and select recommended herbicides. More information is available in the "Herbicide Effectiveness on Common Weeds in Vegetables" (Table E-3) in chapter E Pest Management.
- 2. Minimize herbicide resistance development. Identify the herbicide mode of action group number and follow recommended good management practices; bolded group numbers in tables below are herbicides at higher risk for selecting resistant weed populations. Include non-chemical weed control whenever possible.

| Labeled Application Sites for Cucumbers |        |                  |                |                 |                |                  |                  |            |                  |
|---|--------|------------------|----------------|-----------------|----------------|------------------|------------------|------------|------------------|
| Herbicide                               | HRAC   | Plastic m        | ulch produc    | ction           |                |                  | Baregrou         | ınd produc | tion             |
| (*=Restricted Use)                      | group  | Soil-Appl        | ied            | Postemer        | gence          |                  |                  |            |                  |
|   | number | Under<br>Plastic | Row<br>Middles | Over<br>Plastic | Row<br>Middles | Post-<br>Harvest | Soil-<br>applied | POST       | Post-<br>harvest |
| Sandea                                  | 2      | YES              | YES            | YES             | YES            |                  | YES              | YES        |                  |
| Treflan                                 | 3      |                  | YES            |                 |                |                  |                  |            |                  |
| Curbit                                  | 3      |                  | YES            |                 |                |                  | YES              |            |                  |
| Prefar                                  | 8      | YES              | YES            |                 |                |                  | YES              |            |                  |
| Command                                 | 13     |                  | YES            |                 |                |                  | YES              |            |                  |
| Strategy                                | 3+13   |                  | YES            |                 |                |                  | YES              |            |                  |
| Select                                  | 1      |                  |                | YES             | YES            |                  |                  | YES        |                  |
| SelectMax                               | 1      |                  |                | YES             | YES            |                  |                  | YES        |                  |
| Poast                                   | 1      |                  |                | YES             | YES            |                  |                  | YES        |                  |
| Gramoxone*1                             | 22     |                  |                |                 |                | YES              |                  | YES        |                  |

<sup>&</sup>lt;sup>1</sup> Special Local Needs Label 24(c), be sure it is registered for the specific state and for the intended use.

| 1. Soil-A | 1. Soil-Applied    |               |                   |                        |              |              |  |  |
|-----------|--------------------|---------------|-------------------|------------------------|--------------|--------------|--|--|
| Group     | Product Name       | Product Rate  | Active Ingredient | Active Ingredient Rate | PHI          | REI          |  |  |
|           | (*=Restricted Use) |               |                   |                        | ( <b>d</b> ) | ( <b>h</b> ) |  |  |
| 2         | Sandea 75DF        | 0.5 to 1 oz/A | halosulfuron      | 0.023 to 0.047 lb/A    | 14           | 12           |  |  |

- **-Plasticulture**: can be applied in a band under the plastic, immediately before laying the mulch; delay seeding or transplanting for 7 days after application. Row middles: apply before or after weed emergence; apply as a shielded application to avoid contact with the crop. If weeds have emerged, use a non-ionic surfactant at 0.25% v/v or include a non-selective herbicide.
- -Bareground: apply broadcast after seeding but before crop emergence or no sooner than 7 days before transplanting.
- -Suppresses or controls vellow nutsedge and certain broadleaf weeds.
- -Sandea is an ALS inhibiting herbicide and resistant weed populations are common in the region. **Do not** use Group 2 herbicides repeatedly in the same field.
- **-Do not** apply Sandea to crops treated with a soil applied organophosphate insecticide, or use a foliar applied organophosphate insecticide within 21 days before or 7 days after a Sandea application.
- -Maximum Sandea applications per year is 2 and **do not** exceed 2 oz/A during the crop season.

|   | 11 1       |             | <u> </u>      |                   |        |
|---|------------|-------------|---------------|-------------------|--------|
| 3 | Curbit 3EC | 1 to 3 pt/A | ethalfluralin | 0.38 to 1.13 lb/A | <br>24 |
|   |            |             |               |                   |        |

- -Plasticulture row middles only: apply as a banded spray after crop emergence or transplanting. Do not soil incorporate.
- -Bareground: apply broadcast after direct-seeding but prior to crop emergence; do not use on transplanted cucumbers.
- -Controls annual grasses and certain annual broadleaf weeds, including carpetweed and pigweed sp.
- -Use lower rate for coarse-textured soils or soils with low organic matter.
- -Where overhead irrigation is available, activate Curbit with 0.5 inch of irrigation within 2 days after application; if no irrigation or rainfall occurs within 5 days of application, activity of Curbit can be reduced.
- -Available as a pre-mix herbicide Strategy. Strategy at 3 pt/A= Curbit at 26 fl oz (0.6 lb ai) and Command at 8 fl oz (0.188 lb ai)

-Maximum applications per season: not specified

3 Treflan 4EC 1 to 2 pt/A **trifluralin** 0.5 to 1 lb/A 30 12

- -Plasticulture row middles only: apply as a directed spray after emergence when plants have reached the 3 to 4 true leaf stage of growth.
- -Not labeled for bareground production. Primarily controls annual grasses with a few broadleaf weeds. -Do not use (or reduce the rate) when cold, wet soil conditions are expected, or crop injury may result. -Maximum applications per season: not specified.

| 3 + 13 | Strategy 2.1SC | 1.5 to 6 pt/A | ethalfluralin <i>plus</i> | 0.39 to 1.58 lb/A | 45 | 24 |
|--------|----------------|---------------|---------------------------|-------------------|----|----|
|        |                |               | clomazone                 |                   |    |    |

- -Plasticulture: row middles application. Bareground: apply broadcast just before planting or after planting but before crop emergence.
- -Strategy is a prepackage mixture of Curbit 3EC and Command 3ME. Refer to individual products for comments.
- -Clomazone spray or vapor drift may injure susceptible crops and other vegetation, refer to Command 3ME for comments.

-Do not apply prior to planting crop. Do not soil incorporate. Maximum applications per season: not specified.

8 Prefar 4E 5 to 6 qt/A **bensulide** 5 to 6 lb/A 45 12

- **-Plasticulture**: under plastic: apply in a band under the plastic, immediately before laying the mulch. Allow 7 day before making transplant holes to allow condensation to incorporate the herbicide. Plasticulture: row middles application is labeled.
- -Bareground: apply preemergence or pre-plant incorporated.
- -Preemergence applications should be followed by irrigation within 36 h (apply enough water to wet the soil at least 2 to 4 inches deep). Pre-plant incorporated applications should be incorporated 1 to 2 inches deep (deeper than 2 inches will result in reduced weed control). -Provides control/suppression of some annual grass weeds and some broadleaves including pigweeds, purslane, and lambsquarters. -**Do not** apply more than 6 lb ai/A per season.
- 1. Soil-Applied continued next page

#### F. Cucumbers

1. Soil-Applied - continued

| 13 | Command 3ME | 0.4 to 1 pt/A | clomazone | 0.15 to 0.375 lb/A | 30 | 12 |
|----|-------------|---------------|-----------|--------------------|----|----|

- -Plasticulture: row middles application only.
- -Bareground: apply broadcast just before planting or after planting but before crop emergence.
- -Use the lower rate when used on coarse-textured soils low in organic matter, when weed pressure is light, or to minimize herbicide carryover that could affect subsequent crops.
- -Controls annual grasses and many broadleaf weeds including common lambsquarters, velvetleaf, spurred anoda, and jimsonweed. Carpetweed, morningglory sp., pigweed sp., and yellow nutsedge will not be controlled. Higher rates will improve control (or expand number of species controlled) such as common cocklebur, common ragweed, or jimsonweed (refer to label for specific weeds and rates).
- **-WARNINGS**: Command spray *or* vapor drift may injure sensitive crops and other vegetation up to several hundred yards from the point of application. **Do not** apply adjacent to sensitive crops (see label) or vegetation, or under unfavorable wind or weather conditions. Command may limit subsequent cropping options, see the label.
- -Available as a pre-mix herbicide Strategy: Strategy at 3 pt/A= Command at 8 fl oz (0.188 lb ai) and Curbit at 26 fl oz (0.6 lb ai) -Maximum number of Command applications per year: 1.

| 2. Poste | 2. Postemergence                   |                                   |                   |                        |            |            |  |  |  |
|----------|------------------------------------|-----------------------------------|-------------------|------------------------|------------|------------|--|--|--|
| Group    | Product Name<br>(*=Restricted Use) | Product Rate                      | Active Ingredient | Active Ingredient Rate | PHI<br>(d) | REI<br>(h) |  |  |  |
| 1        | Select 2EC<br>Select Max 0.97EC    | 6 to 8 fl oz/A<br>9 to 16 fl oz/A | clethodim         | 0.094 to 0.13 lb/A     | 14         | 24         |  |  |  |
|          | Poast 1.5EC                        | 1 to 1.5 pt/A                     | sethoxydim        | 0.19 to 0.28 lb/A      | 3          | 12         |  |  |  |

- -Select 2EC: use crop oil concentrate (COC) at 1% v/v (1 gal/100 gal of spray solution). Select Max: use nonionic surfactant (NIS) at 0.25% v/v (1 gt/100 gal of spray solution). Poast: Apply with COC at 1.0% v/v.
- -The use of COC may increase the risk of crop injury when hot or humid conditions prevail. To reduce the risk of crop injury, omit additives or switch to NIS when grasses are small and soil moisture is adequate.
- -Use lower labeled rates for annual grass control and higher labeled rates for perennial grass control.
- -Yellow nutsedge, wild onion, wild garlic, and broadleaf weeds will not be controlled.
- -Controls many annual and certain perennial grasses, including annual bluegrass, but Poast is preferred for goosegrass control. For best results, treat annual grasses when they are actively growing and before tillers are present. Control may be reduced if grasses are large or under hot or dry weather conditions.
- -Repeated applications may be necessary to control certain perennial grasses. If repeat applications are necessary, allow 14 days between applications.
- **-Do not** tank mix with or apply within 2 to 3 days of any other pesticide, unless labeled, as this may increase the risk of crop injury or reduce the control of grasses.
- **-Do not** apply more than 8 fl oz of Select 2EC in a single application and **do not** exceed 32 fl oz/A for the season; **do not** apply more than 16 fl oz of Select Max in a single application and **do not** exceed 64 fl oz/A for the season.
- -Do not apply more than 1.5 pt/A Poast in a single application and do not exceed 3 pt/A for the season.
- -Rainfastness is 1 h.

| 1 | Callina Miles III |               |              |                     |    |    |  |
|---|-------------------|---------------|--------------|---------------------|----|----|--|
| 2 | Sandea 75DF       | 0.5 to 1 oz/A | halosulfuron | 0.023 to 0.047 lb/A | 14 | 12 |  |

- -Plasticulture: broadcast (over the top) or directed to row middles; broadcast for bareground.
- **-Bareground:** apply Sandea after the crop has at least 3 to 5 true leaves but before first female flowers appear and no sooner than 14 days after transplanting. If weeds have emerged, use a non-ionic surfactant at 0.25% v/v.
- -Suppresses or controls yellow nutsedge and certain broadleaf; control of weeds taller than 3 inches may not be adequate. Sandea will not control common lambsquarters or eastern black nightshade if applied postemergence; for row middle application, tank mix with a non-selective herbicide to increase spectrum of control.
- -Sandea provides both residual and postemergence control of susceptible weed species. Effective postemergence control requires an adjuvant. Sandea is an ALS inhibiting herbicide and resistant weed populations are common in the region. **Do not** use Group 2 herbicides repeatedly in the same field.
- **-Do not** apply Sandea to crops treated with a soil applied organophosphate insecticide, or use a foliar applied organophosphate insecticide within 21 days before or 7 days after a Sandea application.

-Rainfastness is 4 h. Sandea applications per year is 2 and **do not** exceed 2 oz/A during the crop season

| 22 | Gramoxone SL 2.0* | 1.95 pt/A | paraquat | 0.49 lb/A | 14 | 24 |
|----|-------------------|-----------|----------|-----------|----|----|
|    | Gramoxone SL 3.0* | 1.3 pt/A  |          |           |    |    |

- -A Supplemental Label has been approved for the use of Gramoxone 2SL or 3SL for postemergence weed control in DE, MD, NJ, PA, and VA. Row middles as a shielded application. Apply as a directed spray in a minimum of 20 gal spray mix/A to control emerged weeds between the rows after crop establishment. Include a nonionic surfactant at 0.25% v/v.
- -Use shields or hoods to prevent spray contact with the crop and low spray pressure (maximum of 30 psi) to reduce small droplets that are prone to drift. See the label for additional information and warnings.
- -Rainfastness is 30 min. A maximum of 3 applications per year are allowed.
- -Restricted-use pesticide. Only certified applicators, who successfully complete the paraquat-specific training, can mix, load or apply paraquat. Application of paraquat "under the direct supervision" of a certified applicator is no longer allowed. Required training link (http://usparaquattraining.com); certified applicators must repeat training every three years.

| 3. Postharvest |  |                                 |                   |                        |         |            |  |  |
|----------------|--|---------------------------------|-------------------|------------------------|---------|------------|--|--|
| Group          | Product Name<br>(*=Restricted Use)     | Product Rate                    | Active Ingredient | Active Ingredient Rate | PHI (d) | REI<br>(h) |  |  |
| 22             | Gramoxone SL 2.0*<br>Gramoxone SL 3.0* | 2.25 to 3 pt/A<br>1.5 to 2 pt/A | paraquat          | 0.56 to 0.75 lb/A      |         | 24         |  |  |

- -A Special Local Needs Label 24(c) has been approved for Gramoxone SL 2.0 in VA (expires 12/31/2022) and a Supplemental Label in DE for the use of both Gramoxone formulations for postharvest application to desiccate the crop.
- -Apply after the last harvest for bareground or plasticulture. Always include an adjuvant.
- -Spray coverage is essential for optimum effectiveness. See the label for additional information and warnings.
- -Rainfastness 30 min. A maximum of 2 applications for crop desiccation are allowed.
- -Restricted-use pesticide. Only certified applicators, who successfully complete the paraquat-specific training, can mix, load or apply paraquat. Application of paraquat "under the direct supervision" of a certified applicator is no longer allowed. Required training link (http://usparaquattraining.com); certified applicators must repeat training every three years.

| 4. Other | 4. Other Labeled Herbicides These products are labeled but limited local data are available; and/or are labeled but not |                   |  |  |  |  |
|----------|---|-------------------|--|--|--|--|
| recommen | recommended in our region due to potential crop injury concerns.  |                   |  |  |  |  |
| Group    | Product Name (*=Restricted Use)   | Active Ingredient |  |  |  |  |
| 14       | Aim   | carfentrazone     |  |  |  |  |

## **Insect Control**

# THE LABEL IS THE LAW-see the Pesticide Use Disclaimer on the first page of chapter F. Recommended Insecticides

## Seed and At-Plant Treatments for Seedcorn Maggot

Farmore DI-400 as a commercially applied seed treatment which contains thiamethoxam (Group 4A).

Athena\* (bifenthrin + avermectin B1, Group 3A + 6) at planting at 8.5 to 17 fl oz/A.

Verimark (cyantraniprole, Group 28) applied no earlier than 72 hours prior to planting, at 10-13.5 oz/A using infurrow spray, transplant tray drench, transplant water treatment, hill drench, or surface band.

**Note**: The use of neonicotinoid insecticides (Group 4A) at planting may help reduce seedcorn maggot populations. See also Maggots in section E 3.1. Soil Pests - Detection and Control.

**Aphids Note**: Aphids transmit multiple viruses.

| Apply o | one of the following formul | ations:   |                              |              |     |     |  |  |
|---------|-----------------------------|---|------------------------------|--------------|-----|-----|--|--|
| Group   | Product Name                | Product Rate  | Active Ingredient(s)         | PHI          | REI | Bee |  |  |
|         | (*=Restricted Use)          |   |                              | ( <b>d</b> ) | (h) | TR  |  |  |
| 1A      | Lannate LV*                 | 1.5 to 3.0 pt/A   | methomyl - melon aphid only  | 1-3          | 48  | Н   |  |  |
| 4A      | Neonicotinoid insecticides  | Neonicotinoid insecticides registered for use on Cucumbers: see table at the end of Insect Control. |                              |              |     |     |  |  |
| 4D      | Sivanto Prime or 200SL      | 21.0 to 28.0 fl oz/A  | flupyradifurone - soil       | 21           | 4   | M   |  |  |
| 4D      | Sivanto Prime or 200SL      | 7.0 to 14.0 fl oz/A   | flupyradifurone - foliar     | 1            | 4   | M   |  |  |
| 9B      | Fulfill 50WDG               | 2.75 oz/A   | pymetrozine                  | 0            | 12  | L   |  |  |
| 9B      | PQZ                         | 2.4 to 3.2 fl oz/A  | pyrifluquinazon              | 1            | 12  | L   |  |  |
| 9D      | Sefina                      | 3.0 fl oz/A   | afidopyropen                 | 0            | 12  | L   |  |  |
| 21A     | Torac                       | 17.0 to 21.0 fl oz/A  | tolfenpyrad                  | 1            | 12  | Н   |  |  |
| 28      | Exirel                      | 13.5 to 20.5 fl oz/A  | cyantraniliprole             | 1            | 12  | Н   |  |  |
| 28      | Harvanta 50SL               | 10.9 to 16.4 fl oz/A  | cyclaniliprole               | 1            | 4   | Н   |  |  |
| 28      | Verimark                    | Soil, at planting: 10 to 13.5 fl oz/A   | cyantraniliprole             | 1            | 4   | Н   |  |  |
|         |                             | Drip chemigation: 10 fl oz/A  |                              |              |     |     |  |  |
| 28 + 6  | Minecto Pro*                | 10.0 fl oz/A  | cyantraniliprole + abamectin | 7            | 12  | Н   |  |  |
| 29      | Beleaf 50SG                 | Foliar: 2.0 to 2.8 oz/A   | flonicamid                   | 0            | 12  | L   |  |  |
|         |                             | Drip: 2.8 to 4.28 oz/A  |                              |              |     |     |  |  |

**Armyworms and Cabbage Loopers** 

| Apply one of the following formulations: |                    |                 |                      |     |              |     |  |  |
|--|--------------------|-----------------|----------------------|-----|--------------|-----|--|--|
| Group                                    | Product Name       | Product Rate    | Active Ingredient(s) | PHI | REI          | Bee |  |  |
| _  | (*=Restricted Use) |                 | _                    | (d) | ( <b>h</b> ) | TR  |  |  |
| 1A                                       | Lannate LV*        | 1.5 to 3.0 pt/A | methomyl             | 1-3 | 48           | Н   |  |  |

#### F. Cucumbers

Armyworms and Cabbage Loopers - continued

| 3A      | Pyrethroid insecticides registere   | ed for use on Cucumber | rs: see table at the end of Insect Control. |   |    |   |
|---------|-------------------------------------|------------------------|---|---|----|---|
| 5       | Entrust SC (OMRI)                   | 4.0 to 8.0 fl oz/A     | spinosad                                    | 1 | 4  | M |
| 5       | Radiant SC                          | 5.0 to 10.0 fl oz/A    | spinetoram                                  | 1 | 4  | M |
| 6       | Proclaim 5SG*                       | 3.0 t0 4.8 oz/A        | emamectin benzoate                          | 7 | 12 | Н |
| 11A     | Dipel DF, others (OMRI)             | 0.5 to 2.0 lb/A        | Bacillus thuringiensis kurstaki             | 0 | 4  | N |
| 11A     | XenTari (OMRI)<br>(armyworms)       | 0.5 to 2.0 lb/A        | Bacillus thuringiensis aizawai              | 0 | 4  | N |
| 11A     | XenTari (OMRI)<br>(cabbage loopers) | 0.5 to 1.0 lb/A        | Bacillus thuringiensis aizawai              | 0 | 4  | N |
| 18      | Intrepid 2F                         | 4.0 to 10.0 fl oz/A    | methoxyfenozide                             | 3 | 4  | L |
| 22      | Avaunt 30WDG, Avaunt eVo            | 2.5 to 6.0 oz/A        | indoxacarb                                  | 3 | 12 | Н |
| 28      | Coragen 1.67SC                      | 3.5 to 7.5 fl oz/A     | chlorantraniliprole - soil and foliar       | 1 | 4  | L |
| 28      | Exirel (armyworms)                  | 7.0 to 13.5 fl oz/A    | cyantraniliprole                            | 1 | 12 | Н |
| 28      | Exirel (cabbage loopers)            | 10.0 to 17.0 fl oz/A   | cyantraniliprole                            | 1 | 12 | Н |
| 28      | Verimark                            | 6.75 to 13.5 fl oz/A   | cyantraniliprole                            | 1 | 4  | Н |
| 28      | Harvanta 50SL                       | 10.9 to 16.4 fl oz/A   | cyclaniliprole                              | 1 | 4  | Н |
| 28 + 4A | Voliam Flexi                        | 4.0 to 7.0 oz/A        | chlorantraniliprole + thiamethoxam          | 1 | 12 | Н |
| 28 + 6  | Minecto Pro*                        | 5.5 to 10.0 fl oz/A    | cyantraniliprole + abamectin                | 7 | 12 | Н |

#### **Cucumber Beetles**

Cucumber beetles can transmit bacterial wilt; however, losses from this disease vary greatly between fields and varieties. Pickling cucumbers grown in high-density rows for once-over harvesting can compensate for at least 10% stand losses. On farms with a history of bacterial wilt control adult beetles before they feed extensively on the cotyledons and first true leaves. If foliar insecticides are used, begin spraying shortly after plant emergence and repeat weekly if new beetles continue to invade fields. Treatments may be required until vines begin to run (usually about 3 weeks after plant emergence). Seeds pretreated with a neonicotinoid seed treatment such as Farmore DI-400 should provide up to 14 days of control of cucumber beetle, otherwise, apply one of the following formulations:

| Apply one of the following formulations: |  |   |   |     |     |     |  |  |
|--|--|---|---|-----|-----|-----|--|--|
| Group                                    | Product Name   | Product Rate  | Active Ingredient(s)                      | PHI | REI | Bee |  |  |
|  | (*=Restricted Use)   |   |   | (d) | (h) | TR  |  |  |
| 1A                                       | Lannate LV*  | 1.5 to 3.0 pt/A   | methomyl                                  | 1-3 | 48  | Н   |  |  |
| 1A                                       | Sevin XLR Plus   | 1.0 qt/A  | carbaryl                                  | 3   | 12  | Н   |  |  |
| 3A                                       | Pyrethroid insecticides registered for use on Cucumbers: see table at the end of Insect Control. |   |   |     |     |     |  |  |
| 4A                                       | Neonicotinoid insecticides   | s registered for use on Cucumbers:                              | : see table at the end of Insect Control. |     |     |     |  |  |
| 28                                       | Exirel   | 20.5 fl oz/A  | cyantraniliprole                          | 1   | 12  | Н   |  |  |
| 28                                       | Verimark   | Soil, at planting: 13.5 fl oz/A<br>Drip chemigation: 10 fl oz/A | cyantraniliprole                          | 1   | 4   | Н   |  |  |
| 28                                       | Harvanta 50SL  | 10.9 to 16.4 fl oz/A  | cyclaniliprole                            | 1   | 4   | Н   |  |  |

#### **Cutworms** See also section E 3.1. Soil Pests - Detection and Control.

| Apply one of the following formulations: |  |                 |          |     |     |    |  |  |
|--|--|-----------------|----------|-----|-----|----|--|--|
| Group                                    | Product Name Product Rate Active Ingredient(s) PHI REI   |                 |          | Bee |     |    |  |  |
| _  | (*=Restricted Use)   |                 | _        | (d) | (h) | TR |  |  |
| 1A                                       | Lannate LV* (variegated cutworm)   | 1.5 pt/A        | methomyl | 1   | 48  | Н  |  |  |
| 1A                                       | Lannate LV* (granulate cutworm)  | 1.5 to 3.0 pt/A | methomyl | 1-3 | 48  | Н  |  |  |
| 3A                                       | Pyrethroid insecticides registered for use on Cucumbers: see table at the end of Insect Control. |                 |          |     |     |    |  |  |

### Leafminers

| Apply on | Apply one of the following formulations:  |                     |                            |     |     |     |  |  |  |  |
|----------|---|---------------------|----------------------------|-----|-----|-----|--|--|--|--|
| Group    | Product Name  | Product Rate        | Active Ingredient(s)       | PHI | REI | Bee |  |  |  |  |
|          | (*=Restricted Use)  |                     |                            | (d) | (h) | TR  |  |  |  |  |
| 3A       | Pyrethroid insecticides registered for use on Cucumbers: see table at the end of Insect Control.    |                     |                            |     |     |     |  |  |  |  |
| 4A       | Neonicotinoid insecticides registered for use on Cucumbers: see table at the end of Insect Control. |                     |                            |     |     |     |  |  |  |  |
| 5        | Entrust SC (OMRI)   | 6.0 to 8.0 fl oz/A  | spinosad                   | 1   | 4   | M   |  |  |  |  |
| 5        | Radiant SC  | 6.0 to 10.0 fl oz/A | spinetroram                | 1   | 4   | M   |  |  |  |  |
| 6        | Agri-Mek SC*  | 1.75 to 3.5 fl oz/A | abamectin                  | 7   | 12  | Н   |  |  |  |  |
| 6 + 3A   | Athena*   | 13.5 to 17 fl oz/A  | bifenthrin + avermectin B1 | 7   | 12  | Н   |  |  |  |  |
| 17       | Trigard 75WSP   | 2.66 oz/A           | cyromazine                 | 0   | 12  | Н   |  |  |  |  |

Leafminers - continued next page

Leafminers - continued

| 28     | Coragen 1.67SC | 3.5 to 7.5 fl oz/A   | chlorantraniliprole - soil   | 1 | 4  | L |
|--------|----------------|----------------------|------------------------------|---|----|---|
| 28     | Coragen 1.67SC | 5.0 to 7.5 fl oz/A   | chlorantraniliprole - foliar | 1 | 4  | L |
| 28     | Exirel         | 13.5 to 20.5 fl oz/A | cyantraniliprole             | 1 | 12 | Н |
| 28     | Verimark       | 6.75 to 13.5 fl oz/A | cyantraniliprole             | 1 | 4  | Н |
| 28     | Harvanta 50SL  | 10.9 to 16.4 fl oz/A | cyclaniliprole               | 1 | 4  | Н |
| 28 + 6 | Minecto Pro*   | 5.5 to 10.0 fl oz/A  | cyantraniliprole + abamectin | 7 | 12 | Н |

## **Melonworms and Pickleworms**

|         | Apply one of the following formulations. When using foliar materials, make one treatment prior to fruit set, and then treat weekly. Check the label for additional instructions when using soil or drip applications. |                      |                                    |              |              |     |  |  |  |  |
|---------|---|----------------------|------------------------------------|--------------|--------------|-----|--|--|--|--|
| Group   | Product Name  | Product Rate         | Active Ingredient(s)               | PHI          | REI          | Bee |  |  |  |  |
| _       | (*=Restricted Use)  |                      | _                                  | ( <b>d</b> ) | ( <b>h</b> ) | TR  |  |  |  |  |
| 1A      | Lannate LV*   | 1.5 to 3.0 pt/A      | methomyl                           | 1-3          | 48           | Н   |  |  |  |  |
| 1A      | Sevin XLR Plus  | 0.5 to 1.0 qt/A      | carbaryl                           | 3            | 12           | Н   |  |  |  |  |
| 3A      | Pyrethroid insecticides registered for use on Cucumbers: see table at the end of Insect Control.  |                      |                                    |              |              |     |  |  |  |  |
| 5       | Entrust SC (OMRI)   | 4.0 to 8.0 fl oz/A   | spinosad                           | 1            | 4            | M   |  |  |  |  |
| 5       | Radiant SC  | 5.0 to 10.0 fl oz/A  | spinetoram                         | 1            | 4            | M   |  |  |  |  |
| 6       | Proclaim 5SG*   | 3.0 to 4.8 oz/A      | emamectin benzoate                 | 7            | 12           | Н   |  |  |  |  |
| 18      | Intrepid 2F   | 4.0 to 10.0 fl oz/A  | methoxyfenozide                    | 3            | 4            | L   |  |  |  |  |
| 22      | Avaunt 30WDG, Avaunt eVo  | 2.5 to 6.0 oz/A      | indoxacarb                         | 3            | 12           | Н   |  |  |  |  |
| 28      | Coragen 1.67SC  | 3.5 to 7.5 fl oz/A   | chlorantraniliprole - soil         | 1            | 4            | L   |  |  |  |  |
| 28      | Coragen 1.67SC  | 2.0 to 3.5 fl oz/A   | chlorantraniliprole - foliar       | 1            | 4            | L   |  |  |  |  |
| 28      | Exirel  | 7. 0 to 13.5 fl oz/A | cyantraniliprole                   | 1            | 12           | Н   |  |  |  |  |
| 28      | Verimark  | 5.0 to 10.0 fl oz/A  | cyantraniliprole                   | 1            | 4            | Н   |  |  |  |  |
| 28      | Harvanta 50SL   | 10.9 to 16.4 fl oz/A | cyclaniliprole                     | 1            | 4            | Н   |  |  |  |  |
| 28 + 4A | Durivo  | 10.0 to 13.0 fl oz/A | thiamethoxam + chlorantraniliprole | 30           | 12           | Н   |  |  |  |  |
| 28 + 4A | Voliam Flexi  | 4.0 to 7.0 oz/A      | thiamethoxam + chlorantraniliprole | 1            | 12           | Н   |  |  |  |  |
| 28 + 6  | Minecto Pro*  | 5.5 to 10.0 fl oz/A  | cyantraniliprole + abamectin       | 7            | 12           | Н   |  |  |  |  |

#### **Mites**

Mite infestations generally begin around field margins and grassy areas. **Do not mow or maintain field margins and grassy areas after midsummer since this forces mites into the crop**. Local infestations can be spot-treated. Begin treatment when 10-15% of the crown leaves are infested early in the season, or when 50% of the terminal leaves are infested later in the season. **Note**: Continuous use of carbaryl or a pyrethroid may result in mite outbreaks.

| Apply on | Apply one of the following formulations: |                      |                              |     |     |     |  |  |  |  |
|----------|--|----------------------|------------------------------|-----|-----|-----|--|--|--|--|
| Group    | Product Name                             | Product Rate         | Active Ingredient(s)         | PHI | REI | Bee |  |  |  |  |
|          | (*=Restricted Use)                       |                      |                              | (d) | (h) | TR  |  |  |  |  |
| 6        | Agri-Mek SC*                             | 1.75 to 3.5 fl oz/A  | abamectin                    | 7   | 12  | Н   |  |  |  |  |
| 6 + 3A   | Athena*                                  | 13.5 to 17 fl oz/A   | avermectin B1 + bifenthrin   | 7   | 12  | Н   |  |  |  |  |
| 10B      | Zeal Miticide                            | 2.0 to 3.0 oz/A      | etoxazole                    | 7   | 12  | L   |  |  |  |  |
| 20B      | Kanemite 15SC                            | 31.0 fl oz/A         | acequinocyl                  | 1   | 12  | L   |  |  |  |  |
| 20D      | Acramite 50WS                            | 0.75 to 1.0 lb/A     | bifenazate                   | 3   | 12  | M   |  |  |  |  |
| 21A      | Magister SC                              | 24.0 to 36.0 fl oz/A | fenazaquin                   | 3   | 12  | Н   |  |  |  |  |
| 21A      | Portal                                   | 2.0 pt/A             | fenpyroximate                | 1   | 12  | L   |  |  |  |  |
| 23       | Oberon 2SC                               | 7.0 to 8.5 fl oz/A   | spiromesifen                 | 7   | 12  | M   |  |  |  |  |
| 28 + 6   | Minecto Pro*                             | 5.5 to 10.0 fl oz/A  | cyantraniliprole + abamectin | 7   | 12  | Н   |  |  |  |  |

**Thrips** 

| T III IPS                                |   |                         |                      |     |              |     |  |  |  |
|--|---|-------------------------|----------------------|-----|--------------|-----|--|--|--|
| Apply one of the following formulations: |   |                         |                      |     |              |     |  |  |  |
| Group                                    | Product Name  | Product Rate            | Active Ingredient(s) | PHI | REI          | Bee |  |  |  |
|  | (*=Restricted Use)  |                         | _                    | (d) | ( <b>h</b> ) | TR  |  |  |  |
| 3A <sup>1</sup>                          | Pyrethroid insecticides registered for use on Cucumbers: see table at the end of Insect Control.    |                         |                      |     |              |     |  |  |  |
| 4A <sup>2</sup>                          | Neonicotinoid insecticides registered for use on Cucumbers: see table at the end of Insect Control. |                         |                      |     |              |     |  |  |  |
| 5  | Entrust SC (OMRI)   | 6.0 to 8.0 fl oz/A      | spinosad             | 1   | 4            | M   |  |  |  |
| 5  | Radiant SC  | 6.0 to 10.0 fl oz/A     | spinetroram          | 1   | 4            | M   |  |  |  |
| 21A                                      | Torac   | 21.0 fl oz/A            | tolfenpyrad          | 1   | 12           | Н   |  |  |  |
| 28                                       | Harvanta 50SL   | 10.9 to 16.4 fl oz/A    | cyclaniliprole       | 1   | 4            | Н   |  |  |  |
| 29                                       | Beleaf 50SG   | Foliar: 2.0 to 2.8 oz/A | flonicamid           | 0   | 12           | L   |  |  |  |
|  |   | Drip: 2.8 to 4.28 oz/A  |                      |     |              |     |  |  |  |

<sup>&</sup>lt;sup>1</sup>Resistance concerns with western flower thrips <sup>2</sup>Resistance concerns with tobacco thrips

#### F. Cucumbers

| Group 3A Pyrethro         | Group 3A Pyrethroid Insecticides Registered for Use on Cucumbers   |   |     |            |     |  |  |  |  |  |
|---------------------------|--|---|-----|------------|-----|--|--|--|--|--|
|                           | Apply one of the following formulations (check if the product label lists the insect you intend to spray; the label is the law): |   |     |            |     |  |  |  |  |  |
| Product Name              | Product Rate   | Active Ingredient(s)                                | PHI | REI        | Bee |  |  |  |  |  |
| (*=Restricted Use)        |  |   | (d) | <b>(h)</b> | TR  |  |  |  |  |  |
| Asana XL*                 | 5.8 to 9.6 fl oz/A   | esfenvalerate                                       | 3   | 12         | Н   |  |  |  |  |  |
| Baythroid XL*             | 0.8 to 2.8 fl oz/A   | beta-cyfluthrin                                     | 0   | 12         | Н   |  |  |  |  |  |
| Brigade 2EC*, others      | 2.6 to 6.4 fl oz/A   | bifenthrin  | 3   | 12         | Н   |  |  |  |  |  |
| Danitol 2.4EC*            | 10.67 to 16.0 fl oz/A  | fenpropathrin                                       | 7   | 24         | Н   |  |  |  |  |  |
| Declare*                  | 1.02 to 1.54 fl oz/A   | gamma-cyhalothrin                                   | 1   | 24         | Н   |  |  |  |  |  |
| Hero EW*                  | 4.0 to 10.3 fl oz/A  | zeta-cypermethrin + bifenthrin                      | 3   | 12         | Н   |  |  |  |  |  |
| Lambda-Cy 1EC*, others    | 2.56 to 3.84 fl oz/A   | lambda-cyhalothrin                                  | 1   | 24         | Н   |  |  |  |  |  |
| Mustang Maxx*             | 1.28 to 4.0 fl oz/A  | zeta-cypermethrin                                   | 1   | 12         | Н   |  |  |  |  |  |
| Permethrin 3.2EC*, others | 4.0 to 8.0 fl oz/A   | permethrin  | 0   | 12         | Н   |  |  |  |  |  |
| Tombstone*, others        | 0.8 to 2.8 fl oz/A   | cyfluthrin  | 0   | 12         | Н   |  |  |  |  |  |
| Warrior II*               | 1.28 to 1.92 fl oz/A   | lambda-cyhalothrin                                  | 1   | 24         | Н   |  |  |  |  |  |
| Combo products containing | a pyrethroid   |   |     |            |     |  |  |  |  |  |
| Athena*                   | 7.0 to 17.0 fl oz/A  | bifenthrin + avermectin B1 (Group 6)                | 7   | 12         | Н   |  |  |  |  |  |
| Besiege*                  | 6.0 to 9.0 fl oz/A   | lambda-cyhalothrin + chlorantraniliprole (Group 28) | 1   | 24         | Н   |  |  |  |  |  |
| Endigo ZC*                | 4.0 to 4.5 fl oz/A   | lambda-cyhalothrin + thiamethoxam (Group 4A)        | 1   | 24         | Н   |  |  |  |  |  |
| Gladiator*                | 19.0 fl oz/A   | zeta-cypermethrin + abamectin (Group 6)             | 7   | 12         | Н   |  |  |  |  |  |
| Savoy EC*                 | 6.0 to 12.9 fl oz/A  | bifenthrin + acetamiprid (Group 4A)                 | 7   | 12         | Н   |  |  |  |  |  |

| Group 4A Neoi          | nicotinoid Insect       | icides Registered for Use on Cucumbers                         |                |         |     |
|------------------------|-------------------------|--|----------------|---------|-----|
| Apply one of the follo | wing formulations (chec | k if the product label lists the insect you intend to spray; t | the label is t | he law) | :   |
| Product Name           | Product Rate            | Active Ingredient(s)   | PHI            | REI     | Bee |
| (*=Restricted Use)     |                         |  | (d)            | (h)     | TR  |
| Actara 25WDG           | 1.5 to 5.5 oz/A         | thiamethoxam   | 0              | 12      | Н   |
| Platinum 75SG          | 1.66 to 3.67 oz/A       | thiamethoxam   | 30             | 12      | Н   |
| Admire Pro             | 7.0 to 10.5 fl oz/A     | imidacloprid - soil  | 21             | 12      | Н   |
| Assail 30SG            | 2.5 to 5.3 oz/A         | acetamiprid  | 0              | 12      | M   |
| Belay 2.13SC           | 9.0 to 12.0 fl oz/A     | clothianidin - soil/drip                                       | 21             | 12      | Н   |
| Belay 2.13SC           | 3.0 to 4.0 fl oz/A      | clothianidin - foliar (note: PHI: do not make application      | see note       | 12      | Н   |
|                        |                         | after 4 <sup>th</sup> true leaf has unfolded)                  |                |         |     |
| Scorpion 35SL          | 9.0 to 10.5 fl oz/A     | dinotefuran - soil/drip  | 21             | 12      | Н   |
| Scorpion 35SL          | 2.0 to 7.0 fl oz/A      | dinotefuran - foliar   | 1              | 12      | Н   |
| Venom 70SG             | 5.0 to 7.5 oz/A         | dinotefuran - soil/drip  | 21             | 12      | Н   |
| Venom 70SG             | 1.0 to 4.0 oz/A         | dinotefuran - <b>foliar</b>                                    | 1              | 12      | Н   |
| Combo products cont    | aining a neonicotinoid  |  |                |         |     |
| Durivo                 | 10.0 to 13.0 fl oz/A    | thiamethoxam + chlorantraniliprole (Group 28)                  | 30             | 12      | Н   |
| Endigo ZC*             | 4.0 to 4.5 fl oz/A      | thiamethoxam + lambda-cyhalothrin (Group 3A)                   | 1              | 24      | Н   |
| Savoy EC*              | 6.0 to 12.9 fl oz/A     | acetamiprid + bifenthrin                                       | 7              | 12      | Н   |
| Voliam Flexi           | 4.0 to 7.0 oz/A         | thiamethoxam + chlorantraniliprole (Group 28)                  | 1              | 12      | Н   |

## **Disease Control**

# THE LABEL IS THE LAW-see the Pesticide Use Disclaimer on the first page of chapter F. Recommended Fungicides

## **Nematode Control**

See sections E 1.5. Soil Fumigation and E 1.6. Nematode Control, or apply one of the following:

| Code | Product Name       | Product Rate  | Active        | PHI          | REI | Bee |
|------|--------------------|---|---------------|--------------|-----|-----|
|      | (*=Restricted Use) |   | Ingredient(s) | ( <b>d</b> ) | (h) | TR  |
| 1A   | Vydate L*          | 1.0 to 2.0 gal/A Incorporate into top 2-4 inches of soil, <i>OR</i> | oxamyl        | 1            | 48  | Н   |
|      |                    | 2.0 to 4.0 pt/A apply 2 w after planting and repeat 2-3 w later.    |               |              |     |     |
| 7    | Velum Prime        | 6.5 to 6.84 fl oz/A   | fluopyram     | 0            | 12  |     |
|      | 4.16SC             |   |               |              |     |     |
|      | Nimitz 4EC         | 3.5 to 5.0 pt/A Incorporate or drip-apply 7 d before planting       | fluensulfone  | n/a          | 12  | N   |

### **Seed Treatment**

Check if seed has been treated with an insecticide and fungicide. If it has not been treated, use a mixture of Thiram 480DP (4.5 fl oz/100 lb seed) and an approved commercially available insecticide.

## Damping-off caused by Pythium, Phytophthora, and Rhizoctonia

| Code      | Product Name   | Product Rate                                       | Active Ingredient(s) | PHI | REI | Bee |  |  |  |  |
|-----------|--|--|----------------------|-----|-----|-----|--|--|--|--|
|           | (*=Restricted Use)   |  | _                    | (d) | (h) | TR  |  |  |  |  |
| Apply one | Apply one of the following at-planting (see label for application methods and restrictions): |  |                      |     |     |     |  |  |  |  |
| Phytophth | Phytophthora and Pythium root rot  |  |                      |     |     |     |  |  |  |  |
| 4         | Ridomil Gold 4SL <sup>1</sup>  | 1.0 to 2.0 pt/A                                    | mefenoxam            | 5   | 48  | N   |  |  |  |  |
| 4         | Ultra Flourish 2E <sup>1</sup>   | 2.0 to 4.0 pt/A                                    | mefenoxam            | 5   | 48  | N   |  |  |  |  |
| 4         | MetaStar 2E AG <sup>1</sup>  | 4.0 to 8.0 pt/A                                    | metalaxyl            | AP  | 48  | N   |  |  |  |  |
| Phytophth | ora, Pythium, and Rhizo  | octonia root rot                                   |                      |     |     |     |  |  |  |  |
| 4 + 11    | Uniform 3.66SE   | 0.34 fl oz/1000 ft row. Avoid direct seed contact, | mefenoxam +          | AP  | 0   | N   |  |  |  |  |
|           |  | which may cause delayed emergence.                 | azoxystrobin         |     |     |     |  |  |  |  |
| Rhizocton | ia root rot  |  |                      |     |     |     |  |  |  |  |
| 11        | azoxystrobin 2.08F   | 0.40 to 0.80 fl oz/1000 ft row                     | azoxystrobin         | 1   | 4   | N   |  |  |  |  |
| Pythium r | oot rot only   |  |                      |     |     |     |  |  |  |  |
| 28        | Previcur Flex 6F   | 1.2 pt/A in transplant water, drip irrigation, or  | propamocarb          | 2   | 12  | N   |  |  |  |  |
|           |  | direct spray at base of plant and soil             | hydrochloride        |     |     |     |  |  |  |  |

<sup>&</sup>lt;sup>1</sup>To determine the amount of Ridomil Gold, Ultra Flourish or MetaStar needed per acre, use the following calibration formula for changing from broadcast to band application: [Band width (ft) / row spacing (ft)] x broadcast rate (lb/A) = Amount needed lb/A.

## **Bacterial and Fungal Diseases**

### **Angular Leaf Spot**

Resistant varieties should be used when possible (see table Recommended Varieties). At first sign of disease, apply the labeled rates of fixed copper plus mancozeb. Some copper-based products are OMRI listed and can be used in organic production systems to help suppress Angular leaf spot and some fungal diseases. Repeat every 7 days. To minimize the spread of disease, avoid working in field while foliage is wet.

#### **Anthracnose**

Resistant varieties should be used when possible (see table Recommended Varieties). Begin fungicide applications when vines begin to run, or earlier if symptoms are detected. Alternate chlorothalonil or mancozeb with other effective fungicides every 7 days. Fungicides with a high risk for resistance development such as FRAC code 11 fungicides that do not come in a mix with another fungicide active ingredient that is effective on Anthracnose, should be tank-mixed with a protectant fungicide. Use at least the minimum labeled rate of each fungicide in the tank-mix. **Do not** apply FRAC code 11 fungicides more than 4 times total per season. **Do not** apply FRAC code 11 fungicides if resistance exists in the area: use fungicides with a different FRAC code instead.

| Code       | Product Name  | Product Rate                       | Active Ingredient(s)                 | PHI      | REI      | Bee    |  |  |  |
|------------|---|------------------------------------|--------------------------------------|----------|----------|--------|--|--|--|
|            | (*=Restricted Use)                                  |                                    |                                      | (d)      | (h)      | TR     |  |  |  |
| Under LIC  | Under LIGHT or MODERATE disease pressure ALTERNATE: |                                    |                                      |          |          |        |  |  |  |
| M05        | chlorothalonil 6F                                   | 1.5 to 2.0 pt/A                    | chlorothalonil                       | 0        | 12       | N      |  |  |  |
| WITH a T   | ANK MIX the following fung                          | icide PLUS mancozeb 75DF 2.0       | to 3.0 lb/A OR chlorothalonil 6F 2.0 | ) to 3.0 | pt/A:    |        |  |  |  |
| 1          | Topsin M WSB  | 0.5 lb/A                           | thiophanate-methyl                   | 1        | 24       | N      |  |  |  |
| Under HI   | GH disease pressure, TANK-M                         | IIX one of the following fungicion | des WITH chlorothalonil 6F 2.0 to 3  | 3.0 pt/A | :        |        |  |  |  |
| 3 + 11     | Quadris Top 1.67SC <sup>1</sup>                     | 12.0 to 14.0 fl oz/A               | difenoconazole + azoxystrobin        | 1        | 12       |        |  |  |  |
| 7 + 11     | Merivon 2.09SC <sup>2</sup>                         | 5.5 fl oz/A                        | fluxapyroxad + pyraclostrobin        | 0        | 12       | N      |  |  |  |
| 7 + 11     | Pristine 38WG <sup>2</sup>                          | 18.5 oz/A                          | boscalid + pyraclostrobin            | 0        | 12       |        |  |  |  |
| 11         | azoxystrobin 2.08F <sup>1,3</sup>                   | 11.0 to 15.5 fl oz/A               | azoxystrobin                         | 1        | 4        | N      |  |  |  |
| 11         | Cabrio 20EG <sup>2</sup>                            | 12.0 to 16.0 fl oz/A               | pyraclostrobin                       | 0        | 12       | N      |  |  |  |
| AND ROT    | TATE with a TANK-MIX of the                         | he following fungicide PLUS ma     | ncozeb 75DF 2.0 to 3.0 lb/A OR ch    | lorotha  | lonil 6F | 2.0 to |  |  |  |
| 3.0 pt/A e | every 7 days  | _                                  |                                      |          |          |        |  |  |  |
| 1          | Topsin M WSB  | 0.5 lb/A                           | thiophanate-methyl                   | 1        | 24       | N      |  |  |  |

<sup>&</sup>lt;sup>1</sup>Do not apply near apples, see label.

<sup>&</sup>lt;sup>2</sup>Tank mixes of additives, adjuvants, and/or other products may result in crop injury.

<sup>&</sup>lt;sup>3</sup>Do not tank mix with crop oil concentrates, methylated spray oil, or silicon adjuvants. Do not tank mix with Malathion, Thiodan, Lannate, MPede, or Botran.

#### F. Cucumbers

#### **Bacterial Wilt**

Controlling striped and spotted cucumber beetles is essential for preventing bacterial wilt. See preceding "Cucumber Beetle" section under Insect Control for specific recommendations. Insecticide applications made at seeding may not prevent beetle damage all season; additional foliar insecticide applications may be necessary.

Belly Rot (Rhizoctonia)

| Code     | Product Name  | Product Rate         | Active Ingredient(s) | PHI          | REI          | Bee |  |  |  |  |
|----------|---|----------------------|----------------------|--------------|--------------|-----|--|--|--|--|
|          | (*=Restricted Use)  |                      |                      | ( <b>d</b> ) | ( <b>h</b> ) | TR  |  |  |  |  |
| Apply at | Apply at the 1 to 3 leaf stage. Make a 2 <sup>nd</sup> application 10-14 d later or just prior to vine tip-over (whichever occurs first): |                      |                      |              |              |     |  |  |  |  |
| 11       | azoxystrobin 2.08F <sup>1,2</sup>   | 11.0 to 15.5 fl oz/A | azoxystrobin         | 1            | 4            | N   |  |  |  |  |

<sup>&</sup>lt;sup>1</sup>Do not tank mix with crop oil concentrates, methylated spray oil, or silicon adjuvants. Do not tank mix with Malathion, Thiodan, Lannate, MPede, or Botran.

#### **Cottony Leak** (*Pythium*) - See also Damping-off

At planting, apply mefenoxam (Ridomil Gold 4SL, Ultra Flourish 2E) or metalaxyl (MetaStar 2E AG).

## **Downy Mildew**

The pathogen does not overwinter, but introduction to the region can occur early in the year. Newly developed cultivars with resistance or tolerance should be planted where available (see table Recommended Varieties). Even when using resistant cultivars, a good fungicide program is important. However, fungicide efficacy may vary, as strains of the pathogen may vary between seasons.

Scout fields beginning at plant emergence. Strains of Downy Mildew that infect one cucurbit crop may not affect cucumber. Unnecessary fungicide application can be avoided by not spraying until disease is predicted in the region on cucumber. Begin sprays when vines run or earlier if disease occurrence is predicted for the region (check the Cucurbit Downy Mildew Forecasting website at <a href="https://cdm.ipmpipe.org">https://cdm.ipmpipe.org</a>). Once the disease has become established in an area, new plantings should receive an application of Ranman, or Previour Flex at the 1-3 leaf stage. Preventative applications are much more effective than applications made after disease is detected. In addition, spray programs that include fungicides with several different modes of action (FRAC codes) are more effective than programs with one mode of action. For example, alternate Ranman (Code 21) PLUS Gavel (Codes M03 + 22), with Orondis Ultra (Codes 49 + 40) PLUS chlorothalonil (Code M05). Follow all fungicide label precautions in order to reduce the chance of resistance development.

| Code       | Product Name                | Product Rate                                     | Active Ingredient(s)             | PHI          | REI          | Bee |
|------------|-----------------------------|--|----------------------------------|--------------|--------------|-----|
|            | (*=Restricted Use)          |  | _                                | ( <b>d</b> ) | ( <b>h</b> ) | TR  |
| The follow | wing are the most effective | products. Sprays should be applied               | on a 7-day schedule.             |              |              |     |
| Under sev  | vere disease conditions spi | ay interval may be reduced IF the la             | bel allows.                      |              |              |     |
| ALWAYS     |                             | with a protectant fungicide (listed be           | elow):                           |              |              |     |
| 49 + 40    | Orondis Ultra 2.33SC        | 5.5 to 8.0 fl oz/A                               | oxathiapiprolin + mandipropamid  | 0            | 4            |     |
| 49+M05     | Orondis Opti                | 1.75 to 2.5 pt/A                                 | oxathiapiprolin + chlorothalonil | 0            | 12           |     |
| 21         | Ranman 400SC                | 2.10 to 2.75 fl oz/A ( <b>do not apply</b>       | cyazofamid                       | 0            | 12           | L   |
|            |                             | with copper; see label for details) <sup>1</sup> |                                  |              |              |     |
| 28         | Previcur Flex 6F            | 1.2 pt/A   | propamocarb hydrochloride        | 2            | 12           | N   |
| 43         | Presidio 4SC                | 4.0 fl oz/A (caution: pathogen is                | fluopicolide                     | 2            | 12           | L   |
|            |                             | now less sensitive to Presidio)                  | _                                |              |              |     |
| M05+22     | Zing! 4.9SC                 | 36.0 fl oz/A contains protectant                 | chlorothalonil + zoxamide        | 0            | 12           | N   |
| M05+27     | Ariston 42SC                | 1.9 to 3.0 pt/A contains protectant              | chlorothalonil + cymoxanil       | 3            | 12           |     |
| M03+22     | Gavel 75DF                  | 1.5 to 2.0 lb/A contains protectant              | mancozeb + zoxamide              | 5            | 48           |     |
| 11 + 27    | Tanos 50DF                  | 8.0 oz/A   | famoxadone + cymoxanil           | 3            | 12           |     |
| 27         | Curzate 60DF                | 3.2 to 5.0 oz/A                                  | cymoxanil                        | 3            | 12           | N   |
| 40         | Forum 4.17SC                | 6.0 fl oz/A                                      | dimethomorph                     | 0            | 12           | N   |
| 40 + 45    | Zampro 525SC                | 14.0 fl oz/A                                     | dimethomorph + ametoctradin      | 0            | 12           |     |
| 22         | Elumin 4SC                  | 8.0 fl oz/A                                      | ethaboxam                        | 2            | 12           |     |
| 29         | Omega 500F                  | 12.0 to 24.0 fl oz/A                             | fluazinam                        | 7            | 12           | N   |
| TANK-M     | X WITH protectant fungi     | cides:   |                                  |              |              |     |
| M03        | mancozeb 75DF               | 2.0 to 3.0 lb/A                                  | mancozeb                         | 5            | 24           | N   |
| M05        | chlorothalonil 6F           | 1.5 to 2.0 pt/A                                  | chlorothalonil                   | 0            | 12           | N   |

<sup>&</sup>lt;sup>1</sup>Ranman should be tank mixed with an organosilicone surfactant when disease is severe, or a non-ionic surfactant or blend of organosilicone and non-ionic surfactant disease is moderate or light.

<sup>&</sup>lt;sup>2</sup>Do not apply near apples, see label.

### **Gummy Stem Blight**

Gummy Stem Blight occurs primarily in the late summer. Fungicides with a high-risk for resistance development such as Pristine (FRAC code 11) should be tank-mixed with a protectant fungicide to reduce the chances for resistance development. Use at least the minimum labeled rate for each fungicide in the tank mix. **Do not** apply FRAC code 11 fungicides more than 4 times total per season. Apply fungicides from a different FRAC code if resistance to FRAC code 11 fungicides exists in the area. Begin sprays when vines begin to run.

| Code   | Product Name                        | Product Rate                    | Active Ingredient(s)                 | PHI | REI | Bee |
|--------|-------------------------------------|---------------------------------|--------------------------------------|-----|-----|-----|
|        | (*=Restricted Use)                  |                                 |                                      | (d) | (h) | TR  |
| ALTERN | ATE one of the following for        | mulations:                      |                                      |     |     |     |
| M03    | mancozeb 75DF                       | 2.0 to 3.0 lb/A                 | mancozeb                             | 5   | 24  | N   |
| M05    | chlorothalonil 6F                   | 2.0 to 3.0 pt/A                 | chlorothalonil                       | 0   | 12  | N   |
| WITH A | TANK-MIX containing eith            | er chlorothalonil or mancozeb P | LUS one of the following fungicides: |     |     |     |
| 3      | Proline 480SC                       | 5.7 fl oz/A                     | prothioconazole                      | 7   | 12  |     |
| 3      | Rhyme 2.08SC                        | 5.0 to 7.0 fl oz/A              | flutriafol                           | 0   | 12  |     |
| 3 + 9  | Inspire Super 2.82EW                | 16.0 to 20.0 fl oz/A            | difenoconazole + cyprodinil          | 7   | 12  |     |
| 3 + 7  | Luna Experience 3.34SC <sup>1</sup> | 10.0 to 17.0 fl oz/A            | tebuconazole + fluopyram             | 7   | 12  |     |
| 9 + 12 | Switch 62.5WG                       | 11.0 to 14.0 oz/A               | cyprodinil + fludioxonil             | 1   | 12  | L   |
| 3 + 7  | Aprovia Top 1.62EC                  | 10.5 to 13.5 fl oz/A            | difenoconazole + benzovindiflupyr    | 0   | 12  |     |
| 3 + 11 | Topguard EQ 4.29SC <sup>2,3</sup>   | 5.0 to 8.0 fl oz/A              | flutriafol + azoxystrobin            | 1   | 12  |     |
| 7 + 11 | Merivon 2.09SC <sup>4</sup>         | 5.5 fl oz/A                     | fluxapyroxad + pyraclostrobin        | 0   | 12  | N   |
| 7 + 11 | Pristine 38WG <sup>4</sup>          | 12.5 to 18.5 oz/A               | boscalid + pyraclostrobin            | 0   | 12  |     |
| 7 + 12 | Miravis Prime                       | 9.2 to 11.4 fl oz/A             | pydiflumetofen + fludioxonil         | 1   | 12  |     |
| 11     | azoxystrobin 2.08F <sup>2,3,5</sup> | 11.0 to 15.5 fl oz/A            | azoxystrobin                         | 1   | 4   | N   |
| 11     | Cabrio 20EG <sup>4,5</sup>          | 12.0 to 16.0 oz/A               | pyraclostrobin                       | 0   | 12  | N   |

<sup>&</sup>lt;sup>1</sup>A mild yellowing on leaf margins is sometimes seen following application of Luna Experience in cucurbits.

## **Phytophthora Crown and Fruit Rot**

Different strategies should be used to minimize the occurrence of this disease. Rotate away from susceptible crops (such as cucurbits, peppers, lima and snap beans, eggplants, and tomatoes) for as long as possible, improve field drainage, and apply pre-plant fumigants. When conditions favor disease development apply fungicides following excellent resistance management practices. Fungicides provide suppression only. Fruit are susceptible at all growth stages and must be protected season-long.

| Code      | Product Name  | Product Rate  | Active Ingredient(s)             | PHI | REI | Bee |  |  |
|-----------|---|---|----------------------------------|-----|-----|-----|--|--|
|           | (*=Restricted Use)  |   | _                                | (d) | (h) | TR  |  |  |
| Apply one | Apply one of the following fungicides. Rotate fungicides with different FRAC codes and tank mix with a fixed copy |   |                                  |     |     |     |  |  |
| 49 + 40   | Orondis Ultra 2.33SC  | 5.5 to 8.0 fl oz/A                                  | oxathiapiprolin + mandipropamid  | 0   | 4   |     |  |  |
| 49+M05    | Orondis Opti  | 1.75 to 2.5 pt/A                                    | oxathiapiprolin + chlorothalonil | 0   | 12  |     |  |  |
| 40        | Revus 2.08F   | 8.0 fl oz/A   | mandipropamid                    | 0   | 4   |     |  |  |
| 40 + 45   | Zampro 525SC  | 14.0 fl oz/A  | dimethomorph + ametoctradin      | 0   | 12  |     |  |  |
| 22        | Elumin 4SC  | 8.0 fl oz/A   | ethaboxam                        | 2   | 12  |     |  |  |
| 43        | Presidio 4SC <sup>1</sup>   | 4.0 fl oz/A   | fluopicolide                     | 2   | 12  | L   |  |  |
| M03+22    | Gavel 75DF  | 1.5 to 2.0 lb/A                                     | mancozeb + zoxamide              | 5   | 48  |     |  |  |
| M05+22    | Zing! 4.9SC   | 36.0 fl oz/A  | chlorothalonil + zoxamide        | 0   | 12  | N   |  |  |
| 21        | Ranman 400SC  | 2.75 fl oz/A (Do not apply with                     | cyazofamid                       | 0   | 12  | L   |  |  |
|           |   | <b>copper</b> ; see label for details) <sup>2</sup> |                                  |     |     |     |  |  |
| 40        | Forum 4.17SC  | 6.0 fl oz/A   | dimethomorph                     | 0   | 12  | N   |  |  |

<sup>&</sup>lt;sup>1</sup>Presidio may also be applied through the drip irrigation (see supplemental label). Soil drench followed by drip application has given good results in some trials on crown rot caused by *Phytophthora capsici*.

<sup>&</sup>lt;sup>2</sup>Do not tank mix with crop oil concentrates, methylated spray oil, or silicon adjuvants. Do not tank mix with Malathion, Thiodan, Lannate, MPede, or Botran.

<sup>&</sup>lt;sup>3</sup>Do not apply near apples, see label.

<sup>&</sup>lt;sup>4</sup>Tank mixes of additives, adjuvants, and/or other products may result in crop injury.

<sup>&</sup>lt;sup>5</sup>azoxystrobin 2.08F and Cabrio 20EG are not recommended in MD, DE and VA due to resistance development.

<sup>&</sup>lt;sup>2</sup>Ranman should be tank mixed with an organosilicone surfactant when disease is severe, or a non-ionic surfactant or blend of organosilicone and non-ionic surfactant disease is moderate or light.

#### F. Cucumbers

### **Powdery Mildew**

Excellent resistance is available (see table Recommended Varieties). The fungus that causes cucurbit Powdery Mildew has developed resistance to high-risk fungicides. In the Eastern US, resistance to strobilurin (FRAC code 11), DMI (FRAC code 3), and SDHI (FRAC code 7) fungicides has been reported. Proper fungicide resistance management should be followed to help delay the development of resistance and minimize control failures.

Powdery Mildew generally occurs from mid-July until the end of the season. Observe plants for the presence of Powdery Mildew. If one lesion is found on the underside of 45 old leaves/A, begin the following fungicide program:

| Code   | Product Name (*=Restricted Use)     | Product Rate                      | Product Rate Active Ingredient(s)    |              | REI          | Bee<br>TR |
|--------|-------------------------------------|-----------------------------------|--------------------------------------|--------------|--------------|-----------|
| TANK   |                                     | h a protectant such as chloroth   | plonil 6F at 2.0 to 3.0 nt/A         | ( <b>d</b> ) | ( <b>h</b> ) | IK        |
|        |                                     |                                   |                                      | 1 .          |              |           |
| 50     | Vivando 2.5SC <sup>1</sup>          | 15.4 fl oz/A                      | metrafenone                          | 0            | 12           |           |
| 3 + 7  | Luna Experience 3.34SC <sup>2</sup> | 6.0 to 17.0 fl oz/A               | tebuconazole + fluopyram             | 7            | 12           |           |
| AND AI | TERNATE with a TANK M               | IX of one of the following with a | protectant such as chlorothalonil 6F | at 2.0 to    | 3.0 pt/A     | 1         |
| 3      | Proline 480SC                       | 5.7 fl oz/A                       | prothioconazole                      | 7            | 12           |           |
| 3      | Procure 480SC                       | 4.0 to 8.0 fl oz/A                | triflumizole                         | 0            | 12           | N         |
| 3      | Rally 40WSP                         | 2.5 to 5.0 oz/A                   | myclobutanil                         | 0            | 24           | N         |
| 3      | tebuconazole 3.6F                   | 4.0 to 6.0 fl oz/A                | tebuconazole                         | 7            | 12           | N         |
| 3      | Rhyme 2.08SC                        | 5.0 to 7.0 fl oz/A                | flutriafol                           | 0            | 12           |           |
| 3 + 9  | Inspire Super 2.82EW                | 16.0 to 20.0 fl oz/A              | difenoconazole + cyprodinil          | 7            | 12           |           |
| 3 + 7  | Aprovia Top 1.62EC                  | 10.5 to 13.5 fl oz/A              | difenoconazole + benzovindiflupyr    | 0            | 12           |           |
| 3 + 11 | Topguard EQ 4.29SC <sup>3,4</sup>   | 5.0 to 8.0 fl oz/A                | flutriafol + azoxystrobin            | 1            | 12           |           |
| 7 + 11 | Pristine 38WG <sup>5</sup>          | 12.5 to 18.5 oz/A                 | boscalid + pyraclostrobin            | 0            | 12           |           |
| U13    | Gatten 5EC                          | 6.0 to 8.0 fl oz/A                | flutianil                            | 0            | 12           |           |
| P05    | Regalia (OMRI)                      | 4.0 qt/A                          | Extract of Reynoutria sachalinensis  | 0            | 4            |           |
| 39     | Magister 1.6SC <sup>6</sup>         | 24.0 to 36.0 fl oz/A              | fenazaquin                           | 3            | 12           | Н         |
| 7 + 12 | Miravis Prime                       | 9.2 to 11.4 fl oz/A               | pydiflumetofen + fludioxonil         | 1            | 12           |           |
| U06    | Torino 0.85SC                       | 3.4 fl oz/A                       | cyflufenamid                         | 0            | 4            |           |

<sup>&</sup>lt;sup>1</sup>Do not mix Vivando with horticultural oils.

#### Scab

Scab typically occurs during cool periods. Excellent resistance is available in some varieties, and they should be used when possible.

| Code      | Product Name<br>(*=Restricted Use)  | Product Rate    | Active Ingredient(s) | PHI<br>(d) | REI<br>(h) | Bee<br>TR |  |  |
|-----------|---|-----------------|----------------------|------------|------------|-----------|--|--|
| Apply one | Apply one of the following as true leaves form and repeat every 5-7 days: |                 |                      |            |            |           |  |  |
| M03       | mancozeb 75DF   | 2.0 to 3.0 lb/A | mancozeb             | 5          | 24         | N         |  |  |
| M05       | chlorothalonil 6F   | 2.0 to 3.0 pt/A | chlorothalonil       | 0          | 12         | N         |  |  |

#### Viruges

The most prevalent virus in the mid-Atlantic region is WMV2, followed by PRSV, ZYMV and CMV. Use varieties with multiple virus resistance when possible (see table Recommended Varieties). Plant fields far away from existing cucurbit plantings to help reduce aphid transmission of viruses into new fields.

<sup>&</sup>lt;sup>2</sup>A mild yellowing on leaf margins is sometimes seen following application of Luna Experience in cucurbits.

<sup>&</sup>lt;sup>3</sup>Do not tank mix with crop oil concentrates, methylated spray oil, or silicon adjuvants. Do not tank mix with Malathion, Thiodan, Lannate, MPede, or Botran.

<sup>&</sup>lt;sup>4</sup>Do not apply near apples, see label.

<sup>&</sup>lt;sup>5</sup>Tank mixes of additives, adjuvants, and/or other products may result in crop injury.

<sup>&</sup>lt;sup>6</sup>Do not make more than one application per year of Magister.

## **Edamame**

Edamame (*Glycine max*) is a specialty soybean (immature soybean pod), also known as vegetable soybean, edible soybean, or sweet bean. Although edamame is the same species as the grain (field or oilseed) soybean, edamame seeds are traditionally larger and sweater.

#### **Recommended Varieties**

| Variety                               | Maturity group |
|---------------------------------------|----------------|
| Gardensoy 31                          | 3              |
| Gardensoy 41                          | 4              |
| Midori Giant                          |                |
| Besweet 292                           |                |
| VT Sweet (and other new Virginia bred | 5              |
| varieties as released)                |                |

#### **Recommended Nutrients Based on Soil Tests**

In addition to using the table below, check the suggestions on rate, timing, and placement of nutrients in your soil test report and chapter B Soil and Nutrient Management. Your state's soil test report recommendations and/or your farm's nutrient management plan supersede recommendations found below.

|         |          | S   | oil Phos                             | phorus Le     | vel          |     | Soil Pot         | assium L      | evel         |                                   |  |  |
|---------|----------|-----|--------------------------------------|---------------|--------------|-----|------------------|---------------|--------------|-----------------------------------|--|--|
|         |          | Low | Med                                  | High<br>(Opt) | Very<br>High | Low | Med              | High<br>(Opt) | Very<br>High |                                   |  |  |
| Edamame | N (lb/A) |     | P <sub>2</sub> O <sub>5</sub> (lb/A) |               |              |     | K <sub>2</sub> ( | O (lb/A)      |              | <b>Nutrient Timing and Method</b> |  |  |
|         | 0        | 100 | 60                                   | 20            | 0            | 120 | 100              | 80            | 40           | Pre-plant incorporated            |  |  |
|         | 25       |     |                                      |               |              |     |                  |               |              | At planting                       |  |  |
|         | 25       |     |                                      |               |              |     |                  |               |              | Sidedressed                       |  |  |

#### Pod characteristics

The majority of the commercial edamame cultivars are classified as "short day" in reference to the daily amount of light necessary for their flowering. Pod and seed color, size, pubescence, and number of beans per pod will vary according to the selected cultivars.

## **Maturity groups**

Like soybeans, edamame is classified in maturity groups (MG). The selection of a maturity group will depend on the planting location. Recommended maturity groups for southern parts of the region are late MG4 and early MG5. For Delaware, early and mid-MG4 are recommended. MG3 varieties are recommended for more Northern parts of the region.

## Site Selection, Optimum Soil pH

Deep or moderately deep, well drained, and fertile soils are recommended for edamame production. The optimum soil pH for edamame is between 6.0 and 6.5. Avoid fields with a history of heavy disease pressure for legume crops. Plant pathogenic nematodes and soil-borne diseases can negatively affect edamame plant performance, avoid fields with a history of soil-borne pathogens and high population of cyst nematodes.

### **Seed treatment**

Before edamame planting, it is recommended to inoculate the seeds with a nitrogen fixing bacterium (Rhizobium strain for soybean). If edamame is planted in a field with a history of soybean production, seed inoculation may not be necessary. Alternatively, if seed inoculum is not available, farmers should complement with supplemental fertilizer to meet the crop nitrogen requirements.

## Plant Bed Preparation and planting density

Plow and harrow the soil prior to planting to ensure a smooth, leveled soil bed. Plant population can vary between 52,000 and 70,000 plants per acre. There are 1,200 to 1,600 seeds in a pound of edamame seeds. Place rows 30 inches apart from center to center and plant the seeds 2 to 4 inches apart within the row, no deeper than 0.5 inches. This is equivalent to a seedling rate of 40 to 60 lb/A.

#### F. Edamame

## **Conservation Tillage**

An alternative production system for soybeans consists of the establishment of the crop with minimal disturbance of the soil and therefore, minimal soil erosion. This system is commonly known as conservation tillage. Although conservation tillage has been evaluated in soybean production, it still needs further evaluation for edamame varieties on the east coast of the U.S.

### **Irrigation**

Edamame is a relative drought-tolerant plant, which tends to respond well to irrigation. Irrigation regimens should be determined by the location's potential evapotranspiration, adjusted to the specific crop coefficient for each growing stage. More research is required to determine edamame irrigation requirements for the east coast of the U.S. Irrigation intervals in a frequency higher than every 3 to 5 days can increase the risk of plant disease. For more information about edamame irrigation management visit: <a href="https://pubs.extension.wsu.edu/edamame">https://pubs.extension.wsu.edu/edamame</a>.

## Harvesting

Harvest edamame when the pods are plump, and the beans start to touch within the pod. Whole pods are harvested when bright green, if the pods start to turn yellow, they will be considered unmarketable. Edamame can be harvested either by hand or mechanically using a snap bean harvester. Post-harvest cooling is essential to maintain product quality. The window for harvesting can be as short as 3–4 days, so frequent monitoring is paramount as plants approach maturity. Cooling may be accomplished using forced air, vacuum or hydrocooling. Edamame will retain flavor and appearance for approximately one week after harvest when properly stored.

## **Weed Control**

## THE LABEL IS THE LAW-see the Pesticide Use Disclaimer on the first page of chapter F. Recommended Herbicides

- **1.** Identify the weeds in each field and select recommended herbicides. More information is available in the "Herbicide Effectiveness on Common Weeds in Vegetables" (Table E-3) in chapter E Pest Management.
- 2. Minimize herbicide resistance development. Identify the herbicide mode of action group number and follow recommended good management practices; bolded group numbers in tables below are herbicides at higher risk for selecting resistant weed populations. Include non-chemical weed control whenever possible.

#### **Labeled Herbicides for Edamame.**

Be sure to read labels before purchase to be sure the label specifies either edamame, vegetable soybeans, or immature soybeans.

Be sure to check use rates.

| Note: There is limited local research on crop safety with the herbicides listed below. |                                    |                               |                       |  |  |  |
|--|------------------------------------|-------------------------------|-----------------------|--|--|--|
| Group  | Product Name<br>(*=Restricted Use) | Active Ingredient             | Application<br>Timing |  |  |  |
| 3  | Satellite 3.3                      | pendimethalin                 | PRE                   |  |  |  |
| 3  | Satellite HydroCap                 | pendimethalin                 | PRE                   |  |  |  |
| 7  | Lorox DF                           | linuron                       | PRE                   |  |  |  |
| 13   | Command 3ME                        | clomazone                     | PRE                   |  |  |  |
| 14   | Willowood SULFEN 4SC               | sulfentrazone                 | PRE                   |  |  |  |
| 14 + 14  | Spartan Charge                     | carfentrazone + sulfentrazone | PRE                   |  |  |  |
| 2  | Pursuit                            | imazethapyr                   | PRE / POST            |  |  |  |
| 14   | Reflex                             | fomesafen                     | PRE / POST            |  |  |  |
| 1  | Select Max                         | clethodim                     | POST                  |  |  |  |
| 2  | Raptor                             | imazamox                      | POST                  |  |  |  |
| 6  | Basagran                           | bentazon                      | POST                  |  |  |  |

## **Insect Control**

## THE LABEL IS THE LAW-see the Pesticide Use Disclaimer on the first page of chapter F. Recommended Insecticides

### **Soil Pests**

### **Seed Maggots**

Seed maggots are mostly a problem in soils high in organic matter, under moist conditions, and when cool springs delay seed germination. For the best control, plant seeds commercially treated with thiamethoxam (Cruiser 5FS or Cruiser Max), or another comparable neonicotinoid seed treatment.

## Above-ground Pests

### Bean Leaf Beetles (BLB) and Mexican Bean Beetles (MBB)

Bean leaf beetle adults, which are similar in size to spotted cucumber beetles, and Mexican bean beetle adults (copper-colored ladybeetles with black spots), and larvae (yellow with spines) chew holes in leaves, but also may cause direct injury to pods. Early control measures are recommended to reduce yield loss from defoliation and reduce population levels later in the season. Begin spraying at 20% defoliation or 2 to 3 beetles per plant.

| Apply on | ly one of the following formulations:  |   |  |              |     |    |  |  |  |
|----------|--|---|--|--------------|-----|----|--|--|--|
| Group    | Product Name   | roduct Name Product Rate Active Ingredient(s) PHI REI Bee |  |              |     |    |  |  |  |
|          | (*=Restricted Use)   |   |  | ( <b>d</b> ) | (h) | TR |  |  |  |
| 1B       | Dimethoate 400 (4EC)   | 0.5 to 1.0 pt/A   | dimethoate                                   | $0^{1}$      | 48  | Н  |  |  |  |
| 3A       | Pyrethroid insecticides registered for use on Edamame: see table at the end of Insect Control. |   |  |              |     |    |  |  |  |
| 4A       | Neonicotinoid insecticides r   | egistered for use on Edam                                 | ame: see table at the end of Insect Control. |              |     |    |  |  |  |

<sup>&</sup>lt;sup>1</sup>Mechanical Harvest only

#### Cutworms

See also section E 3.1. Soil Pests - Detection and Control.

| Apply on | Apply one of the following formulations:   |   |                     |     |              |    |  |  |  |  |
|----------|--|---|---------------------|-----|--------------|----|--|--|--|--|
| Group    | Product Name   | Product Name   Product Rate   Active Ingredient(s)   PHI   REI   Be |                     |     |              |    |  |  |  |  |
|          | (*=Restricted Use)   |   | _                   | (d) | ( <b>h</b> ) | TR |  |  |  |  |
| 1B       | Diazinon AG500*1   | 2.0 to 4.0 qt/A <sup>2</sup>  | diazinon            | 45  | 72           | Н  |  |  |  |  |
| 3A       | Pyrethroid insecticides registered for use on Edamame: see table at the end of Insect Control. |   |                     |     |              |    |  |  |  |  |
| 28       | Coragen 1.67SC   | 3.5 to 7.5 fl oz/A  | chlorantraniliprole | 1   | 4            | L  |  |  |  |  |

<sup>&</sup>lt;sup>1</sup>Broadcast just before planting and immediately incorporate into the soil.

#### Leafminers

| Apply or | ne of the following formula        | ntions:              |                              |         |            |           |
|----------|------------------------------------|----------------------|------------------------------|---------|------------|-----------|
| Group    | Product Name<br>(*=Restricted Use) | Product Rate         | Active Ingredient(s)         | PHI (d) | REI<br>(h) | Bee<br>TR |
| 1B       | Dimethoate 400                     | 0.5 to 1.0 pt/A      | dimethoate                   | 01      | 48         | Н         |
| 5        | Blackhawk 36WG <sup>2</sup>        | 2.5 to 3.3 oz/A      | spinosad                     | 3       | 4          | M         |
| 5        | Radiant SC <sup>2</sup>            | 5.0 to 8.0 fl oz/A   | spinetoram                   | 3       | 4          | M         |
| 6        | Agri-Mek SC*                       | 1.7 to 3.5 fl oz/A   | abamectin                    | 7       | 12         | Н         |
| 17       | Trigard 75WSP                      | 2.66 oz/A            | cyromazine                   | 7       | 12         | Н         |
| 28+6     | Minecto Pro*                       | 7.5 to 10.0 fl oz/A  | cyantraniliprole + abamectin | 7       | 12         | Н         |
| 28       | Exirel                             | 10.0 to 20.5 fl oz/A | cyantraniliprole - foliar    | 1       | 12         | Н         |
| 28       | Verimark                           | 6.75 to 13.5 fl oz   | cyantraniliprole - soil      | n/a     | 4          | Н         |

<sup>&</sup>lt;sup>1</sup>Mechanical Harvest only; <sup>2</sup> Control may be improved by addition of an adjuvant

### Mites

Check weekly for mites, starting throughout the summer, especially during a hot, dry season. Concentrate on the field borders and look for the early signs of white stippling at the bases of the leaves. If feeding injury is evident, press the undersides of a few damaged leaves on white paper to reveal any crushed mites. Spot-treat areas along edges of fields when white stippling along veins on the underside of leaves is first noticed. Treatment of the entire

#### F. Edamame

field is suggested if live mites are numerous (20 to 30 per leaflet) and more than 50 percent of the plants show stippling, yellowing, or defoliation. Broadspectrum insecticides (Group 1B, 3) will provide initial knockdown, but their continued use may result in outbreaks.

| Apply or | ne of the following formula     | ations:              |               |         |            |           |
|----------|---------------------------------|----------------------|---------------|---------|------------|-----------|
| Group    | Product Name (*=Restricted Use) | 8                    |               | PHI (d) | REI<br>(h) | Bee<br>TR |
| 1B       | Dimethoate 400                  | 0.5 to 1.0 pt/A      | dimethoate    | 01      | 48         | Н         |
| 6        | Agri-Mek SC*                    | 1.7 to 3.5 fl oz/A   | abamectin     | 7       | 12         | Н         |
| 20B      | Kanemite 15SC                   | 31.0 fl oz/A         | acequinocyl   | 7       | 12         | L         |
| 20D      | Acramite 50WS                   | 1.0 to 1.5 lb/A      | bifenazate    | 3       | 12         | M         |
| 20D      | Acramite 4SC                    | 16.0 to 24.0 fl oz/A | bifenazate    | 3       | 12         | M         |
| 21A      | Magister SC                     | 32.0 to 36.0 fl oz/A | fenazaquin    | 7       | 12         | Н         |
| 21A      | Portal                          | 2.0 pt/A             | fenpyroximate | 1       | 12         | L         |

<sup>&</sup>lt;sup>1</sup>Mechanical Harvest only

## Potato Leafhoppers (PLH)

PLH can cause hopperburn on leaves, which can reduce photosynthesis and yield. Seeds treated commercially with thiamethoxam (Cruiser 5FS) are protected from PLH for about 3 weeks post-planting. Sweep netting can help determine if pest densities warrant control. Treat if the number of adults plus nymphs exceeds 100 per 20 sweeps.

| Apply on | Apply one of the following formulations: |                           |  |              |     |     |  |  |  |  |
|----------|--|---------------------------|--|--------------|-----|-----|--|--|--|--|
| Group    | Product Name                             | Product Rate              | Active Ingredient(s)                         | PHI          | REI | Bee |  |  |  |  |
|          | (*=Restricted Use)                       |                           |  | ( <b>d</b> ) | (h) | TR  |  |  |  |  |
| 1A       | Lannate LV* 0.75 to 3.0 pt/A methomyl    |                           |  |              | 48  | Н   |  |  |  |  |
| 1B       | Dimethoate 400                           | 0.5 to 1.0 pt/A           | dimethoate                                   | $0^{1}$      | 48  | Н   |  |  |  |  |
| 3A       | Pyrethroid insecticides regis            | tered for use on Edamame  | e: see table at the end of Insect Control.   |              |     |     |  |  |  |  |
| 4A       | Neonicotinoid insecticides re            | egistered for use on Edam | ame: see table at the end of Insect Control. |              |     |     |  |  |  |  |
| 4D       | Sivanto Prime                            | 7.0 to 14.0 fl oz/A       | flupyradifurone                              | 7            | 4   | M   |  |  |  |  |
| 4D       | Sivanto 200SL                            | 7.0 to 10.5 fl oz/A       | flupyradifurone                              | 7            | 4   | M   |  |  |  |  |

<sup>&</sup>lt;sup>1</sup>Mechanical Harvest only

## Soybean Aphids

In our region, soybean aphids are a sporadic pest that typically occurs late in the season. The economic threshold is 250 aphids per plant through the R5 growth stage (pods), after which time plants can tolerate >1,000 aphids with no threat to yield.

| Apply on | e of the following formula  | tions:              |                              |            |            |           |  |  |
|----------|---|---------------------|------------------------------|------------|------------|-----------|--|--|
| Group    | Product Name<br>(*=Restricted Use)  | Product Rate        | Active Ingredient(s)         | PHI<br>(d) | REI<br>(h) | Bee<br>TR |  |  |
| 1A       | Lannate LV*   | 1.5 to 3.0 pt/A     | methomyl                     | see label  | 48         | Н         |  |  |
| 1B       | Dimethoate 400  | 0.5 to 1.0 pt/A     | dimethoate                   | $0^{1}$    | 48         | Н         |  |  |
| 4A       | Neonicotinoid insecticides registered for use on Edamame: see table at the end of Insect Control. |                     |                              |            |            |           |  |  |
| 4C       | Transform WG  | 0.75 to 1.0 oz/A    | sulfoxaflor                  | 7          | 24         | Н         |  |  |
| 4D       | Sivanto 200SL   | 7.0 to 10.5 fl oz/A | flupyradifurone              | 7          | 4          | M         |  |  |
| 4D       | Sivanto Prime   | 7.0 to 14.0 fl oz/A | flupyradifurone              | 7          | 4          | M         |  |  |
| 7C + 23  | Senstar   | 8.0 to 10.0 fl oz/A | pyriproxyfen + spirotetramat | 7          | 24         | L         |  |  |
| 23       | Movento   | 4.0 to 5.0 fl oz/A  | spirotetramat                | 1          | 24         | L         |  |  |
| 29       | Beleaf 50SG   | 2.8 oz/A            | flonicamid                   | 7          | 12         | L         |  |  |

<sup>&</sup>lt;sup>1</sup>Mechanical Harvest only

#### **Stink Bugs**

Sweep netting can be useful to detect stink bugs. Treatment is recommended if adults and nymphs exceed 7 per 50 sweeps during pod development.

| Apply one | Apply one of the following formulations:   |    |   |              |     |    |  |  |  |  |
|-----------|--|----|---|--------------|-----|----|--|--|--|--|
| Group     | Product Name   | 11 |   |              |     |    |  |  |  |  |
|           | (*=Restricted Use)   |    | _ | ( <b>d</b> ) | (h) | TR |  |  |  |  |
| 3A        | Pyrethroid insecticides registered for use on Edamame: see table at the end of Insect Control. |    |   |              |     |    |  |  |  |  |

### **Tarnished Plant Bugs**

Treat only if the number of adults and/or nymphs exceeds 15 per 50 sweeps from the pin pod stage until harvest.

| Apply on | Apply one of the following formulations: |                          |  |           |     |     |  |  |  |  |
|----------|--|--------------------------|--|-----------|-----|-----|--|--|--|--|
| Group    | Product Name                             | Product Rate             | Active Ingredient(s)                       | PHI       | REI | Bee |  |  |  |  |
|          | (*=Restricted Use)                       |                          |  | (d)       | (h) | TR  |  |  |  |  |
| 1A       | Lannate LV*                              | 1.5 to 3 pt/A            | methomyl                                   | see label | 48  | Н   |  |  |  |  |
| 1B       | Dimethoate 400                           | 0.5 to 1.0 pt/A          | dimethoate                                 | 01        | 48  | Н   |  |  |  |  |
| 3A       | Pyrethroid insecticides regis            | tered for use on Edamame | e: see table at the end of Insect Control. |           |     |     |  |  |  |  |
| 4C       | Transform WG                             | 1.5 to 2.25 oz/A         | sulfoxaflor                                | 7         | 24  | Н   |  |  |  |  |
| 29       | Beleaf 50SG                              | 2.8 oz/A                 | flonicamid                                 | 7         | 12  | L   |  |  |  |  |

<sup>&</sup>lt;sup>1</sup>Mechanical Harvest only

### **Thrips**

Treatments should be applied if thrips are present from cotyledon stage to when the first true leaves are established and/or when first blossoms form.

| Apply on        | Apply one of the following formulations: |                           |  |           |            |           |  |  |  |  |
|-----------------|--|---------------------------|--|-----------|------------|-----------|--|--|--|--|
| Group           | Product Name<br>(*=Restricted Use)       | Product Rate              | Active Ingredient(s)                         | PHI (d)   | REI<br>(h) | Bee<br>TR |  |  |  |  |
| 1A              | Lannate LV*                              | 1.5 to 3 pt/A             | methomyl                                     | see label | 48         | Н         |  |  |  |  |
| 3A <sup>1</sup> | Pyrethroid insecticides regis            | tered for use on Edamame  | e: see table at the end of Insect Control.   |           |            |           |  |  |  |  |
| 4A <sup>2</sup> | Neonicotinoid insecticides re            | egistered for use on Edam | ame: see table at the end of Insect Control. |           |            |           |  |  |  |  |
| 5               | Radiant SC <sup>3</sup>                  | 5.0 to 8.0 fl oz/A        | spinetoram                                   | 3         | 4          | M         |  |  |  |  |
| 5               | Blackhawk 36WG <sup>3</sup>              | 2.5 to 3.3 oz/A           | spinosad                                     | 3         | 4          | M         |  |  |  |  |

<sup>&</sup>lt;sup>1</sup>Resistance concerns with western flower thrips

#### Whiteflies

| Apply on | e of the following formulation     | ons:                       |   |            |            |           |
|----------|------------------------------------|----------------------------|---|------------|------------|-----------|
| Group    | Product Name<br>(*=Restricted Use) | Product Rate               | Active Ingredient(s)                          | PHI<br>(d) | REI<br>(h) | Bee<br>TR |
| 4A       | Neonicotinoid insecticides         | registered for use on Edan | name: see table at the end of Insect Control. |            |            |           |
| 4D       | Sivanto Prime                      | 10.5 to 14.0 fl oz/A       | flupyradifurone                               | 7          | 4          | M         |
| 4D       | Sivanto 200SL                      | 10.5 to 14.0 fl oz/A       | flupyradifurone                               | 7          | 4          | M         |
| 7C + 23  | Senstar                            | 8.0 to 10.0 fl oz/A        | pyriproxyfen + spirotetramat                  | 7          | 24         | L         |
| 21D      | Portal                             | 2.0 pt/A                   | fenpyroximate                                 | 1          | 12         | L         |
| 23       | Movento                            | 4.0 to 5.0 fl oz/A         | spirotetramat                                 | 1          | 24         | L         |
| 28       | Exirel                             | 10.0 to 20.5 fl oz/A       | cyantraniliprole - foliar                     | 1          | 12         | Н         |
| 28       | Verimark                           | 6.75 to 13.5 fl oz         | cyantraniliprole - soil                       | n/a        | 4          | Н         |
| 28       | Vantacor                           | 2.5 fl oz/A                | chlorantraniliprole (nymphs only)             | 1          | 4          | L         |

# "Worm" Pests, Including: Corn Earworms (CEW), Beet Armyworms (BAW), European Corn Borers (ECB), Yellow-Striped Armyworms, and Loopers

There are several species of lepidopteran "worm" pests that can attack beans. These pests feed on leaves and also attack pods. An action threshold of 30 larvae per 3 ft of row or about 20% defoliation is often used pre-pod. Once bean pods form, control measures are often needed weekly to protect the crop from direct damage or infestation of the pods. In processing snap beans, treat every 5-7 days if CEW catches in local blacklight traps average 20 or more per night and most corn in the area is mature. For lima beans, treat when CEW populations exceed 1 per 6 ft of row.

Note that some localized CEW, BAW and soybean looper populations have developed resistance to pyrethroids (Group 3A), and that these insecticides should be used with caution and rotated to other insecticide classes within a season

| Apply o | Apply one of the following formulations: |                              |  |           |     |     |  |  |  |  |
|---------|--|------------------------------|--|-----------|-----|-----|--|--|--|--|
| Group   | Product Name                             | Product Rate                 | Active Ingredient(s)                         | PHI       | REI | Bee |  |  |  |  |
| _       | (*=Restricted Use)                       |                              |  | (d)       | (h) | TR  |  |  |  |  |
| 1A      | Lannate LV*                              | 1.5 to 3 pt/A                | methomyl                                     | see label | 48  | Н   |  |  |  |  |
| 3A      | Pyrethroid insecticides                  | s registered for use on Edam | ame: see table at the end of Insect Control. |           | •   |     |  |  |  |  |
| 5       | Blackhawk 36WG                           | 2.2 to 3.3 oz/A              | spinosad                                     | 3         | 4   | M   |  |  |  |  |
| 5       | Radiant SC                               | 4.0 to 8.0 fl oz/A           | spinetoram - except yellow striped armyworm  | 3         | 4   | M   |  |  |  |  |

<sup>&</sup>quot;Worm" Pests - continued next page

<sup>&</sup>lt;sup>2</sup>Resistance concerns with tobacco thrips

<sup>&</sup>lt;sup>3</sup>Control may be improved by addition of an adjuvant

#### F. Edamame

"Worm" Pests - continued

| 1101111 | csis commuca               |  |   |   |    |   |
|---------|----------------------------|--|---|---|----|---|
| 11A     | XenTari, others (OMRI)     | 0.5 to 1.5 lb/A                                | Bacillus thuringiensis aizawai            | 0 | 4  | N |
| 11A     | Dipel DF, others<br>(OMRI) | 0.5 to 2.0 lb/A                                | Bacillus thuringiensis kurstaki           | 0 | 4  | N |
| 18      | Intrepid 2F                | 4.0 to16.0 fl oz/A; 10.0 to 16.0 fl oz/A (CEW) | methoxyfenozide                           | 7 | 4  | L |
| 22      | Avaunt Evo                 | 3.5 to 6.0 oz/A                                | indoxacarb (CEW, ECB only)                | 3 | 12 | Н |
| 28      | Coragen 1.67SC             | 5.0 to 7.5 fl oz/A                             | chlorantraniliprole - soil                | 1 | 4  | L |
| 28      | Coragen 1.67SC             | 3.5 to 7.5 fl oz/A                             | chlorantraniliprole - foliar              | 1 | 4  | L |
| 28      | Exirel                     | 10.0 to 20.5 fl oz/A                           | cyantraniliprole - foliar (CEW, ECB only) | 1 | 12 | Н |
| 28      | Vantacor                   | 1.2 to 2.5 fl oz/A                             | chlorantraniliprole - foliar              | 1 | 4  | L |
| 28      | Vantacor                   | 1.7 to 2.5 fl oz/A                             | chlorantraniliprole - soil                | 1 | 4  | L |

| <b>Group 3A Pyrethr</b>  | oid Insecticides R                | Group 3A Pyrethroid Insecticides Registered for Use on Edamame |     |     |     |  |  |  |  |  |  |
|--|-----------------------------------|--|-----|-----|-----|--|--|--|--|--|--|
| Apply one of the following formulations (check if the product label lists the insect you intend to spray; the label is the law): |                                   |  |     |     |     |  |  |  |  |  |  |
| Product Name   | Product Rate                      | Active Ingredient(s)   | PHI | REI | Bee |  |  |  |  |  |  |
| (*=Restricted Use)   |                                   |  | (d) | (h) | TR  |  |  |  |  |  |  |
| Asana XL**1  | 2.9 to 9.6 fl oz/A <sup>1</sup>   | esfenvalerate  | 3   | 12  | Н   |  |  |  |  |  |  |
| Brigade 2EC*, others   | 1.6 to 6.4 fl oz/A                | bifenthrin   | 3   | 12  | Н   |  |  |  |  |  |  |
| Hero EW*   | 4.0 to 10.3 fl oz/A               | zeta-cypermethrin + bifenthrin                                 | 3   | 12  | Н   |  |  |  |  |  |  |
| Lambda-Cy 1EC*, others1  | 1.92 to 3.84 fl oz/A <sup>1</sup> | lambda-cyhalothrin   | 7   | 24  | Н   |  |  |  |  |  |  |
| Mustang Maxx*1   | 1.28 to 4.0 fl oz/A <sup>1</sup>  | zeta-cypermethrin  | 1   | 12  | Н   |  |  |  |  |  |  |
| Warrior II*1   | 0.96 to 1.92 fl oz/A <sup>1</sup> | lambda-cyhalothrin   | 7   | 24  | Н   |  |  |  |  |  |  |
| Combo products containin   | g a pyrethroid                    |  |     |     |     |  |  |  |  |  |  |
| Besiege*1  | 5.0 to 8.0 fl oz/A <sup>1</sup>   | lambda-cyhalothrin + chlorantraniliprole (Group 28)            | 7   | 12  | Н   |  |  |  |  |  |  |
| Brigadier*   | 3.8 to 5.6 fl oz/A                | bifenthrin + imidacloprid (Group 4A)                           | 7   | 12  | Н   |  |  |  |  |  |  |
| Ethos XB*  | 3.4 to 8.5 fl oz/A                | bifenthrin + Bacillus amyloliquefaciens - soil                 | 3   | 12  | Н   |  |  |  |  |  |  |
| Ethos XB*  | 2.8 to 8.5 fl oz/A                | bifenthrin + Bacillus amyloliquefaciens - foliar               | 3   | 12  | Н   |  |  |  |  |  |  |
| Elevest*   | 4.8 to 9.6 fl oz/A                | bifenthrin + chlorantraniliprole (Group 28)                    | 3   | 12  |     |  |  |  |  |  |  |

<sup>&#</sup>x27;Not recommended for BAW or soybean looper due to resistance issues.

| Group 4A Neonie  | Group 4A Neonicotinoid Insecticides Registered for Use on Edamame |                                      |     |              |     |  |  |  |  |  |
|--|---|--------------------------------------|-----|--------------|-----|--|--|--|--|--|
| Apply one of the following formulations (check if the product label lists the insect you intend to spray; the label is the law): |   |                                      |     |              |     |  |  |  |  |  |
| Product Name   | Product Rate  | Active Ingredient(s)                 | PHI | REI          | Bee |  |  |  |  |  |
| (*=Restricted Use)   |   |                                      | (d) | ( <b>h</b> ) | TR  |  |  |  |  |  |
| Admire Pro   | 7.0 to 10.5 fl oz/A   | imidacloprid - soil                  | 21  | 12           | Н   |  |  |  |  |  |
| Admire Pro   | 1.2 fl oz/A   | imidacloprid - foliar                | 7   | 12           | Н   |  |  |  |  |  |
| Assail 30SG  | 2.5 to 5.3 oz/A   | acetamiprid                          | 7   | 12           | M   |  |  |  |  |  |
| Combo products contain   | Combo products containing a neonicotinoid                         |                                      |     |              |     |  |  |  |  |  |
| Brigadier*   | 3.8 to 5.6 fl oz/A  | imidacloprid + bifenthrin (Group 3A) | 7   | 12           | Н   |  |  |  |  |  |

## **Disease Control**

# THE LABEL IS THE LAW-see the Pesticide Use Disclaimer on the first page of chapter F. Recommended Fungicides

#### **Nematodes**

See sections E 1.5. Soil Fumigation and E 1.6. Nematode Control. Edamame is susceptible to soybean cyst and root-knot nematodes (among others) and crop rotation away from soybean, other legumes and root-knot susceptible crops is recommended.

### Damping-off caused by Phytophthora, Pythium and Rhizoctonia

Few seed treatments are labeled for edamame currently and most seed are sold nontreated. Edamame seed germination is typically less than soybean seed. Avoid fields where damping-off has been an issue in the past. Avoid over irrigation, wet soils, or poorly drained fields. Crop rotation to non-leguminous crops may also reduce disease levels. In-furrow applications of Uniform 3.72SE (mefenoxam + azoxystrobin) at 0.34 fl oz/1,000 ft row can be utilized in conventional plantings. See label for application details.

### **Bacterial and Fungal Diseases**

## **Bacterial Pustule/Blight**

Bacterial pustule, caused by *Xanthomonas axonopodis*, has been observed on edamame across the region, however, other bacterial diseases are possible. The disease first appears in the tops of the canopy infecting leaflets during periods of heavy dew or rainfall. Severe infections can lead to damaging defoliation which can cause sunscald on pods. In addition, pod infections are possible deeming them nonmarketable. Cultivars vary widely in their susceptibility to the disease. Cultural practices that reduce canopy moisture (such as avoiding overhead or over irrigation, planting in areas that receive full sunshine, etc.) are recommended. Applications of fixed copper may offer some suppression of disease; however, plant coverage is essential (check individual label for application details).

## Fungal Diseases (Anthracnose, Cercospora, Phomopsis/Diaporthe, Septoria)

Edamame is susceptible to several fungal diseases, similar to those seen in commercial soybean. If there is a history of soybean production on your farm, fungicide resistant isolates may be present, and it is advisable to use a tank mix of fungicides or a premix fungicide that possesses multiple mode of actions to ensure the best disease control. In general, applications should begin around flowering (R1 growth stage). Cultivar differences in susceptibility to diseases have been noted in preliminary research on edamame in the mid-Atlantic region, however, these differences not been fully documented. As with bacterial diseases, cultural practices that reduce canopy moisture are encouraged (listed in the above section).

| Code        | Product Name           | Product Rate       | Active Ingredient(s)                                | PHI | REI | Bee |
|-------------|------------------------|--------------------|---|-----|-----|-----|
|             | (*=Restricted Use)     |                    |   | (d) | (h) | TR  |
| Rotate one  | of the following FRAC  | code 7 fungicides: |   |     |     |     |
| 7           | Endura 70WG            | 6 to 11 fl oz/A    | boscalid  | 7   | 12  |     |
| 7           | Fontelis 1.67SC        | 14 to 30 fl oz/A   | penthiopyrad  | 0   | 12  | L   |
| With one of | f the following FRAC c | ode 11 fungicides: |   |     |     |     |
| 11          | Headline 2.08SC        | 6 to 9 fl oz/A     | pyraclostrobin                                      | 7   | 12  | N   |
| 11          | Aproach 2.08SC         | 6 to 12 fl oz/A    | picoxystrobin                                       | 0   | 12  | N   |
| 11          | azoxystrobin 2.08F     | 6 to 15.5 fl oz/A  | azoxystrobin  | 0   | 4   | N   |
| 3 + 7 + 11  | Revytek 3.33SC         | 8 to 15 fl oz/A    | mefentrifluconazole + fluxapyroxad + pyraclostrobin | 21  | 12  |     |

## **Eggplant**

#### **Recommended Varieties**

| Type        | Variety <sup>1,2</sup> | Days <sup>3</sup> | F14 | Color             | Calyx<br>Color | Shape          | Type     | TMV <sup>5</sup> |
|-------------|------------------------|-------------------|-----|-------------------|----------------|----------------|----------|------------------|
| Standard    | Gaudi                  | 75                | Yes | Black             | Green          | Oval Long      |          |                  |
| Market Type | Nadia                  | 70                | Yes | Black             | Green          | Oval Long      |          | X                |
| ~ ~         | Night Shadow           | 68-75             | Yes | Black             | Green          | Teardrop       |          |                  |
|             | Picasso                | 65                | Yes | Purple/Black      | Green          | Teardrop       |          |                  |
|             | Santana                | 80                | Yes | Black/Purple      | Green          | Elongated Oval |          |                  |
|             | White Star             | 55                | Yes | White             | Green          | Teardrop       |          |                  |
| Specialty   | Annina                 | 67                | Yes | Purple Variegated | Green          | Teardrop       |          |                  |
| Types       | Barbarella             | 65                | Yes | Purple            | Purple         | Round          | Sicilian |                  |
| • •         | Calliope               | 64                | Yes | Purple variegated | Green          | Oval           | Asian    |                  |
|             | Gretel                 | 55                | Yes | White             | Green          | Mini Slender   | Japanese |                  |
|             | Hansel                 | 55                | Yes | Purple            | Green          | Mini Slender   | Japanese |                  |
|             | Kermit                 | 60                | Yes | Green and White   | Green          | Mini Round     | Thai     |                  |
|             | Megal                  | 60                | Yes | Purple/Black      | Green          | Elongated Oval | Italian  | X                |
|             | Millionaire            | 55                | Yes | Black             | Purple         | Slender        | Japanese |                  |
|             | Orient Express         | 58                | Yes | Purple            | Purple         | Slender Long   | Asian    |                  |
|             | Palermo                | 70                | Yes | Purple            | Purple         | Round          | Sicilian |                  |
|             | Purple Shine           | 70                | Yes | Purple            | Purple         | Slender Long   | Chinese  |                  |
|             | Shooting Stars         | 57                | No  | Purple variegated | Green          | Elongated Oval |          |                  |
|             | Shoya Long             | 55-60             | Yes | Purple            | Purple         | Slender Long   | Japanese |                  |

<sup>&</sup>lt;sup>1</sup>Listed alphabetically within type.

### **Recommended Nutrients Based on Soil Tests**

In addition to using the table below, check the suggestions on rate, timing, and placement of nutrients in your soil test report and chapter B Soil and Nutrient Management. Your state's soil test report recommendations and/or your farm's nutrient management plan supersede recommendations found below.

|                         |             | Soi                                  | l Phospl | norus Le | evel | So                      | il Potas | sium Le | vel  |                                    |
|-------------------------|-------------|--------------------------------------|----------|----------|------|-------------------------|----------|---------|------|------------------------------------|
|                         |             | Low                                  | Med      | High     | Very | Low                     | Med      | High    | Very |                                    |
|                         |             |                                      |          | (Opt)    | High |                         |          | (Opt)   | High |                                    |
| Eggplant <sup>1,2</sup> | N (lb/A)    | P <sub>2</sub> O <sub>5</sub> (lb/A) |          |          |      | K <sub>2</sub> O (lb/A) |          |         |      | Nutrient Timing and Method         |
|                         | $125-150^3$ | 250                                  | 150      | 100      | 0    | 250                     | 150      | 100     | 0    | Total nutrient recommended         |
|                         | 50-100      | 250                                  | 150      | 100      | 0    | 250                     | 150      | 100     | 0    | Broadcast and disk-in              |
|                         | 25-50       | 0                                    | 0        | 0        | 0    | 0                       | 0        | 0       | 0    | Sidedress 3-4 weeks after planting |
|                         | 25-50       | 0                                    | 0        | 0        | 0    | 0                       | 0        | 0       | 0    | Sidedress 6-8 weeks after planting |

For plasticulture, fertilization rates are based on a standard row spacing of 6 ft.

### **Plant Tissue Testing**

Plant tissue testing can be a valuable tool to assess crop nutrient status during the growing season to aid with inseason fertility programs or to evaluate potential deficiencies or toxicities. Critical eggplant tissue test values for most recently matured leaves at early fruit set are N 4.2-6.0 %, P 0.3-0.7 %, K 3.5-5.0 %, Ca 0.8-1.5%, Mg 0.25-0.6% and S 0.4-0.6%. For additional nutrients and other growth stages consult with a tissue testing laboratory or this web link at the University of Florida: <a href="https://edis.ifas.ufl.edu/publication/ep081">https://edis.ifas.ufl.edu/publication/ep081</a>.

#### **Seed Treatment**

Use hot water seed treatment - see section E 4.3. Disease Control in Seeds, Plant Growing Mix and Plant Beds.

<sup>&</sup>lt;sup>2</sup>Variety attributes based on Seed Company information.

<sup>&</sup>lt;sup>3</sup>Days from transplanting till harvest

<sup>&</sup>lt;sup>4</sup>Hybrid (yes/no).

<sup>&</sup>lt;sup>5</sup>TMV=Tobacco Mosaic Virus. Only those varieties with some resistance or tolerance to TMV are noted with an X.

<sup>&</sup>lt;sup>1</sup>Apply 1-2 lb/A of boron (B) with broadcast fertilizer; see also Table B-7. in chapter B Soil and Nutrient Management.

<sup>&</sup>lt;sup>2</sup>Apply 25-30 lb/A of sulfur (S) for most soils.

 $<sup>^{3}</sup>$ If crop is to be mulched with plastic but not drip/trickle fertilized, broadcast 125 lb/A N with recommended  $P_{2}O_{5}$  and  $K_{2}O$  and disk-in or incorporate prior to laying mulch.

### **Transplant Production and Transplanting Dates**

Sow seed in the greenhouse 8-10 weeks before field planting. Three to four ounces of seed are necessary to produce plants for 1 acre. Optimum temperatures for germination and growth are 70-75°F. Seedlings should be transplanted to 2-inch or larger pots any time after the first true leaves appear, or seed can be sown directly into the pots and thinned to a single plant per pot.

Harden plants for a few days at 60-65°F and set in field after danger of frost when average daily temperatures have reached 65-70°F. Usual transplanting period is May 15 to June 5. Eggplant is a warm-season crop that grows best at temperatures between 70-85°F. Temperatures below 65°F result in poor growth and fruit set.

## **Spacing**

Rows: 4-5 feet apart; plants: 2-3 feet apart in the row. Space plants 18-30 inches apart in PA.

### **Drip/Trickle Fertilization**

Before mulching, adjust soil pH to around 6.5 and then apply enough farm-grade fertilizer to supply 60 lb/A of N,  $P_2O_5$  and  $K_2O$ . Thoroughly incorporate fertilizer into the soil. If soil tests medium or less in soil K, apply a fertilizer with a ratio of 1-1-2 or 1-1-3 carrying 60 lb/A of N. After mulching and installing the drip irrigation system, apply completely soluble fertilizers to supply 40 lb/A (10-20 lb/A in PA) of N,  $P_2O_5$  and  $K_2O$  during each application. On soils testing low and low to medium in B and that have not received any pre-plant B fertilizer, include 0.25 lb/A of actual B in each soluble fertilizer application. The first soluble fertilizer application should be applied through the trickle irrigation system within 1 week after field transplanting. The same rate of soluble fertilizer should be applied about every 3 weeks during the growing season for a total of 6-7 applications.

### **Mulching and Fumigation**

The use of black plastic mulch can increase eggplant yield and promote earliness. Various widths of plastic are available depending on production system and available equipment. At least 50% of the N should be in nitrate form (NO<sub>3</sub><sup>-1</sup>) when planting in fumigated soil under plastic mulch. For more details, see the Weed Control section below.

## **Staking**

High intensity eggplant production can benefit from staking, but the heavy fruit load results in a high cost for staking materials. Use a staking system similar to that described for tomatoes. Pruning is not required for eggplant but removing the two lowest branches helps with plastic removal at seasons end if the plants are mowed off.

#### **Harvest and Post-Harvest Considerations**

Fruit should be harvested when the skin is still a glossy color, and the seed and pulp are white. Soft fruit and dark seed indicate over maturity. Mature fruit must be harvested to ensure continued fruit set. Harvested fruit should be moved to a protected area as soon as possible. If left in direct sunlight the fruit will sunburn. Cool eggplants in a cold room, forced-air or forced-air and evaporative cooling. Fruit are sensitive to temperatures below 50°F (see fruit disorders below) but can be stored for 1-2 weeks at 50-54°F and 90-95% relative humidity.

#### **Fruit Disorders**

#### **Liver Spot and Pitting:**

'Liver spot' and 'pitting' are late season physiological disorders that become apparent on the fruit surface post-harvest. Light tan to copper colored spots and scratching may appear after washing; scratching is most likely caused by rough handling or contact of fruit with the ground. Pitting (small slightly sunken brown pits) may also occur. Liver spot and/or pitting are thought to be the caused by a thinner waxy fruit cuticle as a result of cooler temperatures. Temperatures at or below 50°F are often associated with both disorders.

#### **Internal Seed Cavity Browning:**

Symptoms of internal seed cavity browning include the discoloration or browning of the fruit tissue directly surrounding the seed cavity. The discoloration can be caused by low temperatures and/or bruising and compression injury during harvest and post-harvest handling.

## **Weed Control**

## THE LABEL IS THE LAW-see the Pesticide Use Disclaimer on the first page of chapter F. Recommended Herbicides

- **1.** Identify the weeds in each field and select recommended herbicides. More information is available in the "Herbicide Effectiveness on Common Weeds in Vegetables" (Table E-3) in chapter E Pest Management.
- 2. Minimize herbicide resistance development. Identify the herbicide mode of action group number and follow recommended good management practices; bolded group numbers in tables below are herbicides at higher risk for selecting resistant weed populations. Include non-chemical weed control whenever possible.

| Labeled Applica    | Labeled Application Sites for Eggplant |           |                          |         |               |                       |                  |                  |         |
|--------------------|--|-----------|--------------------------|---------|---------------|-----------------------|------------------|------------------|---------|
| Herbicide          | HRAC                                   | Plastic m | Plastic mulch production |         |               | Bareground production |                  |                  |         |
| (*=Restricted Use) | group                                  | Soil-Appl | oil-Applied              |         | Postemergence |                       |                  |                  |         |
|                    | number                                 | Under     | Row                      | Over    | Row           | Post-                 | Soil-            | POST             | Post-   |
|                    |  | Plastic   | Middles                  | Plastic | Middles       | Harvest               | applied          |                  | harvest |
| Sandea             | 2                                      |           | YES                      |         | YES           |                       | directed1        |                  |         |
| Dacthal            | 3                                      |           |                          |         |               |                       |                  | YES <sup>2</sup> |         |
| Prowl H20          | 3                                      |           | YES                      |         |               |                       | YES <sup>3</sup> |                  |         |
| Prefar             | 8                                      | YES       | YES                      |         |               |                       | YES              |                  |         |
| Devrinol           | 15                                     | YES       | YES                      |         |               |                       | YES              |                  |         |
| Poast              | 1                                      |           |                          | YES     |               |                       |                  | YES              |         |
| Select             | 1                                      |           |                          | YES     |               |                       |                  | YES              |         |
| SelectMax          | 1                                      |           |                          | YES     |               |                       |                  | YES              |         |
| Gramoxone*5        | 22                                     |           |                          |         | YES           | YES                   | YES <sup>4</sup> |                  | YES     |

<sup>&</sup>lt;sup>1</sup> Sandea is labeled for bareground only if the spray is directed to the row middles.

<sup>&</sup>lt;sup>5</sup> Special Local Needs Label 24(c), be sure it is registered for the specific state and for the intended use.

| 1. Soil-A | 1. Soil-Applied                    |               |                   |                        |            |            |  |  |  |  |
|-----------|------------------------------------|---------------|-------------------|------------------------|------------|------------|--|--|--|--|
| Group     | Product Name<br>(*=Restricted Use) | Product Rate  | Active Ingredient | Active Ingredient Rate | PHI<br>(d) | REI<br>(h) |  |  |  |  |
| 2         | Sandea 75DF                        | 0.5 to 1 oz/A | halosulfuron      | 0.023 to 0.047 lb/A    | 30         | 12         |  |  |  |  |

<sup>-</sup>Plasticulture: row middles only; adjust equipment to keep the spray off the plastic.

-Maximum Sandea applications per year is 2 and do not exceed 2 oz/A during the crop season.

| 3 | Dacthal 6F   | 8 to 14 pt/A | DCPA | 6 to 10.5 lb/A | <br>12 |
|---|--------------|--------------|------|----------------|--------|
|   | Dacthal W-75 | 6 to 14 lb/A |      |                |        |

- -Labeled for applications over the top of transplants without injury (will not control emerged weeds); transplants should be well established and growing conditions favorable for good plant growth. Label recommends 4 to 6 weeks after transplanting or direct-seeded plants at 4 to 6 inches in height. Post-transplant applications can only be made with bareground production.
- -Dacthal will not control emerged weeds; apply to weed-free soils. Primarily controls annual grasses and a few broadleaf weeds, including common purslane. Results have been most consistent when used in fields with coarse -textured soils low in organic matter, and when the application are followed by rainfall or irrigation. Maximum application not addressed on label.

3 Prowl H2O 3.8CS 1 to 3 pt/A **pendimethalin** 0.48 to 1.42 lb/A 70 24

- -Plasticulture: recommended for row middles only. Labeled for under plastic, but no local data or experience with this application.
- $\textbf{-Bareground}: broadcast\ pre-plant\ or\ pre-plant\ incorporated\ before\ transplanting;\ not\ labeled\ for\ direct-seeded\ crop.$
- -Avoid root contact with Prowl-treated soil when placing transplants into furrow or hole or injury may occur.
- -Prowl labeled for directed application to transplanted or established direct-seeded eggplant; avoid contact with leaves or stems.
- -Prowl will not control emerged weeds, only provides residual control; row middle applications may be made with Gramoxone using shielded sprayers. Use the lower rate on coarse-textured or sandy soils. Activate with ½ inch of rainfall or sprinkler irrigation within 48 hours of application to control most annual grasses and certain broadleaf weeds.

-Maximum Prowl H2O application per season: 3 pt/A.

<sup>&</sup>lt;sup>2</sup> Dacthal is labeled for over the top application, but it will not control emerged weeds.

<sup>&</sup>lt;sup>3</sup> Transplants only.

<sup>&</sup>lt;sup>4</sup> Gramoxone can be applied early pre-plant or after planting but before crop emergence.

**<sup>-</sup>Bareground**: apply between rows of direct-seeded or transplants.

<sup>-</sup>Do not apply as broadcast application; avoid contact of the herbicide with the planted crop

<sup>-</sup>Suppresses or controls yellow nutsedge and certain broadleaf weeds. Sandea provides both residual and postemergence control of susceptible weed species. Effective postemergence control requires an adjuvant.

<sup>-</sup>Sandea is an ALS inhibiting herbicide and resistant weed populations are common in the region. **-Do not** use Group 2 herbicides repeatedly in the same field. **Do not** apply Sandea to crops treated with a soil applied organophosphate insecticide or use a foliar applied organophosphate insecticide within 21 days before or 7 days after a Sandea application.

Soil Applied - continued

| 8  | Prefar 4E  | 5 to 6 qt/A                     | bensulide                     | 5 to 6 lb/A                   |          | 12  |  |  |  |
|--|--|---------------------------------|-------------------------------|-------------------------------|----------|-----|--|--|--|
| -Plasticul   | ture under plastic: apply in a   | a band under the plastic, imr   | nediately before laying the r | nulch. Allow 7 day before n   | naking   |     |  |  |  |
| transplan  | transplant holes to allow condensation to incorporate the herbicide. Plasticulture: row middles application is labeled.        |                                 |                               |                               |          |     |  |  |  |
| -Bareground: apply preemergence or pre-plant incorporated. |  |                                 |                               |                               |          |     |  |  |  |
| -Do not in   | corporate more than 2 inche  | s deep (1 inch is optimum).     | If applied preemergence, irr  | igate within 36 h of applicat | ion with | i ½ |  |  |  |
| inch of w  | ater; if not incorporated with   | n irrigation or rainfall within | 36 h, weed control maybe i    | reduced.                      |          |     |  |  |  |
| -Provides  | -Provides control/suppression of some annual grass weeds and some broadleaves including pigweeds, purslane, and lambsquarters. |                                 |                               |                               |          |     |  |  |  |
| 15   | Devrinol 2-XT 2EC  | 2 to 4 qt/A                     | napropamide                   | 1.0-2 lb/A                    |          | 24  |  |  |  |
|  | Devrinol DE-XT 50DE  | 2 to 4 lb/Δ                     |                               |                               |          | i   |  |  |  |

- -Plasticulture: labeled for under plastic mulch; apply in a band under the plastic, immediately before laying mulch. Condensation that forms on the underside of the mulch will activate the herbicide. Plasticulture: row middles application is labeled.
- -Bareground: apply as broadcast, preemergence treatment for transplanted eggplant. Rainfall or irrigation within 24 h after application improves performance (1/2 inch sprinkler irrigation).
- -Annual grasses and certain annual broadleaf weeds will be suppressed or controlled. May reduce stand and yield of fall planted small grain crop. Moldboard plowing will reduce the risk of injury. -Maximum application per season: 4 qt/A (2-XT) or 4 lb/A (DF-XT).

#### 2. Postemergence

| Group | Product Name<br>(*=Restricted Use) | Product Rate                      | Active Ingredient | Active Ingredient Rate | PHI<br>(d) | REI<br>(h) |
|-------|------------------------------------|-----------------------------------|-------------------|------------------------|------------|------------|
| 1     | Select 2EC<br>Select Max 0.97EC    | 6 to 8 fl oz/A<br>9 to 16 fl oz/A | clethodim         | 0.07 to 0.125 lb/A     | 20         | 24         |
|       | Poast 1.5EC                        | 1 to 2.5 pt/A                     | sethoxydim        | 0.2 to 0.5 lb/A        | 20         | 12         |

- -Select 2EC: use crop oil concentrate (COC) at 1% v/v (1 gal/100 gal of spray solution). Select Max: use nonionic surfactant (NIS) at 0.25% v/v (1 qt/100 gal of spray solution). Poast: Use COC at 1.0% v/v.
- -The use of COC may increase the risk of crop injury when hot or humid conditions prevail. To reduce the risk of crop injury, omit additives or switch to NIS when grasses are small and soil moisture is adequate.
- -Use lower labeled rates for annual grass control and higher labeled rates for perennial grass control.
- -Yellow nutsedge, wild onion, wild garlic, and broadleaf weeds will not be controlled. -Controls many annual and certain perennial grasses, including annual bluegrass, but Poast is preferred for goosegrass control. For best results, treat annual grasses when they are actively growing and before tillers are present. Control may be reduced if grasses are large or if the weather is hot or dry.
- -Repeated applications may be necessary to control certain perennial grasses. If repeat applications are necessary, allow 14 days between applications. -Rainfastness is 1 h.
- **-Do not** tank mix with or apply within 2 to 3 days of any other pesticide, unless labeled, as this may increase the risk of crop injury or reduce the control of grasses. **-Do not** apply more than 8 fl oz of Select 2EC in a single application and **do not** exceed 2 pt/A for the season; **do not** apply more than 16 fl oz of Select Max in a single application and **do not** exceed 4 pt/A for the season.

-Do not apply more than 1.5 pt/A Poast 1.5EC in a single application and do not exceed 4.5 pt/A for the season.

| 3  | Dacthal 6F                               | 8 to 14 pt/A | DCPA     | 6.0 to 10.5 lb/A |  | 12 |  |  |  |  |  |
|--|--|--------------|----------|------------------|--|----|--|--|--|--|--|
|  | Dacthal W-75                             | 6 to 14 lb/A |          |                  |  |    |  |  |  |  |  |
| -Labeled for applications over the top of transplants. Dacthal will not control emerged weeds; apply to weed-free soils. |  |              |          |                  |  |    |  |  |  |  |  |
| -See co  | -See comments under soil applied section |              |          |                  |  |    |  |  |  |  |  |
| 22   | Gramoxone SL 2.0*                        | 2 pt/A       | paraquat | 0.5 lb/A         |  | 24 |  |  |  |  |  |
|  | Gramoxone SL 3.0*                        | 1.3 pt/A     |          |                  |  |    |  |  |  |  |  |

- -Gramoxone can be applied before or after seeding to control emerged broadleaf weeds and grass seedlings.
- -For use in plasticulture: row middles as a shielded application.
- -Include a nonionic surfactant at 0.25% v/v. **Do not** allow spray to contact crop foliage as injury may result. Use flaps that drag along the edge of plastic mulch and use low spray pressure (maximum of 30 psi) to reduce small droplets that are prone to drift.
- -See the label for additional information and warnings. Rainfastness is 30 min. A maximum of 3 applications per year are allowed.
- -Restricted-use pesticide. Only certified applicators, who successfully complete the paraquat-specific training, can mix, load or apply paraquat. Application of paraquat "under the direct supervision" of a certified applicator is no longer allowed. Required training link (http://usparaquattraining.com); certified applicators must repeat training every three years.

#### 3. Postharvest

| Product Name<br>(*=Restricted Use) | Product Rate      | Active Ingredient                                   | Active Ingredient Rate                                       | PHI<br>(d)                           | REI<br>(h)  |
|------------------------------------|-------------------|---|--|--------------------------------------|---|
| Gramoxone SL 2.0*                  | 2.25 to 3 pt/A    | paraquat  | 0.56 to 0.75 lb/A  |                                      | 24  |
| (:                                 | *=Restricted Use) | *=Restricted Use) Gramoxone SL 2.0*  2.25 to 3 pt/A | *=Restricted Use)  Gramoxone SL 2.0* 2.25 to 3 pt/A paraquat | *=Restricted Use)  Gramoxone SL 2.0* | *=Restricted Use) (d) Gramoxone SL 2.0* 2.25 to 3 pt/A paraquat 0.56 to 0.75 lb/A |

-A Supplemental Label in DE for the use of both Gramoxone formulations for postharvest application to desiccate the crop.
-Apply after the last harvest for bareground or plasticulture. Always include an adjuvant. -Spray coverage is essential for optimum effectiveness. See the label for additional information and warnings. -Rainfastness 30 min. A maximum of 2 applications for crop desiccation are allowed. -Restricted-use pesticide. Only certified applicators, who successfully complete the paraquat-specific training, can mix, load, or apply paraquat. Application of paraquat "under the direct supervision" of a certified applicator is no longer allowed. Required training link (http://usparaquattraining.com); certified applicators must repeat training every three years.

#### F. Eggplant

|       | 4. Other Labeled Herbicides These products are labeled but limited local data are available; and/or are labeled but not recommended in our region due to potential crop injury concerns. |               |  |  |  |  |  |  |
|-------|--|---------------|--|--|--|--|--|--|
| Group | oduct Name (*=Restricted Use) Active Ingredient  |               |  |  |  |  |  |  |
| 14    | Aim  | carfentrazone |  |  |  |  |  |  |
| 14    | Vida   | pyraflufen    |  |  |  |  |  |  |
| 14    | Aquestra, others sulfentrazone   |               |  |  |  |  |  |  |

## **Insect Control**

## THE LABEL IS THE LAW-see the Pesticide Use Disclaimer on the first page of chapter F. Recommended Insecticides

## **Aphids**

Green peach aphids (GPA) are the most common aphids on eggplant. Winged females can produce numerous live pale, yellow or pink-colored young (nymphs). Tremendous numbers can build up on the undersides of leaves often following pyrethroid insecticide applications. Aphids are sucking insects. They excrete a sugary, sticky substance ("honeydew") that can cause growth of black sooty mold fungus. Both honeydew and mold on fruit can hurt its marketability. Predators and parasitoids (braconid wasps) often can keep aphid populations below damaging levels. Broad-spectrum insecticides, like pyrethroids, destroy these natural enemies. Use selective insecticides whenever possible. Sample plants for aphids as well as the presence of natural enemy species. Spray only when aphid densities appear to be increasing in the absence of predators.

| Apply one of | of the following formulations | (note: spray coverage t    | o the underside of the leaf is important):   |     |     |     |
|--------------|-------------------------------|----------------------------|--|-----|-----|-----|
| Group        | Product Name                  | Product Rate               | Active Ingredient(s)                         | PHI | REI | Bee |
| _            | (*=Restricted Use)            |                            | _  | (d) | (h) | TR  |
| 1A           | Lannate LV* (GPA only)        | 0.75 to 3.0 pt/A           | methomyl                                     | 5   | 48  | Н   |
| 1B           | Malathion 57 EC               | 1 to 1.5 pt/A              | malathion                                    | 3   | 12  | Н   |
| 4A           | neonicotinoid insecticides re | egistered for use on eggpl | ant: see table at the end of insect control. |     |     |     |
| 4C           | Closer SC                     | 1.5 to 2.0 fl oz/A         | sulfoxaflor                                  | 1   | 12  | Н   |
| 4C           | Transform WG                  | 0.75 to 1.0 oz/A           | sulfoxaflor                                  | 1   | 24  | Н   |
| 4D           | Sivanto Prime or 200SL        | 21.0 to 28.0 fl oz/A       | flupyradifurone - soil                       | 45  | 4   | M   |
| 4D           | Sivanto 200SL                 | 7.0 to 12.0 fl oz/A        | flupyradifurone - foliar                     | 1   | 4   | M   |
| 4D           | Sivanto Prime                 | 7.0 to 14.0 fl oz/A        | flupyradifurone - foliar                     | 1   | 4   | M   |
| 9B           | Fulfill 50WDG                 | 2.75 oz/A                  | pymetrozine                                  | 0   | 12  | L   |
| 9B           | PQZ                           | 2.4 to 3.2 fl oz/A         | pyrifluquinazon                              | 1   | 12  | L   |
| 9D           | Sefina                        | 3.0 fl oz/A                | afidopyropen                                 | 0   | 12  | L   |
| 21A          | Torac                         | 17.0 to 21.0 fl oz/A       | tolfenpyrad                                  | 1   | 12  | Н   |
| 23           | Movento                       | 4.0 to 5.0 fl oz/A         | spirotetramat                                | 1   | 24  | L   |
| 23 + 7C      | Senstar                       | 8 to 10 fl oz/A            | spirotetramat and pyriproxyfen               | 1   | 24  | L   |
| 28 + 6       | Minecto Pro*                  | 10.0 fl oz/A               | cyantraniliprole + abamectin                 | 7   | 12  | Н   |
| 29           | Beleaf 50SG                   | 2.0 to 4.3 oz/A            | flonicamid                                   | 0   | 12  | L   |
| UNF          | Botani Gard ES                | 0.25 to 1 qt/A             | Beauveria bassiana, strain GHA               | 0   | 4   | L   |

#### Colorado Potato Beetles (CPB)

CPB has the ability to rapidly develop resistance to insecticides (see also section E 3.2. Insecticide Mode of Action: Reducing the Risk of Insecticide Resistance Development). Augmentative releases of the egg parasitoid, *Edovum puttleri*, has been shown to control CPB effectively in eggplant, or apply one of the following insecticides.

| Apply on | Apply one of the following formulations:   |                      |   |              |              |     |  |  |  |  |  |
|----------|--|----------------------|---|--------------|--------------|-----|--|--|--|--|--|
| Group    | Product Name   | Product Rate         | Active Ingredient(s)                            | PHI          | REI          | Bee |  |  |  |  |  |
|          | (*=Restricted Use)   |                      | _   | ( <b>d</b> ) | ( <b>h</b> ) | TR  |  |  |  |  |  |
| 1A       | Vydate L*  | 2.0 to 4.0 pt/A      | oxamyl - <b>foliar</b>                          | 1            | 48           | Н   |  |  |  |  |  |
| 4A       | Neonicotinoid insecticides registered for use on Eggplant: see table at the end of Insect Control. |                      |   |              |              |     |  |  |  |  |  |
| 4D       | Sivanto Prime or 200SL   | 10.5 to 14.0 fl oz/A | flupyradifurone - foliar                        | 1            | 4            | M   |  |  |  |  |  |
| 5        | Entrust SC (OMRI)  | 3.0 to 6.0 fl oz/A   | spinosad  | 1            | 4            | M   |  |  |  |  |  |
| 5        | Radiant SC   | 5.0 to 10.0 fl oz/A  | spinetoram                                      | 1            | 4            | M   |  |  |  |  |  |
| 6        | Agri-Mek SC*   | 1.75 to 3.5 fl oz/A  | abamectin                                       | 7            | 12           | Н   |  |  |  |  |  |
| 11A      | Trident (OMRI) 1   | 3.0 to 6.0 qt/A      | Bacillus thuringiensis tenebrionis <sup>1</sup> | 0            | 4            | L   |  |  |  |  |  |

Colorado Potato Beetles - continued next page

Colorado Potato Beetles - continued

| 15     | Rimon 0.83EC   | 9.0 to 12.0 fl oz/A  | novaluron                             | 1 | 12 | M |
|--------|----------------|----------------------|---------------------------------------|---|----|---|
| 21A    | Torac          | 14.0 to 21.0 fl oz/A | tolfenpyrad                           | 1 | 12 | Н |
| 28     | Coragen 1.67SC | 3.5 to 7.5 fl oz/A   | chlorantraniliprole - soil and foliar | 1 | 4  | L |
| 28     | Exirel         | 7.0 to 13.5 fl oz/A  | cyantraniliprole                      | 1 | 12 | Н |
| 28     | Verimark       | 5.0 to 10.0 fl oz/A  | cyantraniliprole - soil               | 1 | 4  | Н |
| 28     | Harvanta 50SL  | 10.9 to 16.4 fl oz/A | cyclaniliprole                        | 1 | 4  | Н |
| 28 + 6 | Minecto Pro*   | 5.5 to 10.0 fl oz/A  | cyantraniliprole + abamectin          | 7 | 12 | Н |

<sup>&</sup>lt;sup>1</sup>Larval reduction may not be noticeable for 48-72 h. Apply when eggs begin to hatch and repeat at 5-7-day intervals. If rainfall occurs within 24 h post-treatment, reapplication may be necessary.

### **Eggplant Lacebugs**

Eggplant lacebug is a small sucking insect with lacey wings and conspicuous veins. It can cause stippling and yellowing/whitening of leaves. Most insecticides are not labeled for this sporadic pest; however, use of any insecticide labeled for flea beetles will provide adequate control of this pest. Good insecticide coverage is essential.

### Flea Beetles

| Apply on | Apply one of the following formulations:  |                          |   |              |              |     |  |  |  |  |
|----------|---|--------------------------|---|--------------|--------------|-----|--|--|--|--|
| Group    | Product Name  | Product Rate             | Active Ingredient(s)                        | PHI          | REI          | Bee |  |  |  |  |
| _        | (*=Restricted Use)  |                          | _   | ( <b>d</b> ) | ( <b>h</b> ) | TR  |  |  |  |  |
| 3A       | Pyrethroid insecticides registered for use on Eggplant: see table at the end of Insect Control. |                          |   |              |              |     |  |  |  |  |
| 4A       | Neonicotinoid insecticides regis  | tered for use on Eggplar | nt: see table at the end of Insect Control. |              |              |     |  |  |  |  |
| 5        | Entrust SC (OMRI)   | 4.0 to 8.0 fl oz/A       | spinosad                                    | 1            | 4            | M   |  |  |  |  |
| 21A      | Torac   | 17.0 to 21.0 fl oz/A     | tolfenpyrad                                 | 1            | 12           | Н   |  |  |  |  |
| 28       | Verimark  | 6.75 to 13.5 fl oz/A     | cyantraniliprole - soil                     | 1            | 4            | Н   |  |  |  |  |
| UNF      | Botani Gard ES  | 0.25 to 1 qt/A           | Beauveria bassiana, strain GHA              | 0            | 4            | L   |  |  |  |  |

#### Leafminers

| Apply or | ne of the following formulation | s:   |                              |              |              |     |  |  |  |
|----------|---------------------------------|--|------------------------------|--------------|--------------|-----|--|--|--|
| Group    | Product Name                    | Product Rate   | Active Ingredient(s)         | PHI          | REI          | Bee |  |  |  |
|          | (*=Restricted Use)              |  | _                            | ( <b>d</b> ) | ( <b>h</b> ) | TR  |  |  |  |
| 3A       | Pyrethroid insecticides registe | rethroid insecticides registered for use on Eggplant: see table at the end of Insect Control.      |                              |              |              |     |  |  |  |
| 4A       | Neonicotinoid insecticides reg  | Neonicotinoid insecticides registered for use on Eggplant: see table at the end of Insect Control. |                              |              |              |     |  |  |  |
| 5        | Entrust SC (OMRI)               | 6.0 to 10.0 fl oz/A  | spinosad                     | 1            | 4            | M   |  |  |  |
| 5        | Radiant SC                      | 6.0 to 10.0 fl oz/A  | spinetoram                   | 1            | 4            | M   |  |  |  |
| 6        | Agri-Mek SC*                    | 1.75 to 3.5 fl oz/A  | abamectin                    | 7            | 12           | Н   |  |  |  |
| 15       | Rimon 0.83EC                    | 12 fl oz/A   | novaluron                    | 1            | 12           | M   |  |  |  |
| 28       | Exirel                          | 13.5 to 20.5 fl oz/A   | cyantraniliprole             | 1            | 12           | Н   |  |  |  |
| 28       | Verimark                        | 6.75 to 10.0 fl oz/A   | cyantraniliprole             | 1            | 4            | Н   |  |  |  |
| 28       | Harvanta 50SL                   | 10.9 to 16.4 fl oz/A   | cyclaniliprole               | 1            | 4            | Н   |  |  |  |
| 28 + 6   | Minecto Pro*                    | 5.5 to 10.0 fl oz/A  | cyantraniliprole + abamectin | 7            | 12           | Н   |  |  |  |

#### **Mites**

| Apply or | e of the following formulation              | ons:                 |                               |     | •            |     |
|----------|---|----------------------|-------------------------------|-----|--------------|-----|
| Group    | Product Name                                | Product Rate         | Active Ingredient(s)          | PHI | REI          | Bee |
| -        | (*=Restricted Use)                          |                      |                               | (d) | ( <b>h</b> ) | TR  |
| 6        | Agri-Mek SC*                                | 1.75 to 3.5 fl oz/A  | abamectin                     | 7   | 12           | Н   |
| 6 + 3A   | Gladiator*                                  | 19.0 fl oz/A         | abamectin + zeta-cypermethrin | 7   | 12           | Н   |
| 6 + 28   | Minecto Pro*                                | 5.5 to 10.0 fl oz/A  | abamectin + cyantraniliprole  | 7   | 12           | Н   |
| 10A      | Onager 1EC                                  | 12 to 24 fl oz/A     | hexythiazox                   | 1   | 12           | N   |
| 10B      | Zeal Miticide                               | 2.0 to 3.0 oz/A      | etoxazole                     | 7   | 12           | L   |
| 12B      | Vendex 50WP*                                | 2.0 to 3.0 lb/A      | fenbutatin-oxide              | 3   | 48           | N   |
| 20B      | Kanemite 15SC                               | 31 fl oz/A           | acequinocyl                   | 1   | 12           | L   |
| 21A      | Magister SC                                 | 24.0 to 31.0 fl oz/A | fenazaquin                    | 3   | 12           | Н   |
| 21A      | Portal                                      | 2.0 pt/A             | fenpyroximate                 | 1   | 12           | L   |
| 21A      | Torac (broad mite only)                     | 14.0 to 21.0 fl oz/A | tolfenpyrad                   | 1   | 12           | Н   |
| 23       | Oberon 2SC                                  | 7.0 to 8.5 fl oz/A   | spiromesifen                  | 1   | 12           | M   |
| 23       | Movento (broad mite and tomato russet mite) | 4 to 5 fl oz/A       | spirotetramat                 | 1   | 24           | L   |
| 20D      | Acramite 50WS                               | 0.75 to 1.0 lb/A     | bifenazate                    | 3   | 12           | M   |

## F. Eggplant

## **Thrips**

| Apply on        | Apply one of the following formulations:  |                           |                               |              |     |     |  |  |  |
|-----------------|---|---------------------------|-------------------------------|--------------|-----|-----|--|--|--|
| Group           | Product Name  | Product Rate              | Active Ingredient(s)          | PHI          | REI | Bee |  |  |  |
|                 | (*=Restricted Use)  |                           |                               | ( <b>d</b> ) | (h) | TR  |  |  |  |
| 3A <sup>1</sup> | Pyrethroid insecticides registered for use on Eggplant: see table at the end of Insect Control. |                           |                               |              |     |     |  |  |  |
| 4A <sup>2</sup> | Neonicotinoid insecticides registered for u   | se on Eggplant: see table | at the end of Insect Control. |              |     |     |  |  |  |
| 5               | Entrust SC (OMRI)   | 4.0 to 8.0 fl oz/A        | spinosad                      | 1            | 4   | M   |  |  |  |
| 5               | Radiant SC  | 6.0 to 10.0 fl oz/A       | spinetoram                    | 1            | 4   | M   |  |  |  |
| 21A             | Torac   | 21.0 fl oz/A              | tolfenpyrad                   | 1            | 12  | Н   |  |  |  |
| 28              | Harvanta 50SL   | 10.9 to 16.4 fl oz/A      | cyclaniliprole                | 1            | 4   | Н   |  |  |  |

<sup>&</sup>lt;sup>1</sup>Resistance concerns with western flower thrips <sup>2</sup>Resistance concerns with tobacco thrips

| Group 3A Pyrethro  | Group 3A Pyrethroid Insecticides Registered for Use on Eggplant |   |     |     |     |  |  |  |  |  |
|--|---|---|-----|-----|-----|--|--|--|--|--|
| Apply one of the following formulations (check if the product label lists the insect you intend to spray; the label is the law): |   |   |     |     |     |  |  |  |  |  |
| Product Name   | Product Rate  | Active Ingredient(s)                                | PHI | REI | Bee |  |  |  |  |  |
| (*=Restricted Use)   |   |   | (d) | (h) | TR  |  |  |  |  |  |
| Asana XL*  | 5.8 to 9.6 fl oz/A  | esfenvalerate                                       | 7   | 12  | Н   |  |  |  |  |  |
| Baythroid XL*1   | 2.1 to 2.8 fl oz/A  | beta-cyfluthrin                                     | 7   | 12  | Н   |  |  |  |  |  |
| Brigade 2EC*, others   | 2.1 to 6.4 fl oz/A  | bifenthrin  | 7   | 12  | Н   |  |  |  |  |  |
| Hero EW*1  | 4.0 to 10.3 fl oz/A   | zeta-cypermethrin + bifenthrin                      | 7   | 12  | Н   |  |  |  |  |  |
| Lambda-Cy EC*, others  | 1.92 to 3.84 fl oz/A  | lambda-cyhalothrin                                  | 5   | 24  | Н   |  |  |  |  |  |
| Mustang Maxx*  | 2.24 to 4.0 fl oz/A   | zeta-cypermethrin                                   | 1   | 12  | Н   |  |  |  |  |  |
| Permethrin 3.2EC*, others  | 4.0 to 6.0 fl oz/A  | permethrin  | 3   | 12  | Н   |  |  |  |  |  |
| Proaxis*   | 2.56 to 3.84 fl oz/A  | gamma-cyhalothrin                                   | 5   | 24  | Н   |  |  |  |  |  |
| PyGanic Crop protection  | 4.5 to 15.61 fl oz/A  | pyrethrins  | 0   | 12  | Н   |  |  |  |  |  |
| EC 5.0 II (OMRI)   |   |   |     |     |     |  |  |  |  |  |
| Tombstone*, others   | 1.6 to 2.8 fl oz/A  | cyfluthrin  | 7   | 12  | Н   |  |  |  |  |  |
| Warrior II*1   | 1.28 to 1.92 fl oz/A  | lambda-cyhalothrin                                  | 5   | 24  | Н   |  |  |  |  |  |
| Combo products containing  | g a pyrethroid  |   |     |     |     |  |  |  |  |  |
| Besiege*   | 6.0 to 9.0 fl oz/A  | lambda-cyhalothrin + chlorantraniliprole (Group 28) | 5   | 24  | Н   |  |  |  |  |  |
| Brigadier*   | 3.8 to 9.85 fl oz/A   | bifenthrin + imidacloprid (Group 4A) - foliar       | 7   | 12  | Н   |  |  |  |  |  |
| Endigo ZC*   | 4.0 to 4.5 fl oz/A  | lambda-cyhalothrin + thiamethoxam (Group 4A)        | 5   | 24  | Н   |  |  |  |  |  |
| Leverage 360*  | 3.8 to 4.1 fl oz/A  | beta-cyfluthrin + imidacloprid (Group 4A)           | 7   | 12  | Н   |  |  |  |  |  |

<sup>&</sup>lt;sup>1</sup>Resistance concerns with Western flower thrips.

| Group 4A Neonicot  | Group 4A Neonicotinoid Insecticides Registered for Use on Eggplant |   |              |              |     |  |  |  |  |  |
|--|--|---|--------------|--------------|-----|--|--|--|--|--|
| Apply one of the following formulations (check if the product label lists the insect you intend to spray; the label is the law): |  |   |              |              |     |  |  |  |  |  |
| Product Name   | Product Rate   | Active Ingredient(s)                          | PHI          | REI          | Bee |  |  |  |  |  |
| (*=Restricted Use)   |  |   | ( <b>d</b> ) | ( <b>h</b> ) | TR  |  |  |  |  |  |
| Admire Pro   | 7.0 to 10.5 fl oz/A  | imidacloprid - soil                           | 21           | 12           | Н   |  |  |  |  |  |
| Admire Pro   | 1.3 to 2.2 fl oz/A   | imidacloprid - foliar                         | 0            | 12           | Н   |  |  |  |  |  |
| Assail 30SG  | 1.5 to 4.0 oz/A  | acetamiprid                                   | 7            | 12           | M   |  |  |  |  |  |
| Belay 50WDG  | 1.6 to 2.1 oz/A  | chlothianidin - foliar                        | 7            | 12           | Н   |  |  |  |  |  |
| Belay 50WDG  | 4.8 to 6.4 oz/A  | clothianidin - soil                           | 7            | 12           | Н   |  |  |  |  |  |
| Actara 25WDG   | 2.0 to 3.0 oz/A  | thiamethoxam                                  | 0            | 12           | Н   |  |  |  |  |  |
| Platinum 75SG  | 1.66 to 3.67 oz/A  | thiamethoxam                                  | 30           | 12           | Н   |  |  |  |  |  |
| Scorpion 35SL  | 9.0 to 10.5 fl oz/A  | dinotefuran - soil                            | 21           | 12           | Н   |  |  |  |  |  |
| Scorpion 35SL  | 2.0 to 7.0 fl oz/A   | dinotefuran - foliar                          | 1            | 12           | Н   |  |  |  |  |  |
| Venom  | 5.0 to 7.5 oz/A  | dinotefuran - soil                            | 21           | 12           | Н   |  |  |  |  |  |
| Venom  | 1.0 to 4.0 oz/A  | dinotefuran - foliar                          | 1            | 12           | Н   |  |  |  |  |  |
| Combo products containing  | a neonicotinoid  |   |              |              |     |  |  |  |  |  |
| Brigadier*   | 3.80 to 9.85 fl oz/A   | imidacloprid + bifenthrin (Group 3A) - foliar | 7            | 12           | Н   |  |  |  |  |  |
| Durivo   | 10.0 to 13.0 fl oz/A   | thiamethoxam + chlorantraniliprole (Group 28) | 30           | 12           | Н   |  |  |  |  |  |
| Endigo ZC*   | 4.0 to 4.5 fl oz/A   | thiamethoxam + lambda-cyhalothrin (Group 3A)  | 5            | 24           | Н   |  |  |  |  |  |
| Leverage 360*  | 3.8 to 4.1 fl oz/A   | imidacloprid + beta-cyfluthrin (Group 3A)     | 7            | 12           | Н   |  |  |  |  |  |
| Voliam Flexi   | 4.0 to 7.0 oz/A  | thiamethoxam + chlorantraniliprole (Group 28) | 1            | 12           | Н   |  |  |  |  |  |

## **Disease Control**

# THE LABEL IS THE LAW-see the Pesticide Use Disclaimer on the first page of chapter F. Recommended Fungicides

#### **Nematodes**

See sections E 1.5. Soil Fumigation and E 1.6. Nematode Control.

### **Seed Treatment**

Use hot water seed treatment - see section E 4.3. Disease Control in Seeds, Plant Growing Mix and Plant Beds.

## Damping-off caused by Phytophthora, Pythium, and Rhizoctonia

| Code          | Product Name                    | Product Rate                                     | Active Ingredient(s) | PHI | REI          | Bee |
|---------------|---------------------------------|--|----------------------|-----|--------------|-----|
|               | (*=Restricted Use)              |  |                      | (d) | ( <b>h</b> ) | TR  |
| Apply or      | ne of the following at-pla      | nting (see label for application methods and res | trictions):          |     |              |     |
| Phytoph       | thora and Pythium root          | rot <sup>1</sup>                                 |                      |     |              |     |
| 4             | Ridomil Gold 4SL                | 0.5 to 1.0 pt/A                                  | mefenoxam            | 5   | 48           | N   |
| 4             | Ultra Flourish 2E               | 2.0 to 4.0 pt/A                                  | mefenoxam            | 5   | 48           | N   |
| 4             | MetaStar 2E AG                  | 4.0 to 8.0 pt/A                                  | metalaxyl            | AP  | 48           | N   |
| Phytoph       | thora, Pythium, and Rhi         | zoctonia root rot                                |                      |     |              |     |
| <b>4</b> + 11 | Uniform 3.66SE                  | 0.34 fl oz/1000 ft row. Avoid direct seed        | mefenoxam +          | AP  | 0            | N   |
|               |                                 | contact, which may cause delayed emergence.      | azoxystrobin         |     |              |     |
| Rhizocto      | onia root and stem rot          |  |                      |     |              |     |
| 11            | azoxystrobin 2.08F <sup>2</sup> | 0.40 to 0.80 fl oz/1000 ft row                   | azoxystrobin         | AP  | 4            | N   |
| 3 + 7         | Aprovia Top 1.62EC <sup>3</sup> | 10.5 to 13.5 fl oz/A                             | difenoconazole +     | 14  | 12           |     |
|               |                                 |  | benzovindiflupyr     |     |              |     |

<sup>&</sup>lt;sup>1</sup>Also see Phytophthora Blight - Root and Crown Rot below.

## **Bacterial and Fungal Diseases**

## Phytophthora Blight (Phytophthora capsici) - Root and Crown Rot

To minimize the occurrence of Phytophthora blight, rotate fields away from susceptible crops (such as cucurbits, peppers, eggplants, and tomatoes) for as many years as possible. Avoid using mefenoxam if insensitivity is known to exist. Sensitivity to mefenoxam can return if it has not been used in recent years.

| Code   | Product Name  | Product Rate       | Active Ingredient(s)        | PHI | REI          | Bee |  |  |  |
|--|---|--------------------|-----------------------------|-----|--------------|-----|--|--|--|
|  | (*=Restricted Use)  |                    |                             | (d) | ( <b>h</b> ) | TR  |  |  |  |
| Apply one of the following formulations via drip application at transplanting and 30 days later: |   |                    |                             |     |              |     |  |  |  |
| 4  | Ridomil Gold 4SL  | 1.0 pt/A           | mefenoxam                   | 7   | 12           | N   |  |  |  |
| 4  | Ultra Flourish 2E   | 1.0 qt/A           | mefenoxam                   | 7   | 12           | N   |  |  |  |
| 49 + <b>4</b>  | Orondis Gold 1.67SC <sup>1</sup>  | 1.0 pt/A           | oxathiapiprolin + mefenoxam | 7   | 4            |     |  |  |  |
| If condition   | If conditions favor disease development, apply the following drip application 14 d after at-transplanting applications: |                    |                             |     |              |     |  |  |  |
| 43   | Presidio 4SC  | 3.0 to 4.0 fl oz/A | fluopicolide                | 2   | 12           | L   |  |  |  |

<sup>&</sup>lt;sup>1</sup>If Orondis Gold is applied via drip application it cannot be applied as a foliar spray. See label for restrictions.

Phytophthora Blight (Phytophthora capsici) - Fruit and Stem Rot

| Code          | Product Name  | Product Rate                                    | Active Ingredient(s)        | PHI | REI | Bee |  |  |  |  |
|---------------|---|---|-----------------------------|-----|-----|-----|--|--|--|--|
|               | (*=Restricted Use)  |   |                             | (d) | (h) | TR  |  |  |  |  |
| For sup       | For suppression of the aerial stem and fruit rot phase of Phytophthora Blight, apply and rotate the following with a fixed copper |   |                             |     |     |     |  |  |  |  |
| at label      | at labeled rates on a 7 to 10 day schedule or when environmental conditions are conducive for disease development:                |   |                             |     |     |     |  |  |  |  |
| 21            | Ranman 400SC  | 2.75 fl oz/A <i>PLUS</i> a non-ionic surfactant | cyazofamid                  | 0   | 12  | L   |  |  |  |  |
|               |   | (do not apply Ranman with copper)               |                             |     |     |     |  |  |  |  |
| 40            | Forum 4.17SC  | 6.0 fl oz/A                                     | dimethomorph                | 0   | 12  | N   |  |  |  |  |
| 43            | Presidio 4SC  | 3.0 to 4.0 fl oz/A                              | fluopicolide                | 1   | 12  | L   |  |  |  |  |
| 49 + <b>4</b> | Orondis Gold 1.67SC <sup>1</sup>  | 1.0 pt/A <sup>1</sup>                           | oxathiapiprolin + mefenoxam | 7   | 4   |     |  |  |  |  |

<sup>&</sup>lt;sup>1</sup>If Orondis Gold is applied via a foliar application it cannot be applied via drip system. See label for restrictions.

<sup>&</sup>lt;sup>2</sup>Rhizoctonia can become a problem in transplants that have been in transplant trays for too long prior to transplanting, or in transplants shortly after planting where the root zone is allowed to become excessively dry. To help suppress Rhizoctonia root rot apply the following via drip at transplanting.

<sup>&</sup>lt;sup>3</sup>Apply as a foliar application for bare soil beds; will also help suppress Southern Blight

#### F. Eggplant

## **Fungal Fruit Rots**

Scout regularly and begin preventative sprays when weather conditions favor disease development and repeat every 7-10 days. Do not apply FRAC code 11 fungicides more than 4 times in a single year. Tank mix and rotate with a protectant fungicide such as fixed copper or chlorothalonil and rotate with other FRAC codes to help reduce resistance development.

| Code  | Product Name                 | Product Rate        | Active Ingredient(s)          | PHI | REI | Bee |  |  |
|---|------------------------------|---------------------|-------------------------------|-----|-----|-----|--|--|
|   | (*=Restricted Use)           |                     |                               | (d) | (h) | TR  |  |  |
| Tank mix chlorothalonil 1.5 pt 6F/A or fixed copper at labeled rates with one of the following FRAC code 11 fungicides: |                              |                     |                               |     |     |     |  |  |
| 3 + 11  | Quadris Top 1.67SC           | 8.0 to 14.0 fl oz/A | difenoconazole + azoxystrobin | 0   | 12  |     |  |  |
| 7 + 11  | Priaxor 4.17SC               | 4.0 to 8.0 fl oz/A  | fluxapyroxad + pyraclostrobin | 7   | 12  | N   |  |  |
| And rotat   | e with one of the following: |                     |                               |     |     |     |  |  |
| M01   | copper (OMRI) <sup>1</sup>   | at labeled rates    | copper                        | 0   | 24  | N   |  |  |
| M05   | chlorothalonil 6F            | 1.5 pt/A            | chlorothalonil                | 3   | 12  | N   |  |  |

<sup>&</sup>lt;sup>1</sup>There are several OMRI listed copper-based products; see labels for specifics. Copper applications may help suppress some fungal pathogens in organic production systems.

## **Fungal Leaf Spots**

Scout on a regular basis and begin preventative sprays when weather conditions favor disease development, or when symptoms of disease first appear, and repeat every 7-10 days. Do not apply FRAC code 11 fungicides more than 4 times in a single year. Tank mix FRAC code 7 or 11 fungicides with a protectant fungicide and rotate with other FRAC codes to help reduce resistance development.

| Code      | Product Name                 | Product Rate                        | Active Ingredient(s)               | PHI          | REI | Bee |
|-----------|------------------------------|-------------------------------------|------------------------------------|--------------|-----|-----|
|           | (*=Restricted Use)           |                                     | _                                  | ( <b>d</b> ) | (h) | TR  |
| Tank mix  | chlorothalonil 6F 1.5 pt/A o | r fixed copper at labeled rates wit | h one of the following fungicides: |              |     |     |
| 7         | Fontelis 1.67SC              | 10.0 to 24.0 fl oz/A                | penthiopyrad                       | 7            | 12  | L   |
| 7 + 12    | Miravis Prime                | 9.2 to 11.4 fl oz/A                 | pydiflumetofen + fludioxonil       | 0            | 12  |     |
| Tank mix  | chlorothalonil 6F 1.5 pt/A o | r fixed copper at labeled rates wit | h one of the following fungicides: |              |     |     |
| 11        | azoxystrobin 2.08F           | 6.0 to 15.5 fl oz/A                 | azoxystrobin                       | 0            | 4   | N   |
| 11        | Cabrio 20EG                  | 8.0 to 12.0 oz/A (Leaf Spots        | pyraclostrobin                     | 0            | 12  | N   |
|           |                              | only)                               |                                    |              |     |     |
| 3 + 11    | Quadris Top 1.67SC           | 8.0 to 14.0 fl oz/A                 | difenoconazole + azoxystrobin      | 0            | 12  |     |
| And rotat | e with one of the following: |                                     |                                    |              |     |     |
| M01       | copper (OMRI) <sup>1</sup>   | at labeled rates                    | copper                             | 0            | 24  | N   |
| M05       | chlorothalonil 6F            | 1.5 pt/A                            | chlorothalonil                     | 3            | 12  | N   |

<sup>&</sup>lt;sup>1</sup>There are several OMRI listed copper-based products; see labels for specifics. Copper applications may help suppress some fungal pathogens in organic production systems.

#### **Verticillium Wilt**

Best control can be accomplished by using a 4 to 5 year rotation with crops other than tomato, potato, pepper, strawberry, or any of the brambles. Varieties which appear to maintain yield in infested fields include Classic, and Epic. Soil fumigation will provide some control by delaying symptom expression. Use metam-sodium (Vapam HL - see label for specifics and restrictions). Broadcast treatments are superior to row treatments. Refer to section E 1.5. Soil Fumigation for details on application.

### **Viruses**

#### **Tomato Spotted Wilt Virus**

Tomato Spotted Wilt Virus is spread by thrips from flowering ornamental plants to eggplant. Do not grow any ornamental bedding plants in the same greenhouse as eggplant transplants. Monitor and scout greenhouses for thrips and begin an insecticide control program once observed.

## Garlic

#### **Recommended Varieties**

Obtain the best strains of Italian or German "Rocambole" garlic (late or pink-skinned type), Polish softneck types that will braid (no hard seed stalk), or Elephant types from a reputable agriculture products vendor or a local grower who has had success with fall-planted garlic. A locally grown strain will be hardy and may overwinter better than many commercially available strains. Avoid Creole garlics (also called Early, Louisiana, White Mexican, etc.), since they are not very winter-hardy and do not keep well.

Bulbs of both Creole and Italian garlic have a white outer skin, but the Italian type has a pink skin around each clove. Elephant garlic (*Allium ampeloprasum*) is a type of leek that produces bulbils, is milder than regular garlic, and up to four times larger. However, Elephant garlic may not yield well when fall-planted in areas with severe cold or extensive freezing and thawing cycles, which cause heaving. The Italian and Elephant types take about 220 days to mature.

Many of the most productive Italian garlic strains will produce seed stalks prior to harvest. Snap these seed stalks just as they begin to coil for best yields. "Rocambole" types have coiled seed stalks that are perfectly normal and not the result of any poor cultural practice or herbicide contamination.

#### **Recommended Nutrients Based on Soil Tests**

In addition to using the table below, check the suggestions on rate, timing, and placement of nutrients in your soil test report and chapter B Soil and Nutrient Management. Your state's soil test report recommendations and/or your farm's nutrient management plan supersede recommendations found below.

|                     |          | Soil Pl                              | nosphor | us Level      |              | Soil Po                 | tassium | Level         |              |   |
|---------------------|----------|--------------------------------------|---------|---------------|--------------|-------------------------|---------|---------------|--------------|---|
|                     |          | Low                                  | Med     | High<br>(Opt) | Very<br>High | Low                     | Med     | High<br>(Opt) | Very<br>High |   |
| Garlic <sup>1</sup> | N (lb/A) | P <sub>2</sub> O <sub>5</sub> (lb/A) |         |               |              | K <sub>2</sub> O (lb/A) |         |               |              | Nutrient Timing and Method                              |
| Garne               | 125      | 150                                  | 150     | 150           | 0            | 150                     | 150     | 150           | 0            | Total nutrient recommended                              |
|                     | 75       | 150                                  | 150     | 150           | 0            | 150                     | 150     | 150           | 0            | Broadcast and disk-in                                   |
|                     | $25^{2}$ | 0                                    | 0       | 0             | 0            | 0                       | 0       | 0             | 0            | Topdress <sup>2</sup> when 6 inches tall (March 15)     |
|                     | $25^{2}$ | 0                                    | 0       | 0             | 0            | 0                       | 0       | 0             | 0            | Topdress <sup>2</sup> 6 weeks after first split (May 1) |

<sup>&</sup>lt;sup>1</sup>Apply a total of 25-30 lb/A of sulfur (S) for most soils.

### **Planting**

Garlic cloves should be planted mid-October in central PA. They could be planted up to 10 days earlier in cool, short-season areas and up to 3 weeks later in warm, long-season areas. Growers should plant as late as possible to escape damage from the fall generation of the allium leafminer if present in the growing area (See "Allium Leafminers" in Insect Control section.) Yield tends to increase with the size of the mother bulb. Do **not** use the following for planting: long, slender cloves in the center of the bulb, cloves weighing less than 1 gram, or bulbs with side growths and very poor skin covering of cloves.

Garlic must be exposed to temperatures between 32-50°F (0-10°C) for about 2 months prior to the long daylength periods that induce bulbing. Fall-planted garlic establishes an excellent root system and receives a natural cold treatment that produces the highest possible garlic yields. Spring-planted garlic (*e.g.*, Elephant type) may be successful where it can be planted by early March.

#### **Spacing**

Cloves should be planted 4 by 4 inches apart in triple rows or multiple beds 16-18 inches apart. Between-row spacing depends on equipment available. Clove tops should be covered with 1-1½ inches of soil. Cloves must not be so deep that the soil will interfere with the growth of the bulbs, nor so shallow that rain, heaving from alternate freezing and thawing, and birds may dislodge them. Cloves placed with the root end down give optimum results. Cloves dropped into furrows will be in various positions and may produce plants with crooked necks.

<sup>&</sup>lt;sup>2</sup>Apply all topdressing at mid-day when plants are dry to reduce the chance of burn. Use ammonium sulfate for the second topdressing to help with pungency.

#### **Harvest and Post-Harvest Considerations**

Fall-planted garlic is ready for harvesting about the second week in July when 40-60% of the leaves have yellowed (garlic generally has 6 leaves). When plants reach this stage pull a sample. There are only about 10-14 days for optimum harvest, when each clove is fully segmented and yet fully covered by a tight outer skin. Before the optimum harvest time, garlic is unsegmented like an onion. After the optimum time, cloves may have separated, the outer sheath split, and part of the naked cloves may be exposed.

Run a cutter bar under the bulbs to cut the extensive root system and partially lift the bulbs. Bulbs can be pulled and gathered into windrows. Tops are placed uppermost in the windrow to protect bulbs from the sun. Garlic is left in the field for a week or more to dry or cure thoroughly. Curing can also be accomplished in a well-ventilated shed or barn. Use this option when rain is forecasted. Bulbs must be thoroughly dried before being shipped or stored.

After curing, remove the outer loose portions of the sheath, and trim the roots close to the bulbs. Braid or bunch the tops together or cut off the tops and bag the bulbs like dry onions. Discard diseased and damaged bulbs.

When properly cured, garlic keeps well under a wide range of temperatures. Temporary storage in open-mesh sacks in a dry, well-ventilated storage room at 60-90°F is acceptable. However, storage at 32-35°F and 65% relative humidity (the same conditions as required for onions) is best. Avoid prolonged storage near 40°F to prevent sprouting of cloves. and avoid a relative humidity above 70% to prevent sprouting and development of mold.

### Marketing

New growers should develop a local retail market (roadside stands, night markets, and gourmet restaurants), wholesale shipper, or processing market before planting. The demand for garlic is increasing due to recent reports about its health and medical benefits.

## **Weed Control**

# THE LABEL IS THE LAW-see the Pesticide Use Disclaimer on the first page of chapter F. Recommended Herbicides

- **1.** Identify the weeds in each field and select recommended herbicides. More information is available in the "Herbicide Effectiveness on Common Weeds in Vegetables" (Table E-3) in chapter E Pest Management.
- 2. Minimize herbicide resistance development. Identify the herbicide mode of action group number and follow recommended good management practices; bolded group numbers in tables below are herbicides at higher risk for selecting resistant weed populations. Include non-chemical weed control whenever possible.

| 1. Soil-A | 1. Soil-Applied (Pre-plant Incorporated or Preemergence) |              |                   |                        |            |            |  |  |  |  |
|-----------|--|--------------|-------------------|------------------------|------------|------------|--|--|--|--|
| Group     | Product Name<br>(*=Restricted Use)                       | Product Rate | Active Ingredient | Active Ingredient Rate | PHI<br>(d) | REI<br>(h) |  |  |  |  |
| 8         | Prefar 4E  | 5 to 6 qt/A  | bensulide         | 5 to 6 lb/A            |            | 12         |  |  |  |  |

<sup>-</sup>Labeled for pre-plant incorporated or preemergence applications; **do not** incorporate more than 2 inches deep (1 inch is optimum). -If applied preemergence, irrigate within 36 h of application with ½ inch of water; if not incorporated with irrigation or rainfall within 36 h, weed control maybe reduced.

<sup>-</sup>Provides control/suppression of some annual grass weeds and some broadleaves including pigweeds, purslane, and lambsquarters. -**Do not** apply more than 6 lb ai/A per season.

| 2. Poste | 2. Postemergence   |                 |                   |                        |              |     |  |  |  |  |
|----------|--------------------|-----------------|-------------------|------------------------|--------------|-----|--|--|--|--|
| Group    | Product Name       | Product Rate    | Active Ingredient | Active Ingredient Rate | PHI          | RE  |  |  |  |  |
|          | (*=Restricted Use) |                 |                   |                        | ( <b>d</b> ) | I   |  |  |  |  |
|          |                    |                 |                   |                        |              | (h) |  |  |  |  |
| 1        | Select 2EC         | 6 to 8 fl oz/A  | clethodim         | 0.07 to 0.125 lb/A     | 45           | 24  |  |  |  |  |
|          | Select Max 0.97EC  | 9 to 16 fl oz/A |                   |                        |              |     |  |  |  |  |
|          | Fusilade DX 2EC    | 8 to 12 fl oz/A | fluazifop         | 0.125 to 0.188 lb/A    | 45           | 12  |  |  |  |  |
|          | Poast 1.5EC        | 1 to 1.5 pt/A   | sethoxydim        | 0.2 to 0.3 lb/A        | 30           | 12  |  |  |  |  |

-Select 2EC: use crop oil concentrate (COC) at 1% v/v (1 gal/100 gal of spray solution). Select Max: use nonionic surfactant (NIS) at 0.25% v/v (1 qt/100 gal of spray solution). Fusilade DX: use COC at 1.0% v/v or NIS at 0.25% v/v. Poast: use COC at 1.0% v/v.

<sup>-</sup>The use of COC may increase the risk of crop injury when hot or humid conditions prevail. To reduce the risk of crop injury, omit additives or switch to NIS when grasses are small and soil moisture is adequate.

<sup>2.</sup> Postemergence Select, Select Max, Fusilade, Poast - continued next page

#### 2. Postemergence Select, Select Max, Fusilade, Poast - continued

- -Use lower labeled rates for annual grass control and higher labeled rates for perennial grass control.
- -Yellow nutsedge, wild onion, wild garlic, and broadleaf weeds will not be controlled.
- -Controls many annual and certain perennial grasses, including annual bluegrass, but Poast is preferred for goosegrass control. For best results, treat annual grasses when they are actively growing and before tillers are present. Control may be reduced if grasses are large or under hot or dry weather conditions. Repeated applications may be necessary to control certain perennial grasses. If repeated applications are necessary, allow 14 days between applications. -**Do not** tank mix with or apply within 2 to 3 days of any other pesticide, unless labeled, as this may increase the risk of crop injury or reduce the control of grasses.
- -Rainfastness is 1 h.
- -Do not apply more than 8 fl oz of Select 2EC in a single application and do not exceed 2 applications per season; do not apply more than 32 fl oz of Select Max in a single application and do not exceed 4 pt/A for the season.
- -Do not apply more than 24 fl oz/A of Fusilade DX in a single application and do not exceed 3 pt/A for the season.

-Do not apply more than 1.5 pt/A of Poast in a single application and do not exceed 4.5 pt/A for the season.

| 6 | Maestro 2E / Moxy 2E | 1.5 to 2 pt/A | bromoxynil | 0.38 to 0.5 lb/A | 60/112* | 24 |
|---|----------------------|---------------|------------|------------------|---------|----|
|   |                      |               |            |                  |         |    |

- -Apply after garlic emergence but before 12 inches in height.
- -Apply in a minimum of 20 gal/A. No surfactant or adjuvant is recommended due to risk of crop injury.
- -Apply to small broadleaf weeds (up to 4-leaf stage, 2 inches in height or 1 inch diameter).
- -Rainfastness 1 h. **Do not** apply more than 2 pt/A during the season.
- -Do not harvest for 112 days after application on mineral soils or 60 days on muck soils grown in the northeastern US.

| 3. Other | Labeled Herbicides These products are labeled by                 | ut limited local data are available; and/or are labeled but not |  |  |  |  |  |
|----------|--|---|--|--|--|--|--|
| recommen | recommended in our region due to potential crop injury concerns. |   |  |  |  |  |  |
| Group    | Product Name (*=Restricted Use) Active Ingredient                |   |  |  |  |  |  |
| 3        | Prowl H20 / Prowl 3.3EC  | pendimethalin   |  |  |  |  |  |
| 14       | Aim  | carfentrazone   |  |  |  |  |  |
| 14       | Chateau  | flumioxazin   |  |  |  |  |  |
| 14       | Goal or GoalTender   | oxyfluorfen   |  |  |  |  |  |
| 15       | Outlook  | dimethenamid  |  |  |  |  |  |

## **Insect Control**

# THE LABEL IS THE LAW-see the Pesticide Use Disclaimer on the first page of chapter F. Recommended Insecticides

#### **Allium Leafminers**

This new pest to the mid-Atlantic area is a grey-black fly with a distinctive yellow or orange patch on its head, yellow sides and "knees" (femur-tibia junction), and white halteres (knobs in place of 2<sup>nd</sup> pair of wings). Larvae are a typical whitish maggot. Leek (*A. porrum*) and scallions (green onions) tends to be the most damaged Allium species or cultivars. Adult females repeatedly puncture leaves with their ovipositors, resulting in a line of small white dots. Leaves can be wavy, curled and distorted. Larvae mine leaves and move towards and into bulbs and leaf sheathes where they pupate. Covering plants in April-May, or September-October, during adult flight, can exclude the pest. Other suggested methods include avoiding the adult oviposition period by delaying planting in the spring. Systemic and contact insecticides can be effective.

| Apply o | ne of the following forn           | nulations:           |                              |         |            |           |
|---------|------------------------------------|----------------------|------------------------------|---------|------------|-----------|
| Group   | Product Name<br>(*=Restricted Use) | Product Rate         | Active Ingredient(s)         | PHI (d) | REI<br>(h) | Bee<br>TR |
| 3A      | Mustang Maxx*                      | 2.88 to 4.0 fl oz/A  | zeta-cypermethrin            | 7       | 12         | Н         |
| 3A      | Warrior II*                        | 1.28 to 1.92 fl oz/A | lambda-cyhalothrin           | 14      | 24         | Н         |
| 4A      | Scorpion 35 SL                     | 8.75 to 10.5 fl oz/A | dinotefuran - soil           | 21      | 12         | Н         |
| 4A      | Scorpion 35 SL                     | 5.25 to 7.0 fl oz/A  | dinotefuran - foliar         | 1       | 12         | Н         |
| 4A      | Venom 70SG                         | 5.0 to 6.0 oz/A      | dinotefuran - soil           | 21      | 12         | Н         |
| 4A      | Venom 70SG                         | 3.0 to 4.0 oz/A      | dinotefuran - foliar         | 1       | 12         | Н         |
| 5       | Entrust SC (OMRI)                  | 3.0 to 6.0 fl oz/A   | spinosad                     | 1       | 4          | M         |
| 5       | Radiant SC                         | 6.0 to 10.0 fl oz/A  | spinetoram                   | 1       | 4          | M         |
| 17      | Trigard 75WSP                      | 2.66 oz/A            | cyromazine                   | 0       | 12         | Н         |
| 28      | Exirel                             | 13.5 to 20.5 fl oz/A | cyantraniliprole             | 1       | 12         | Н         |
| 28 + 6  | Minecto Pro*                       | 7.0 to 10.0 fl oz/A  | cyantraniliprole + abamectin | 30      | 12         | Н         |

#### F. Garlic

### **Beet Armyworms (BAW)**

Beet armyworm comes into our area from the South usually in late July. Female moths lay egg masses on the underside of leaves that are covered in scales with a fuzzy appearance. Young larvae are greyish or dark green with distinct dark heads. Most larvae have a distinct black spot on the second abdominal segment. BAW damage is characterized by leaf skeletonization. One of the best scouting methods is to examine nearby pigweed or lambsquarters weeds, as BAW typically infests those plants first. BAW control can be challenging as they are resistant to certain insecticides, particularly pyrethroids.

| Apply o | Apply one of the following formulations: |                     |                              |     |     |     |  |  |  |  |  |
|---------|--|---------------------|------------------------------|-----|-----|-----|--|--|--|--|--|
| Group   | Product Name                             | Product Rate        | Active Ingredient(s)         | PHI | REI | Bee |  |  |  |  |  |
|         | (*=Restricted Use)                       |                     |                              | (d) | (h) | TR  |  |  |  |  |  |
| 1A      | Lannate LV*                              | 1.5 pt/A            | methomyl                     | 7   | 48  | Н   |  |  |  |  |  |
| 5       | Entrust SC (OMRI)                        | 3.0 to 6.0 fl oz/A  | spinosad                     | 1   | 4   | M   |  |  |  |  |  |
| 5       | Radiant SC                               | 5.0 to 10.0 fl oz/A | spinetoram                   | 1   | 4   | M   |  |  |  |  |  |
| 28      | Vantacor                                 | 1.2 to 2.5 fl oz/A  | chlorantraniliprole          | 1   | 4   | L   |  |  |  |  |  |
| 28      | Coragen 1.67SC                           | 3.5 to 7.5 fl oz/A  | chlorantraniliprole          | 1   | 4   | L   |  |  |  |  |  |
| 28 + 6  | Minecto Pro*                             | 5.5 to 10.0 fl oz/A | cyantraniliprole + abamectin | 30  | 12  | Н   |  |  |  |  |  |

## **Thrips**

Thrips have mouth parts that pierce plant tissue and remove plant liquids resulting in whitish or chlorotic streaks or blotches. During hot, dry weather, the population of thrips increases following harvest of adjacent alfalfa or grain fields; thrips could at this time pose the most serious insect problem on garlic.

| Group           | Product Name              | Product Rate         | Active Ingredient(s)         | PHI          | REI | Bee |
|-----------------|---------------------------|----------------------|------------------------------|--------------|-----|-----|
|                 | (*=Restricted Use)        |                      |                              | ( <b>d</b> ) | (h) | TR  |
| 1B              | Malathion 57 EC           | 1.5 to 2.0 pt/A      | malathion                    | 3            | 24  | Н   |
| 3A <sup>1</sup> | Mustang Maxx*             | 2.88 to 4.0 fl oz/A  | zeta-cypermethrin            | 7            | 12  | Н   |
| 3A              | Permethrin 3.2EC*, others | 6.0 to 12.0 fl oz/A  | permethrin                   | 1            | 12  | Н   |
| 3A              | Proaxis*                  | 2.56 to 3.84 fl oz/A | gamma-cyhalothrin            | 14           | 24  | Н   |
| 3A              | Warrior II*               | 1.28 to 1.92 fl oz/A | lambda-cyhalothrin           | 14           | 24  | Н   |
| 4A <sup>2</sup> | Assail 30SG               | 5.0 to 8.0 oz/A      | acetamiprid                  | 7            | 12  | M   |
| 4A              | Scorpion 35 SL            | 8.75 to 10.5 fl oz/A | dinotefuran - soil           | 21           | 12  | Н   |
| 4A              | Scorpion 35 SL            | 5.25 to 7.0 fl oz/A  | dinotefuran - foliar         | 1            | 12  | Н   |
| 4A              | Venom 70SG                | 5.0 to 6.0 oz/A      | dinotefuran - soil           | 21           | 12  | Н   |
| 4A              | Venom 70SG                | 3.0 to 4.0 oz/A      | dinotefuran - foliar         | 1            | 12  | Н   |
| 5               | Entrust SC (OMRI)         | 3.0 to 6.0 fl oz/A   | spinosad                     | 1            | 4   | M   |
| 5               | Radiant SC                | 6.0 to 10.0 fl oz/A  | spinetoram                   | 1            | 4   | M   |
| 23              | Movento (larvae)          | 5.0 fl oz/A          | spirotetramat                | 3            | 24  | L   |
| 23+7C           | Senstar (larvae)          | 10.0 fl oz/A         | spirotetramat + pyriproxyfen | 3            | 24  | L   |
| 28 + 6          | Minecto Pro*              | 7.0 to 10.0 fl oz/A  | cyantraniliprole + abamectin | 30           | 12  | Н   |

<sup>&</sup>lt;sup>1</sup>Resistance concerns with western flower thrips. <sup>2</sup>Resistance concerns with tobacco thrips

## **Disease Control**

# THE LABEL IS THE LAW-see the Pesticide Use Disclaimer on the first page of chapter F. Recommended Fungicides

#### **Nematodes**

#### Bloat Nematode (Ditylenchus dipsaci)

Infected garlic appears bloated and twisted, with swollen leaves and distorted and cracked bulbs. Secondary infection by *Fusarium* spp. is common. Currently there are no certification programs for garlic; make sure your supplier produces clean seed cloves. Avoid planting bulbs that are split, have damaged basal plates or are desiccated. Plant garlic in a location that has not been cropped to garlic or another *Allium* crop for at least 4 years. Following harvest, planting biofumigant cover crops may help reduce nematode levels. Keep soils moist since the bloat nematode cannot survive long periods in high moisture. Implement good sanitation practices and avoid dumping culls and other infested debris in the field.

### Damping-off caused by Pythium and Rhizoctonia

Use clean pathogen-free seed that has been treated with a fungicide.

| Code     | Product Name           | Product Rate                                | Active Ingredient(s)     | PHI          | REI          | Bee |
|----------|------------------------|---|--------------------------|--------------|--------------|-----|
|          | (*=Restricted Use)     |   | _                        | ( <b>d</b> ) | ( <b>h</b> ) | TR  |
| Apply o  | ne of the following at | planting to help manage damping-off pa      | athogens:                |              |              |     |
| For Pyth | nium only:             |   |                          |              |              |     |
| 4        | MetaStar 2E AG         | 2.0 to 4.0 pt/A                             | metalaxyl                | AP           | 48           | N   |
| 4        | Ridomil Gold 4SL       | 0.5 to 1.0 pt/A                             | mefenoxam                | 7            | 12           | N   |
| 4        | Ultra Flourish 2E      | 1.0 to 2.0 pt/A                             | mefenoxam                | AP           | 48           | N   |
| For Rhiz | zoctonia only:         |   |                          |              |              |     |
| 11       | azoxystrobin 2.08F     | 0.40 to 0.80 fl oz/1000 row ft              | azoxystrobin             | 0            | 4            | N   |
| For Pyth | nium and Rhizoctonia:  |   |                          |              |              |     |
| 4 + 11   | Uniform 3.66SE         | 0.34 fl oz/1000 row ft in furrow, see label | mefenoxam + azoxystrobin | AP           | 0            | N   |

## **Bacterial and Fungal Diseases**

### **Botrytis Leaf Blight**

Scout fields regularly. Cool summer temperatures (55 to  $75^{\circ}$ F) and long periods of leaf wetness provide optimum environmental conditions for rapid leaf blighting. Older plants are more susceptible to Botrytis infection than younger plants. Apply the following preventatively when weather conditions favor disease development and repeat at 7-10 day intervals. **Do not** make more than 2 consecutive applications of Endura or Pristine before switching to a fungicide with a different mode of action. Thoroughly disc or plow under plant debris after harvest.

| Code  | Product Name                      | Product Rate         | Active Ingredient(s)         | PHI | REI | Bee |  |  |  |
|---|-----------------------------------|----------------------|------------------------------|-----|-----|-----|--|--|--|
|   | (*=Restricted Use)                |                      |                              | (d) | (h) | TR  |  |  |  |
| Tank mix and/or alternate chlorothalonil 6F |                                   |                      |                              |     |     |     |  |  |  |
| M05   | chlorothalonil 6F                 | 1.0 to 3.0 pt /A     | chlorothalonil               | 7   | 12  | N   |  |  |  |
| With one of the following:                  |                                   |                      |                              |     |     |     |  |  |  |
| 3 + 9                                       | Inspire Super 2.82EW <sup>1</sup> | 16.0 to 20.0 fl oz/A | difenoconazole + cyprodonil  | 7   | 12  |     |  |  |  |
| 3 + 11                                      | Quilt Xcel 2.2SE <sup>2</sup>     | 17.5 to 26.0 fl oz/A | propiconazole + azoxystrobin | 14  | 12  | N   |  |  |  |
| 7   | Endura 70W <sup>1</sup>           | 6.8 oz/A             | boscalid                     | 7   | 12  |     |  |  |  |
| 7 + 11                                      | Pristine 38WG                     | 14.5 to 18.5 oz/A    | boscalid + pyraclostrobin    | 7   | 12  |     |  |  |  |
| 29  | Omega 500F <sup>1,2</sup>         | 1.0 pt/A             | fluazinam                    | 7   | 12  | N   |  |  |  |

<sup>&</sup>lt;sup>1</sup>Also manages purple blotch.

#### Downy Mildew (Peronospora destructor)

The pathogen can survive as oospores in the soil, or on bulbs, sets and seed. Downy Mildew development is promoted by cool, moist conditions. Management begins with planting pathogen-free seed or sets and crop rotations of at least 3 years without related crops. Be sure to eliminate culls and volunteers from the field.

| Code    | Product Name                             | Product Rate            | Active Ingredient(s)                 | PHI          | REI          | Bee |
|---------|--|-------------------------|--------------------------------------|--------------|--------------|-----|
|         | (*=Restricted Use)                       |                         | _                                    | ( <b>d</b> ) | ( <b>h</b> ) | TR  |
| Tank m  | ix chlorothalonil                        |                         |                                      |              |              |     |
| M05     | chlorothalonil 6F                        | 1.0 to 3.0 pt /A        | chlorothalonil                       | 7            | 12           | N   |
| With on | e of the following fungicides and rotate | between fungicides with | h different modes of action (FRAC co | odes):       |              |     |
| 3 + 11  | Quilt Xcel 2.2SE                         | 17.5 to 26.0 fl oz/A    | propiconazole + azoxystrobin         | 14           | 12           | N   |
| 11      | azoxystrobin 2.08F                       | 9.0 to 15.5 fl oz/A     | azoxystrobin                         | 0            | 4            | N   |
| 11      | Cabrio 20EG                              | 12.0 oz/A               | pyraclostrobin                       | 7            | 12           | N   |
| 11      | Reason 500SC                             | 5.5 fl oz/A             | fenamidone                           | 7            | 12           |     |
| 29      | Omega 500F <sup>1</sup>                  | 1.0 pt/A                | fluazinam                            | 7            | 12           | N   |
| 40      | Forum 4.17SC                             | 6.0 fl oz/A             | dimethomorph                         | 0            | 12           | N   |
| 40 + 45 | Zampro 525SC                             | 14.0 fl oz/A            | dimethomorph + ametoctradin          | 0            | 12           |     |
| 40 + 49 | Orondis Ultra 2.33SC                     | 5.5 to 8.0 fl oz/A      | mandipropamid + oxathiapiprolin      | 7            | 4            |     |

<sup>&</sup>lt;sup>1</sup>Also manages Botrytis leaf blight and purple blotch.

## **Fusarium Basal Rot** (*Fusarium* spp.)

The fungus infects and causes decay of the basal plate. During the growing season, leaves can turn yellow and then brown. This disease is favored by very warm soil temperatures, so symptoms are most frequently observed in mid-

<sup>&</sup>lt;sup>2</sup> Also manages Downy Mildew.

#### F. Garlic

to late summer. A 4-year crop rotation with non-hosts is the most effective management strategy. There are currently no fungicides registered for the management of this disease. Hot water treating cloves may reduce disease in low disease pressure environments.

## Purple Blotch (Alternaria porri)

Scout fields regularly. Purple blotch development increases with high humidity, rain and persistent dews with an optimum 71 to 85°F temperature range. Apply one of the following preventatively when weather conditions favor disease development and repeat at 7 to10-day intervals. **Do not** apply Pristine, azoxystrobin (both FRAC code 11) or Endura (FRAC code 7) more than once before switching to a fungicide with a different mode of action (FRAC code). Thoroughly disc or plow under plant debris after harvest.

| Code     | Product Name                      | Product Rate Active Ingredient(s) |  | PHI | REI | Bee |
|----------|-----------------------------------|-----------------------------------|--|-----|-----|-----|
|          | (*=Restricted Use)                |                                   |  | (d) | (h) | TR  |
| Tank mi  | x                                 |                                   |  |     |     |     |
| M05      | chlorothalonil 6F                 | 1.0 to 3.0 pt /A                  | chlorothalonil                         | 7   | 12  | N   |
| With one | of the following fungicides       | and rotate between fung           | icides with different modes of action: |     |     |     |
| 3        | tebuconazole 3.6F                 | 4.0 to 6.0 fl oz/A                | tebuconazole                           | 7   | 12  | N   |
| 3 + 9    | Inspire Super 2.82EW <sup>1</sup> | 16.0 to 20.0 fl oz/A              | difenoconazole + cyprodonil            | 7   | 12  |     |
| 3 + 11   | Quilt Xcel 2.2SE                  | 17.5 to 26.0 fl oz/A              | propiconazole + azoxystrobin           | 14  | 12  | N   |
| 7        | Endura 70W                        | 6.8 oz/A                          | boscalid                               | 7   | 12  |     |
| 7        | Fontelis 1.67SC                   | 16.0 to 24.0 fl oz/A              | penthiopyrad                           | 3   | 12  | L   |
| 11       | azoxystrobin 2.08F                | 9.0 to 15.5 fl oz/A               | azoxystrobin                           | 0   | 4   | N   |
| 11       | Cabrio 20EG                       | 8.0 to 12.0 oz/A                  | pyraclostrobin                         | 7   | 12  | N   |
| 29       | Omega 500F 1,2                    | 1.0 pt/A                          | fluazinam                              | 7   | 12  | N   |

<sup>&</sup>lt;sup>1</sup>Also labeled for Botrytis leaf blight.

## White Rot (Sclerotium cepivorum)

Disease development is favored by cool, moist soil conditions. Infection occurs at soil temperatures ranging from 50 to 75°F, with the optimum at 60 to 65°F. The disease is greatly inhibited at soil temperatures above 78°F. Sclerotia can survive for over 20 yr, even in the absence of a host plant. Soil moisture conditions that are favorable for onion and garlic growth are also ideal for white rot development. Rotate between crops for as many years as possible.

| Code     | Product Name  | Product Rate   | Active Ingredient(s) | PHI | REI | Bee |  |
|----------|---|--|----------------------|-----|-----|-----|--|
|          | (*=Restricted Use)  |  |                      | (d) | (h) | TR  |  |
| At plant | ting, apply an in-furrow treatment of on  | e of the following:  |                      |     |     |     |  |
| 2        | iprodione 4F (spray both the cloves and the covering soil used to fill furrow; maximum application: 1 per year) | 4.0 pt in 20 gal of water<br>minimum based on a<br>38 to 40-inch row spacing | iprodione            | AP  | 24  | N   |  |
| 3        | tebuconazole 3.6F<br>(immediately after seeding; can also<br>be applied via drip irrigation)                    | 20.5 fl oz/A in a 4 to6-inch band over the top or in-furrow                  | tebuconazole         | 7   | 12  | N   |  |
| 12       | Cannonball 50WP (prior to seed placement)   | 0.5 oz/1000 ft row in-furrow   | fludioxonil          | 7   | 12  | L   |  |
| Two add  | ditional foliar applications of tebuconaz   | ole may be applied:  |                      |     | •   |     |  |
| 3        | tebuconazole 3.6F   | 4.0 to 6.0 fl oz/A   | tebuconazole         | 7   | 12  | N   |  |
|          |   |  |                      | ·   |     |     |  |

Note: In treated fields, do not grow crops other than garlic and leafy vegetables during the harvest year, and do not grow garlic, leafy vegetables, tomatoes, root crops, cereal grains, or soybeans during the following year.

<sup>&</sup>lt;sup>2</sup>Also labeled for Downy Mildew.

## **Greens (Mustard, Turnip)**

#### **Recommended Varieties**

Note: For Kale and Collard Greens, see the Cole Crops section

| Туре                       | Variety <sup>1</sup>  | Use           | Hybrid | Season      | Description             |
|----------------------------|-----------------------|---------------|--------|-------------|-------------------------|
| Asian Mustard <sup>2</sup> | Carlton Komatsuna     | Cooked, Salad | Yes    | Spring/Fall | Green, flat leaf        |
|                            | Green Mizuna          | Cooked, Salad | No     | Spring/Fall | Green, serrated leaf    |
|                            | Koji Tatsoi           | Cooked, Salad | Yes    | Spring/Fall | Green, heavy savoy leaf |
|                            | Miz America           | Cooked, Salad | Yes    | Spring/Fall | Dark red, toothed leaf  |
|                            | Red Kingdom           | Cooked, Salad | Yes    | Spring/Fall | Purple, serrated leaf   |
|                            | Tatsoi                | Cooked, Salad | No     | Spring/Fall | Green, semi savoy leaf  |
| Mustard                    | Florida Broadleaf     | Cooked        | No     | Fall        | Green, flat leaf        |
|                            | Garnet Giant          | Salad         | No     | Fall        | Red, flat leaf          |
|                            | Green Wave            | Cooked, Salad | No     | Fall        | Green, curled leaf      |
|                            | Red Giant             | Cooked, Salad | No     | Fall        | Red, crinkled leaf      |
|                            | Red Splendor          | Cooked, Salad | No     | Spring/Fall | Red, serrated leaf      |
|                            | Savannah              | Cooked        | Yes    | Spring/Fall | Green, flat leaf        |
|                            | Scarlet Frills        | Salad         | No     | Spring/Fall | Red, ruffled leaf       |
|                            | Southern Giant Curled | Cooked        | No     | Fall        | Green, curled leaf      |
|                            | Tendergreen           | Cooked        | No     | Fall        | Green, flat leaf        |
| Turnip                     | Alamo                 | Cooked, Salad | Yes    | Spring/Fall | Green, flat leaf        |
| •                          | All Top               | Cooked        | Yes    | Fall        | Green, flat leaf        |
|                            | Seven Top             | Cooked        | No     | Fall        | Green, serrated leaf    |
| 17                         | Topper                | Cooked        | Yes    | Spring/Fall | Green, serrated leaf    |

<sup>&</sup>lt;sup>1</sup>Listed alphabetically within type.

#### **Recommended Nutrients Based on Soil Tests**

In addition to using the table below, check the suggestions on rate, timing, and placement of nutrients in your soil test report and chapter B Soil and Nutrient Management. Your state's soil test report recommendations and/or your farm's nutrient management plan supersede recommendations found below.

|                     |          | Soi                                  | l Phospl | norus Le                | evel | Soil Potassium Level |      |                            |      |                             |
|---------------------|----------|--------------------------------------|----------|-------------------------|------|----------------------|------|----------------------------|------|-----------------------------|
|                     |          | Low Med High Very                    |          | Low                     | Med  | High                 | Very |                            |      |                             |
| Greens <sup>1</sup> |          |                                      |          | (Opt)                   | High |                      |      | (Opt)                      | High |                             |
| (Mustard,           | N (lb/A) | P <sub>2</sub> O <sub>5</sub> (lb/A) |          | K <sub>2</sub> O (lb/A) |      |                      |      | Nutrient Timing and Method |      |                             |
| Turnip)             | 50-170   | 150                                  | 100      | 50                      | 0    | 150                  | 100  | 50                         | 0    | Total nutrient recommended  |
| • •                 | 50       | 150                                  | 100      | 0 50 0                  |      | 150                  | 100  | 50                         | 0    | Broadcast and disk-in       |
|                     | 25-60    | 0                                    | 0        | 0                       | 0    | 0                    | 0    | 0                          | 0    | Topdress after each cutting |

<sup>&</sup>lt;sup>1</sup>Apply 25-30 lb/A of sulfur (S) for most soils.

#### Seeding

Seed in early- to mid-August for fall harvest. Mustards and turnip greens planted in the spring are susceptible to bolting if exposed to cold temperatures for prolonged periods of time, and only bolt-resistant varieties such as Savanna mustard and Alamo turnip should be grown. Later spring plantings (April) have a lower risk of bolting. For all plantings, sow 3-4 lb/A of seed in rows 12-24 inches apart. A wide variety of mustards are available for incorporating into salad mixes for microgreens or baby salad mixes. These are sown in beds or trays as a broadcast or in narrow rows. They can be seeded from late winter through late fall in high tunnels for successive harvests.

#### **Harvest and Post-Harvest Considerations**

Greens for baby salad mixes are cut at ground level for a single harvest, or 1-2 inches from the ground for multiple cuts. Larger turnip, mustard, and Asian mustards may be harvested by cutting off entire plants near ground level for a single harvest, or by cutting 2-6 inches above the ground to allow for regrowth. For processing, greens are machine cut 4-6 inches from the ground when full tonnage has been achieved but before petioles and midribs have become too large. Multiple harvests may be possible.

<sup>&</sup>lt;sup>2</sup>Asian mustards recommended growing season for full size harvest without bolting. Greens may be planted throughout the year for harvest in the baby stage. For spring planting, Asian mustards should be planted after frost risk to avoid bolting.

#### F. Greens (Mustard, Turnip)

Greens should be transported as quickly as possible to the packing area. Hydrocooling or vacuum cooling are recommended for pre-cooling. Greens should be held as close to 32°F as possible, because of their perishability. At this temperature, greens can be held 10-14 days. Relative humidity of at least 95% is desirable to prevent wilting. Air circulation should be adequate to remove heat of respiration, but not too rapid to speed transpiration and wilting. Greens are commonly shipped with plastic package and top ice. Greens packed in polyethylene-lined crates and protected by crushed ice keep in excellent condition if kept near 32°F but deteriorate rapidly at higher temperatures.

## **Weed Control**

## THE LABEL IS THE LAW-see the Pesticide Use Disclaimer on the first page of chapter F. Recommended Herbicides

- 1. Identify the weeds in each field and select recommended herbicides. More information is available in the "Herbicide Effectiveness on Common Weeds in Vegetables" (Table E-3) in chapter E Pest Management.
- 2. Minimize herbicide resistance development. Identify the herbicide mode of action group number and follow recommended good management practices; bolded group numbers in tables below are herbicides at higher risk for selecting resistant weed populations. Include non-chemical weed control whenever possible.

| 115K 10               | r selecting resistant w  | eed populations. meru   | de non-enemiear weed   | control whenever poss   | ioic.                  |            |
|-----------------------|--|---|--|---|------------------------|------------|
| 1. Soil-A             | Applied (Pre-plant Inc   | orporated or Preeme   | rgence)  |   |                        |            |
| Group                 | Product Name<br>(*=Restricted Use)   | Product Rate Active Ingredient Active Ingredie  |  | Active Ingredient Rate  | PHI<br>(d)             | REI<br>(h) |
| 3                     | Dacthal 6F<br>Dacthal W-75   | 6 to 14 pt/A<br>6 to 14 lb/A  | •  |   | -                      | 12         |
| for applic            | cations over the top of transp<br>weeds, including common                      | eens for pre-plant incorporate<br>plants without injury (will not<br>purslane. Results have been<br>tion are followed by rainfall | t control emerged weeds). P<br>most consistent when used i   | rimarily controls annual gra<br>n fields with coarse -texture | sses and<br>d soils le | l a few    |
| 3                     | Treflan 4EC         1 to 1.5 pt/A         trifluralin         0.5 to 0.75 lb/A |   |  |   |                        |            |
| -Primarily            | controls annual grasses and  | essing and mustard greens.<br>a few broadleaf weeds. Poo<br>conditions are expected, or   | r incorporation can reduce of                                | verall weed control. Do not                                   | use (or                |            |
| 8                     | Prefar 4E  | 5 to 6 qt/A   | bensulide  | 5 to 6 lb/A   |                        |            |
|                       | for mustard greens.  |   |  |   |                        |            |
| -If applied 36 h, wee | preemergence, irrigate with<br>ed control maybe reduced. P                     | preemergence applications;<br>in 36 h of application with <sup>1</sup> / <sub>2</sub><br>rovides control/suppression              | 2 inch of water; if not incorp<br>of some annual grass weeds | porated with irrigation or rai                                | nfall wit              |            |
| pigweeds              | s, purslane, and lambsquarter  | rs. <b>Do not</b> apply more than 6   | lb aı/A per season.  |   |                        |            |

| 2. Postemergence |                                    |                                   |                   |                        |         |                |  |  |  |  |
|------------------|------------------------------------|-----------------------------------|-------------------|------------------------|---------|----------------|--|--|--|--|
| Group            | Product Name<br>(*=Restricted Use) | Product Rate                      | Active Ingredient | Active Ingredient Rate | PHI (d) | RE<br>I<br>(h) |  |  |  |  |
| 1                | Select 2EC<br>Select Max 0.97EC    | 6 to 8 fl oz/A<br>9 to 16 fl oz/A | clethodim         | 0.07 to 0.125 lb/A     | 14      | 24             |  |  |  |  |
|                  | Poast 1.5EC                        | 1 to 1.5 pt/A                     | sethoxydim        | 0.2 to 0.3 lb/A        | 30      | 12             |  |  |  |  |

-Select 2EC: use crop oil concentrate (COC) at 1% v/v (1 gal/100 gal of spray solution). Select Max: use nonionic surfactant (NIS) at 0.25% v/v (1 qt/100 gal of spray solution). Poast: Apply with COC at 1.0% v/v.

- -The use of COC may increase the risk of crop injury when hot or humid conditions prevail. To reduce the risk of crop injury, omit additives or switch to NIS when grasses are small and soil moisture is adequate. Use lower labeled rates for annual grass control and higher labeled rates for perennial grass control.
- -Yellow nutsedge, wild onion, wild garlic, and broadleaf weeds will not be controlled. Controls many annual and certain perennial grasses, including annual bluegrass, but Poast is preferred for goosegrass control. For best results, treat annual grasses when they are actively growing and before tillers are present. Control may be reduced if grasses are large or under hot or dry weather conditions.
- -Repeated applications may be necessary to control certain perennial grasses. If repeat applications are necessary, allow 14 days between applications. -Rainfastness is 1 h.
- **-Do not** tank mix with or apply within 2 to 3 days of any other pesticide, unless labeled, as this may increase the risk of crop injury or reduce the control of grasses. **Do not** apply more than 8 fl oz of Select 2EC in a single application and **do not** exceed 2 pt/A for the season; **do not** apply more than 16 fl oz of Select Max in a single application and **do not** exceed 4 pt/A for the season.

-Do not apply more than 1.5 pt/A Poast in a single application and do not exceed 3 pt/A for the season.

<sup>2.</sup> Postemergence - continued next page

2. Postemergence - continued

| Į | 4 | Stinger 3A / Spur 3A | 4 to 8 fl oz/A | clopyralid | 0.047 to 0.188 lb/A | 30/15 | 12 |
|---|---|----------------------|----------------|------------|---------------------|-------|----|

- -Labeled for mustard greens and turnip greens. Spray additives are not needed or required by the label, and are not recommended -Stinger controls composite and legume weeds including galinsoga, ragweed species, common cocklebur, groundsel, pineappleweed, clover, and vetch. Perennials controlled include Canada thistle, goldenrod species, aster species, and mugwort (wild chrysanthemum). -Stinger is very effective on small seedling annual and emerging perennial weeds less than 2-4 inches tall but is less effective and takes longer to work when weeds are larger. Use 2 to 4 fl oz/A to control annual weeds less than 2 inches tall. Increase the rate to 4 to 8 fl oz/A to control larger annual weeds. Apply the maximum rate of 8 fl oz/A to suppress or control perennial weeds.
- -Observe follow crop restrictions or injury may occur from herbicide carryover.
- -Rainfastness is 6 h. Do not harvest mustard greens within 30 days of harvest or turnip greens within 15 days of harvest.
- -Maximum Stinger application per year: 8 fl oz/A; maximum number of applications: 1 for turnip greens, 2 for mustard greens.

| 3. Posth | 3. Postharvest                         |                                 |                   |                        |            |            |  |  |
|----------|--|---------------------------------|-------------------|------------------------|------------|------------|--|--|
| Group    | Product Name<br>(*=Restricted Use)     | Product Rate                    | Active Ingredient | Active Ingredient Rate | PHI<br>(d) | REI<br>(h) |  |  |
| 22       | Gramoxone SL 2.0*<br>Gramoxone SL 3.0* | 2.25 to 3 pt/A<br>1.5 to 2 pt/A | paraquat          | 0.56 to 0.75 lb/A      |            | 24         |  |  |

- -A Supplemental Label in DE for the use of both Gramoxone formulations for postharvest application to desiccate the crop. Apply after the last harvest for bareground or plasticulture. Always include an adjuvant. Spray coverage is essential for optimum effectiveness. See the label for additional information and warnings.
- -Rainfastness 30 min. A maximum of 2 applications for crop desiccation are allowed.
- -Restricted-use pesticide. Only certified applicators, who successfully complete the paraquat-specific training, can mix, load or apply paraquat. Application of paraquat "under the direct supervision" of a certified applicator is no longer allowed. Required training link (http://usparaquattraining.com); certified applicators must repeat training every three years.

| 4. Other | 4. Other Labeled Herbicides These products are labeled but limited local data are available; and/or are labeled but not |               |  |  |  |  |  |
|----------|---|---------------|--|--|--|--|--|
| recommen | recommended in our region due to potential crop injury concerns.  |               |  |  |  |  |  |
| Group    | Product Name (*=Restricted Use) Active Ingredient   |               |  |  |  |  |  |
| 3        | Satellite Hydrocap (mustard and turnip greens)  | pendimethalin |  |  |  |  |  |
| 14       | Aim   | carfentrazone |  |  |  |  |  |
| 15       | Devrinol (Mustard greens only) napropamide  |               |  |  |  |  |  |

# **Insect Control**

# THE LABEL IS THE LAW-see the Pesticide Use Disclaimer on the first page of chapter F. Recommended Insecticides

**Aphids** 

| Group   | Product Name                 | Product Rate                 | Active Ingredient(s)              | PHI | REI          | Bee |
|---------|------------------------------|------------------------------|-----------------------------------|-----|--------------|-----|
|         | (*=Restricted Use)           |                              | and Crop Restrictions             | (d) | ( <b>h</b> ) | TR  |
| 1B      | Dimethoate 400               | 0.5 pt/A                     | dimethoate                        | 14  | 48           | Н   |
| 1B      | Malathion 57 EC <sup>1</sup> | 1.0 to 1.6 pt/A <sup>1</sup> | malathion                         | 7   | 12           | Н   |
| 3A + 4A | Leverage 360*                | 3.0 fl oz/A                  | imidacloprid + beta-cyfluthrin    | 7   | 12           | Н   |
| 4A      | Actara 25WDG                 | 1.5 to 3.0 oz/A              | thiamethoxam                      | 7   | 12           | Н   |
| 4A      | Platinum 75SG                | 5.0 to 11.0 oz/A             | thiamethoxam                      | 30  | 12           | Н   |
| 4A      | Admire Pro                   | 4.4 to 10.5 fl oz/A          | imidacloprid – <b>soil</b>        | 21  | 12           | Н   |
| 4A      | Admire Pro                   | 1.2 fl fl oz/A               | imidacloprid – <b>foliar</b>      | 7   | 12           | Н   |
| 4A      | Assail 30SG                  | 2 to 5.3 fl oz/A             | acetamiprid                       | 3   | 12           | M   |
| 4A      | Belay 2.13SC                 | 9 to 12 fl oz/A              | clothianidin                      | 21  | 12           | Н   |
| 4A      | Belay 2.13SC                 | 3.0 to 4.0 fl oz/A           | clothianidin                      | 7   | 12           | Н   |
| 4C      | Transform WG                 | 0.75 to 1.0 oz/A             | sulfloxaflor - turnip greens only | 7   | 24           | Н   |
| 9B      | Fulfill 50WDG                | 2.75 oz/A                    | pymetrozine                       | 7   | 12           | L   |
| 9B      | PQZ                          | 2.4 to 3.2 fl oz/A           | pyrifluquinazon                   | 1   | 12           | L   |
| 9D      | Versys                       | 1.5 fl oz/A                  | afidopyropen                      | 0   | 12           | L   |
| 28      | Exirel                       | 13.5 to 20.5 fl oz/A         | cyantraniliprole                  | 1   | 12           | Н   |
| 28      | Verimark                     | 6.75 to 13.5 fl oz/A         | cyantraniliprole                  | n/a | 4            | Н   |
| 29      | Beleaf 50SG                  | 2.0 to 2.8 oz/A              | flonicamid                        | 0   | 12           | L   |

<sup>&</sup>lt;sup>1</sup>Maximum of 3 applications per season at the 1.6 pt/A rate.

### F. Greens (Mustard, Turnip)

# Caterpillar "Worms" Pests Including:

# Beet Armyworms (BAW), Cabbage Loopers (CL), Diamondback Moths (DBM), and Imported Cabbageworms (ICW)

Due to resistance development, pyrethroid insecticides are not recommended for control of BAW or DBM. Other insecticides may no longer be effective in certain areas due to DBM resistance; consult your county Extension. Rotation of insecticides with different modes of action is recommended to reduce the development of resistance.

| Group | Product Name                    | Product Rate   | Active Ingredient(s) and                         | PHI | REI | Bee |
|-------|---------------------------------|--|--|-----|-----|-----|
|       | (*=Restricted Use)              |  | Crop Restrictions                                | (d) | (h) | TR  |
| 1A    | Lannate LV*                     | 1.5 to 3.0 pt/A  | methomyl   | 10  | 48  | Н   |
| 3A    | Baythroid XL*<br>(CL, ICW)      | 1.6 to 2.4 fl oz/A   | beta-cyfluthrin - not recommended for BAW or DBM | 0   | 12  | Н   |
| 3A    | Tombstone*, others<br>(CL, ICW) | 1.6 to 2.4 fl oz/A   | cyfluthrin - not recommended for BAW or DBM      | 0   | 12  | Н   |
| 5     | Entrust SC (OMRI)               | 1.5 to 6.0 fl oz/A   | spinosad   | 1   | 4   | M   |
| 5     | Radiant SC                      | 5.0 to 10.0 fl oz/A  | spinetoram                                       | 1   | 4   | M   |
| 6     | Proclaim 5SG*                   | 2.4 to 4.8 oz/A  | emamectin benzoate                               | 14  | 12  | Н   |
| 11A   | Dipel DF, others (OMRI)         | 0.25 to 1.0 lb/A   | Bacillus thuringiensis kurstaki                  | 0   | 4   | N   |
| 11A   | XenTari (OMRI)                  | 0.5 to 1.5 lb/A  | Bacillus thuringiensis aizawai                   | 0   | 4   | N   |
| 18    | Intrepid 2F                     | 4.0 to 8.0 fl oz/A early<br>season; 8.0 to 10.0<br>fl oz/A late season | methoxyfenozide                                  | 1   | 4   | L   |
| 22    | Avaunt 30WDG,<br>Avaunt eVo     | 2.5 to 3.5 oz/A  | indoxacarb                                       | 3   | 12  | Н   |
| 28    | Coragen 1.67SC                  | 3.5 to 7.5 fl oz/A   | chlorantraniliprole - soil and foliar            | 3   | 4   | L   |
| 28    | Vantacor                        | 1.2 to 2.5 fl oz/A   | chlorantraniliprole - turnip greens only         | 1   | 4   | L   |
| 28    | Exirel                          | 7.0 to 13.5 fl oz/A;<br>10 to 17 fl oz A for CL                        | cyantraniliprole                                 | 1   | 12  | Н   |
| 28    | Verimark                        | 5 to 10 fl oz/A  | cyantraniliprole                                 | n/a | 4   | Н   |
| 28    | Harvanta 50SL                   | 10.9 to 16.4 fl oz/A   | cyclaniliprole                                   | 1   | 4   | Н   |

### Flea Beetles

| Apply on | e of the following formula | ations:              |                                |              |     |     |
|----------|----------------------------|----------------------|--------------------------------|--------------|-----|-----|
| Group    | Product Name               | Product Rate         | Active Ingredient(s)           | PHI          | REI | Bee |
|          | (*=Restricted Use)         |                      | and Crop Restrictions          | ( <b>d</b> ) | (h) | TR  |
| 1A       | Sevin XLR Plus             | 0.5 to 1 qt/A        | carbaryl                       | 14           | 12  | Н   |
| 3A       | Baythroid XL*              | 2.4 to 3.2 fl oz/A   | beta-cyfluthrin                | 0            | 12  | Н   |
| 3A       | Tombstone*, others         | 2.4 to 3.2 fl oz/A   | cyfluthrin                     | 0            | 12  | Н   |
| 3A + 4A  | Leverage 360*              | 3.0 fl oz/A          | imidacloprid + beta-cyfluthrin | 7            | 12  | Н   |
| 4A       | Actara 25WDG               | 1.5 to 3.0 oz/A      | thiamethoxam                   | 7            | 12  | Н   |
| 4A       | Platinum 75SG              | 5.0 to 11.0 oz/A     | thiamethoxam                   | 30           | 12  | Н   |
| 4A       | Admire Pro                 | 1.3 fl oz/A          | imidacloprid – <b>foliar</b>   | 7            | 12  | Н   |
| 4A       | Belay 2.13SC               | 9.0 to 12.0 fl oz/A  | clothianidin                   | 21           | 12  | Н   |
| 4A       | Belay 2.13SC               | 3.0 to 4.0 fl oz/A   | clothianidin                   | 7            | 12  | Н   |
| 28       | Exirel                     | 13.5 to 20.5         | cyantraniliprole               | 1            | 12  | Н   |
| 28       | Verimark                   | 6.73 to 13.5 fl oz/A | cyantraniliprole               | n/a          | 4   | Н   |
| 28       | Harvanta 50SL              | 10.9 to 16.4 fl oz/A | cyclaniliprole                 | 1            | 4   | Н   |

# **Hawaiian Beet Webworms**

| Apply one | ne of the following formulations:                   |                     |                                       |              |              |     |  |
|-----------|---|---------------------|---------------------------------------|--------------|--------------|-----|--|
| Group     | Group Product Name Product Rate Active Ingredient(s |                     | Active Ingredient(s)                  | PHI          | REI          | Bee |  |
|           | (*=Restricted Use)                                  |                     | and Crop Restrictions                 | ( <b>d</b> ) | ( <b>h</b> ) | TR  |  |
| 5         | Radiant SC  | 7.0 to 10.0 fl oz/A | spinetoram                            | 1            | 4            | M   |  |
| 28        | Coragen 1.67SC                                      | 3.5 to 7.5 fl oz/A  | chlorantraniliprole - soil and foliar | 1            | 4            | L   |  |

Leafhoppers

| Apply on | e of the following formulat | ions:               |                                |     |     |     |
|----------|-----------------------------|---------------------|--------------------------------|-----|-----|-----|
| Group    | Product Name                | Product Rate        | Active Ingredient(s)           | PHI | REI | Bee |
|          | (*=Restricted Use)          |                     | and Crop Restrictions          | (d) | (h) | TR  |
| 1A       | Sevin XLR Plus              | 0.5 to 1 qt/A       | carbaryl                       | 14  | 12  | Н   |
| 1B       | Dimethoate 400              | 0.5 pt/A            | dimethoate                     | 14  | 48  | Н   |
| 3A       | Baythroid XL*               | 0.8 to 1.6 fl oz/A  | beta-cyfluthrin                | 0   | 12  | Н   |
| 3A       | Tombstone*, others          | 0.8 to 1.6 fl oz/A  | cyfluthrin                     | 0   | 12  | Н   |
| 3A + 4A  | Leverage 360*               | 3.0 fl oz/A         | imidacloprid + beta-cyfluthrin | 7   | 12  | Н   |
| 4A       | Admire Pro                  | 4.4 to 10.5 fl oz/A | imidacloprid – <b>soil</b>     | 21  | 12  | Н   |
| 4A       | Admire Pro                  | 1.3 fl oz/A         | imidacloprid – <b>foliar</b>   | 7   | 12  | Н   |
| 4A       | Belay 2.13SC                | 9.0 to 12.0 fl oz/A | clothianidin                   | 21  | 12  | Н   |
| 4A       | Belay 2.13SC                | 3.0 to 4.0 fl oz/A  | clothianidin                   | 7   | 12  | Н   |

# Leafminers

| Apply or | Apply one of the following formulations: |                      |                       |              |     |     |  |  |
|----------|--|----------------------|-----------------------|--------------|-----|-----|--|--|
| Group    | Product Name                             | Product Rate         | Active Ingredient(s)  | PHI          | REI | Bee |  |  |
|          | (*=Restricted Use)                       |                      | and Crop Restrictions | ( <b>d</b> ) | (h) | TR  |  |  |
| 1B       | Dimethoate 400                           | 0.5 pt/A             | dimethoate            | 14           | 48  | Н   |  |  |
| 5        | Entrust SC (OMRI)                        | 4.0 to 10.0 fl oz/A  | spinosad              | 1            | 4   | M   |  |  |
| 5        | Radiant SC                               | 6.0 to 10.0 fl oz/A  | spinetoram            | 1            | 4   | M   |  |  |
| 17       | Trigard 75WSP                            | 2.66 oz/A            | cyromazine            | 7            | 12  | Н   |  |  |
| 28       | Exirel                                   | 13.5 to 20.5 fl oz/A | cyantraniliprole      | 1            | 12  | Н   |  |  |
| 28       | Harvanta 50SL                            | 10.9 to 16.4 fl oz/A | cyclaniliprole        | 1            | 4   | Н   |  |  |
| 28       | Verimark                                 | 6.75 to 13.5 fl oz/A | cyantraniliprole      | n/a          | 4   | Н   |  |  |

**Thrips** 

| Apply one       | e of the following formulation                       | s:                   |  |            |            |           |
|-----------------|--|----------------------|--|------------|------------|-----------|
| Group           | Product Name<br>(*=Restricted Use)                   | Product Rate         | Active Ingredient(s) and Crop Restrictions | PHI<br>(d) | REI<br>(h) | Bee<br>TR |
| 3A + 4A         | Leverage 360* (controls foliage feeding thrips only) | 3.0 fl oz/A          | imidacloprid + beta-cyfluthrin             | 7          | 12         | Н         |
| 4A <sup>1</sup> | Actara 25WDG   | 3.0 to 5.5 oz/A      | thiamethoxam                               | 7          | 12         | Н         |
| 4A <sup>1</sup> | Platinum 75SG  | 5.0 to 11.0 oz/A     | thiamethoxam                               | 30         | 12         | Н         |
| 5               | Entrust SC (OMRI)                                    | 4.0 to 10.0 fl oz/A  | spinosad                                   | 1          | 4          | M         |
| 5               | Radiant SC   | 6.0 to 10.0 fl oz/A  | spinetoram                                 | 1          | 4          | M         |
| 28              | Exirel   | 13.5 to 20.5 fl oz/A | cyantraniliprole                           | 1          | 12         | Н         |
| 28              | Verimark   | 10 to 13.5 fl oz/A   | cyantraniliprole                           | n/a        | 4          | Н         |
| 28              | Harvanta 50SL  | 10.9 to 16.4 fl oz/A | cyclaniliprole                             | 1          | 4          | Н         |

<sup>&</sup>lt;sup>1</sup>Resistance concerns with tobacco thrips

# **Disease Control**

# THE LABEL IS THE LAW-see the Pesticide Use Disclaimer on the first page of chapter F. Recommended Fungicides

# Damping-off caused by Phytophthora, Pythium and Rhizoctonia

| Code      | Product Name                | Product Rate                                     | Active Ingredient(s) | PHI          | REI | Bee |
|-----------|-----------------------------|--|----------------------|--------------|-----|-----|
|           | (*=Restricted Use)          |  |                      | ( <b>d</b> ) | (h) | TR  |
| Apply one | of the following at seeding | (see label for application methods and restricti | ions):               |              |     |     |
| Pythium r | oot rot                     |  |                      |              |     |     |
| 4         | Ridomil Gold 4SL            | 0.5 to 1.0 pt/A                                  | mefenoxam            | AP           | 48  | N   |
| Pythium a | nd Rhizoctonia root rot     |  |                      |              |     |     |
| 4 + 11    | Uniform 3.66SE              | 0.34 fl oz/1000 ft row. Avoid direct seed        | mefenoxam +          | AP           | 0   | N   |
|           |                             | contact, which may cause delayed emergence       | azoxystrobin         |              |     |     |
| Rhizocton | ia root rot                 |  |                      |              |     |     |
| 11        | azoxystrobin 2.08F          | 0.40 to 0.80 fl oz/1000 ft row                   | azoxystrobin         | AP           | 4   | N   |

### F. Greens (Mustard, Turnip)

# **Bacterial and Fungal Diseases**

# **Downy Mildew**

The pathogen has a wide host range including broccoli, Brussels sprouts, cauliflower, cabbage, kale, Chinese cabbage, Chinese broccoli, Chinese mustard, radish, etc. and related weeds in the brassica family. Plant certified seed since the pathogen can be seed-borne. Use hot water seed treatment (See Cole Crops, Disease Control section). Avoid overhead watering in the morning when spores are released.

| Code     | Product Name   | Product Rate           | Active Ingredient(s)            | PHI | REI   | Bee |  |  |  |  |
|----------|--|------------------------|---------------------------------|-----|-------|-----|--|--|--|--|
|          | (*=Restricted Use)   |                        | _                               | (d) | (h)   | TR  |  |  |  |  |
| Scout re | Scout regularly. Rotate the following fungicides with different modes of action during periods of high moisture and moderate |                        |                                 |     |       |     |  |  |  |  |
| tempera  | tures and continue as long as weather cond   | itions favor disease d | evelopment:                     |     |       |     |  |  |  |  |
| 11       | azoxystrobin 2.08F   | 6.0 to 15.5 fl oz/A    | azoxystrobin                    | 0   | 4     | N   |  |  |  |  |
| 11       | Cabrio 20EG  | 8.0 to 16.0 oz/A       | pyraclostrobin                  | 0   | 12    | N   |  |  |  |  |
| 21       | Ranman 400SC   | 2.75 fl oz/A           | cyazofamid                      | 0   | 12    | L   |  |  |  |  |
| 40       | Forum 4.17SC/A <i>plus</i> fixed copper  | 6.0 fl oz              | dimethomorph                    | 0   | 12    | N   |  |  |  |  |
| 40       | Revus 2.08F  | 8.0 fl oz/A            | mandipropamid                   | 1   | 4     |     |  |  |  |  |
| 40 + 45  | Zampro 5.25SC  | 14.0 fl oz/A           | dimethomorph + ametoctradin     | 0   | 12    |     |  |  |  |  |
| 40 + 49  | Orondis Ultra 2.33SC   | 5.5 to 8.0 fl oz/A     | mandipropamid + oxathiapiprolin | 1   | 4     |     |  |  |  |  |
| 43       | Presidio 4SC   | 4.0 fl oz/A            | fluopicolide                    | 2   | 12    | L   |  |  |  |  |
| P07      | Aliette 80WDG (for mustard greens only)  | 3.0 lb/A               | fosetyl-Al                      | 3   | 12/24 | N   |  |  |  |  |

# Leaf Spots caused by Alternaria or Cercospora spp.

The fungal pathogens that cause leaf spot overwinter in the soil. Rotate away from fields for as long as possible.

| Code     | Product Name   | Product Rate            | Active Ingredient(s)                | PHI          | REI          | Bee |  |  |  |  |  |  |
|----------|--|-------------------------|-------------------------------------|--------------|--------------|-----|--|--|--|--|--|--|
|          | (*=Restricted Use)   |                         |                                     | ( <b>d</b> ) | ( <b>h</b> ) | TR  |  |  |  |  |  |  |
| M01      | copper (OMRI) <sup>1</sup>   | at labeled rates        | copper                              | 0            |              | N   |  |  |  |  |  |  |
| When c   | onditions favor disease development, apply   | one of the following fu | ingicides every 7 to 10 days for as | long as      | conditio     | ns  |  |  |  |  |  |  |
| are favo | are favorable for disease development. Rotate between fungicides with different mode of actions: |                         |                                     |              |              |     |  |  |  |  |  |  |
| 3        | tebuconazole 3.6F  | 3.0 to 4.0 fl oz/A      | tebuconazole                        | 7            | 12           | N   |  |  |  |  |  |  |
| 3 + 9    | Inspire Super 2.82EW   | 16.0 to 20.0 fl oz/A    | difenoconazole + cyprodinil         | 7            | 12           |     |  |  |  |  |  |  |
| 3 + 11   | Quadris Top 1.67SC   | 12.0 to 14.0 fl oz/A    | difenoconazole + azoxystrobin       | 1            | 12           |     |  |  |  |  |  |  |
| 7 + 12   | Miravis Prime  | 9.2 to 13.4 fl oz/A     | pydiflumetofen + fludioxonil        | 0            | 12           |     |  |  |  |  |  |  |
| 7        | Endura 70W   | 14.0 oz/A               | boscalid                            | 0            | 12           |     |  |  |  |  |  |  |
| 7        | Fontelis 1.67SC  | 14.0 to 30.0 fl oz/A    | penthiopyrad                        | 0            | 12           | L   |  |  |  |  |  |  |
| 7 + 11   | Priaxor 4.17SC   | 6.0 to 8.2 fl oz/A      | fluxapyroxad + pyraclostrobin       | 3            | 12           | N   |  |  |  |  |  |  |
| 9 + 12   | Switch 62.5WG  | 11.0 to 14.0 oz/A       | cyprodinil + fludioxonil            | 7            | 12           | L   |  |  |  |  |  |  |
| 11       | azoxystrobin 2.08F   | 6.0 to 15.5 fl oz/A     | azoxystrobin                        | 0            | 4            | N   |  |  |  |  |  |  |
| 11       | Cabrio 20EG  | 8.0 to 16.0 oz/A        | pyraclostrobin                      | 0            | 12           | N   |  |  |  |  |  |  |

<sup>&</sup>lt;sup>1</sup>There are several OMRI listed copper-based products; see labels for specifics. Copper applications may help suppress some fungal pathogens in organic production systems.

# Horseradish

Horseradish is a hardy perennial from the Mustard family that is grown for its fleshy white roots in annual production systems. Roots that are left in the ground for two or more growing seasons become stringy and woody. If roots are not harvested or killed, horseradish can become a weed.

There are three types of horseradish: "Common" types have broad crinkled leaves and high quality, large, smooth roots, but they are susceptible to virus and White Rust. "Bohemian" types have medium-sized narrow smooth leaves and somewhat lower quality roots. They are susceptible to virus but have some White Rust tolerance. "Big Top Western" types have smooth, large upright leaves and large, good quality roots; however, the roots are rough or corky on the surface. "Big Top Western" types have resistance to virus and White Rust. Use locally selected horseradish strains that are adapted to the area.

### **Recommended Nutrients Based on Soil Tests**

In addition to using the table below, check the suggestions on rate, timing, and placement of nutrients in your soil test report and chapter B Soil and Nutrient Management. Your state's soil test report recommendations and/or your farm's nutrient management plan supersede recommendations found below.

|        |          | Soi                                  | l Phospl | horus Lo | evel                    | So  | il Potas | sium Le | vel                        |  |
|--------|----------|--------------------------------------|----------|----------|-------------------------|-----|----------|---------|----------------------------|--|
|        |          | Low                                  | Med      | High     | Very                    | Low | Med      | High    | Very                       |  |
| Horse- |          |                                      |          | (Opt)    | High                    |     |          | (Opt)   | High                       |  |
| radish | N (lb/A) | P <sub>2</sub> O <sub>5</sub> (lb/A) |          |          | K <sub>2</sub> O (lb/A) |     |          |         | Nutrient Timing and Method |  |
| 1,2    | 150-200  | 200                                  | 150      | 100      | 0                       | 200 | 150      | 100     | 0                          | Total nutrient recommended                   |
|        | 50       | 200                                  | 150      | 100      | 0                       | 200 | 150      | 100     | 0                          | Broadcast and disk-in                        |
|        | 50-100   | 0                                    | 0        | 0        | 0                       | 0   | 0        | 0       | 0                          | Sidedress 3-5 weeks after planting           |
|        | 50       | 0                                    | 0        | 0        | 0                       | 0   | 0        | 0       | 0                          | Sidedress 4-6 weeks after planting if needed |

<sup>&</sup>lt;sup>1</sup>Apply 1.0 to 2.0 lb/A of boron (B) with broadcast fertilizer; see also Table B-7. in chapter B Soil and Nutrient Management. <sup>2</sup>Apply 25-30 lb/A of sulfur (S) for most soils.

# **Planting and Spacing**

Sets are selected roots from the previous crop. They should be 10-12 inches long and ¼ to 5/8 inch in diameter. Do not allow roots to dry out before planting. To ensure proper orientation at planting, make a square cut at the end of the roots nearest the main root. Make a slanting cut at the other end and plant the slanting cut end downward.

Plant in late April to early May. Place sets at an angle in a furrow so the top will be 1 inch deep and the bottom 2 inches deep. Alternatively, use a dribble to make a slanted planting hole, or leave several inches above the soil surface and cover sets by forming ridges in the row. Sets should point in the same direction that the cultivator will go, *e.g.*, for two-row cultivator, two rows in one direction and the next two rows in the opposite direction. Space rows 34--36 inches apart with 18 inches between sets in the row.

# **Harvest and Storage**

Dig roots as needed. In an annual system, the set will become the main root which is the largest and most valuable for market. For maximum growth, harvest once tops have died due to frost. Alternatively, tops can be cut off as close to the soil surface as possible. Then wait several days before harvesting. Roots overwinter, but winter soil conditions may prevent harvesting. Store horseradish in the dark with temperatures between 32-40°F (0-4°C) and 98% relative humidity. Roots exposed to light become green. Roots can be stored for 8-9 months. If storage and temperature conditions cannot be met, consider harvesting the following spring by digging the roots as soon as new growth starts to appear. Select the top performing lateral roots for the next crop

# **Weed Control**

# THE LABEL IS THE LAW-see the Pesticide Use Disclaimer on the first page of chapter F. Recommended Herbicides

- **1.** Identify the weeds in each field and select recommended herbicides. More information is available in the "Herbicide Effectiveness on Common Weeds in Vegetables" (Table E-3) in chapter E Pest Management.
- 2. Minimize herbicide resistance development. Identify the herbicide mode of action group number and follow recommended good management practices; **bolded group numbers in tables below are herbicides at higher risk for selecting resistant weed populations.** Include non-chemical weed control whenever possible.

#### F. Horseradish

### 1. Preemergence

| Group | Product Name<br>(*=Restricted Use) | Product Rate | Active Ingredient | Active Ingredient Rate | PHI<br>(d) | REI<br>(h) |
|-------|------------------------------------|--------------|-------------------|------------------------|------------|------------|
| 3     | Dacthal 6F                         | 8 to 14 pt/A | DCPA              | 6 to 10.5 lb/A         | 25         | 12         |
|       | Dacthal W-75                       | 6 to 14 lb/A |                   |                        |            |            |

- -Labeled for preemergence; incorporation is not recommended.
- -Labeled for applications over the top of transplants without injury (will not control emerged weeds).
- -Primarily controls annual grasses and a few broadleaf weeds, including common purslane. Results have been most consistent when used in fields with coarse-textured soils low in organic matter and when the application are followed by rainfall or irrigation.

-Maximum application not addressed on label.

| 14 | Goal 2XL      | 2 pt/A 1 pt/A | oxyfluorfen | 0.5 lb/A | <br>48 |
|----|---------------|---------------|-------------|----------|--------|
|    | GoalTender 4F |               |             |          |        |

- -Apply immediately after planting but before emergence of new leaves. -Emerged leaves that receive direct herbicide application will be injured. It may be desirable to cultivate immediately prior to application to remove emerged weeds. Delay cultivation after Goal application, when possible, to reduce deactivation of Goal by incorporation.
- -**Do not** use Goal herbicide on horseradish plantings which are weak or under stress due to temperature, disease, fertilizer, nematodes, insects, pesticides, drought, or excessive moisture.

-Do not apply more than 2 pt/A of Goal 2XL per crop or no more than 1 pt/A per crop of GoalTender.

| 14 | Zeus 4L or           | 2.25 to 8 | fl oz/A    | sulfer | ıtraz | one | 0.07 to 0.25 lb/A | <br>12 |
|----|----------------------|-----------|------------|--------|-------|-----|-------------------|--------|
|    | Spartan Charge 3.5EC | 2.9 to 10 | .2 fl oz/A |        |       |     |                   | 1      |

- -Labeled for pre-plant, preemergence or pre-plant incorporated. Do not incorporate to a depth greater than 2 inches.
- -Preemergence applications should be made at least 5 days prior to crop emergence.
- -Do not apply more than 8 oz/A per 12-month period.
- -Prepackaged mixtures with sulfentrazone include Authority Elite 7SE or BroadAxe 7SE:

Authority Elite or BroadAxe at 25 fl oz = 21 fl oz Dual Magnum 7.62E + 5.3 fl oz of Spartan Charge.

| 15 | Dual Magnum 7.62E       | 1 to 1.3 pt/A | s-metolachlor | 0.95 to 1.27 lb/A | <br>24 |
|----|-------------------------|---------------|---------------|-------------------|--------|
|    | generic metolachlor 8EC | 1 to 2 pt/A   | metolachlor   | 0.95 to 1.91 lb/A |        |

- -Apply after planting, but before crop emergence; Dual will not control emerged weeds. Primarily controls annual grasses, certain broadleaf weeds, and nutsedge. **Do not** make more than one application per crop; **do not** apply more than 1.33 pt/A per crop.
- -Prepackaged mixtures with s-metolachlor include Authority Elite 7SE or BroadAxe 7SE:
- Authority Elite or BroadAxe at 25 fl oz = 21 fl oz Dual Magnum 7.62E + 5.3 fl oz of Spartan Charge.

### 2. Postemergence

| Group | Product Name<br>(*=Restricted Use) | Product Rate    | Active Ingredient | Active Ingredient Rate | PHI<br>(d) | REI<br>(h) |
|-------|------------------------------------|-----------------|-------------------|------------------------|------------|------------|
| 1     | Select 2EC                         | 6 to 8 fl oz/A  | clethodim         | 0.07 to 0.125 lb/A     | 30         | 24         |
|       | Select Max 0.97EC                  | 9 to 16 fl oz/A |                   |                        |            |            |
|       | Poast 1.5EC                        | 1 to 2.5 pt/A   | sethoxydim        | 0.2 to 0.3 lb/A        | 60         | 12         |

- -Select 2EC: use crop oil concentrate (COC) at 1% v/v (1 gal/100 gal of spray solution). Select Max: use nonionic surfactant (NIS) at 0.25% v/v (1 qt/100 gal of spray solution). Poast: use COC at 1.0% v/v.
- -The use of COC may increase the risk of crop injury when hot or humid conditions prevail. To reduce the risk of crop injury, omit additives or switch to NIS when grasses are small and soil moisture is adequate.
- -Use lower labeled rates for annual grass control and higher labeled rates for perennial grass control.
- -Yellow nutsedge, wild onion, wild garlic, and broadleaf weeds will not be controlled.
- -Controls many annual and certain perennial grasses, including annual bluegrass, but Poast is preferred for goosegrass control. For best results, treat annual grasses when they are actively growing and before tillers are present. Control may be reduced if grasses are large or under hot or dry weather conditions. -If repeat applications are necessary, allow 14 days between applications. Rainfastness is 1 h.
- **-Do not** tank mix with or apply within 2 to 3 days of any other pesticide, unless labeled, as this may increase the risk of crop injury or reduce the control of grasses.
- **-Do not** apply more than 8 fl oz of Select 2EC in a single application and **do not** exceed 2 pt/A for the season; **do not** apply more than 16 fl oz of Select Max in a single application and **do not** exceed 4 pt/A for the season.

-Do not apply more than 2.5 pt/A Poast in a single application and do not exceed 5 pt/A for the season.

| 15 | Outlook 6E  | 12 to 21 fl oz/A | dimethenamid | 0.56 to 0.98 lb/A | 40 | 12 |  |  |  |
|----|---|------------------|--------------|-------------------|----|----|--|--|--|
| A  | Analysis of the second of the |                  |              |                   |    |    |  |  |  |

-Apply postemergence from the 2-leaf to the 8-leaf stage. Outlook will not control emerged weeds.

-Do not exceed the maximum labeled for the soil type.

**3.** Other Labeled Herbicides These products are labeled but limited local data are available; and/or are labeled but not recommended in our region due to potential crop injury concerns.

| Group | Product Name (*=Restricted Use) | Active Ingredient |
|-------|---------------------------------|-------------------|
| 7     | Lorox                           | linuron           |
| 14    | Aim                             | carfentrazone     |

# **Insect Control**

# THE LABEL IS THE LAW-see the Pesticide Use Disclaimer on the first page of chapter F. Recommended Insecticides

**Aphids** 

| Apply on | e of the following formulation     | ons:                |                              |            |            |           |
|----------|------------------------------------|---------------------|------------------------------|------------|------------|-----------|
| Group    | Product Name<br>(*=Restricted Use) | Product Rate        | Active Ingredient(s)         | PHI<br>(d) | REI<br>(h) | Bee<br>TR |
| 1A       | Lannate LV*                        | 1.5 pt/A            | methomyl                     | 65         | 48         | Н         |
| 1B       | Malathion 57 EC                    | 1.0 to 2.0 pt/A     | malathion                    | 7          | 24         | Н         |
| 4A       | Actara 25WDG                       | 1.5 to 3.0 oz/A     | thiamethoxam                 | 7          | 12         | Н         |
| 4A       | Admire Pro                         | 4.4 to 10.5 fl oz/A | imidacloprid – <b>soil</b>   | 21         | 12         | Н         |
| 4A       | Admire Pro                         | 1.2 fl oz/A         | imidacloprid – <b>foliar</b> | 7          | 12         | Н         |
| 4A       | Platinum 75SG                      | 1.7 to 4.01 oz/A    | thiamethoxam                 | AP         | 12         | Н         |
| 4D       | Sivanto Prime or 200 SL            | 7.0 to 14.0 fl oz/A | flupyradifurone              | 7          | 4          | M         |
| 29       | Beleaf 50SG                        | 2.0 to 2.8 oz/A     | flonicamid                   | 3          | 12         | L         |

**Beet Leafhoppers** Beet leafhoppers can vector brittle root pathogen, and treatment may be justifiable if beet leafhoppers are present by late July.

| Apply or | Apply one of the following formulations: |                     |                              |              |              |     |  |  |  |  |  |
|----------|--|---------------------|------------------------------|--------------|--------------|-----|--|--|--|--|--|
| Group    | Product Name                             | Product Rate        | Active Ingredient(s)         | PHI          | REI          | Bee |  |  |  |  |  |
| _        | (*=Restricted Use)                       |                     | _                            | ( <b>d</b> ) | ( <b>h</b> ) | TR  |  |  |  |  |  |
| 1A       | Sevin XLR Plus                           | 0.5 to 1.0 qt/A     | carbaryl                     | 7            | 12           | Н   |  |  |  |  |  |
| 3A       | Fastac CS*                               | 1.8 to 3.8 fl oz/A  | alpha-cypermethrin           | 1            | 12           | Н   |  |  |  |  |  |
| 4A       | Actara 25WDG                             | 1.5 to 3.0 oz/A     | thiamethoxam                 | 7            | 12           | Н   |  |  |  |  |  |
| 4A       | Admire Pro                               | 4.4 to 10.5 fl oz/A | imidacloprid – <b>soil</b>   | 21           | 12           | Н   |  |  |  |  |  |
| 4A       | Admire Pro                               | 1.2 fl oz/A         | imidacloprid – <b>foliar</b> | 7            | 12           | Н   |  |  |  |  |  |
| 4A       | Platinum 75SG                            | 1.7 to 4.01 oz/A    | thiamethoxam                 | AP           | 12           | Н   |  |  |  |  |  |
| 4D       | Sivanto Prime or 200 SL                  | 7.0 to 14.0 fl oz/A | flupyradifurone              | 7            | 4            | M   |  |  |  |  |  |

### **Cutworms** See also section E 3.1. Soil Pests - Detection and Control.

Cutworms are moth larvae (caterpillars) that feed on roots and stems. They chew on stems at or near the soil line, severing young plants. Larvae are typically active at night and spend most of this stage belowground. Cutworms are favored by less disturbed soils and debris covered soil surfaces. Conventional tillage and soil incorporation of crop debris helps reduce populations. Several species are capable of causing injury to young plants. There are usually 2 generations per season. If cutworm damage is anticipated, it is best to treat preventively.

| Apply the | following formulations: |                     |                                |              |     |     |
|-----------|-------------------------|---------------------|--------------------------------|--------------|-----|-----|
| Group     | Product Name            | Product Rate        | Active Ingredient(s)           | PHI          | REI | Bee |
|           | (*=Restricted Use)      |                     |                                | ( <b>d</b> ) | (h) | TR  |
| 3A        | Brigade 2EC*            | 5.1 to 6.4 fl oz/A  | bifenthrin                     | 21           | 12  | Н   |
| 3A        | Hero EW*                | 2.6 to 6.1 fl oz/A  | bifenthrin + zeta-cypermethrin | 21           | 12  | Н   |
| 3A        | Mustang Maxx*           | 1.28 to 4.0 fl oz/A | zeta-cypermethrin              | 1            | 12  | Н   |

Flea Beetles (FB), Harlequin Bugs

| Apply on | Apply one of the following formulations:       |                     |                                  |            |            |           |  |  |  |  |  |
|----------|--|---------------------|----------------------------------|------------|------------|-----------|--|--|--|--|--|
| Group    | Product Name<br>(*=Restricted Use)             | Product Rate        | Active Ingredient(s)             | PHI<br>(d) | REI<br>(h) | Bee<br>TR |  |  |  |  |  |
| 1A       | Sevin XLR Plus (not labeled for harlequin bug) | 1.0 qt/A            | carbaryl                         | 7          | 12         | Н         |  |  |  |  |  |
| 3A       | Brigade 2EC*                                   | 6.4 fl oz/A         | bifenthrin                       | 21         | 12         | Н         |  |  |  |  |  |
| 3A       | Hero EW*                                       | 2.6 to 6.1 fl oz/A  | bifenthrin + zeta-cypermethrin   | 21         | 12         | Н         |  |  |  |  |  |
| 3A       | Mustang Maxx*                                  | 1.76 to 4.0 fl oz/A | zeta-cypermethrin                | 1          | 12         | Н         |  |  |  |  |  |
| 3A       | Fastac CS*                                     | 1.8 to 3.8 fl oz/A  | alpha-cypermethrin               | 1          | 12         | Н         |  |  |  |  |  |
| 3A + 28  | Elevest* (FB only)                             | 7.7 to 9.6 fl oz/A  | bifenthrin + chlorantraniliprole | 21         | 12         | Н         |  |  |  |  |  |
| 4A       | Actara 25WDG                                   | 1.5 to 3.0 oz/A     | thiamethoxam                     | 7          | 12         | Н         |  |  |  |  |  |
| 4A       | Admire Pro                                     | 10.5 fl oz/A        | imidacloprid – soil              | 21         | 12         | Н         |  |  |  |  |  |
| 4A       | Admire Pro                                     | 1.2 fl oz/A         | imidacloprid – <b>foliar</b>     | 7          | 12         | Н         |  |  |  |  |  |

Flea Beetles (FB), Harlequin Bugs - continued next page

#### F. Horseradish

Flea Beetles (FB), Harlequin Bugs - continued

| 4A | Platinum 75SG               | 1.7 to 4.01 oz/A     | thiamethoxam     | AP | 12 | Н |
|----|-----------------------------|----------------------|------------------|----|----|---|
| 5  | Blackhawk 36WG (FB only)    | 1.7 to 3.3 oz/A      | spinosad         | 3  | 4  | M |
| 5  | Entrust SC (OMRI) (FB only) | 4.0 to 10.0 fl oz/A  | spinosad         | 3  | 4  | M |
| 5  | Radiant SC (FB only)        | 5.0 to 6.0 fl oz/A   | spinetoram       | 3  | 4  | M |
| 28 | Exirel (FB only)            | 13.5 to 20.5 fl oz/A | cyantraniliprole | 1  | 12 | Н |

# Imported Cabbageworm, Diamondback Moth, Cabbage Looper, and Armyworm spp.

Early season infestations rarely warrant control because the plant can outgrow injury unless injury to the growing point prevents new leaf emergence. Mid-season defoliation thresholds are greater than 30% defoliation and defoliators are abundant.

| Apply on | Apply one of the following formulations: |                     |                                  |         |            |           |  |  |  |  |
|----------|--|---------------------|----------------------------------|---------|------------|-----------|--|--|--|--|
| Group    | Product Name (*=Restricted Use)          | Product Rate        | Active Ingredient(s)             | PHI (d) | REI<br>(h) | Bee<br>TR |  |  |  |  |
| 1B       | Malathion 57 EC                          | 1.0 to 2.0 pt/A     | malathion                        | 7       | 24         | Н         |  |  |  |  |
| 3A       | Brigade 2EC*, others                     | 5.1 to 6.4 fl oz/A  | bifenthrin                       | 21      | 12         | Н         |  |  |  |  |
| 5        | Blackhawk 36WG                           | 1.7 to 3.3 oz/A     | spinosad                         | 3       | 4          | M         |  |  |  |  |
| 5        | Radiant SC                               | 6.0 to 8.0fl oz/A   | spinetoram                       | 3       | 4          | M         |  |  |  |  |
| 5        | Entrust SC (OMRI)                        | 3.0 to 6.0 fl oz/A  | spinosad                         | 3       | 4          | M         |  |  |  |  |
| 11A      | XenTari (OMRI)                           | 0.5 to 1.5 lb/A     | Bacillus thuringiensis aizawai   | 0       | 4          | N         |  |  |  |  |
| 11A      | Dipel DF, others (OMRI)                  | 0.5 to 2.0 lb/A     | Bacillus thuringiensis kurstaki  | 0       | 4          | N         |  |  |  |  |
| 18       | Intrepid                                 | 8.0 to 16.0 fl oz/A | methoxyfenozide                  | 1       | 4          | L         |  |  |  |  |
| 18 + 5   | Intrepid Edge                            | 4.5 to 12.0 fl oz/A | methoxyfenozide + spinetoram     | 7       | 4          | M         |  |  |  |  |
| 28       | Coragen 1.67SC                           | 3.5 to 7.5 fl oz/A  | chlorantraniliprole - foliar     | 1       | 4          | L         |  |  |  |  |
| 28       | Vantacor                                 | 1.2 to 2.5 fl oz/A  | chlorantraniliprole - foliar     | 1       | 4          | L         |  |  |  |  |
| 28 + 3A  | Elevest*                                 | 5.6 to 9.6 fl oz/A  | chlorantraniliprole + bifenthrin | 21      | 12         | Н         |  |  |  |  |

# **Imported Crucifer Weevil**

| Apply one | Apply one of the following formulations:           |                  |                            |              |              |     |  |  |  |  |  |
|-----------|--|------------------|----------------------------|--------------|--------------|-----|--|--|--|--|--|
| Group     | Product Name Product Rate Active Ingredient(s) PHI |                  |                            |              |              | Bee |  |  |  |  |  |
| _         | (*=Restricted Use)                                 |                  | _                          | ( <b>d</b> ) | ( <b>h</b> ) | TR  |  |  |  |  |  |
| 3A        | Permethrin 3.2EC*                                  | 6.0 fl oz/A      | permethrin - foliar        | 30           | 12           | Н   |  |  |  |  |  |
| 3A        | Permethrin 3.2EC*                                  | 17 fl oz/100 gal | permethrin - pre-plant dip | 30           | 12           | Н   |  |  |  |  |  |

### **Thrips**

| Apply on        | Apply one of the following formulations: |                     |                      |              |              |     |  |  |  |  |  |
|-----------------|--|---------------------|----------------------|--------------|--------------|-----|--|--|--|--|--|
| Group           | Product Name                             | Product Rate        | Active Ingredient(s) | PHI          | REI          | Bee |  |  |  |  |  |
|                 | (*=Restricted Use)                       |                     |                      | ( <b>d</b> ) | ( <b>h</b> ) | TR  |  |  |  |  |  |
| 1A              | Lannate LV*                              | 1.5 pt/A            | methomyl             | 65           | 48           | Н   |  |  |  |  |  |
| 4A <sup>1</sup> | Admire Pro                               | 4.4 to 10.5 fl oz/A | imidacloprid - soil  | 21           | 12           | Н   |  |  |  |  |  |
| 5               | Entrust SC (OMRI)                        | 4.0 to 10.0 fl oz/A | spinosad             | 3            | 4            | M   |  |  |  |  |  |
| 5               | Radiant SC                               | 6.0 to 8.0 fl oz/A  | spinetoram           | 3            | 4            | M   |  |  |  |  |  |
| 5               | Blackhawk 36WG                           | 1.7 to 3.3 oz/A     | spinosad             | 3            | 4            | M   |  |  |  |  |  |

<sup>&</sup>lt;sup>1</sup>Resistance concerns with tobacco thrips

# **Disease Control**

# THE LABEL IS THE LAW-see the Pesticide Use Disclaimer on the first page of chapter F. Recommended Fungicides

# Damping-off caused by Phytophthora, Pythium, and Rhizoctonia

| Code      | Product Name   | Product Rate    | Active Ingredient(s) | PHI | REI | Bee |  |  |  |  |
|-----------|--|-----------------|----------------------|-----|-----|-----|--|--|--|--|
|           | (*=Restricted Use)   |                 |                      |     |     |     |  |  |  |  |
| Apply one | Apply one of the following at planting (see label for application methods and restrictions): |                 |                      |     |     |     |  |  |  |  |
| Phytophtl | Phytophthora and Pythium root rot  |                 |                      |     |     |     |  |  |  |  |
| 4         | Ridomil Gold 4SL   | 0.5 to 1.0 pt/A | mefenoxam            | 5   | 48  | N   |  |  |  |  |

Damping-off - continued next page

Damping-off - continued

| Dumping Of                                      | j commuca          |   |                             |    |    |   |  |  |  |
|---|--------------------|---|-----------------------------|----|----|---|--|--|--|
| 4   | Ultra Flourish 2E  | 2.0 to 4.0 pt/A   | mefenoxam                   | 5  | 48 | N |  |  |  |
| 4   | MetaStar 2E AG     | 4.0 to 8.0 pt/A   | metalaxyl                   | AP | 48 | N |  |  |  |
| Phytophthora, Pythium, and Rhizoctonia root rot |                    |   |                             |    |    |   |  |  |  |
| <b>4</b> + 11                                   | Uniform 3.66SE     | 0.34 fl oz/1000 ft row. Avoid direct seed contact, which may cause delayed emergence. | mefenoxam +<br>azoxystrobin | AP | 0  | N |  |  |  |
| Rhizoctonia root rot                            |                    |   |                             |    |    |   |  |  |  |
| 11  | azoxystrobin 2.08F | 0.40 to 0.80 fl oz/1000 ft row  | azoxystrobin                | AP | 4  | N |  |  |  |

# **Bacterial and Fungal Diseases**

# **Bacterial Leaf Spot**

Rotate away from cruciferous crops for at least 2 years if the field has a known history of disease. Avoid excessive irrigation and maintain proper drainage. Avoid cultivation or other activity when foliage is wet to minimize spread.

# Leaf Spots caused by Alternaria and Cercospora spp.

Use resistant cultivars where available. A 3-year rotation to non-cruciferous crops may be required if the field has a history of disease.

| Code        | Product Name  | Product Rate               | Active Ingredient(s)         | PHI | REI | Bee |  |  |  |  |  |
|-------------|---|----------------------------|------------------------------|-----|-----|-----|--|--|--|--|--|
|             | (*=Restricted Use)  |                            |                              | (d) | (h) | TR  |  |  |  |  |  |
| When con    | When conditions favor disease development, apply one of the following on a 7-14 d schedule and rotate between fungicides with |                            |                              |     |     |     |  |  |  |  |  |
| different l | different FRAC codes as long as weather conditions favor disease development:   |                            |                              |     |     |     |  |  |  |  |  |
| 7           | Endura 70W  | 4.5 oz/A (Alternaria only) | boscalid                     | 0   | 12  |     |  |  |  |  |  |
| 7           | Fontelis 1.67SC   | 16.0 to 30.0 fl oz/A       | penthiopyrad                 | 0   | 12  | L   |  |  |  |  |  |
| 7 + 12      | Miravis Prime   | 6.8 fl oz/A                | pydiflumetofen + fludioxonil | 7   | 12  |     |  |  |  |  |  |
| 11          | azoxystrobin 2.08F  | 6.2 to 15.5 fl oz/A        | azoxystrobin                 | 0   | 12  | N   |  |  |  |  |  |
| 11          | Cabrio 20EG   | 8.0 to 16.0 oz/A           | oz/A pyraclostrobin          |     | 12  | N   |  |  |  |  |  |

# Ramularia Stem and Leaf Spot

In fields with a known history of Ramularia stem and leaf spot apply the following preventatively or when conditions favor disease development.

| Code | Product Name<br>(*=Restricted Use) | Product Rate | Active Ingredient(s) | PHI<br>(d) | REI<br>(h) | Bee<br>TR |
|------|------------------------------------|--------------|----------------------|------------|------------|-----------|
| M05  | chlorothalonil 6F                  | 3.0 pt/A     | chlorothalonil       | 14         | 12         | N         |

### Verticillium Wilt

Rotate away from fields with a known history of Verticillium Wilt. Carefully inspect planting stock for discoloration, streaking and internal flecking. Plant only healthy planting material.

### **White Rust**

Use certified, disease-free seed. A rotation to non-cruciferous crops may be required if the field has a history of disease. Manage weeds and volunteer hosts which may act as reservoirs for the pathogen. Plant "Big Top Western" types which have virus and White Rust resistance.

| Code     | Product Name  | Product Rate        | Active Ingredient(s) |              | REI          | Bee |  |  |  |  |  |
|----------|---|---------------------|----------------------|--------------|--------------|-----|--|--|--|--|--|
|          | (*=Restricted Use)  |                     |                      | ( <b>d</b> ) | ( <b>h</b> ) | TR  |  |  |  |  |  |
| When con | When conditions favor disease development, apply one of the following on a 7 to14-day schedule: |                     |                      |              |              |     |  |  |  |  |  |
| 11       | azoxystrobin 2.08F  | 6.2 to 15.5 fl oz/A | azoxystrobin         | 0            | 12           | N   |  |  |  |  |  |
| 11       | Cabrio 20EG   | 8.0 to 16.0 oz/A    | pyraclostrobin       | 0            | 12           | N   |  |  |  |  |  |

# Leeks

### Recommended Varieties<sup>1</sup>

| Belton* (summer/fall) | Jumper* (fall)  | Matejho RZ (summer/fall) | Tadorna (fall/overwinter) |
|-----------------------|-----------------|--------------------------|---------------------------|
| Comanche* (fall)      | Lancelot (fall) | Rally* (summer/fall)     |                           |

<sup>&</sup>lt;sup>1</sup>Varieties listed in alphabetical order, harvest period in parentheses; \* indicates F1 hybrid varieties.

### **Recommended Nutrients Based on Soil Tests**

In addition to using the table below, check the suggestions on rate, timing, and placement of nutrients in your soil test report and chapter B Soil and Nutrient Management. Your state's soil test report recommendations and/or your farm's nutrient management plan supersede recommendations found below.

|                      |         | Soi | l Phospl | norus Le      | evel         | So  | il Potas | sium Le                    | vel          |  |
|----------------------|---------|-----|----------|---------------|--------------|-----|----------|----------------------------|--------------|--|
|                      |         | Low | Med      | High<br>(Opt) | Very<br>High | Low | Med      | High<br>(Opt)              | Very<br>High |  |
| Leeks <sup>1,2</sup> |         |     |          | 8             |              |     | 8        | Nutrient Timing and Method |              |  |
|                      | 100-125 | 200 | 150      | 100           | 0            | 200 | 150      | 100                        | 0            | Total nutrient recommended                   |
|                      | 50-75   | 200 | 150      | 100           | 0            | 200 | 150      | 100                        | 0            | Broadcast and disk-in                        |
|                      | 25-50   | 0   | 0        | 0             | 0            | 0   | 0        | 0                          | 0            | Sidedress 3-4 weeks after planting if needed |

<sup>&</sup>lt;sup>1</sup>Apply 3-4 lb/A of boron (B) with broadcast fertilizer; see also Table B-7. in chapter B Soil and Nutrient Management.

### **Seeding and Transplanting**

For early spring plantings, southern transplants are used. For summer plantings, sow in seedbeds or transplant trays from early March to mid-May. About 2 lb of seed are required to provide enough plants to set an acre. Plant seed 1/3 to ½ inch deep 12-16 weeks before field setting. Transplants can be produced in 200-288 deep cell trays. Plants will be ready to set in early August. Spring leeks should be seeded approximately the third week of December and the fall crop approximately the first week of June.

# Field Spacing

Rows 20-30 in. apart; plants 4-6 in. apart in the row. Set plants in trenches 3-4 in. deep using celery-type planter.

#### Culture

Leeks grow slowly for the first 2 or 3 months. To develop a long white stem, start to gradually fill in trenches and then hill soil around stems. Depending on the season it may require up to 20 hilling's to produce long white shank

### **Harvest and Post-Harvest Considerations**

Spring-transplanted leeks are ready for harvest in July. August-planted leeks are ready for harvest by November or can be overwintered. Half-mature leeks of the hardy varieties will stand winter freezing with some protection such as salt hay or straw if planted in very cold areas. In mild winter areas no protection is required, and leeks will be ready for harvesting early in the spring. Undercut the leeks with a bar on a tractor or for smaller plantings dig with a spading fork.

After digging, leeks can be left in the field to dry for a short period. Leeks are bunched with 3-4 leeks per bunch. If soil sticks to the leeks, power wash the bunches before packing. If necessary, leeks can be cooled by icing in the box, hydrocooling or vacuum cooling with a water spray. Store leeks at 32°F and 95-100% relative humidity. Typical storage time is 7-21 days, but up to 2 months is possible.

# **Weed Control**

# THE LABEL IS THE LAW-see the Pesticide Use Disclaimer on the first page of chapter F. Recommended Herbicides

- **1.** Identify the weeds in each field and select recommended herbicides. More information is available in the "Herbicide Effectiveness on Common Weeds in Vegetables" (Table E-3) in chapter E Pest Management.
- 2. Minimize herbicide resistance development. Identify the herbicide mode of action group number and follow recommended good management practices; **bolded group numbers in tables below are herbicides at higher risk for selecting resistant weed populations.** Include non-chemical weed control whenever possible.

<sup>&</sup>lt;sup>2</sup>Apply 25-30 lb/A of sulfur (S) for most soils.

| 1. Soil-A | 1. Soil-Applied (Preemergence)     |                              |                   |                        |            |            |  |  |  |  |
|-----------|------------------------------------|------------------------------|-------------------|------------------------|------------|------------|--|--|--|--|
| Group     | Product Name<br>(*=Restricted Use) | Product Rate                 | Active Ingredient | Active Ingredient Rate | PHI<br>(d) | REI<br>(h) |  |  |  |  |
| 3         | Dacthal 6F<br>Dacthal W-75         | 8 to 14 pt/A<br>6 to 14 lb/A | DCPA              | 6 to 10.5 lb/A         |            | 12         |  |  |  |  |

-Apply at time of seeding or immediately after planting sets. -Labeled for applications directly over transplants without crop damage. -A second application may be needed for longer season; but will not control emerged weeds. -Primarily controls annual grasses and a few broadleaf weeds, including common purslane. -Results have been most consistent when used in fields with coarse -textured soils low in organic matter, and when the application is followed by rainfall or irrigation. Maximum application not addressed on label.

3 Prowl H2O 3.8CS 2 pt/A **pendimethalin** 0.95 lb/A 30 24

-Apply at time of seeding or postemergence; **do not** mechanically incorporate.

- **-Do not** apply preemergence to leeks planted on mineral soils with less than 3% organic matter or injury may occur. Seed must be fully covered by soil; injury may occur if seed is exposed. Prowl H2O can be applied directly over emerged plants with 2 to 3 true leaves without crop damage. -If sequential applications are made, allow 30 days between applications.
- -Primarily controls annual grasses and certain broadleaf weeds.
- -Do not apply more than 2 pt/A per application; and do not apply more than 4 pt/A per season.

### 2. Postemergence

| Group | Product Name<br>(*=Restricted Use) | Product Rate    | Active Ingredient | <b>Active Ingredient Rate</b> | PHI<br>(d) | REI<br>(h) |
|-------|------------------------------------|-----------------|-------------------|-------------------------------|------------|------------|
| 1     | Fusilade DX 2EC                    | 8 to 12 fl oz/A | fluazifop         | 0.125 to 0.19 lb/A            | 14         | 12         |
|       | Poast 1.5EC                        | 1 to 1.5 pt/A   | sethoxydim        | 0.2 to 0.3 lb/A               | 30         | 12         |

**-Fusilade DX: use COC** at 1.0% v/v (1 gal/100 gal of spray solution) or NIS at 0.25% v/v (1 qt/100 gal of spray solution). **Poast**: use COC at 1.0% v/v. **The use of COC may increase the risk of crop injury when hot or humid conditions prevail.** To reduce the risk of crop injury, omit additives or switch to NIS when grasses are small and soil moisture is adequate.

- -Use lower labeled rates for annual grass control and higher labeled rates for perennial grass control.
- -Yellow nutsedge, wild onion, wild garlic, and broadleaf weeds will not be controlled.
- -Controls many annual and certain perennial grasses, including annual bluegrass, but Poast is preferred for goosegrass control. For best results, treat annual grasses when they are actively growing and before tillers are present. Control may be reduced if grasses are large or under hot or dry weather conditions. -Repeated applications may be necessary to control certain perennial grasses. If repeated applications are necessary, allow 14 days between applications. Rainfastness is 1 h.
- **-Do not** tank mix with or apply within 2 or 3 days of any other pesticide unless labeled. The risk of crop injury may be increased, or reduced control of grasses may result. **Do not** apply more than 24 fl oz/A of Fusilade DX in a single application and **do not** exceed 3 pt/A per season. **Do not** apply more than 1.5 pt/A Poast in a single application and **do not exceed** 4.5 pt/A for the season.

15 Dual Magnum 0.67 to 1.33 pt/A **s-metolachlor** 0.64 to 1.27 lb/A 21 24

- -A special Local Needs Label 24(c) has been approved for the use of Dual Magnum in leeks in NJ (expires 1/30/2022). The use of Dual Magnum is legal ONLY if a waiver of liability has been completed (see www.syngenta-us.com/labels/indemnified-label-login).
- -Apply after leeks have reached the 2 true leaf stage of growth; Dual Magnum will not control weeds that have emerged at time of application.
- -Use lower rate on lighter coarse-textured sandy soils and the higher rate on heavier fine-textured soils. **Do not** use on coarse textured soils with less than 1% organic matter. -Follow with overhead irrigation if rainfall does not occur.
- -Primarily controls annual grass and certain broadleaf weeds, including galinsoga preemergence.
- -Do not apply more than once per crop season and do not exceed 1.33 pt/A per crop season.

| <b>3. Other Labeled Herbicides</b> These products are labeled but limited local data are available; and/or are labeled but not |
|--|
| recommended in our region due to potential crop injury concerns.   |

| Group | Product Name (*=Restricted Use) | Active Ingredient |
|-------|---------------------------------|-------------------|
| 15    | Outlook                         | dimethenamid      |
| 15    | Zidua                           | pyroxasulfone     |

# **Insect Control**

# THE LABEL IS THE LAW-see the Pesticide Use Disclaimer on the first page of chapter F. Recommended Insecticides

### **Allium Leafminers**

This new pest to the mid-Atlantic area is a long grey-black fly with a distinctive yellow or orange patch on the top of its head, yellow sides, and "knees" (femur-tibia junction), and white halteres (knobs as second pair of wings).

#### F. Leeks

The larvae are a typical whitish maggot. Leek (*A. porrum*) and scallions (green onions) tend to be the most damaged Allium species or cultivars. Females repeatedly puncture leaves with their ovipositor, resulting in a line of small white dots. Leaves can be wavy, curled, and distorted. Larvae mine leaves and move into bulbs and leaf sheathes where they pupate. Covering plants in April-May, or September-October, during the adult flights can exclude the pest. Avoid the adult oviposition period by delaying planting of spring allium crops. Systemic and contact insecticides can be effective.

| Apply or | Apply one of the following formulations: |                      |                              |              |              |     |  |  |  |  |
|----------|--|----------------------|------------------------------|--------------|--------------|-----|--|--|--|--|
| Group    | Product Name                             | Product Rate         | Active Ingredient(s)         | PHI          | REI          | Bee |  |  |  |  |
|          | (*=Restricted Use)                       |                      |                              | ( <b>d</b> ) | ( <b>h</b> ) | TR  |  |  |  |  |
| 3A       | Mustang Maxx*                            | 2.24 to 4.0 fl oz/A  | zeta-cypermethrin            | 7            | 12           | Н   |  |  |  |  |
| 4A       | Scorpion 35SL                            | 8.75 to 10.5 fl oz/A | dinotefuran - soil           | 21           | 12           | Н   |  |  |  |  |
| 4A       | Scorpion 35SL                            | 5.25 to 7.0 fl oz/A  | dinotefuran - foliar         | 1            | 12           | Н   |  |  |  |  |
| 4A       | Venom 70SG                               | 5.0 to 6.0 oz/A      | dinotefuran - soil           | 21           | 12           | Н   |  |  |  |  |
| 4A       | Venom 70SG                               | 3.0 to 4.0 oz/A      | dinotefuran - foliar         | 1            | 12           | Н   |  |  |  |  |
| 5        | Entrust SC (OMRI)                        | 3.0 to 6.0 fl oz/A   | spinosad                     | 1            | 4            | M   |  |  |  |  |
| 5        | Radiant SC                               | 6.0 to 10.0 fl oz/A  | spinetoram                   | 1            | 4            | M   |  |  |  |  |
| 17       | Trigard 75WSP                            | 2.66 oz/A            | cyromazine                   | 0            | 12           | Н   |  |  |  |  |
| 28       | Exirel                                   | 13.5 to 20.5 fl oz/A | cyantraniliprole             | 1            | 12           | Н   |  |  |  |  |
| 28 + 6   | Minecto Pro*                             | 7.0 to 10.0 fl oz/A  | cyantraniliprole + abamectin | 7            | 12           | Н   |  |  |  |  |

# **Aphids**

Aphids found on leeks and other related vegetables are usually dark red or black. They are attracted to the compounds in Allium species that give them their distinctive smell. They walk short distances between plants and spread over long distances via air currents. They can survive on volunteer plants or on bulbs in storage. Aphids suck the sap of leek plants which can cause them to collapse. Look for aphids on leaves in the early to mid-season.

| Apply on | Apply one of the following formulations: |                      |                      |     |     |     |  |  |
|----------|--|----------------------|----------------------|-----|-----|-----|--|--|
| Group    | Product Name                             | Product Rate         | Active Ingredient(s) | PHI | REI | Bee |  |  |
|          | (*=Restricted Use)                       |                      |                      | (d) | (h) | TR  |  |  |
| 1B       | Malathion 57 EC                          | 1.5 to 2.0 pt/A      | malathion            | 3   | 24  | Н   |  |  |
| 3A       | Mustang Maxx*                            | 2.24 to 4.00 fl oz/A | zeta-cypermethrin    | 7   | 12  | Н   |  |  |
| 4A       | Assail 30SG                              | 5.0 to 8.0 oz/A      | acetamiprid          | 7   | 12  | M   |  |  |

# Armyworms (AW), Cutworms (CW), Cabbage Loopers (CL)

These lepidopteran pests (caterpillars) come in various colors and shapes and can be found from the beginning until the end of the season. Cutworms are found very early in the season. They are immigrants from southern regions or have passed the winter in the area as pupae. Lepidopteran pest infestations are sporadic; no reliable methods have been found for predicting their occurrence. Plants should be scouted from planting until harvest for foliar feeding.

| Apply or | Apply one of the following formulations: |  |                                 |     |              |     |  |  |  |  |  |
|----------|--|--|---------------------------------|-----|--------------|-----|--|--|--|--|--|
| Group    | Product Name                             | Product Rate   | Active Ingredient(s)            | PHI | REI          | Bee |  |  |  |  |  |
| _        | (*=Restricted Use)                       |  | _                               | (d) | ( <b>h</b> ) | TR  |  |  |  |  |  |
| 3A       | Mustang Maxx*                            | 2.24 to 4.00 fl oz/A                                 | zeta-cypermethrin               | 7   | 12           | Н   |  |  |  |  |  |
| 5        | Entrust SC (OMRI)                        | 3.0 to 6.0 fl oz/A (AW and CL)                       | spinosad                        | 1   | 4            | M   |  |  |  |  |  |
| 5        | Radiant SC                               | 5.0 to 10.0 fl oz/A (AW and CL)                      | spinetoram                      | 1   | 4            | M   |  |  |  |  |  |
| 11A      | Dipel DF, others (OMRI)                  | 0.5 to 2.0 lb/A (CW and CL);<br>1.0 to 2.0 lb/A (AW) | Bacillus thuringiensis kurstaki | 0   | 4            | N   |  |  |  |  |  |
| 18       | Intrepid 2F                              | 4.0 to 8.0 fl oz/A (AW)                              | methoxyfenozide                 | 1   | 4            | L   |  |  |  |  |  |
| 28       | Vantacor                                 | 1.2 to 2.5 fl oz/A                                   | chlorantraniliprole             | 1   | 4            | L   |  |  |  |  |  |

# **Onion Maggots**

This pest is more important in onions, but it can also be a problem in leeks. Planting successive crops of any Allium species in the same field increases the likelihood of maggot damage. Adults resemble small, slender house flies. There are 3 generations each year, but the spring generation is generally most damaging. Flies live for 2-4 weeks and can migrate about a mile in search of suitable hosts. Females oviposit on the soil near the plants or occasionally on the young leaves or plant necks. Maggot feeding causes wilting of foliage, after which it collapses. Larger leeks may survive but have distorted growth. (*continued next page*)

Onion Maggots - continued

| Apply one | Apply one of the following formulations: |                                    |                      |            |            |           |  |  |  |  |
|-----------|--|------------------------------------|----------------------|------------|------------|-----------|--|--|--|--|
| Group     | Product Name<br>(*=Restricted Use)       | Product Rate                       | Active Ingredient(s) | PHI<br>(d) | REI<br>(h) | Bee<br>TR |  |  |  |  |
| 1B        | Malathion 57 EC                          | 1.5 to 2.0 pt/A (adults only)      | malathion            | 3          | 24         | Н         |  |  |  |  |
| 3A        | Mustang Maxx*                            | 2.24 to 4.00 fl oz/A (adults only) | zeta-cypermethrin    | 7          | 12         | Н         |  |  |  |  |

# **Thrips**

Thrips pierce plant tissue and remove liquids. Immature thrips often feed on young tissue between the leaf sheaths and the stem, adults feed on more mature tissue. Feeding injury results in whitish or chlorotic blotches. Extended feeding can reduce bulb size and increase leaf and bulb rots. Effective management relies on high pressure, high gallonage sprays for thorough coverage and penetration into the foliage.

| Apply or        | Apply one of the following formulations: |                      |                              |         |            |           |  |  |  |  |
|-----------------|--|----------------------|------------------------------|---------|------------|-----------|--|--|--|--|
| Group           | Product Name<br>(*=Restricted Use)       | Product Rate         | Active Ingredient(s)         | PHI (d) | REI<br>(h) | Bee<br>TR |  |  |  |  |
| 1B              | Malathion 57 EC                          | 1.5 to 2.0 pt/A      | malathion                    | 3       | 24         | Н         |  |  |  |  |
| 3A <sup>1</sup> | Mustang Maxx*                            | 2.88 to 4.00 fl oz/A | zeta-cypermethrin            | 7       | 12         | Н         |  |  |  |  |
| 4A <sup>2</sup> | Assail 30SG                              | 5.0 to 8.0 oz/A      | acetamiprid                  | 7       | 12         | M         |  |  |  |  |
| 4A              | Scorpion 35SL                            | 8.75 to 10.5 fl oz/A | dinotefuran - soil           | 21      | 12         | Н         |  |  |  |  |
| 4A              | Scorpion 35SL                            | 5.25 to 7.0 fl oz/A  | dinotefuran - foliar         | 1       | 12         | Н         |  |  |  |  |
| 4A              | Venom 70SG                               | 5.0 to 6.0 oz/A      | dinotefuran - soil           | 21      | 12         | Н         |  |  |  |  |
| 4A              | Venom 70SG                               | 3.0 to 4.0 oz/A      | dinotefuran - foliar         | 1       | 12         | Н         |  |  |  |  |
| 5               | Entrust SC (OMRI)                        | 3.0 to 6.0 fl oz/A   | spinosad                     | 1       | 4          | M         |  |  |  |  |
| 5               | Radiant SC                               | 6.0 to 10.0 fl oz/A  | spinetoram                   | 1       | 4          | M         |  |  |  |  |
| 23+7C           | Senstar                                  | 10.0 fl oz/A         | spirotetramat + pyriproxyfen | 7       | 24         | L         |  |  |  |  |
| 28 + 6          | Minecto Pro*                             | 7.0 to 10.0 fl oz/A  | cyantraniliprole + abamectin | 7       | 12         | Н         |  |  |  |  |

<sup>&</sup>lt;sup>1</sup>Resistance concerns with western flower thrips

# **Disease Control**

# THE LABEL IS THE LAW-see the Pesticide Use Disclaimer on the first page of chapter F. Recommended Fungicides

# Damping-off caused by Phytophthora, Pythium, and Rhizoctonia

| Code     | Product Name                   | Product Rate                         | Active Ingredient(s)     | PHI | REI | Bee |
|----------|--------------------------------|--------------------------------------|--------------------------|-----|-----|-----|
|          | (*=Restricted Use)             |                                      |                          | (d) | (h) | TR  |
| FOR SE   | EEDED BEDS: (Note: Apron       | XL and Maxim 4FS can be combined     | l) <b>.</b>              |     |     |     |
| For Pytl | hium and Phytophthora con      | trol, use a seed treatment such as:  |                          |     |     |     |
| 4        | Apron XL                       | 0.085 to 0.64 fl oz/100 lb seed      | mefenoxam                | n/a | n/a | N   |
| For cont | trol of other root rots apply: |                                      |                          |     |     |     |
| 12       | Maxim 4FS                      | 0.08 to 0.16 fl oz/100 lb seed       | fludioxonil              | n/a | n/a | L   |
| FOR TE   | RANSPLANTED BEDS:              |                                      |                          |     |     |     |
| For Pytl | hium root rot control apply    | one of the following as a banded spr | ay:                      |     |     |     |
| 4        | Ridomil Gold 4SL               | 0.5 to 1.0 pt/A                      | mefenoxam                | AP  | 48  | N   |
| 4        | MetaStar 2E AG                 | 2.0 to 4.0 pt/A                      | metalaxyl                | AP  | 48  | N   |
| For Rhi  | zoctonia root rot control app  | oly as in-furrow application:        |                          |     |     |     |
| 11       | azoxystrobin 2.08F             | 0.40 to 0.80 fl oz/1000 ft row       | azoxystrobin             | 0   | 4   | N   |
| For Pytl | hium and Rhizoctonia root r    | ot control apply as banded spray ap  | oplication:              |     |     |     |
| 4 + 11   | Uniform 3.66SE                 | 0.34 fl oz/1000 ft row (see label)   | mefenoxam + azoxystrobin | AP  | 0   | N   |

# **Bacterial and Fungal Diseases**

### Downy Mildew (Peronospora destructor)

Downy Mildew on leeks is caused by the same pathogen on onion and garlic. Its development is promoted by cool, moist conditions. Management begins with planting pathogen-free seed or sets and crop rotations of at least 3 years without related crops. Be sure to eliminate culls and volunteers from the field. (*continued next page*)

<sup>&</sup>lt;sup>2</sup>Resistance concerns with tobacco thrips

#### F. Leeks

Downy Mildew - continued

| Code      | Product Name                    | Product Rate                            | Active Ingredient(s)             | PHI    | REI  | Bee |
|-----------|---------------------------------|---|----------------------------------|--------|------|-----|
|           | (*=Restricted Use)              |   | _                                | (d)    | (h)  | TR  |
| Apply one | e of the following preventative | vely prior to the onset of disease.     |                                  |        |      |     |
| M05       | chlorothalonil 6F               | 1.5 to 3.0 pt/A <sup>1</sup>            | chlorothalonil                   | 14     | 12   | N   |
| 40        | Forum 4.17SC                    | $6.0 	ext{ fl oz/A}^2$                  | dimethomorph                     | 0      | 12   | N   |
| Rotate on | e of the following FRAC cod     | le 7 or 11 fungicides every 7 d when co | onditions favor disease developn | ent or | when |     |
| symptoms  | s are present in the field:     |   |                                  |        |      |     |
| 7         | Fontelis 1.67SC                 | 16.0 to 24.0 fl oz/A                    | penthiopyrad                     | 0      | 12   | L   |
| 7 + 11    | Merivon 2.09SC                  | 8.0 to 11.0 fl oz/A (for suppression)   | fluxapyroxad + pyraclostrobin    | 7      | 12   | N   |
| 7 + 11    | Pristine 38WG                   | 18.5 oz/A (for suppression)             | boscalid + pyraclostrobin        | 7      | 12   |     |
| 11        | azoxystrobin 2.08F              | 9.0 to 15.5 fl oz/A                     | azoxystrobin                     | 0      | 4    | N   |
| 11        | Cabrio 20EG                     | 12.0 oz/A                               | pyraclostrobin                   | 7      | 12   | N   |
| Rotate on | e of the above with the follo   | wing every 7 d as long as weather con-  | ditions favor disease developme  | nt:    |      |     |
| 3         | tebuconazole 3.6F               | 4.0 to 6.0 fl oz/A                      | tebuconazole                     | 7      | 12   | N   |
| 40 + 45   | Zampro 525SC                    | 14.0 fl oz/A                            | dimethomorph + ametoctradin      | 0      | 12   |     |
| 49+M05    | Orondis Opti                    | 1.75 to 2.5 pt/A                        | oxathiapiprolin +                | 0      | 12   |     |
|           | _                               | _                                       | chlorothalonil                   |        |      |     |

<sup>&</sup>lt;sup>1</sup> Do not apply chlorothalonil more than 3 times per season.

### **Fusarium Basil Rot**

Leaf tips of infected plants will turn yellow and curl and eventually entire leaves will become chlorotic, turn brown and decay. Infected roots will turn dark brown. The outermost layers of infected bulbs will have a watery, brown discoloration. White mycelium may be present. The pathogen can survive in the soil for many years. Rotate away from leeks, garlic, or onions for 4-5 years minimum. Avoid excess fertility. Insect feeding damage can increase basil rot; control onion maggot and other insects that may feed on bulbs.

### **Purple Blotch**

Begin preventative applications in the fall as soon as transplants are set out especially in fields with a history of the disease. Rotate the following at 7-10 d intervals as long as night temperatures remain warm and there are extended periods of leaf wetness.

| berrous of real wetness. |                                |                                    |                                     |          |             |     |  |  |
|--------------------------|--------------------------------|------------------------------------|-------------------------------------|----------|-------------|-----|--|--|
| Code                     | Product Name                   | Product Rate                       | Active Ingredient(s)                | PHI      | REI         | Bee |  |  |
|                          | (*=Restricted Use)             |                                    |                                     | (d)      | (h)         | TR  |  |  |
| Apply tl                 | ne following preventatively p  | rior to the onset of disease. Do n | ot apply chlorothalonil more than 3 | 3 times  | per season. |     |  |  |
| M05                      | chlorothalonil 6F              | 1.5 to 3.0 pt/A                    | chlorothalonil                      | 14       | 12          | N   |  |  |
| Tank m                   | ix the above with one of the f | ollowing FRAC code 3, 7, or 11     | fungicides when conditions favor di | isease d | evelopment  | or  |  |  |
| when sy                  | mptoms are present in the fi   | eld. Rotate fungicides with differ | rent modes of action.               |          |             |     |  |  |
| 3 + 9                    | Inspire Super 2.82EW           | 16.0 to 20.0 fl oz/A               | difenoconazole + cyprodinil         | 7        | 12          |     |  |  |
| 3 + 11                   | Quadris Top 1.67SC             | 12.0 to 14.0 fl oz/A               | difenoconazole + azoxystrobin       | 7        | 12          |     |  |  |
| 7                        | Endura 70W                     | 6.8 oz/A                           | boscalid                            | 7        | 12          |     |  |  |
| 7                        | Fontelis 1.67SC                | 16.0 to 24.0 fl oz/A               | penthiopyrad                        | 0        | 12          | L   |  |  |
| 7 + 9                    | Luna Tranquility 4.16SC        | 16.0 to 27.0 fl oz/A               | fluopyram + pyrimethanil            | 7        | 12          |     |  |  |
| 7 + 11                   | Pristine 38WG                  | 10.5 to 18.5 oz/A                  | boscalid + pyraclostrobin           | 7        | 12          |     |  |  |

### White Rot (Sclerotium cepivorum)

White Rot is severe only on overwintered leeks. Cool, moist soil conditions that are favorable for the growth of leek, garlic and onion are also ideal for white rot. Infection occurs at soil temperatures between 50-75°F (60-65°F optimum). The disease is greatly inhibited above 78°F. Sclerotia can survive for over 20 years, even in the absence of a host plant. In treated fields, do not grow crops other than leek and leafy vegetables during the harvest year, and do not grow leeks, garlic, leafy vegetables, tomatoes, root crops, cereal grains or soybeans the following year.

| Code   | Product Name           | Product Rate                 | Active Ingredient(s)     | PHI | REI          | Bee |  |  |
|--|------------------------|------------------------------|--------------------------|-----|--------------|-----|--|--|
|  | (*=Restricted Use)     |                              |                          | (d) | ( <b>h</b> ) | TR  |  |  |
| Apply the following fungicide at 10-14 d intervals (for suppression only): |                        |                              |                          |     |              |     |  |  |
| 3  | tebuconazole 3.6F      | 4.0 to 6.0 fl oz/A           | tebuconazole             | 7   | 12           | N   |  |  |
| 3 + 7  | Luna Experience 3.34SC | 8.0 to 12.8 fl oz/A          | tebuconazole + fluopyram | 7   | 12           |     |  |  |
| 9 + 12   | Switch 62.5WG          | 0.5 to 1.0 fl oz/1000 ft row | cyprodinil + fludioxonil | 7   | 12           | L   |  |  |

<sup>&</sup>lt;sup>2</sup> Forum 4.17SC must be tank mixed with another fungicide effective for Downy Mildew.

# Lettuce, Endive and Escarole

# **Recommended Varieties**

| Crop     | Type       | Color  | Variety <sup>1</sup>   | Seas | on <sup>2</sup>                                  | Disea<br>Resis | ise<br>tance <sup>3</sup> |    | Enviro            | ıment  |
|----------|------------|--------|------------------------|------|--|----------------|---------------------------|----|-------------------|--|
|          |            |        |                        | Sp   | LSF  | DM             | LMV                       | CR | Heat <sup>4</sup> | Tip <sup>5</sup>                                 |
| Lettuce  | Bibb       | Green  | Buttercrunch           | X    |  |                |                           |    |                   |  |
|          |            |        | Newham                 | X    | X  |                |                           |    |                   |  |
|          | Boston     | Green  | Nancy                  | X    |  |                | X                         |    |                   |  |
|          |            |        | Odyssey                | X    |  |                |                           |    | X                 |  |
|          | Butterhead | Green  | Adriana                | X    |  | X              | X                         |    | X                 | X  |
|          |            |        | Harmony                | X    |  | X              | X                         |    |                   | X  |
|          |            |        | Merkurion              | X    | X  |                |                           |    |                   |  |
|          |            |        | Milagro                |      |  | X              |                           |    |                   |  |
|          |            |        | Rex <sup>6</sup>       | X    | X  | X              |                           |    | X                 | X  |
|          |            |        | Salanova® Green Butter | X    | X  | X              |                           |    | X                 |  |
|          |            |        | Santoro RZ             | X    | X  | X              |                           |    |                   |  |
|          |            | Red    | Alkindus               | X    | X  | X              | X                         |    | X                 | X  |
|          |            |        | Pomegranate Crunch     |      | X  |                |                           |    |                   |  |
|          |            |        | Salanova® Red Butter   | X    | X  | X              |                           |    | X                 |  |
|          |            |        | Skyphos                | X    | X  | X              | X                         |    | X                 |  |
|          | Crisp      | Green  | Muir                   | X    | X  | X              | X                         |    | X                 |  |
|          | JF         |        | Nevada                 | X    | X  |                |                           |    | X                 | X  |
|          |            | Red    | Cherokee               | X    | X  | X              |                           |    | X                 |  |
|          |            | 1      | Magenta                | X    | X  | X              | X                         |    |                   |  |
|          | Iceberg    | Green  | Caretaker              | X    |  |                |                           |    | X                 | X  |
|          | leeseig    | Green  | Crispino               | X    | X  |                |                           |    | 71                | 71   |
|          |            |        | Mighty Joe             | X    | 71   |                |                           |    | X                 |  |
|          |            |        | Sun Devil              | X    |  |                |                           |    | X                 |  |
|          | Leaf       | Green  | Bergams Green          | X    | X  |                |                           | X  | X                 | X  |
|          | Lear       | Green  | Green Star             | X    | X  | X              |                           | 21 | X                 | X  |
|          |            |        | Starfighter            | X    | X  | X              |                           |    | X                 | 71   |
|          |            |        | Tehama                 | X    | X  | 21             |                           |    | X                 | X  |
|          |            |        | Tropicana              | X    | X  |                |                           |    | X                 | X  |
|          |            |        | Two Star               | X    | X  |                |                           |    | X                 | X  |
|          |            | Red    | New Red Fire           | X    | X  |                |                           |    | 71                | 71   |
|          |            | Red    | Red Express            | X    | X  |                |                           |    |                   |  |
|          | Romaine    | Green  | Arroyo                 | X    | X  | X              |                           |    | X                 |  |
|          | Komanic    | Giccii | Coastal Star           | X    | Λ  | 71             |                           | X  | Λ                 |  |
|          |            |        | Green Forest           | X    |  |                |                           | X  |                   | X  |
|          |            |        | Green Towers           | X    | X  |                |                           | 71 |                   | - A  |
|          |            |        | Monte Carlo            | X    | Λ  | X              |                           |    |                   | X  |
|          |            |        | Salvius                | X    | X  | X              |                           | X  | X                 | X  |
| Endive   | Endive     | Green  | Benefine               | X    | - 1  | Λ              |                           | /1 | <i>A</i>          |  |
| Linuive  | Liidive    | GICCII | Curlesi                | X    | -  |                |                           | -  | -                 | <del>                                     </del> |
|          |            |        | Salad King             | X    | <del>                                     </del> |                |                           | -  | <del> </del>      | <del>                                     </del> |
| Facerala | Escarole   | Green  | Eros                   | Λ    | v  |                |                           |    |                   | <del></del>                                      |
| Escarole | Escarole   | Green  | Forbes                 |      | X  |                |                           |    |                   | <del> </del>                                     |
|          |            |        |                        | X    | Λ  |                |                           |    |                   | <del> </del>                                     |
|          |            |        | Full Heart             | Λ    | v  |                |                           | -  | -                 | <del> </del>                                     |
|          |            | 1      | Natacha                |      | X  |                |                           |    |                   | <u> </u>   |

<sup>&</sup>lt;sup>1</sup>Listed alphabetically within leaf color. <sup>2</sup>Sp=Spring, LSF=Late Summer and Fall.

<sup>&</sup>lt;sup>3</sup>DM=Downy Mildew resistant, LMV=Lettuce Mosaic Virus resistant, CR=Corky Root resistant.

<sup>&</sup>lt;sup>4</sup>Heat and bolting tolerant.

<sup>&</sup>lt;sup>5</sup>Leaf tipburn resistant.

<sup>&</sup>lt;sup>6</sup>Rex Variety: for high tunnel or greenhouse use only.

### **Recommended Nutrients Based on Soil Tests**

In addition to using the table below, check the suggestions on rate, timing, and placement of nutrients in your soil test report and chapter B Soil and Nutrient Management. Your state's soil test report recommendations and/or your farm's nutrient management plan supersede recommendations found below.

|                       |          | Soi                                  | l Phosp | horus Lo                | evel | So  | il Potas | sium Le                    | vel  |                                    |
|-----------------------|----------|--------------------------------------|---------|-------------------------|------|-----|----------|----------------------------|------|------------------------------------|
| Crop                  |          | Low                                  | Med     | High                    | Very | Low | Med      | High                       | Very |                                    |
|                       |          |                                      |         | (Opt)                   | High |     |          | (Opt)                      | High |                                    |
|                       | N (lb/A) | P <sub>2</sub> O <sub>5</sub> (lb/A) |         | K <sub>2</sub> O (lb/A) |      |     |          | Nutrient Timing and Method |      |                                    |
| Leaf Lettuce,         | 100-125  | 200                                  | 150     | 100                     | 0    | 200 | 150      | 100                        | 0    | Total nutrient recommended         |
| Endive, or            | 50-75    | 200                                  | 150     | 100                     | 0    | 200 | 150      | 100                        | 0    | Broadcast and disk-in              |
| Escarole <sup>1</sup> | 25-50    | 0                                    | 0       | 0                       | 0    | 0   | 0        | 0                          | 0    | Sidedress 3-5 weeks after planting |
| Iceberg               | 60-80    | 200                                  | 150     | 100                     | 0    | 200 | 150      | 100                        | 0    | Total nutrient recommended         |
| Lettuce <sup>1</sup>  | 25-50    | 200                                  | 150     | 100                     | 0    | 200 | 150      | 100                        | 0    | Broadcast and disk-in              |
| Lettuce               | 25-30    | 0                                    | 0       | 0                       | 0    | 0   | 0        | 0                          | 0    | Sidedress 3-5 weeks after planting |

<sup>&</sup>lt;sup>1</sup>Apply 25-30 lb/A of sulfur (S) for most soils.

### **Lettuces for Salad Mixes** See also section A 3. Specialty Vegetables.

Loose-, red-, and oakleaf, romaine and other lettuces are commonly used in baby or small leaf stages in salad mixes.

# **Growing Conditions**

Lettuce, endive, and escarole are cool-season crops. Properly hardened lettuce transplants can tolerate temperatures as low as 20-25°F (-7 to -4°C). Temperatures above 85°F (29°C) for several days will cause seed stalk formation and bolting in lettuce. Temperatures below 70°F (21°C) during the seedling stage promote premature seed stalk formation in endive and escarole.

**Seed Treatment** Treat seeds to prevent disease. See Disease Control below.

# **Seeding and Transplanting**

**Spring Crop**: The early endive and escarole crop is usually grown from transplants shipped into the region. Lettuce transplants are started in frames or greenhouses. Lettuce seed is sown in frames in November, in unheated greenhouses in December, and in heated greenhouses in January and February at the rate of 4-6 oz seed for 1 acre of plants. Plants are ready for field planting early March.

Direct-seeded lettuce is sown in prepared beds as early in the spring as the ground can be worked. Seeds require light to germinate so should be sown at shallow depth. Some of the seeds should actually be uncovered. Pelleted seed should be watered at night during high-temperature periods (soil temperatures above 80°F/27°C) until germination occurs. The spring lettuce crop can be field-seeded or transplanted through May. In the southern part of the region, planting after April results in seed stalk formation. Only leaf lettuce should be seeded as late as May. Successive plantings of endive can be made through the middle of August.

<u>Seed Priming</u>: Lettuce seeds enter physiological dormancy at temperatures above 85°F (29°C). This can make it difficult to establish a fall crop. Priming seeds in 1% potassium phosphate (K<sub>3</sub>PO<sub>4</sub>) for 20 hours at 75°F (24°C) prior to sowing will prevent thermo-dormancy. Many vendors offer primed lettuce seeds for fall production.

<u>Fall Lettuce Crop</u>: Seed in the field July 25 to August 10 in PA and other cool areas, and August 5-20 in warmer areas. When transplants are used, planting dates can be delayed 2-3 weeks.

# **Spacing**

<u>Lettuce</u>: Head and Romaine lettuce is planted in rows 2 ft apart with plants 12-15 inches apart in the row. Leaf and Boston type lettuce are planted 3-4 rows per bed with beds spaced 66-72 inches on centers. Space plants 9-12 inches apart in the row. Lettuce for baby greens or salad mixes is direct seeded in close rows (3-6 inches apart) or broadcast across beds. Coated seed is recommended for precision seeding of heading types. Plant 1 coated seed every 2-3 inches, or 2 seeds spaced 1 inch apart every 12 inches. Direct-seeded plants should be thinned when 2 or 3 true leaves have formed.

**Endive and Escarole**: Plant 3-4 rows per bed and space beds 66-72 inches on centers. Space plants 9-15 inches apart in the row.

**Irrigation** Lettuce requires frequent irrigation with total seasonal water requirements of 10-12 inches.

#### Harvest and Post-Harvest Considerations

Lettuce is extremely perishable and needs to be handled delicately and marketed rapidly. Head lettuce is harvested when the heads are of good size (about 2 lb), well-formed and solid. Head lettuce is hand cut and trimmed (leave 3 undamaged wrapper leaves on each head) and placed in containers in the field. It is then vacuum cooled or hydrocooled. Specialty leaf lettuces and other greens for bag mixes are harvested by hand or mechanically. If the harvest is delayed or if the crop is over-mature, a strong bitter taste and toughness develop, and the product becomes unmarketable. Leaf, butterhead and cos/romaine types are cut, trimmed, and bundled before placing in cartons.

Lettuce should be precooled to 34°F (1°C) soon after harvest and stored at 32°F (0°C) and 98-100% relative humidity for retention of quality and shelf life. At 32°F, head lettuce can be held in good condition for 2-3 weeks. Leaf, cos/romaine, and butterhead lettuce have a shorter shelf life. Lettuce is easily damaged by freezing, so all parts of the storage room must be kept above the freezing point (31.7°F, -0.2°C).

# **Weed Control**

# THE LABEL IS THE LAW-see the Pesticide Use Disclaimer on the first page of chapter F. Recommended Herbicides

- **1.** Identify the weeds in each field and select recommended herbicides. More information is available in the "Herbicide Effectiveness on Common Weeds in Vegetables" (Table E-3) in chapter E Pest Management.
- 2. Minimize herbicide resistance development. Identify the herbicide mode of action group number and follow recommended good management practices; bolded group numbers in tables below are herbicides at higher risk for selecting resistant weed populations. Include non-chemical weed control whenever possible.

| 1. Soil-A | 1. Soil-Applied (Pre-plant, Preemergence, or After Transplanting)  Crown   Broduct Nowe   Broduct Boto   Active Ingredient   Bull   BEL |                 |                              |                           |              |            |  |  |  |
|-----------|---|-----------------|------------------------------|---------------------------|--------------|------------|--|--|--|
| Group     | Product Name<br>(*=Restricted Use)  | Product Rate    | Active Ingredient            | Active Ingredient<br>Rate | PHI (d)      | REI<br>(h) |  |  |  |
| 8         | Prefar 4E   | 5 to 6 qt/A     | bensulide                    | 5 to 6 lb/A               |              | 12         |  |  |  |
|           | For pre-plant or preemergence ineral soils only. If applied   | e applications. | n 36 h of application with ½ | inch of water; if not inc | corporated w | ith ·      |  |  |  |

rainfall or within 36 h, weed control may be reduced. Provides control/suppression of some annual grass weeds and some broadleaves including pigweeds, purslane, and lambsquarters. **Do not** apply more than 6 qt/A per season.

- -Kerb 50-W is labeled for head lettuce, endive, escarole, and radicchio greens.
- -Kerb 3.3SC is labeled for head lettuce, endive, escarole, and radicchio greens at 1.5 to 5 pt/A; leaf lettuce rate is 1.25 to 5 pt/A.
- -Rate is dependent on weed susceptibility, soil texture, and expect duration of control.
- -Applications can be made pre-plant, preemergence, or after lettuce has emergence.
- -Kerb needs water after application for optimum performance; 0.5-1 inches of rainfall or 1-2 inches of irrigation is recommended.
- -Primarily controls annual grasses and certain broadleaf weeds. Kerb will not control emerged weeds.
- -The required dosage rate is dependent on soil texture, target weed size, and method of irrigation. Refer to label for specific instructions.
- -Do not use more than 1.5 lb ai/A pronamide on val temp, grande verde, and prima verde crisp head lettuce; or on endive (escarole).
- **-Do not** make more than 1 application of Kerb 50-W per crop.
- -Kerb SC application can be split so part of the maximum allowable rate can be applied initially and the balance up to 10 days later.
- **-Do not** apply more than 4 lb/A Kerb 50W or 5 pt/A Kerb SC per crop.
- -Crops that are not on the label should not be planted for 3 to 12 months, depending on herbicide rate used and crop.

| 2. Poste | 2. Postemergence                   |                                 |                   |                        |            |            |  |  |
|----------|------------------------------------|---------------------------------|-------------------|------------------------|------------|------------|--|--|
| Group    | Product Name<br>(*=Restricted Use) | Product Rate                    | Active Ingredient | Active Ingredient Rate | PHI<br>(d) | REI<br>(h) |  |  |
| 1        | Select 2 EC,<br>Select Max 0.97EC  | 6 to 8 fl oz<br>9 to 16 fl oz/A | clethodim         | 0.07 to 0.12 lb/A      | 14         | 24         |  |  |
|          | Fusilade DX 2EC                    | 8 to 12 fl oz/A                 | fluazifop         | 0.125 to 0.19 lb/A     | 45         | 12         |  |  |
|          | Poast 1.5EC                        | 1 to 1.5 pt/A                   | sethoxydim        | 0.2 to 0.28 lb/A       | 15/30      | 12         |  |  |

-Select 2EC: use crop oil concentrate (COC) at 1% v/v (1 gal/100 gal of spray solution). Select Max: use nonionic surfactant (NIS) at 0.25% v/v (1 qt/100 gal of spray solution). Fusilade DX: use COC at 1.0% v/v or NIS at 0.25% v/v. Poast: Apply with COC at 1.0% v/v. The use of COC may increase the risk of crop injury when hot or humid conditions prevail. To reduce the risk of crop injury, omit additives or switch to NIS when grasses are small and soil moisture is adequate.

-Use lower labeled rates for annual grass control and higher labeled rates for perennial grass control.

<sup>2.</sup> Postemergence Select, Select Max, Fusilade, Poast - continued next page

#### F. Lettuce, Endive and Escarole

#### 2. Postemergence Select, Select Max, Fusilade, Poast - continued

- -Yellow nutsedge, wild onion, wild garlic, and broadleaf weeds will not be controlled. -Controls many annual and certain perennial grasses, including annual bluegrass, but Poast is preferred for goosegrass control. For best results, treat annual grasses when they are actively growing and before tillers are present. Control may be reduced if grasses are large or under hot or dry weather conditions. -Repeated applications may be necessary to control certain perennial weeds. If repeat applications are necessary, allow 14 days between applications. Rainfastness is 1 h.
- **-Do not** tank mix with or apply within 2 to 3 days of any other pesticide, unless labeled, as this may increase the risk of crop injury or reduce the control of grasses. **Do not** apply more than 8 fl oz of Select 2EC in a single application and **do not** exceed 2 pt/A for the season; **do not** apply more than 16 fl oz of Select Max in a single application and **do not** exceed 4 pt/A for the season.
- **-Do not** apply more than 24 fl oz/A of Fusilade DX in a single application and **do not** exceed 3 pt/A per season.
- -Do not apply more than 1.5 pt/A Poast in a single application and do not exceed 3 pt/A for the season.
- -Poast 1.5 EC labeled for leaf and head-type lettuces (PHI=15 d for leaf types, 30 d for head types).

| 3. Posth | arvest                                 |                                 |                   |                        |            |            |
|----------|--|---------------------------------|-------------------|------------------------|------------|------------|
| Group    | Product Name<br>(*=Restricted Use)     | Product Rate                    | Active Ingredient | Active Ingredient Rate | PHI<br>(d) | REI<br>(h) |
| 22       | Gramoxone SL 2.0*<br>Gramoxone SL 3.0* | 2.25 to 3 pt/A<br>1.5 to 2 pt/A | paraquat          | 0.56 to 0.75 lb/A      | -          | 24         |

- -A Supplemental Label in DE for the use of both Gramoxone formulations for postharvest application to desiccate the crop.
- -Apply after the last harvest for bareground or plasticulture. Always include an adjuvant.
- -Spray coverage is essential for optimum effectiveness. See the label for additional information and warnings.
- -Rainfastness 30 min. A maximum of 2 applications for crop desiccation are allowed.
- -Restricted-use pesticide. Only certified applicators, who successfully complete the paraquat-specific training, can mix, load or apply paraquat. Application of paraquat "under the direct supervision" of a certified applicator is no longer allowed. Required training link (http://usparaquattraining.com); certified applicators must repeat training every three years.

| 4. Other | 4. Other Labeled Herbicides These products are labeled but limited local data are available; and/or are labeled but not |               |  |  |  |  |  |  |
|----------|---|---------------|--|--|--|--|--|--|
| recommen | recommended in our region due to potential crop injury concerns.  |               |  |  |  |  |  |  |
| Group    | Product Name (*=Restricted Use) Active Ingredient   |               |  |  |  |  |  |  |
| 3        | Treflan   | trifluralin   |  |  |  |  |  |  |
| 14       | Aim   | carfentrazone |  |  |  |  |  |  |
| 14       | Vida  | pyraflufen    |  |  |  |  |  |  |

# **Insect Control**

# THE LABEL IS THE LAW-see the Pesticide Use Disclaimer on the first page of chapter F. Recommended Insecticides

**Aphids** On fall crop, seedling protection from aphids is important. Spray if the aphid population reaches 1 aphid/seedling or > 4 aphids/plant beyond the seedling stage.

| Apply on | e of the following formulation     | ns:                          |   |         |            |           |
|----------|------------------------------------|------------------------------|---|---------|------------|-----------|
| Group    | Product Name<br>(*=Restricted Use) | Product Rate                 | Active Ingredient(s) and Crop Restrictions        | PHI (d) | REI<br>(h) | Bee<br>TR |
| 1A       | Lannate LV*                        | 1.5 to 3.0 pt/A              | methomyl (check the label for PHI)                | 7/10    | 48         | Н         |
| 1B       | Acephate 97 UP                     | 0.5 to 1.0 lb/A              | acephate - only labeled for head lettuce          | 21      | 24         | Н         |
| 1B       | Dimethoate 400                     | 0.5 pt/A                     | dimethoate - not labeled for head lettuce         | 14      | 48         | Н         |
| 4A       | Neonicotinoid insecticides i       | registered for use on Lettuc | ce types: see table at the end of Insect Control. |         |            |           |
| 4C       | Closer SC                          | 1.5 to 2 fl oz/A             | sulfoxaflor                                       | 3       | 12         | Н         |
| 4D       | Sivanto Prime                      | 21 to 28 fl oz/A             | flupyradifurone - soil                            | 21      | 4          | M         |
| 4D       | Sivanto Prime or 200SL             | 7 to 14 fl oz/A              | flupyradifurone - foliar                          | 1       | 4          | M         |
| 9B       | Fulfill 50WDG                      | 2.75 oz/A                    | pymetrozine                                       | 7       | 12         | L         |
| 9B       | PQZ                                | 2.4 to 3.2 fl oz/A           | pyrifluquinazon                                   | 1       | 12         | L         |
| 9D       | Versys                             | 1.5 fl oz/S                  | afidopyropen                                      | 0       | 12         | L         |
| 23       | Movento                            | 4.0 to 5.0 fl oz/A           | spirotetramat                                     | 3       | 24         | L         |
| 23 + 7C  | Senstar                            | 8.0 to 10.0 fl oz/A          | spirotetramat + pyriproxyfen                      | 14      | 24         | L         |
| 28       | Exirel                             | 13.5 to 20.5 fl oz/A         | cyantraniliprole                                  | 1       | 12         | Н         |
| 28       | Verimark                           | 6.75 to 13.5 fl oz/A         | cyantraniliprole                                  | n/a     | 4          | Н         |
| 28       | Harvanta 50SL                      | 10.9 to 16.4 fl oz/A         | cyclaniliprole - melon aphid                      | 1       | 4          | Н         |
| 28 + 6   | Minecto Pro*                       | 10.0 fl oz/A                 | cyantraniliprole + abamectin                      | 7       | 12         | Н         |
| 29       | Beleaf 50SG                        | 2.0 to 2.8 oz/A              | flonicamid  | 0       | 12         | L         |

# Caterpillar "Worm" Pests Including:

### Cabbage Loopers (CL), Armyworms, and Corn Earworms (CEW)

Note: Head lettuce seedlings in the 7-18 leaf stage are vulnerable to CEW attack in August and September. Control must be achieved before center leaves start to form a head (15-18 leaf stage). Apply insecticides every 2-5 days or every 5-10 days according to CEW moth catch and pest management alerts. **Due to resistance development,** 

pyrethroid insecticides (Group 3A) are not recommended for control of beet armyworms.

| Apply on | e of the following formulatio      | ns:                        | •  |         |            |           |
|----------|------------------------------------|----------------------------|--|---------|------------|-----------|
| Group    | Product Name<br>(*=Restricted Use) | Product Rate               | Active Ingredient(s) and Crop Restrictions     | PHI (d) | REI<br>(h) | Bee<br>TR |
| 1A       | Lannate LV*                        | 1.5 to 3.0 pt/A            | methomyl (check the label for PHI)             | 7/10    | 48         | Н         |
| 3A       | Pyrethroid insecticides regis      | tered for use on Lettuce t | types: see table at the end of Insect Control. |         |            |           |
| 5        | Entrust SC (OMRI)                  | 4.0 to 8.0 fl oz/A         | spinosad                                       | 1       | 4          | M         |
| 5        | Radiant SC                         | 5.0 to 10.0 fl oz/A        | spinetoram                                     | 1       | 4          | M         |
| 6        | Proclaim 5SG*                      | 2.4 to 4.8 oz/A            | emamectin benzoate                             | 7       | 12         | Н         |
| 11A      | Dipel DF, others (OMRI)            | 0.5 to 2.0 lb/A            | Bacillus thuringiensis kurstaki                | 0       | 4          | N         |
| 11A      | XenTari (OMRI)                     | 0.5 to 2 lb/A              | Bacillus thuringiensis aizawai                 | 0       | 4          | N         |
| 18       | Intrepid 2F (early season)         | 4.0 to 8.0 fl oz/A         | methoxyfenozide                                | 1       | 4          | L         |
| 18       | Intrepid 2F (late season)          | 8.0 to 10.0 fl oz/A        | methoxyfenozide                                | 1       | 4          | L         |
| 22       | Avaunt, Avaunt eVo                 | 2.5 to 6 oz/A              | indoxacarb                                     | 3       | 12         | Н         |
| 28       | Coragen 1.67SC                     | 3.5 to 7.5 fl oz/A         | chlorantraniliprole - soil and foliar          | 1       | 4          | L         |
| 28       | Exirel                             | 7 to 17 fl oz/A            | cyantraniliprole                               | 1       | 12         | Н         |
| 28       | Verimark                           | 5 to 13.5 fl oz/A          | cyantraniliprole - soil                        | n/a     | 4          | Н         |
| 28       | Harvanta 50SL                      | 10.9 to 16.4 fl oz/A       | cyclaniliprole                                 | 1       | 4          | Н         |
| 28 + 6   | Minecto Pro*                       | 5.5 to 10.0 fl oz/A        | cyantraniliprole + abamectin                   | 7       | 12         | Н         |

### **Cutworms** See also section E 3.1. Soil Pests - Detection and Control.

| Apply one | ne of the following formulations: |                             |  |      |     |     |  |  |  |
|-----------|-----------------------------------|-----------------------------|--|------|-----|-----|--|--|--|
| Group     | Product Name                      | Product Rate                | Active Ingredient(s)                         | PHI  | REI | Bee |  |  |  |
|           | (*=Restricted Use)                |                             | and Crop Restrictions                        | (d)  | (h) | TR  |  |  |  |
| 1A        | Lannate LV*                       | 1.5 pt/A                    | methomyl (check the label for PHI)           | 7/10 | 48  | Н   |  |  |  |
| 3A        | Pyrethroid insecticides regis     | tered for use on Lettuce ty | pes: see table at the end of Insect Control. |      |     |     |  |  |  |

### Leafhoppers

Control of leafhoppers will prevent spread of lettuce yellows. In the spring, spray when plants are ½ inch tall, and repeat as needed. In the fall, spray seedlings 4-5 times at 5-day intervals.

| Apply on | e of the following formulation  | ns:                          | •   |      |     |     |  |  |
|----------|---|------------------------------|---|------|-----|-----|--|--|
| Group    | Product Name  | Product Rate                 | Active Ingredient(s)                          | PHI  | REI | Bee |  |  |
|          | (*=Restricted Use)  |                              | and Crop Restrictions                         | (d)  | (h) | TR  |  |  |
| 1A       | Lannate LV*   | 1.5 to 3.0 pt/A              | methomyl (check the label for PHI)            | 7/10 | 48  | Н   |  |  |
| 1B       | Acephate 97 UP  | 0.5 to 1 lb/A                | acephate - head lettuce only                  | 21   | 24  | Н   |  |  |
| 1B       | Dimethoate 400  | 0.5 pt/A                     | dimethoate - leaf lettuce only                | 14   | 48  | Н   |  |  |
| 3A       | Pyrethroid insecticides regis   | stered for use on Lettuce ty | ypes: see table at the end of Insect Control. |      |     |     |  |  |
| 4A       | Neonicotinoid insecticides registered for use on Lettuce types: see table at the end of Insect Control. |                              |   |      |     |     |  |  |
| 16       | Courier SC  | 9.0 to 13.6 fl oz/A          | buprofezin                                    | 7    | 12  | L   |  |  |

#### Leafminers

| Apply or | e of the following formulation | ons:                         |   |              |              |     |
|----------|--------------------------------|------------------------------|---|--------------|--------------|-----|
| Group    | Product Name                   | Product Rate                 | Active Ingredient(s)                              | PHI          | REI          | Bee |
| _        | (*=Restricted Use)             |                              | and Crop Restrictions                             | ( <b>d</b> ) | ( <b>h</b> ) | TR  |
| 1B       | Dimethoate 400                 | 0.5 pt/A                     | dimethoate - not labeled for head lettuce         | 14           | 48           | Н   |
| 3A       | Pyrethroid insecticides regis  | stered for use on Lettuce ty | pes: see table at the end of Insect Control.      |              |              |     |
| 4A       | Neonicotinoid insecticides i   | registered for use on Lettuc | ce types: see table at the end of Insect Control. |              |              |     |
| 5        | Entrust SC (OMRI)              | 6.0 to 10.0 fl oz/A          | spinosad  | 1            | 4            | M   |
| 5        | Radiant SC                     | 6.0 to 10.0 fl oz/A          | spinetoram  | 1            | 4            | M   |
| 6        | Agri-Mek SC*                   | 1.75 to 3.5 fl oz/A          | abamectin   | 7            | 12           | Н   |
| 17       | Trigard 75WSP                  | 2.66 oz/A                    | cyromazine  | 7            | 12           | Н   |
| 28       | Coragen 1.67SC                 | 5.0 to 7.5 fl oz/A           | chlorantraniliprole - soil and foliar             | 1            | 4            | L   |
| 28       | Exirel                         | 13.5 to 20.5 fl oz/A         | cyantraniliprole                                  | 1            | 12           | Н   |

Leafminers -continued next page

#### F. Lettuce, Endive and Escarole

Leafminers -continued

| 28     | Verimark      | 6.75 to 13.5 fl oz/A | cyantraniliprole - soil      | n/a | 4  | Н |
|--------|---------------|----------------------|------------------------------|-----|----|---|
| 28     | Harvanta 50SL | 10.9 to 16.4 fl oz/A | cyclaniliprole               | 1   | 4  | Н |
| 28 + 6 | Minecto Pro*  | 5.5 to 10.0 fl oz/A  | cyantraniliprole + abamectin | 7   | 12 | Н |

Tarnished Plant Bugs can cause serious damage to the fall crop; it is usually numerous where weeds abound.

| Apply on | Apply one of the following formulations:  |                             |  |     |     |     |  |  |  |  |
|----------|---|-----------------------------|--|-----|-----|-----|--|--|--|--|
| Group    | Product Name  | Product Rate                | Active Ingredient(s)                         | PHI | REI | Bee |  |  |  |  |
|          | (*=Restricted Use) and Crop Restrictions  |                             |  |     | (h) | TR  |  |  |  |  |
| 1A       | Sevin XLR Plus  | 1 to 2 qt/A                 | carbaryl                                     | 14  | 12  | Н   |  |  |  |  |
| 3A       | Pyrethroid insecticides regis   | tered for use on Lettuce ty | pes: see table at the end of Insect Control. |     |     |     |  |  |  |  |
| 4A       | Neonicotinoid insecticides registered for use on Lettuce types: see table at the end of Insect Control. |                             |  |     |     |     |  |  |  |  |
| 29       | Beleaf 50SG 2.8 oz/A flonicamid 0   |                             |  |     |     |     |  |  |  |  |

Thrips Some species spread Tomato Spotted Wilt Virus. Scout for thrips and begin treatments when observed.

**Do not** produce vegetable transplants with bedding plants in the same greenhouse.

| Apply one of the following formulations: |   |                             |  |           |    |   |  |  |  |  |
|--|---|-----------------------------|--|-----------|----|---|--|--|--|--|
| Group                                    | Product Name<br>(*=Restricted Use)              | PHI<br>(d)                  | REI<br>(h)                                     | Bee<br>TR |    |   |  |  |  |  |
| 1A                                       | Lannate LV*                                     | 1.5 to 3.0 pt/A             | methomyl (check the label for PHI)             | 7/10      | 48 | Н |  |  |  |  |
| 3A <sup>1</sup>                          | Pyrethroid insecticides registe                 | red for use on Lettuce type | es: see table at the end of Insect Control.    |           |    |   |  |  |  |  |
| 4A <sup>2</sup>                          | Neonicotinoid insecticides reg                  | istered for use on Lettuce  | types: see table at the end of Insect Control. |           |    |   |  |  |  |  |
| 5  | Entrust SC (OMRI)                               | 6.0 to 10.0 fl oz/A         | spinosad                                       | 1         | 4  | M |  |  |  |  |
| 5  | Radiant SC 6.0 to 10.0 fl oz/A spinetoram 1 4 N |                             |  |           |    |   |  |  |  |  |

<sup>&</sup>lt;sup>1</sup>Resistance concerns with western flower thrips <sup>2</sup>Resistance concerns with tobacco thrips

Group 3A Pyrethroid Insecticides Registered for Use on Lettuce, Endive and Escarole
Apply one of the following formulations (check if the product label lists the insect you intend to spray; not all pyrethroids are labeled for all lettuce types: the label is the law):

| labeled for all lettuce types;           | labeled for all lettuce types; the label is the law): |   |     |            |     |  |  |  |  |  |
|--|---|---|-----|------------|-----|--|--|--|--|--|
| Product Name                             | Product Rate  | Active Ingredient(s)                                | PHI | REI        | Bee |  |  |  |  |  |
| (*=Restricted Use)                       |   |   | (d) | <b>(h)</b> | TR  |  |  |  |  |  |
| Baythroid XL*                            | 0.8 to 3.2 fl oz/A                                    | beta-cyfluthrin †                                   | 0   | 12         | Н   |  |  |  |  |  |
| Brigade 2EC*, others                     | 2.1 to 6.4 fl oz/A                                    | bifenthrin†   | 7   | 12         | Н   |  |  |  |  |  |
| Hero EW*                                 | 4.0 to 10.3 fl oz/A                                   | zeta-cypermethrin + bifenthrin† - head lettuce only | 7   | 12         | Н   |  |  |  |  |  |
| Mustang Maxx*                            | 2.24 to 4.0 fl oz/A                                   | zeta-cyhalothrin*†                                  | 1   | 12         | Н   |  |  |  |  |  |
| Permethrin 3.2EC*, others                | 2 to 8 fl oz/A  | permethrin†   | 1   | 12         | Н   |  |  |  |  |  |
| PyGanic Crop protection EC 5.0 II (OMRI) | 4.5 to 15.61 fl oz/A                                  | pyrethrins  | 0   | 12         | Н   |  |  |  |  |  |
| Tombstone*, others                       | 0.8 to 3.2 fl oz/A                                    | cyfluthrin†   | 0   | 12         | Н   |  |  |  |  |  |
| Warrior II*                              | 0.96 to 1.92 fl oz/A                                  | lambda-cyhalothrin†                                 | 1   | 24         | Н   |  |  |  |  |  |
| Combo products containing                | a pyrethroid  |   |     |            |     |  |  |  |  |  |
| Endigo ZC*                               | 4.0 to 4.5 fl oz/A                                    | lambda-cyhalothrin + thiamethoxam † (Group 4A)      | 7   | 24         | Н   |  |  |  |  |  |
| Leverage 360*                            | 3.0 fl oz/A   | beta-cyfluthrin + imidacloprid † (Group 4A)         | 7   | 12         | Н   |  |  |  |  |  |
| Voliam Flexi                             | 6.0 to 7.0 fl oz/A                                    | thiamethoxam + chlorantraniliprole (Group 28)       | 7   | 12         | Н   |  |  |  |  |  |

<sup>†=</sup>Not recommended for BAW or CEW

Group 4A Neonicotinoid Insecticides Registered for Use on Lettuce, Endive and Escarole

Apply one of the following formulations (check if the product label lists the insect you intend to spray; not all neonicotinoids are labeled for all lettuce types; the label is the law):

| Product Name       | Product Rate        | Active Ingredient(s)  | PHI | REI | Bee |
|--------------------|---------------------|-----------------------|-----|-----|-----|
| (*=Restricted Use) |                     |                       | (d) | (h) | TR  |
| Admire Pro         | 4.4 to 10.5 fl oz/A | imidacloprid - soil   | 21  | 12  | Н   |
| Admire Pro         | 1.3 fl oz/A         | imidacloprid - foliar | 7   | 12  | Н   |
| Assail 30SG        | 2.0 to 4.0 oz/A     | acetamiprid           | 7   | 12  | M   |
| Belay 2.13SC       | 9.0 to 12.0 fl oz/A | clothianidin - soil   | 21  | 12  | Н   |
| Belay 2.13SC       | 3.0 to 4.0 fl oz/A  | clothianidin - foliar | 7   | 12  | Н   |
| Actara 25WDG       | 1.5 to 3.0 oz/A     | thiamethoxam          | 7   | 12  | Н   |
| Platinum 75SG      | 1.66 to 3.67 oz/A   | thiamethoxam          | 30  | 12  | Н   |
| Scorpion 35SL      | 9.0 to 10.5 fl oz/A | dinotefuran - soil    | 21  | 12  | Н   |
| Scorpion 35SL      | 2.0 to 5.25 fl oz/A | dinotefuran - foliar  | 7   | 12  | Н   |

Group 4A Neonicotinoid Insecticides Registered for Use on Lettuce, Endive and Escarole - continued next page

Group 4A Neonicotinoid Insecticides Registered for Use on Lettuce, Endive and Escarole - continued

| Venom                                     | 5.0 to 7.5 oz/A    | dinotefuran - soil                           | 21 | 12 | Н |  |  |  |
|---|--------------------|--|----|----|---|--|--|--|
| Venom 1.0 to 3.0 oz/A                     |                    | dinotefuran – <b>foliar</b>                  | 7  | 12 | Н |  |  |  |
| Combo products containing a neonicotinoid |                    |  |    |    |   |  |  |  |
| Endigo ZC*                                | 4.0 to 4.5 fl oz/A | thiamethoxam + lambda-cyhalothrin (Group 3A) | 7  | 24 | Н |  |  |  |
| Leverage 360*                             | 3.0 fl oz/A        | imidacloprid + beta-cyfluthrin + (Group 3A)  | 7  | 12 | Н |  |  |  |

# **Disease Control**

# THE LABEL IS THE LAW-see the Pesticide Use Disclaimer on the first page of chapter F. Recommended Fungicides

**Seed Treatment** Dust seed with Thiram 480DP at the rate of 1 level tsp/lb of seed (3.0 oz/100 lb).

### Damping-off caused by *Phytophthora*, *Pythium*, and *Rhizoctonia*

An application of mefenoxam or metalaxyl at planting will also help suppress White Rust and Downy Mildew development early in the season. Uniform applied at transplanting or seeding will also help suppress early-season Rhizoctonia root rot and Downy Mildew.

| Code  | Product Name                             | Product Rate                      | Active Ingredient(s)        | PHI          | REI          | Bee |  |  |  |  |
|---|--|-----------------------------------|-----------------------------|--------------|--------------|-----|--|--|--|--|
|   | (*=Restricted Use)                       |                                   | Crop Restrictions           | ( <b>d</b> ) | ( <b>h</b> ) | TR  |  |  |  |  |
| Apply one of the following in a 7-inch band after seeding or transplanting: |  |                                   |                             |              |              |     |  |  |  |  |
| 4   | Ridomil Gold 4SL                         | 1.0 to 2.0 pt /A                  | mefenoxam                   | AP           | 12           | N   |  |  |  |  |
| 4   | Ultra Flourish 2E                        | 2.0 to 4.0 pt /A                  | mefenoxam                   | AP           | 48           | N   |  |  |  |  |
| 4   | MetaStar 2E AG                           | 4.0 to 8.0 pt/A                   | metalaxyl                   | AP           | 48           | N   |  |  |  |  |
| 49 + 4  | Orondis Gold 1.67SC                      | 13.9 to 27.8 fl oz/A <sup>1</sup> | oxathiapiprolin + mefenoxam | AP           | 48           |     |  |  |  |  |
| For Dan   | For Damping-off and Rhizoctonia control: |                                   |                             |              |              |     |  |  |  |  |
| 4 + 11  | Uniform 3.66SE                           | 0.34 fl oz/1000 row               | mefenoxam + azoxystrobin    | AP           | 0            | N   |  |  |  |  |

<sup>&</sup>lt;sup>1</sup>Can be used in transplant water, see label for instructions

### **Bacterial and Fungal Diseases**

# Bottom Rot caused by Rhizoctonia

For the spring and fall crops, all fields should receive one of the following fungicide applications one week after transplanting or thinning and at 10 and/or 20 days later if conditions warrant and/or cultivation has been done. Uniform (0.34 fl oz 3.66SE/1000 ft row) applied in-furrow at transplanting or seeding for root rot control will also help early-season suppression of Downy Mildew.

| Code | Product Name<br>(*=Restricted<br>Use) | Product Rate                   | Active Ingredient(s) Crop Restrictions                      | PHI<br>(d) | REI<br>(h) | Bee<br>TR |
|------|---------------------------------------|--------------------------------|---|------------|------------|-----------|
| 4+11 | Uniform 3.66SE                        | 0.34 fl oz /1000 ft row        | mefenoxam + azoxystrobin                                    | AP         | 0          | N         |
| 7    | Endura 70WG                           | 8.0 to 11.0 oz/A               | boscalid <sup>1</sup> - not labeled for endive and escarole | 14         | 12         |           |
| 11   | azoxystrobin 2.08F                    | 0.40 to 0.80 fl oz/1000 ft row | azoxystrobin  | 0          | 4          | N         |

<sup>&</sup>lt;sup>1</sup>Do not cultivate directly after applying iprodione or Endura (see labels for details).

# Corky Root (Rhizomonas suberifaciens)

Development of this bacterial disease is favored by continual cropping in the same field. Cultural practices that reduce soil compaction, such as the use of a rye cover crop and high beds, should be considered. Limit irrigation between transplanting or thinning. Warm soil temperatures and high soil N levels may exacerbate disease.

# Downy Mildew (Bremia lactucae)

Ridomil Gold 4SL, Ultra Flourish 2E, MetaStar 2E AG or Orondis Gold applied for damping-off control at seeding or transplanting will also help in the control of early-season Downy Mildew. Downy Mildew can cause problems during extended periods of cool, wet weather. Fungicide applications should begin and continue as conditions favor disease development.

| Code Product Name Product Rate (*=Restricted Use) |   | Product Rate        | Active Ingredient(s) Crop Restrictions | PHI<br>(d) | REI<br>(h) | Bee<br>TR |  |  |  |  |
|---|---|---------------------|--|------------|------------|-----------|--|--|--|--|
| Rotate on   | Rotate one of the following fungicides: |                     |  |            |            |           |  |  |  |  |
| 7 + 11  | Merivon 2.09SC                          | 8.0 to 11.0 fl oz/A | fluxapyroxad + pyraclostrobin          | 1          | 12         | N         |  |  |  |  |

#### F. Lettuce, Endive and Escarole

Downy Mildew - continued

| 11       | Reason 500SC  | 5.5 to 8.2 fl oz/A | fenamidone - not labeled for endive and escarole | 2 | 12 |   |  |  |  |  |
|----------|---|--------------------|--|---|----|---|--|--|--|--|
| 21       | Ranman 400SC  | 2.75 fl oz/A       | cyazofamid                                       | 0 | 12 | L |  |  |  |  |
| 28       | Previcur Flex 6F  | 2.0 pt/A           | propamocarb HCl                                  | 2 | 12 | N |  |  |  |  |
| 43       | Presidio 4SC  | 3.0 to 4.0 fl oz/A | fluopicolide                                     | 2 | 12 | L |  |  |  |  |
| With one | With one of the following fungicides every 7 d as long as weather conditions favor disease development. |                    |  |   |    |   |  |  |  |  |
| 40       | Revus 2.08F   | 8.0 fl oz/A        | mandipropamid - not labeled for escarole         | 1 | 4  |   |  |  |  |  |
| 40       | Forum 4.17SC  | 6.0 fl oz/A        | dimethomorph - not labeled for escarole          | 0 | 12 | N |  |  |  |  |
| 40 + 45  | Zampro 525SC  | 14.0 fl oz/A       | dimethomorph + ametoctradin                      | 0 | 12 |   |  |  |  |  |
| 49 + 40  | Orondis Ultra 2.33SC  | 5.5 to 8.0 fl oz/A | oxathiapiprolin + mandipropamid                  | 1 | 4  |   |  |  |  |  |

### Gray Mold (Botrytis cinera)

Gray old is most troublesome in transplant greenhouses where air movement is poor and relative humidity high. Avoid overcrowding plants and water early in the day to help reduce leaf wetness overnight. Vent structure as much as possible to reduce relative humidity. See Table E-11 for options for *Botrytis* control in the greenhouse. In the field, rotate between the following fungicides every 7 d as long as conditions are favorable for disease development.

| Code   | Product Name       | Product Rate      | Active Ingredient(s)                           | PHI | REI | Bee |
|--------|--------------------|-------------------|--|-----|-----|-----|
|        | (*=Restricted Use) |                   | Crop Restrictions                              | (d) | (h) | TR  |
| 7      | Endura 70W         | 8.0 to 11.0 oz/A  | boscalid - not labeled for endive and escarole | 14  | 12  |     |
| 7 + 11 | Merivon 2.09SC     | 8.0 to 11 fl oz/A | fluxapyroxad + pyraclostrobin                  | 1   | 12  | N   |
| 12     | Cannonball 50WP    | 7.0 oz/A          | fludioxonil                                    | 0   | 12  | L   |

# Leaf Spots caused by Septoria, Anthracnose, and Cercospora spp.

In fields with a history of leaf spot diseases, and when conditions are favorable for disease development, rotate among the following fungicides every 7 d as long as weather conditions favor disease development.

| Code   | Product Name       | Product Rate         | Active Ingredient(s)          | PHI | REI          | Bee |
|--------|--------------------|----------------------|-------------------------------|-----|--------------|-----|
|        | (*=Restricted Use) |                      | Crop Restrictions             | (d) | ( <b>h</b> ) | TR  |
| 3      | Rhyme 2.08SC       | 5.0 to 7.0 fl oz/A   | flutriafol                    | 7   | 12           |     |
| 7      | Fontelis 1.67SC    | 14.0 to 24.0 fl oz/A | penthiopyrad                  | 3   | 12           | L   |
| 7 + 11 | Merivon 2.09SC     | 4.0 to 11.0 fl oz/A  | fluxapyroxad + pyraclostrobin | 1   | 12           | N   |
| 11     | azoxystrobin 2.08F | 6.0 to 15.5 fl oz/A  | azoxystrobin                  | 0   | 4            | N   |

### **Lettuce Drop** (*Sclerotinia*)

The pathogen has a wide host range including allium, brassica, and solanaceous crops. Proper and adequate crop rotations are necessary since the pathogen can survive in soils for many years.

|        | Apply one of the following as a directed spray at transplanting and/or thinning.<br>See labels for restrictions. Rotate between the following fungicides if more than one application is needed. |                     |  |         |            |           |  |  |  |  |
|--------|--|---------------------|--|---------|------------|-----------|--|--|--|--|
| Code   | Product Name<br>(*=Restricted Use)   | Product Rate        | Active Ingredient(s) Crop Restrictions         | PHI (d) | REI<br>(h) | Bee<br>TR |  |  |  |  |
| 2      | iprodione 4F1  | 1.5 to 2.0 pt/A     | iprodione                                      | 14      | 12         | N         |  |  |  |  |
| 7      | Endura 70W   | 8.0 to 11.0 oz/A    | boscalid - not labeled for endive and escarole | 14      | 12         |           |  |  |  |  |
| 7 + 11 | Merivon 2.09SC   | 4.0 to 11.0 fl oz/A | fluxapyroxad + pyraclostrobin                  | 1       | 12         | N         |  |  |  |  |
| 7 + 12 | Miravis Prime  | 13.4 fl oz/A        | pydiflumetofen + fludioxonil                   | 0       | 12         |           |  |  |  |  |
| 12     | Cannonball 50WP  | 7.0 oz/A            | fludioxonil                                    | 0       | 12         | L         |  |  |  |  |
| P05    | Regalia (OMRI)   | 0.5 to 4.0 qt/A     | Extract of Reynoutria sachalinensis            | 0       | 4          |           |  |  |  |  |

Other pre-plant option: Apply Contans 5.3WG at 2.0 to 4.0 lb/A approximately 3-4 months prior to the anticipated onset of disease to allow the active agent to reduce inoculum levels of sclerotia in the soil. Following application, incorporate to a depth of 1-2 inches but do not plow before seeding or transplanting lettuce to avoid untreated sclerotia in lower soil layers from infesting the upper soil layer.

### **Viruses**

**Big-Vein**: Big Vein is favored by cool temperatures (<60°F, 16°C) and high soil moisture conditions. Produce the crop on raised beds and avoid planting in fields with low-lying areas. Soil fumigation is helpful (see section E 1.5. Soil Fumigation). **Lettuce Mosaic Virus**: Use virus-free or Mosaic Tested lettuce seed. **Tomato Spotted Wilt Virus** (**TSWV**): TSWV is spread from flowering ornamental plants (flowers) to lettuce by thrips. Do not grow any ornamental bedding plants in the same greenhouse as lettuce transplants. Scout and monitor for greenhouse thrips regularly and begin an insecticide control program once observed. **Turnip Mosaic Virus**: Troublesome in late summer and early fall plantings. Control weed hosts around irrigation risers and in border areas. **Yellows**: Control leafhopper vectors with insecticides - see Insect Control section above.

<sup>&</sup>lt;sup>1</sup>Do not cultivate directly after application (see labels for details).

# **Muskmelons and Mixed Melons**

# **Recommended Varieties**

| Type      | Flesh Color | Variety <sup>1,2</sup> | Days <sup>3</sup> | Rind Description                    | lb <sup>4</sup> | PM <sup>5</sup> | FW <sup>6</sup> |
|-----------|-------------|------------------------|-------------------|-------------------------------------|-----------------|-----------------|-----------------|
| Muskmelon | Orange      | Accolade               | 74                | Oval, medium netting, light sutures | 5               | 1,2             | 0,1,2           |
|           |             | Aphrodite              | 80                | Light netting, light sutures        | 7               | 1               | 0,1,2           |
|           |             | Astound                | 75                | Oval, fine netting, light sutures   | 5               | 1,2             | 0,1,2           |
|           |             | Athena                 | 79                | Oval, medium netting, light sutures | 6               | 1,2             | 0,1,2           |
|           |             | Atlantis               | 74                | Oval, medium netting, light sutures | 7               | 1,2             | 0,1,2           |
|           |             | Avatar                 | 72                | Oval, medium netting                | 8               | 1,2             | 0,1,2           |
|           |             | Goddess                | 68                | Oval, medium netting, light sutures | 5               | 1,2             | 0,1,2           |
|           |             | Halona                 | 73                | Round, netted, heavy sutures        | 4               | 1,2             | 0,1,2           |
|           |             | Minerva                | 78                | Oval, coarse netting, light sutures | 8               | 1,2             | 0,1,2           |
|           |             | Orange Sherbet         | 80                | Oval, medium netted, heavy sutures  | 7               | 1               | 0,1,2           |
|           |             | Rockstar               | 73                | Oval, medium netting, light sutures | 6               | 1,2             | 0,1,2           |
|           |             | Sarah's Choice         | 76                | Round, netted, no sutures           | 3               | 1,2             | 0,1,2           |
|           |             | Sugar Cube             | 80                | Mini, round, netted, no sutures     | 2               | 1,2             | 0,1,2           |
|           |             | Sugar Rush             | 75                | Oval, netted                        | 4               | 1,2             | 0,1,2           |
|           |             | Tirreno                | 83                | Oval, medium netting, green sutures | 3               | 1,2             | 0,1,2           |
| Canary    | White       | Camino Europa          | 84                | Oval, yellow, wrinkled, no net      | 5               | 1,2             | 0,1,2           |
|           |             | Camposol               | 80                | Oval, yellow, wrinkled, no net      | 6               | 1,2             |                 |
|           |             | Halo                   | 75                | Oval, yellow, no net                | 5               | 1               | 0,1             |
|           |             | Natal                  | 85                | Oval, yellow, wrinkled, no net      | 5               | 1,2             | 0, 1,2          |
| Galia     | Green       | Arava                  | 77                | Slight oval, fine net, no sutures   | 3               | 1,2             |                 |
|           |             | Courier                | 85                | Slight oval, fine net, no sutures   | 5               | 1,2             | 0,1,2           |
|           |             | Diplomat               | 75                | Slight oval, fine net, no sutures   | 5               | 1,2             |                 |
|           |             | Visa                   | 75                | Slight oval, fine net, no sutures   | 4               | 1,2             |                 |
| Honeydew  | Light green | Dewlightful            | 90                | Round, white, smooth                | 7               | 1,2             |                 |
|           |             | Earli-Dew              | 80                | Round, white, smooth                | 3               |                 | 2               |
|           |             | New Moon               | 85                | Round, white, smooth                | 5               | 1               | 0,2             |
|           |             | Summer Dew             | 88                | Round, white, smooth                | 5               | 1,2             | 0,2             |
|           | White       | Snow Leopard           | 71                | Slight oval, white/green, smooth    | 2               |                 | 1               |
| Christmas | Light green | Lambkin                | 70                | Oval, smooth, green/yellow rind     | 3               |                 |                 |

<sup>&</sup>lt;sup>1</sup>Listed alphabetically within type. <sup>2</sup>All varieties are hybrids.

**Melon Descriptions** 

|            | •   |
|------------|---|
| Ananas     | Middle Eastern Melons. Oval shaped with medium-fine netting over pale green to orange rind. Very sweet, aromatic white      |
|            | flesh or orange-pink flesh. Average weight 3-4 pounds.  |
| Canary     | Bright yellow rinds and an oblong shape. Inside, the pale, cream-colored flesh is juicy, and the flavor is very mild.       |
| Casaba     | Oval shape with a pointy end, wrinkled yellow skin, weighing 4-7 pounds. The pale, almost white flesh is extremely sweet.   |
| Charentais | French melons identifiable by their smooth, gray, or gray-blue rinds with sutures and orange flesh and are small in size.   |
| Christmas  | Football shape and weighing upwards of 5 to 8 pounds. They have green mottled rinds and pale orange to light green flesh    |
|            | depending upon the variety. Sweet flesh.  |
| Crenshaw   | Casaba cross with a slightly more oblong shape, weighing at least 5 pounds. The slightly wrinkled green rind ripens to      |
|            | yellow. Inside, the flesh is pale peachy orange. It has a strong, spicy aroma.  |
| Crosses    | There are a number of crosses, e.g., muskmelon x Galia and Charentais x Muskmelon that produce excellent melons.            |
| Galia      | Israeli melons that have netted rinds similar to cantaloupes but paler in color. The sweet pale green to almost white flesh |
|            | has the consistency of a honeydew with what has been described as a spicy-sweet or banana-like aroma. When ripe, they       |
|            | slip from the vine.   |
| Honeydew   | Smooth, white to greenish-white rinds (some may be yellow) and sweet flesh that may be green, white, or orange. Its         |
|            | texture is similar to a cantaloupe, but the flavor more subtle and sweet.   |
| Muskmelon  | The familiar American cantaloupes with orange flesh and netted skin. This includes deep sutured round to oval "Superstar"   |
|            | types, Eastern "Athena" types that are oval with slight sutures, and Western shipping types without sutures.                |
|            |   |

Melon Descriptions - continued next page

<sup>&</sup>lt;sup>3</sup>Relative days to harvest.

<sup>&</sup>lt;sup>4</sup>lb=average harvest weight (pounds per melon).

<sup>&</sup>lt;sup>5</sup>PM=Powdery Mildew; resistance to PM races as reported from source seed companies. <sup>6</sup>FW=Fusarium Wilt; resistance to FW races as reported from source seed companies.

#### F. Muskmelons and Mixed Melons

Melon Descriptions - continued

| Oriental | Small (weighing a little more than 1 pound), elongated yellow melons with white sutures, and sweet, pale peach to white   |
|----------|---|
|          | flesh. Because the seeds are so small and the rind is so thin, the entire melon can be eaten.   |
| Other    | Specialty melons that do not fit into the other categories are also available including those categorized as "Gourmet".   |
| Persian  | Bigger than cantaloupes, have a dark green rind with light brown netting. As it ripens, the rind turns to light green. Bright pink-orange flesh has a delicate flavor. Unlike most melons in the Reticulatus group, Persian melons do not slip from the vine when mature. |
| Tuscan   | A category of muskmelon that is oblong with deep green sutures and netted straw-colored skin.   |

### **Recommended Nutrients Based on Soil Tests**

In addition to using the table below, check the suggestions on rate, timing, and placement of nutrients in your soil test report and chapter B Soil and Nutrient Management. Your state's soil test report recommendations and/or your farm's nutrient management plan supersede recommendations found below.

|                       |          | Soi                                  | l Phospl | norus Le | evel    | So                      | il Potass | ium Le | vel     |                                   |
|-----------------------|----------|--------------------------------------|----------|----------|---------|-------------------------|-----------|--------|---------|-----------------------------------|
|                       |          | Low                                  | Med      | High     | Very    | Low                     | Med       | High   | Very    |                                   |
|                       |          |                                      |          | (Opt)    | High    |                         |           | (Opt)  | High    |                                   |
|                       | N (lb/A) | P <sub>2</sub> O <sub>5</sub> (lb/A) |          |          |         | K <sub>2</sub> O (lb/A) |           |        |         | Nutrient Timing and Method        |
|                       | 75-150   | 150                                  | 100      | 50       | $0^{3}$ | 200                     | 150       | 100    | $0^{3}$ | Total nutrient recommended        |
| Musk-                 |          |                                      |          |          |         |                         |           |        |         |                                   |
| melons <sup>1,2</sup> | 25-50    | 150                                  | 100      | 50       | $0^{3}$ | 200                     | 150       | 100    | $0^{3}$ | Broadcast and disk-in             |
|                       |          |                                      |          |          |         |                         |           |        |         | or follow fertigation schedule    |
|                       | 25-50    | 0                                    | 0        | 0        | 0       | 0                       | 0         | 0      | 0       | Sidedress when vines begin to run |
|                       |          |                                      |          |          |         |                         |           |        |         | or follow fertigation schedule    |
|                       | 25-50    | 0                                    | 0        | 0        | 0       | 0                       | 0         | 0      | 0       | Sidedress prior to first harvest  |
|                       |          |                                      |          |          |         |                         |           |        |         | or follow fertigation schedule    |

For plasticulture, fertilization rates are based on a standard row spacing of 6 ft. <sup>1</sup>Apply 1-2 lb/A of boron (B) with broadcast fertilizer; see also Table B-7. in chapter B Soil and Nutrient Management. <sup>2</sup>Apply 25-30 lb/A of sulfur (S) for most soils. <sup>3</sup>In VA, crop replacement values of 25 lb/A of P<sub>2</sub>O<sub>5</sub> and 50 lb/A of K<sub>2</sub>O are recommended on soils testing Very High.

# **Fertigation Schedule Examples**

This table provides examples of fertigation schedules based on two common scenarios – sandy coastal plain soils and heavier upland soils. Modify according to specific soil tests and base fertility.

| Fertigation recommendation  | Fertigation recommendations for 100 lb N and 100 lb K <sub>2</sub> O <sup>1,2</sup> |        |          |         |          |                  |                  |                  |  |  |  |
|---|---|--------|----------|---------|----------|------------------|------------------|------------------|--|--|--|
| For soils with organic matter content less than 2% or coarse texture and low to medium or deficient K |   |        |          |         |          |                  |                  |                  |  |  |  |
|   |   |        | Nitrogen |         |          | Potash           | h                |                  |  |  |  |
| Pre-plant (lb/A) <sup>3</sup>   |   | 50 100 |          |         |          |                  |                  |                  |  |  |  |
|   |   |        | N        | N       | N        | K <sub>2</sub> O | K <sub>2</sub> O | K <sub>2</sub> O |  |  |  |
| Stage and Description   | Weeks   | Days   | lb/day   | lb/week | lb/stage | lb/day           | lb/week          | lb/stage         |  |  |  |
| 1 Early vegetative  | 1-4   | 1-28   | 0.9      | 6.3     | 25.2     | 0.9              | 6.3              | 25.2             |  |  |  |
| 2 Late vegetative   | 5-7   | 29-49  | 1.3      | 9.1     | 27.3     | 1.3              | 9.1              | 27.3             |  |  |  |
| 3 Flowering and fruiting  | 8-11  | 50-77  | 1.5      | 10.5    | 42       | 1.5              | 10.5             | 42               |  |  |  |
| 4 Harvest <sup>4</sup>  | 12-13   | 78-91  | 0.7      | 4.9     | 9.8      | 0.7              | 4.9              | 9.8              |  |  |  |
|   |   |        |          |         |          |                  |                  |                  |  |  |  |

Fertigation recommendations for 60 lb N and 60 lb  $K_20^{1,2}$ 

For soils with organic matter content greater than 2% or fine texture and high or optimum K

| _                             |       |       | Nitrogen |         |          | Potash           |                  |                  |  |
|-------------------------------|-------|-------|----------|---------|----------|------------------|------------------|------------------|--|
| Pre-plant (lb/A) <sup>3</sup> | 40    |       |          | 40      | 40       |                  |                  |                  |  |
|                               |       |       | N        | N       | N        | K <sub>2</sub> O | K <sub>2</sub> O | K <sub>2</sub> O |  |
| Stage and Description         | Weeks | Days  | lb/day   | lb/week | lb/stage | lb/day           | lb/week          | lb/stage         |  |
| 1 Early vegetative            | 1-4   | 1-28  | 0.5      | 3.5     | 14       | 0.5              | 3.5              | 14               |  |
| 2 Late vegetative             | 5-7   | 29-49 | 0.8      | 5.6     | 16.8     | 0.8              | 5.6              | 16.8             |  |
| 3 Flowering and fruiting      | 8-11  | 50-77 | 0.9      | 6.3     | 25.2     | 0.9              | 6.3              | 25.2             |  |
| 4 Harvest <sup>4</sup>        | 12-13 | 78-91 | 0.4      | 2.8     | 5.6      | 0.4              | 2.8              | 5.6              |  |

<sup>1</sup>Rates are based on 7,260 linear bed ft/A (6-ft bed spacing). If beds are closer or wider, fertilizer rates should be adjusted proportionally. Drive rows should not be used in acreage calculations (see section C 3. Fertigation). <sup>2</sup>Base overall application rate on soil test recommendations. <sup>3</sup>Applied under plastic mulch to effective bed area using modified broadcast method. <sup>4</sup>For extended harvest after 10 weeks continue fertigation at this rate.

# **Plant Tissue Testing**

Plant tissue testing can be a valuable tool to assess crop nutrient status during the growing season to aid with inseason fertility programs or to evaluate potential deficiencies or toxicities. Critical muskmelon tissue test values for

most recently matured leaves prior to fruit set: N 4-5 %, P 0.4-0.7 %, K 5.0-7.0 %, Ca 3-5%, Mg 0.35-0.45% and S 0.2%. For additional nutrients and other growth stages consult with a tissue testing laboratory or this web link at the University of Florida: https://edis.ifas.ufl.edu/publication/ep081.

### **Seed Treatment**

Seed should be treated; check with your seed company and see Disease Control below.

# **Plant Production, Planting and Spacing**

Transplants for early plantings should be grown in pots or cells with at least 2 x 2 inches per plant (50 cell trays). Later plantings can be grown in 72 cell trays. Small cells will restrict root growth and provide less protection to the newly set transplant in colder soils. One ounce of muskmelon seed contains 950-1,250 seeds. Grow at 70-75°F.

Transplant container-grown plants through plastic mulch when soil temperature has reached 60°F (16°C). Temperatures below 50°F (10°C) can stunt plant growth. Direct seeding in plastic mulch or bare ground is also successful. First planting dates vary from May 1 in southern regions to June 5 in northern areas and successive plantings can be made to harvest through early September. Early plantings should be protected from winds with row covers, or rye windbreaks. The recommended spacing for melons is 5-6 ft between rows and 2-3 ft between plants in the row for transplants (space mini melons closer than large melons). Direct seedings should be overseeded and thinned to a similar population.

### **Drip/Trickle Fertilization**

Before mulching, adjust soil pH to around 6.5, apply enough farm-grade fertilizer to supply 25-50% of N and  $K_2O$  requirements and thoroughly incorporate into the soil. At least 50% of N should be in the nitrate (NO<sub>3</sub>) form. Apply all  $P_2O_5$  pre-plant and incorporate into the soil. Apply the balance of N and  $K_2O$  through the drip irrigation system throughout the season. The first fertigation application should be within a week after field transplanting or direct seeding.

# **Manganese Toxicity**

This disorder occurs in acid soils (pH < 5.8). Maintain soil pH at 6.5 to avoid toxicity.

### Mulching

Plastic mulch laid on moist soil before field plantings conserves moisture, increases soil temperature, and increases early and total yields. Various widths of plastic mulch are available; choose a width that works with your production system and available equipment. Fumigation aids in the control of weeds and soil-borne diseases. Several fumigants can be used on muskmelon depending on what the predominant pests are. Plastic and fumigant should be applied to well-prepared soil 30 days before field planting. Fumigation alone may not provide satisfactory weed control under plastic.

### **Pollination** (see also section A 12. Pollination).

Honey bees, squash bees, bumble bees and other wild bees are important for pollination and fruit set. Populations of pollinating insects may be adversely affected by insecticides applied to flowers or weeds in bloom. Apply insecticides only in the evening hours or wait until bloom is completed before application. See insecticide tables for relative toxicity of various pesticides for bees and follow all label application restrictions for pollinator protection.

### **Harvest and Post-Harvest Considerations**

Muskmelons should be harvested no sooner than at half-slip and preferably at full-slip for optimum fruit quality. Canary melons and Galia melons also slip, but Honeydews and some specialty melons do not. Pick honeydew melons when the stem end becomes slightly springy, and the skin takes on a creamy yellow appearance. Harvest daily in hot weather. Cooling to remove field heat is desired. Precooling can be done with cold water, cold air, or ice. Hydrocooling is the most efficient method, but room cooling and forced air cooling are also suitable for melons. After precooling, muskmelons should be stored at 36-41°F (2-5°C) and 95% relative humidity. A full-slip melon can be kept about 15 days at this temperature. Honeydews and other non-slip melons should not be stored below 40°F (4°C), as chilling injury will result. They will retain adequate quality for 2-3 weeks at 45-50°F (7-10°C).

# **Weed Control**

# THE LABEL IS THE LAW-see the Pesticide Use Disclaimer on the first page of chapter F. Recommended Herbicides

- **1.** Identify the weeds in each field and select recommended herbicides. More information is available in the "Herbicide Effectiveness on Common Weeds in Vegetables" (Table E-3) in chapter E Pest Management.
- 2. Minimize herbicide resistance development. Identify the herbicide mode of action group number and follow recommended good management practices; bolded group numbers in tables below are herbicides at higher risk for selecting resistant weed populations. Include non-chemical weed control whenever possible.

| Labeled Applica    | Labeled Application Sites for Muskmelons |                          |                |                 |                |                  |                       |      |                  |  |  |
|--------------------|--|--------------------------|----------------|-----------------|----------------|------------------|-----------------------|------|------------------|--|--|
| Herbicide          | HRAC                                     | Plastic mulch production |                |                 |                |                  | Bareground production |      |                  |  |  |
| (*=Restricted Use) | group<br>number                          | Soil-Applied             |                | Postemergence   |                |                  |                       |      |                  |  |  |
|                    |  | Under<br>Plastic         | Row<br>Middles | Over<br>Plastic | Row<br>Middles | Post-<br>Harvest | Soil-<br>applied      | POST | Post-<br>harvest |  |  |
| Sandea             | 2  | YES                      | YES            | YES             | YES            |                  | YES                   | YES  |                  |  |  |
| Curbit             | 3  |                          | YES            |                 |                |                  | YES                   |      |                  |  |  |
| Prowl H2O          | 3  |                          | YES            |                 |                |                  |                       |      |                  |  |  |
| Treflan            | 3  |                          | YES            |                 |                |                  |                       |      |                  |  |  |
| Prefar             | 8  | YES                      | YES            |                 |                |                  | YES                   |      |                  |  |  |
| Command            | 13                                       |                          | YES            |                 |                |                  | YES                   |      |                  |  |  |
| Strategy           | 3 + 13                                   |                          | YES            |                 |                |                  | YES                   |      |                  |  |  |
| Poast              | 1  |                          |                | YES             |                |                  |                       | YES  |                  |  |  |
| Select             | 1  |                          |                | YES             |                |                  |                       | YES  |                  |  |  |
| SelectMax          | 1  |                          |                | YES             |                |                  |                       | YES  |                  |  |  |
| Gramoxone*1        | 22                                       |                          |                |                 | YES            | YES              |                       |      | YES              |  |  |

<sup>&</sup>lt;sup>1</sup> Special Local Needs Label 24(c), be sure it is registered for the specific state and for the intended use.

| 1. Soil-A | Applied                            |               |                   |                        |            |            |
|-----------|------------------------------------|---------------|-------------------|------------------------|------------|------------|
| Group     | Product Name<br>(*=Restricted Use) | Product Rate  | Active Ingredient | Active Ingredient Rate | PHI<br>(d) | REI<br>(h) |
| 2         | Sandea 75DF                        | 0.5 to 1 oz/A | halosulfuron      | 0.023 to 0.047 lb/A    | 57         | 12         |

- -Labeled for use on cantaloupes, honeydew melons, and Crenshaw melons.
- **-Plasticulture**: can be applied in a band under the plastic, immediately before laying the mulch; delay seeding or transplanting for 7 days after application. Row middles: apply before or after weed emergence; apply as a shielded application to avoid contact with the crop. If weeds have emerged, use a non-ionic surfactant at 0.25% v/v or include a non-selective herbicide.
- -Bareground: apply broadcast after seeding but before crop emergence or no sooner than 7 days before transplanting.
- -Suppresses or controls yellow nutsedge and certain broadleaf weeds. -Sandea provides both residual and postemergence control of susceptible weed species. Effective postemergence control requires an adjuvant. Sandea is an ALS inhibiting herbicide and resistant weed populations are common in the region. -Do not use Group 2 herbicides repeatedly in the same field. -Do not apply Sandea to crops treated with a soil applied organophosphate insecticide, or use a foliar applied organophosphate insecticide within 21 days before or 7 days after a Sandea application. -Maximum number of applications per year is 2 and do not exceed 2 oz/A during the crop season.

3 Curbit 3EC 1 to 3 pt/A **ethalfluralin** 0.38 to 1.13 lb/A -- 24

- -Plasticulture: row middles only: apply as a banded spray after crop emergence or after transplanting. Do not soil incorporate.
- -Bareground: apply broadcast after direct-seeding but prior to crop emergence; do not use on transplanted melons.
- -Controls annual grasses and certain annual broadleaf weeds, including carpetweed and pigweed sp. Use lower rate for coarse-textured soils or soils with low organic matter. Where overhead irrigation is available, activate Curbit with 0.5 inch of irrigation within 2 days after application; if no irrigation or rainfall occurs within 5 days of application, activity of Curbit can be reduced.
- -Available as a pre-mix herbicide Strategy. Strategy at 3 pt/A= Curbit at 26 fl oz (0.6 lb ai) and Command at 8 fl oz (0.188 lb ai) -Maximum applications per season: not specified

3 Prowl H2O 3.8CS 2.1 pt/A **pendimethalin** 1 lb/A 35 24

- -Plasticulture: row middles only: apply as a banded spray before seeded crop has emerged or before transplanting.
- **-Bareground**: apply with shielded sprayer band between rows, leaving 6 inches of untreated area on both sides of the seeded or transplanted row. Apply before seeded crop emerges or before transplanting.
- -Where overhead irrigation is available, activate Prowl H2O with 0.5 inch of rainfall or sprinkler irrigation within 48 h of application; if no irrigation or rainfall occurs within 5 days of application, activity of Prowl H2O can be reduced
- -A second application at the same rate may be applied to row middles as a banded spray postemergence a minimum of 21 days after the first application, but before the vines begin to run. **Do not** apply over the top of the crop, or severe injury may occur.

-Maximum number of Prowl H2O applications per season is 2 and do not exceed 4.2 pt/A during the crop season.

<sup>1.</sup> Soil-Applied - continued next page

1. Soil-Applied - continued

| 3           | Treflan 4EC  | 1 to 2 pt/A                   | trifluralin                    | 0.5 to 1 lb/A                                  | 30        | 12     |  |  |  |  |  |
|-------------|--|-------------------------------|--------------------------------|--|-----------|--------|--|--|--|--|--|
| -Plasticult | -Plasticulture: row middles only: apply as a directed spray after emergence when plants have reached the 3 to 4 true leaf stage of         |                               |                                |  |           |        |  |  |  |  |  |
| growth. N   | growth. Not labeled for bareground production. Primarily controls annual grasses with a few broadleaf weeds. <b>-Do not</b> use (or reduce |                               |                                |  |           |        |  |  |  |  |  |
| the rate) v | the rate) when cold, wet soil conditions are expected, or crop injury may resultMaximum applications per season: not specified.            |                               |                                |  |           |        |  |  |  |  |  |
| 3 + 13      | Strategy 2.1SC   | 1.5 to 6 pt/A                 | ethalfluralin <i>plus</i>      | 0.39 to 1.58 lb/A                              | 45        | 24     |  |  |  |  |  |
|             |  |                               | clomazone                      |  |           |        |  |  |  |  |  |
|             |  | on. Bareground: apply broad   |                                |  |           |        |  |  |  |  |  |
| -Strategy i | s a prepackage mixture of C  | Curbit 3EC and Command 3N     | MEClomazone spray or va        | apor drift may injure suscept                  | tible cro | ps and |  |  |  |  |  |
| other veg   | etation, refer to Command 3  | ME for commentsDo not         | t apply prior to planting crop | <ul> <li>Do not soil incorporate. R</li> </ul> | efer to   |        |  |  |  |  |  |
| individua   | l products for comments 1  | Maximum applications per se   | eason: not specified.          |  |           |        |  |  |  |  |  |
| 8           | Prefar 4E  | 5 to 6 qt/A                   | bensulide                      | 5 to 6 lb/A                                    |           | 12     |  |  |  |  |  |
| -Plasticult | ture under plastic: apply in a   | a band under the plastic, imn | nediately before laying the r  | nulch. Allow 7 day before i                    | naking    |        |  |  |  |  |  |
| transplant  | t holes to allow condensation  | n to incorporate the herbicid | e. Plasticulture: row middle   | s application is labeled.                      |           |        |  |  |  |  |  |
|             | <pre>ind: apply preemergence or</pre>  |                               |                                |  |           |        |  |  |  |  |  |
|             |  | followed by irrigation within |                                |  |           | deep). |  |  |  |  |  |
| Pre-plant   | incorporated applications sl   | nould be incorporated 1 to 2  | inches deep (deeper than 2 i   | nches will result in reduced                   | weed      |        |  |  |  |  |  |
| control).   | control)Prefar provides control/suppression of some annual grass weeds and some broadleaves including pigweeds, purslane, and              |                               |                                |  |           |        |  |  |  |  |  |
| lambsqua    | lambsquarters. <b>-Do not</b> apply more than 6 lb ai/A per season.  |                               |                                |  |           |        |  |  |  |  |  |
| 13          | Command 3ME  | 0.4 to 0.67 pt/A              | clomazone                      | 0.15 to 0.25 lb/A                              |           | 12     |  |  |  |  |  |
| Dlagtionle  | turno, morri middles emplicatio  |                               |                                | :  |           | ,      |  |  |  |  |  |

- -Plasticulture: row middles application only. -Bareground: apply broadcast just before planting or after planting but before crop emergence. Use the lower rate when used on coarse-textured soils low in organic matter, when weed pressure is light, or to minimize herbicide carryover that could affect subsequent crops. -Controls annual grasses and many broadleaf weeds including common lambsquarters, velvetleaf, spurred anoda, and jimsonweed. Carpetweed, morningglory sp., pigweed sp., and yellow nutsedge will not be controlled. Higher rates will improve control (or expand number of species controlled) such as common cocklebur, common ragweed, or jimsonweed (refer to label for specific weeds and rates).
- **-WARNINGS**: Command spray *or* vapor drift may injure sensitive crops and other vegetation up to several hundred yards from the point of application. **Do not** apply adjacent to sensitive crops (see label) or vegetation, or under unfavorable wind or weather conditions. Command may limit subsequent cropping options, see the label. -Available as a pre-mix herbicide Strategy: Strategy at 3 pt/A= Command at 8 fl oz (0.188 lb ai) and Curbit at 26 fl oz (0.6 lb ai). -Maximum number of Command applications per year: 1.

| 2. Poste | 2. Postemergence                   |                                   |                   |                        |            |            |  |  |  |  |  |
|----------|------------------------------------|-----------------------------------|-------------------|------------------------|------------|------------|--|--|--|--|--|
| Group    | Product Name<br>(*=Restricted Use) | Product Rate                      | Active Ingredient | Active Ingredient Rate | PHI<br>(d) | REI<br>(h) |  |  |  |  |  |
| 1        | Select 2EC<br>Select Max 0.97EC    | 6 to 8 fl oz/A<br>9 to 16 fl oz/A | clethodim         | 0.07 to 0.125 lb/A     | 14         | 24         |  |  |  |  |  |
|          | Poast 1.5EC                        | 1 to 1.5 pt/A                     | sethoxydim        | 0.19 to 0.28 lb/A      | 3          | 12         |  |  |  |  |  |

- -Select 2EC: use crop oil concentrate (COC) at 1% v/v (1 gal/100 gal of spray solution). Select Max: use nonionic surfactant (NIS) at 0.25% v/v (1 qt/100 gal of spray solution). Poast: use COC at 1.0% v/v.
- -The use of COC may increase the risk of crop injury when hot or humid conditions prevail. To reduce the risk of crop injury, omit additives or switch to NIS when grasses are small and soil moisture is adequate.
- -Use lower labeled rates for annual grass control and higher labeled rates for perennial grass control. -Yellow nutsedge, wild onion, wild garlic, and broadleaf weeds will not be controlled. -Controls many annual and certain perennial grasses, including annual bluegrass, but Poast is preferred for goosegrass control. For best results, treat annual grasses when they are actively growing and before tillers are present. Control may be reduced if grasses are large or under hot or dry weather conditions. -Repeated applications may be necessary to control certain perennial grasses. If repeat applications are necessary, allow 14 days between applications.
- -Rainfastness is 1 h. -**Do not** tank mix with or apply within 2 to 3 days of any other pesticide, unless labeled, as this may increase the risk of crop injury or reduce the control of grasses. **Do not** apply more than 8 fl oz of Select 2EC in a single application and **do not** exceed 32 fl oz/A for the season; d**o not** apply more than 16 fl oz of Select Max in a single application and **do not** exceed 64 fl oz/A for the season. -**Do not** apply more than 1.5 pt/A Poast in a single application and **do not** exceed 3 pt/A for the season.

2 Sandea 75DF 0.5 to 1 oz/A **halosulfuron** 0.023 to 0.047 lb/A 57 12

- -Labeled for use on cantaloupes, honeydew melons, and Crenshaw melons.
- -Plasticulture: broadcast (over the top) or directed to row middles; broadcast for bareground.
- **-Bareground:** apply Sandea after the crop has at least 3 to 5 true leaves but before first female flowers appear and no sooner than 14 days after transplanting. If weeds have emerged, use a non-ionic surfactant at 0.25% v/v (1 qt/100 gal).
- -Suppresses or controls yellow nutsedge and certain broadleaf; control of weeds taller than 3 inches may not be adequate. Sandea will not control common lambsquarters or eastern black nightshade if applied postemergence; for row middle application, tank mix with a non-selective herbicide to increase spectrum of control. -Sandea provides both residual and postemergence control of susceptible weed species. Sandea is an ALS inhibiting herbicide and resistant weed populations are common in the region.
- **-Do not** use Group 2 herbicides repeatedly in the same field. **Do not** apply Sandea to crops treated with a soil applied organophosphate insecticide, or use a foliar applied organophosphate insecticide within 21 days before or 7 days after a Sandea application.
- -Rainfastness is 4 h. Maximum number of Sandea applications per year is 2 and do not exceed 2 oz/A during the crop season
- 2. Postemergence continued next page

#### F. Muskmelons and Mixed Melons

2. Postemergence - continued

| 22 | Gramoxone SL 2.0* | 1.95 pt/A | paraquat | 0.49 lb/A | 14 | 24 |
|----|-------------------|-----------|----------|-----------|----|----|
|    | Gramoxone SL 3.0* | 1.3 pt/A  |          |           |    |    |

- -A Supplemental Label has been approved for the use of both Gramoxone formulations for postemergence weed control in DE, MD, NJ, PA, and VA. Row middles as a shielded application.
- -Apply as a directed spray in a minimum of 20 gal/A of spray mix to control emerged weeds between the rows after crop establishment. Include a nonionic surfactant at 0.25% v/v. Use shields or hoods to prevent spray contact with the crop and low spray pressure (maximum of 30 psi) to reduce small droplets that are prone to drift. See the label for additional information and warnings.
- -Rainfastness is 30 min. A maximum of 3 applications per year are allowed. *Restricted-use pesticide*. Only certified applicators, who successfully complete the paraquat-specific training, can mix, load or apply paraquat. Application of paraquat "under the direct supervision" of a certified applicator is no longer allowed. -Required training link (http://usparaquattraining.com); certified applicators must repeat training every three years.

| 3. Posth | 3. Postharvest                         |                                 |                   |                        |            |            |  |  |
|----------|--|---------------------------------|-------------------|------------------------|------------|------------|--|--|
| Group    | Product Name<br>(*=Restricted Use)     | Product Rate                    | Active Ingredient | Active Ingredient Rate | PHI<br>(d) | REI<br>(h) |  |  |
| 22       | Gramoxone SL 2.0*<br>Gramoxone SL 3.0* | 2.25 to 3 pt/A<br>1.5 to 2 pt/A | paraquat          | 0.56 to 0.75 lb/A      | 14         | 24         |  |  |

- -A Special Local Needs Label 24(c) has been approved for Gramoxone SL 2.0 in VA (expires 12/31/2022) and a Supplemental Label in DE for the use of both Gramoxone formulations for postharvest application to desiccate the crop..
- -Apply after the last harvest for bareground or plasticulture. Always include an adjuvant.
- -Spray coverage is essential for optimum effectiveness. See the label for additional information and warnings.
- -Rainfastness 30 min. A maximum of 2 applications for crop desiccation are allowed.
- -Restricted-use pesticide. Only certified applicators, who successfully complete the paraquat-specific training, can mix, load or apply paraquat. Application of paraquat "under the direct supervision" of a certified applicator is no longer allowed. Required training link (http://usparaquattraining.com); certified applicators must repeat training every three years.

|       | <b>4. Other Labeled Herbicides</b> These products are labeled but limited local data are available; and/or are labeled but not recommended in our region due to potential crop injury concerns. |               |  |  |  |  |
|-------|---|---------------|--|--|--|--|
| Group | Product Name (*=Restricted Use) Active Ingredient   |               |  |  |  |  |
| 2     | League  | imazosulfuron |  |  |  |  |
| 3     | Dacthal   | DCPA          |  |  |  |  |
| 14    | Aim   | carfentrazone |  |  |  |  |
| 14    | Varsity, others   | flumioxazin   |  |  |  |  |

# **Insect Control**

# THE LABEL IS THE LAW-see the Pesticide Use Disclaimer on the first page of chapter F. Recommended Insecticides

### **Seed and At-Plant Treatments for Seedcorn Maggot**

Farmore DI-400 as a commercially applied seed treatment which contains thiamethoxam (Group 4A).

Athena\* (bifenthrin + avermectin B1, Group 3A + 6) at planting at 8.5 to 17 fl oz/A.

Verimark (cyantraniprole, Group 28) applied no earlier than 72 hours prior to planting, at 10-13.5 oz/A using infurrow spray, transplant tray drench, transplant water treatment, hill drench, or surface band.

**Note**: The use of neonicotinoid insecticides (Group 4A) at planting may help reduce seedcorn maggot populations. See also <u>Maggots</u> in section E 3.1. Soil Pests - Detection and Control.

**Aphids** Note: Aphids transmit multiple viruses.

| Apply o | Apply one of the following formulations: |                                      |  |         |            |           |  |  |  |
|---------|--|--------------------------------------|--|---------|------------|-----------|--|--|--|
| Group   | Product Name<br>(*=Restricted Use)       | Product Rate                         | Active Ingredient(s)                       | PHI (d) | REI<br>(h) | Bee<br>TR |  |  |  |
| 1A      | Lannate LV*                              | 1.5 to 3.0 pt/A                      | methomyl - melon aphid only                | 1-3     | 48         | Н         |  |  |  |
| 1B      | Dimethoate 400                           | 1.0 pt/A                             | dimethoate                                 | 3       | 48         | Н         |  |  |  |
| 4A      | Neonicotinoid insecticide                | s registered for use on Musk and Mix | xed Melons: see table at the end of Insect | Control |            |           |  |  |  |
| 4D      | Sivanto Prime or 200SL                   | 21.0 to 28.0 fl oz/A                 | flupyradifurone - soil/drip                | 21      | 4          | M         |  |  |  |
| 9B      | Fulfill 50WDG                            | 2.75 oz/A                            | pymetrozine                                | 0       | 12         | L         |  |  |  |
| 9B      | PQZ                                      | 2.4 to 3.2 fl oz/A                   | pyrifluquinazon                            | 1       | 12         | L         |  |  |  |

Aphids - continued next page

Aphids - continued

| 9D     | Sefina        | 3.0 fl oz/A   | afidopyropen                 | 0 | 12 | L |
|--------|---------------|---|------------------------------|---|----|---|
| 21A    | Torac         | 17.0 to 21.0 fl oz/A  | tolfenpyrad                  | 1 | 12 | Н |
| 28     | Exirel        | 13.5 to 20.5 fl oz/A  | cyantraniliprole             | 1 | 12 | Н |
| 28     | Verimark      | Soil, at planting: 10 to 13.5 fl oz/A<br>Drip chemigation: 10 fl oz/A | cyantraniliprole             | 1 | 4  | Н |
| 28     | Harvanta 50SL | 10.9 to 16.4 fl oz/A  | cyclaniliprole               | 1 | 4  | Н |
| 28 + 6 | Minecto Pro*  | 10.0 fl oz/A  | cyantraniliprole + abamectin | 7 | 12 | Н |
| 29     | Beleaf 50SG   | Foliar: 2.0 to 2.8 oz/A<br>Drip: 2.8 to 4.28 oz/A                     | flonicamid                   | 0 | 12 | L |

**Armyworms and Cabbage Loopers** 

| Apply o | ne of the following formulations:        |                         |  | •      |     |     |
|---------|--|-------------------------|--|--------|-----|-----|
| Group   | Product Name                             | Product Rate            | Active Ingredient(s)                       | PHI    | REI | Bee |
|         | (*=Restricted Use)                       |                         |  | (d)    | (h) | TR  |
| 1A      | Lannate LV*                              | 1.5 to 3.0 pt/A         | methomyl                                   | 1-3    | 48  | Н   |
| 3A      | Pyrethroid insecticides registered for u | use on Musk and Mixed N | Melons: see table at the end of Insect Cor | ntrol. |     |     |
| 5       | Entrust SC (OMRI)                        | 4.0 to 8.0 fl oz/A      | spinosad                                   | 3      | 4   | M   |
| 5       | Radiant SC                               | 5.0 to 10.0 fl oz/A     | spinetoram                                 | 3      | 4   | M   |
| 6       | Proclaim 5SG*                            | 3.0 to 4.8 oz/A         | emamectin benzoate                         | 7      | 12  | Н   |
| 11A     | Dipel DF, others (OMRI)                  | 0.5 to 2.0 lb/A         | Bacillus thuringiensis kurstaki            | 0      | 4   | N   |
| 11A     | XenTari (OMRI) (armyworms)               | 0.5 to 2.0 lb/A         | Bacillus thuringiensis aizawai             | 0      | 4   | N   |
| 11A     | XenTari (OMRI) (cabbage loopers)         | 0.5 to 1.0 lb/A         | Bacillus thuringiensis aizawai             | 0      | 4   | N   |
| 18      | Intrepid 2F                              | 4.0 to 10.0 fl oz/A     | methoxyfenozide                            | 3      | 4   | L   |
| 22      | Avaunt 30WDG, Avaunt eVo                 | 2.5 to 6.0 oz/A         | indoxacarb                                 | 3      | 12  | Н   |
| 28      | Coragen 1.67SC                           | 3.5 to 7.5 fl oz/A      | chlorantraniliprole - soil and foliar      | 1      | 4   | L   |
| 28      | Exirel (armyworms)                       | 7.0 to 13.5 fl oz/A     | cyantraniliprole                           | 1      | 12  | Н   |
| 28      | Exirel (cabbage looper)                  | 10.0 to 17.0 fl oz/A    | cyantraniliprole                           | 1      | 12  | Н   |
| 28      | Harvanta 50SL                            | 10.9 to 16.4 fl oz/A    | cyclaniliprole                             | 1      | 4   | Н   |
| 28      | Verimark                                 | 6.75 to 13.5 fl oz/A    | cyantraniliprole                           | 1      | 4   | Н   |
| 28+4A   | Voliam Flexi (cabbage looper only)       | 4.0 to 7.0 oz/A         | thiamethoxam + chlorantraniliprole         | 1      | 12  | Н   |
| 28 + 6  | Minecto Pro*                             | 5.5 to 10.0 fl oz/A     | cyantraniliprole + abamectin               | 7      | 12  | Н   |

### **Cucumber Beetles**

Cucumber beetles transmit bacterial wilt, and most varieties of muskmelons are highly susceptible to this disease. Adult beetles can also cause direct feeding injury to young plants. Control adults before they feed extensively on the cotyledons and first true leaves. If foliar insecticides are used, begin spraying shortly after plant emergence and repeat applications at weekly intervals if new beetles continue to invade fields. Treatments may be required until vines begin to run. Management of adult cucumber beetles early in the season may help reduce damage to rinds later in the season. Seeds pretreated with a neonicotinoid such as Farmore DI-400 should provide up to 14 days of control of cucumber beetle. Otherwise, apply one of the following formulations:

| Group | Product Name<br>(*=Restricted Use) | Product Rate  | Active Ingredient(s)                       | PHI<br>(d) | REI<br>(h) | Bee<br>TR |
|-------|------------------------------------|---|--|------------|------------|-----------|
| 1A    | Lannate LV*                        | 1.5 to 3.0 pt/A   | methomyl                                   | 1-3        | 48         | Н         |
| 1A    | Sevin XLR Plus                     | 1.0 qt/A  | carbaryl                                   | 3          | 12         | Н         |
| 3A    | Pyrethroid insecticides regist     | ered for use on Musk and Mixed M                                | Telons: see table at the end of Insect Con | trol.      |            |           |
| 4A    | Neonicotinoid insecticides re      | gistered for use on Musk and Mixe                               | ed Melons: see table at the end of Insect  | Control.   |            |           |
| 28    | Exirel                             | 20.5 fl oz/A  | cyantraniliprole                           | 1          | 12         | Н         |
| 28    | Verimark                           | Soil, at planting: 13.5 fl oz/A<br>Drip chemigation: 10 fl oz/A | cyantraniliprole                           | 1          | 4          | Н         |
| 28    | Harvanta 50SL                      | 10.9 to 16.4 fl oz/A  | cyclaniliprole                             | 1          | 4          | Н         |

#### **Cutworms** See also section E.3.1. Soil Pests - Detection and Control.

| Cutwoi                                   |  |   |                      |              |            |     |  |  |  |  |
|--|--|---|----------------------|--------------|------------|-----|--|--|--|--|
| Apply one of the following formulations: |  |   |                      |              |            |     |  |  |  |  |
| Group                                    | Product Name                           | Product Rate  | Active Ingredient(s) | PHI          | REI        | Bee |  |  |  |  |
| -  | (*=Restricted Use)                     |   |                      | ( <b>d</b> ) | <b>(h)</b> | TR  |  |  |  |  |
| 1A                                       | Lannate LV*                            | 1.5 pt/A  | methomyl             | 1            | 48         | Н   |  |  |  |  |
|  | (variegated cutworm)                   |   |                      |              |            |     |  |  |  |  |
| 1A                                       | Lannate LV* (granulate cutworm)        | 1.5 to 3.0 pt/A   | methomyl             | 1-3          | 48         | Н   |  |  |  |  |
| 3A                                       | Pyrethroid insecticides registered for | yrethroid insecticides registered for use on Musk and Mixed Melons: see table at the end of Insect Control. |                      |              |            |     |  |  |  |  |

### F. Muskmelons and Mixed Melons

**Leafhoppers** High numbers cause leaf yellowing (chlorosis) known as hopper burn, and yield loss.

| Apply one of the following formulations: |                                   |                           |   |          |     |     |  |  |  |
|--|-----------------------------------|---------------------------|---|----------|-----|-----|--|--|--|
| Group                                    | Product Name                      | Product Rate              | Active Ingredient(s)                          | PHI      | REI | Bee |  |  |  |
|  | (*=Restricted Use)                |                           |   | (d)      | (h) | TR  |  |  |  |
| 1B                                       | Dimethoate 400                    | 1.0 pt/A                  | dimethoate                                    | 3        | 48  | Н   |  |  |  |
| 3A                                       | Pyrethroid insecticides registere | d for use on Musk and Mi  | xed Melons: see table at the end of Insect Co | ontrol.  |     |     |  |  |  |
| 4A                                       | Neonicotinoid insecticides regis  | tered for use on Musk and | Mixed Melons: see table at the end of Insec   | t Contro | ol. |     |  |  |  |
| 4D                                       | Sivanto Prime or 200SL            | 21.0 to 28.0 fl oz/A      | flupyradifurone - soil/drip                   | 21       | 4   | M   |  |  |  |
| 9B                                       | PQZ                               | 3.2 fl oz/A               | pyrifluquinazon                               | 1        | 12  | L   |  |  |  |
| 21A                                      | Torac                             | 14.0 to 21.0 fl oz/A      | tolfenpyrad                                   | 1        | 12  | Н   |  |  |  |

### Leafminers

| Apply or | ne of the following formulations   | :                          |  |               |              |     |  |  |
|----------|--|----------------------------|--|---------------|--------------|-----|--|--|
| Group    | Product Name   | Product Rate               | Active Ingredient(s)                     | PHI           | REI          | Bee |  |  |
|          | (*=Restricted Use)   |                            | _  | ( <b>d</b> )  | ( <b>h</b> ) | TR  |  |  |
| 1B       | Dimethoate 400   | 1.0 pt/A                   | dimethoate                               | 3             | 48           | Н   |  |  |
| 3A       | Pyrethroid insecticides registered for use on Musk and Mixed Melons: see table at the end of Insect Control. |                            |  |               |              |     |  |  |
| 4A       | Neonicotinoid insecticides reg   | istered for use on Musk ar | nd Mixed Melons: see table at the end of | Insect Contro | ol.          |     |  |  |
| 5        | Entrust SC (OMRI)  | 6.0 to 8.0 fl oz/A         | spinosad                                 | 3             | 4            | M   |  |  |
| 5        | Radiant SC   | 6.0 to 10.0 fl oz/A        | spinetoram                               | 3             | 4            | M   |  |  |
| 6        | Agri-Mek SC*   | 1.75 to 3.5 fl oz/A        | abamectin                                | 7             | 12           | Н   |  |  |
| 17       | Trigard 75WSP  | 2.66 oz/A                  | cyromazine                               | 0             | 12           | Н   |  |  |
| 28       | Coragen 1.67SC   | 3.5 to 7.5 fl oz/A         | chlorantraniliprole - soil               | 1             | 4            | L   |  |  |
| 28       | Coragen 1.67SC   | 5.0 to 7.5 fl oz/A         | chlorantraniliprole - foliar             | 1             | 4            | L   |  |  |
| 28       | Exirel   | 13.5 to 20.5 fl oz/A       | cyantraniliprole                         | 1             | 12           | Н   |  |  |
| 28       | Verimark   | 6.75 to 13.5 fl oz/A       | cyantraniliprole                         | 1             | 4            | Н   |  |  |
| 28       | Harvanta 50SL  | 10.9 to 16.4 fl oz/A       | cyclaniliprole                           | 1             | 4            | Н   |  |  |
| 28 + 6   | Minecto Pro*   | 5.5 to 10.0 fl oz/A        | cyantraniliprole + abamectin             | 7             | 12           | Н   |  |  |

### **Mites**

Infestations generally begin around field margins and grassy areas. **DO NOT** mow or maintain these areas after midsummer since this forces mites into the crop. Localized infestations can be spot treated. Begin treatment when 10-15% of the crown leaves are infested early in the season.

| Apply on | e of the following formulations. | Note: Continuous use of | carbaryl or pyrethroids may result | in mite outbr | eaks.        |     |
|----------|----------------------------------|-------------------------|------------------------------------|---------------|--------------|-----|
| Group    | Product Name                     | Product Rate            | Active Ingredient(s)               | PHI           | REI          | Bee |
|          | (*=Restricted Use)               |                         |                                    | <b>(d)</b>    | ( <b>h</b> ) | TR  |
| 6        | Agri-Mek SC*                     | 1.75 to 3.5 fl oz/A     | abamectin                          | 7             | 12           | Н   |
| 6 + 3A   | Athena*                          | 13.5 to 17 fl oz/A      | avermectin B1 + bifenthrin         | 7             | 12           | Н   |
| 10B      | Zeal Miticide                    | 2.0 to 3.0 oz/A         | etoxazole                          | 7             | 12           | L   |
| 20B      | Kanemite 15SC                    | 31.0 fl oz/A            | acequinocyl                        | 1             | 12           | L   |
| 21A      | Magister SC                      | 24.0 to 36.0 fl oz/A    | fenazaquin                         | 3             | 12           | Н   |
| 21A      | Portal                           | 2.0 pt/A                | fenpyroximate                      | 3             | 12           | L   |
| 23       | Oberon 2SC                       | 7.0 to 8.5 fl oz/A      | spiromesifen                       | 7             | 12           | M   |
| 28 + 6   | Minecto Pro*                     | 5.5 to 10.0 fl oz/A     | cyantraniliprole + abamectin       | 7             | 12           | Н   |
| 20D      | Acramite 50WS                    | 0.75 to 1.0 lb/A        | bifenazate                         | 3             | 12           | M   |

# **Melonworms and Pickleworms**

| TVICIOII V | reion worms und remeworms  |                           |   |     |     |     |  |  |  |
|------------|--|---------------------------|---|-----|-----|-----|--|--|--|
|            | Apply one of the following formulations. If foliar materials are used, make one treatment prior to fruit set, and then treat weekly. If soil or drip applications are used, check the label for additional instructions. |                           |   |     |     |     |  |  |  |
| Group      | Product Name   | Product Rate              | Active Ingredient(s)                    | PHI | REI | Bee |  |  |  |
|            | (*=Restricted Use)   |                           |   | (d) | (h) | TR  |  |  |  |
| 1A         | Lannate LV*  | 1.5 to 3.0 pt/A           | methomyl                                | 1-3 | 48  | Н   |  |  |  |
| 1A         | Sevin XLR Plus   | 0.5 to 1.0 qt/A           | carbaryl                                | 3   | 12  | Н   |  |  |  |
| 3A         | Pyrethroid insecticides registered   | l for use on musk melons: | see table at the end of Insect Control. |     |     |     |  |  |  |
| 5          | Entrust SC (OMRI)  | 4.0 to 8.0 fl oz/A        | spinosad                                | 3   | 4   | M   |  |  |  |
| 5          | Radiant SC   | 5.0 to 10.0 fl oz/A       | spinetoram                              | 3   | 4   | M   |  |  |  |
| 6          | Proclaim 5SG*  | 3.0 to 4.8 oz/A           | emamectin benzoate                      | 7   | 12  | Н   |  |  |  |
| 18         | Intrepid 2F  | 4.0 to 10.0 fl oz/A       | methoxyfenozide                         | 3   | 4   | L   |  |  |  |
| 22         | Avaunt 30WDG, Avaunt eVo   | 2.5 to 6.0 oz/A           | indoxacarb                              | 3   | 12  | Н   |  |  |  |

Melonworms and Pickleworms – continued next page

Melonworms and Pickleworms - continued

| 28    | Coragen 1.67SC | 2.0 to 7.5 fl oz/A   | chlorantraniliprole - soil         | 1  | 4  | L |
|-------|----------------|----------------------|------------------------------------|----|----|---|
| 28    | Coragen 1.67SC | 2.0 to 3.5 fl oz/A   | chlorantraniliprole - foliar       | 1  | 4  | L |
| 28    | Exirel         | 7.0 to 13.5 fl oz/A  | cyantraniliprole                   | 1  | 12 | Н |
| 28    | Verimark       | 5.0 to 10.0 fl oz/A  | cyantraniliprole                   | 1  | 4  | Н |
| 28    | Harvanta 50SL  | 10.9 to 16.4 fl oz/A | cyclaniliprole                     | 1  | 4  | Н |
| 28+4A | Durivo         | 10.0 to 13.0 fl oz/A | thiamethoxam + chlorantraniliprole | 30 | 12 | Н |
| 28+4A | Voliam Flexi   | 4.0 to 7.0 oz/A      | thiamethoxam + chlorantraniliprole | 1  | 12 | Н |
| 28+6  | Minecto Pro*   | 5.5 to 10.0 fl oz/A  | cyantraniliprole + abamectin       | 7  | 12 | Н |

# **Rindworms**

| For Lepi | For Lepidopteran Rindworms, use one of the following formulations:   |                           |   |          |     |     |  |  |  |  |
|----------|--|---------------------------|---|----------|-----|-----|--|--|--|--|
| Group    | Product Name   | Product Rate              | Active Ingredient(s)                          | PHI      | REI | Bee |  |  |  |  |
|          | (*=Restricted Use)   |                           |   | (d)      | (h) | TR  |  |  |  |  |
| 3A       | Pyrethroid insecticides registered for use on Musk and Mixed Melons: see table at the end of Insect Control. |                           |   |          |     |     |  |  |  |  |
| 4A       | Neonicotinoid insecticides regis   | tered for use on Musk and | d Mixed Melons: see table at the end of Insec | t Contro | ol. |     |  |  |  |  |
| 5        | Entrust SC (OMRI)  | 4.0 to 8.0 fl oz/A        | spinosad                                      | 3        | 4   | M   |  |  |  |  |
| 5        | Radiant SC   | 5.0 to 10.0 fl oz/A       | spinetoram                                    | 3        | 4   | M   |  |  |  |  |
| 6        | Proclaim 5SG*  | 3.0 to 4.8 oz/A           | emamectin benzoate                            | 7        | 12  | Н   |  |  |  |  |
| 18       | Intrepid 2F  | 4.0 to 10.0 fl oz/A       | methoxyfenozide                               | 3        | 4   | L   |  |  |  |  |

# **Thrips**

| Apply on        | e of the following formulations:  |                           |   |          |     |     |
|-----------------|-----------------------------------|---------------------------|---|----------|-----|-----|
| Group           | Product Name                      | Product Rate              | Active Ingredient(s)                          | PHI      | REI | Bee |
|                 | (*=Restricted Use)                |                           |   | (d)      | (h) | TR  |
| 1B              | Dimethoate 400                    | 1.0 pt/A                  | dimethoate                                    | 3        | 48  | Н   |
| 3A <sup>1</sup> | Pyrethroid insecticides registere | d for use on Musk and Mix | xed Melons: see table at the end of Insect Co | ntrol.   |     |     |
| 4A <sup>2</sup> | Neonicotinoid insecticides regis  | tered for use on Musk and | Mixed Melons: see table at the end of Insec   | t Contro | ol. |     |
| 5               | Entrust SC (OMRI)                 | 6.0 to 8.0 fl oz/A        | spinosad                                      | 3        | 4   | M   |
| 5               | Radiant SC                        | 6.0 to 10.0 fl oz/A       | spinetoram                                    | 3        | 4   | M   |
| 21A             | Torac                             | 21.0 fl oz/A              | tolfenpyrad                                   | 1        | 12  | Н   |
| 28              | Harvanta 50SL                     | 10.9 to 16.4 fl oz/A      | cyclaniliprole                                | 1        | 4   | Н   |
| 29              | Beleaf 50SG                       | Foliar: 2.0 to 2.8 oz/A   | flonicamid                                    | 0        | 12  | L   |
|                 |                                   | Drip: 2.8 to 4.28 oz/A    |   |          |     |     |

<sup>&</sup>lt;sup>1</sup>Resistance concerns with western flower thrips <sup>2</sup>Resistance concerns with tobacco thrips

# Whiteflies

| Apply on | e of the following formulations:   |   |                              |            |            |           |  |  |  |
|----------|------------------------------------|---|------------------------------|------------|------------|-----------|--|--|--|
| Group    | Product Name<br>(*=Restricted Use) | Product Rate  | Active Ingredient(s)         | PHI<br>(d) | REI<br>(h) | Bee<br>TR |  |  |  |
| 4A       | Neonicotinoid insecticides regis   | Neonicotinoid insecticides registered for use on Musk and Mixed Melons: see table at the end of Insect Control. |                              |            |            |           |  |  |  |
| 4D       | Sivanto Prime or 200SL             | 21.0 to 28.0 fl oz/A  | flupyradifurone - soil/drip  | 21         | 4          | M         |  |  |  |
| 7C       | Knack                              | 8.0 to 10.0 fl oz/A   | pyriproxyfen                 | 7          | 12         | L         |  |  |  |
| 9B       | Fulfill 50WDG                      | 2.75 oz/A   | pymetrozine                  | 0          | 12         | L         |  |  |  |
| 9B       | PQZ                                | 2.4 to 3.2 fl oz/A  | pyrifluquinazon              | 1          | 12         | L         |  |  |  |
| 9D       | Sefina                             | 14.0 fl oz/A  | afidopyropen                 | 0          | 12         | L         |  |  |  |
| 21A      | Portal                             | 2.0 pt/A  | fenpyroximate                | 3          | 12         | L         |  |  |  |
| 23       | Oberon 2SC                         | 7.0 to 8.5 fl oz/A  | spiromesifen                 | 7          | 12         | M         |  |  |  |
| 28       | Exirel                             | 13.5 to 20.5 fl oz/A  | cyantraniliprole             | 1          | 12         | Н         |  |  |  |
| 28       | Verimark                           | 6.75 to 13.5 fl oz/A  | cyantraniliprole             | 1          | 4          | Н         |  |  |  |
| 28 + 6   | Minecto Pro*                       | 10.0 fl oz/A  | cyantraniliprole + abamectin | 7          | 12         | Н         |  |  |  |
| 29       | Beleaf 50SG                        | Foliar: 2.0 to 2.8 oz/A<br>Drip: 2.8 to 4.28 oz/A   | flonicamid                   | 0          | 12         | L         |  |  |  |

| Group 3A Pyrethroid Insecticides Registered for Use on Musk and Mixed Melons |  |                      |              |              |     |  |  |  |
|--|--|----------------------|--------------|--------------|-----|--|--|--|
| Apply one of the following for   | Apply one of the following formulations (check if the product label lists the insect you intend to spray; the label is the law): |                      |              |              |     |  |  |  |
| Product Name   | Product Rate   | Active Ingredient(s) | PHI          | REI          | Bee |  |  |  |
| (*=Restricted Use)   |  | -                    | ( <b>d</b> ) | ( <b>h</b> ) | TR  |  |  |  |
| Asana XL*  | 5.8 to 9.6 fl oz/A   | esfenvalerate        | 3            | 12           | Н   |  |  |  |

Group 3A Pyrethroid Insecticides Registered for Use on Musk and Mixed Melons - continued next page

### F. Muskmelons and Mixed Melons

Group 3A Pyrethroid Insecticides Registered for Use on Musk and Mixed Melons - continued

| Baythroid XL*             | 0.8 to 2.8 fl oz/A    | beta-cyfluthrin                                     | 0 | 12 | Н |
|---------------------------|-----------------------|---|---|----|---|
| Brigade 2EC*, others      | 2.6 to 6.4 fl oz/A    | bifenthrin  | 3 | 12 | Н |
| Danitol 2.4EC*            | 10.67 to 16.0 fl oz/A | fenpropathrin                                       | 7 | 24 | Н |
| Declare*                  | 1.02 to 1.54 fl oz/A  | gamma-cyhalothrin                                   | 1 | 24 | Н |
| Hero EW*                  | 4.0 to 10.3 fl oz/A   | zeta-cypermethrin + bifenthrin                      | 3 | 12 | Н |
| Lambda-Cy 1EC*, others    | 2.56 to 3.84 fl oz/A  | lambda-cyhalothrin                                  | 1 | 24 | Н |
| Mustang Maxx*             | 1.28 to 4.0 fl oz/A   | zeta-cypermethrin                                   | 1 | 12 | Н |
| Permethrin 3.2EC*, others | 4.0 to 8.0 fl oz/A    | permethrin  | 0 | 12 | Н |
| Tombstone*, others        | 0.8 to 2.8 fl oz/A    | cyfluthrin  | 0 | 12 | Н |
| Warrior II*               | 1.28 to 1.92 fl oz/A  | lambda-cyhalothrin                                  | 1 | 24 | Н |
| Combo products containing | a pyrethroid          |   |   |    |   |
| Athena*                   | 7.0 to 17.0 fl oz/A   | bifenthrin + avermectin B1 (Group 6)                | 7 | 12 | Н |
| Besiege*                  | 6 .0 to 9.0 fl oz/A   | lambda-cyhalothrin + chlorantraniliprole (Group 28) | 1 | 24 | Н |
| Endigo ZC*                | 4.0 to 4.5 fl oz/A    | lambda-cyhalothrin + thiamethoxam (Group 4A)        | 1 | 24 | Н |
| Gladiator*                | 19.0 fl oz/A          | zeta-cypermethrin + abamectin (Group 6)             | 7 | 12 | Н |
| Savoy EC*                 | 6.0 to 12.9 fl oz/A   | bifenthrin + acetamiprid (Group 4A)                 | 7 | 12 | Н |

| Group 4A Neonic        | otinoid Insecticide  | es Registered for Use on Musk and N  | <b>Mixed M</b> | elons |     |  |  |  |  |
|------------------------|--|--|----------------|-------|-----|--|--|--|--|
|                        | Apply one of the following formulations (check if the product label lists the insect you intend to spray; the label is the law): |  |                |       |     |  |  |  |  |
| Product Name           | Product Rate   | Active Ingredient(s)   | PHI            | REI   | Bee |  |  |  |  |
| (*=Restricted Use)     |  |  | (d)            | (h)   | TR  |  |  |  |  |
| Admire Pro             | 7.0 to 10.5 fl oz/A  | imidacloprid - soil  | 21             | 12    | Н   |  |  |  |  |
| Assail 30SG            | 2.5 to 5.3 oz/A  | acetamiprid  | 0              | 12    | M   |  |  |  |  |
| Actara 25WDG           | 1.5 to 5.5 oz/A  | thiamethoxam   | 0              | 12    | Н   |  |  |  |  |
| Platinum 75SG          | 1.66 to 3.67 oz/A  | thiamethoxam   | 30             | 12    | Н   |  |  |  |  |
| Belay 2.13SC           | 9.0 to 12.0 fl oz/A  | clothianidin - soil/drip   | 21             | 12    | Н   |  |  |  |  |
| Belay 2.13SC           | 3.0 to 4.0 fl oz/A   | clothianidin - <b>foliar</b> (note: PHI: do not make application after 4 <sup>th</sup> true leaf has unfolded) | see note       | 12    | Н   |  |  |  |  |
| Scorpion 35SL          | 9.0 to 10.5 fl oz/A  | dinotefuran - soil/drip  | 21             | 12    | Н   |  |  |  |  |
| Scorpion 35SL          | 2.0 to 7.0 fl oz/A   | dinotefuran - foliar   | 1              | 12    | Н   |  |  |  |  |
| Venom 70SG             | 5.0 to 7.5 oz/A  | dinotefuran - soil/drip  | 21             | 12    | Н   |  |  |  |  |
| Venom 70SG             | 1.0 to 4.0 oz/A  | dinotefuran - foliar   | 1              | 12    | Н   |  |  |  |  |
| Combo products contain | ing a neonicotinoid  |  |                |       |     |  |  |  |  |
| Durivo                 | 10.0 to 13.0 fl oz/A   | thiamethoxam + chlorantraniliprole (Group 28)  | 30             | 12    | Н   |  |  |  |  |
| Endigo ZC*             | 4.0 to 4.5 fl oz/A   | thiamethoxam + lambda-cyhalothrin (Group 3A)   | 1              | 24    | Н   |  |  |  |  |
| Savoy EC*              | 6 to 12.9 fl oz/A  | acetamiprid + bifenthrin (Group 3A)  | 7              | 12    | Н   |  |  |  |  |
| Voliam Flexi           | 4.0 to 7.0 oz/A  | thiamethoxam + chlorantraniliprole (Group 28)  | 1              | 12    | Н   |  |  |  |  |

# **Disease Control**

# THE LABEL IS THE LAW-see the Pesticide Use Disclaimer on the first page of chapter F. Recommended Fungicides

### **Nematode Control**

Use fumigants listed in section E 1.5. Soil Fumigation, or one of the nematicides listed below.

| Code | Product Name          | Product Rate  | Active        | PHI | REI | Bee |
|------|-----------------------|---|---------------|-----|-----|-----|
|      | (*=Restricted Use)    |   | Ingredient(s) | (d) | (h) | TR  |
| 1A   | Vydate L*             | 1.0 to 2.0 gal/A Incorporate into top 2-4 inches of soil, <i>OR</i> | oxamyl        | 1   | 48  | Н   |
|      |                       | 2.0 to 4.0 pt/A apply 2 w after planting and repeat 2-3 w later.    |               |     |     |     |
| 7    | Velum Prime<br>4.16SC | 6.5 to 6.84 fl oz/A   | fluopyram     | 0   | 12  |     |
|      | Nimitz 4EC            | 3.5 to 5.0 pt/A Incorporate or drip-apply 7 d before planting.      | fluensulfone  | n/a | 12  | N   |

# **Seed Treatment**

If seed has not been treated with a fungicide and insecticide, use a mixture of Thiram 480DP (4.5 fl oz/100 lb seed) and an approved commercially available insecticide.

# Damping-off caused by Phytophthora, Pythium, and Rhizoctonia

| Code    | Product Name<br>(*=Restricted Use) | Product Rate   | Active Ingredient(s)         | PHI (d) | REI<br>(h) | Bee<br>TR |
|---------|------------------------------------|--|------------------------------|---------|------------|-----------|
| Apply   | one of the following at-pla        | nting (see label for application timing, methods, an                                     | d restrictions):             | ` '     | . ,        | <u> </u>  |
|         | hthora and Pythium Root            |  |                              |         |            |           |
| 4       | Ridomil Gold 4SL <sup>1</sup>      | 1.0 to 2.0 pt/A  | mefenoxam                    | 5       | 48         | N         |
| 4       | Ultra Flourish 2E <sup>1</sup>     | 2.0 to 4.0 pt/A  | mefenoxam                    | 5       | 48         | N         |
| 4       | MetaStar 2E AG <sup>1</sup>        | 4.0 to 8.0 pt/A  | metalaxyl                    | AP      | 48         | N         |
| Phytop  | hthora, Pythium, and Rhi           | zoctonia Root Rot  |                              |         |            |           |
| 4 + 11  | Uniform 3.66SE                     | 0.34 fl oz/1000 ft row. Avoid direct seed contact,                                       | mefenoxam +                  | AP      | 0          | N         |
|         |                                    | which may cause delayed emergence.   | azoxystrobin                 |         |            |           |
| Rhizoct | tonia root rot                     |  |                              |         |            |           |
| 11      | azoxystrobin 2.08F                 | 0.40 to 0.80 fl oz/1000 ft row   | azoxystrobin                 | 1       | 4          | N         |
| Pythiur | n root rot only                    |  | ·                            |         |            |           |
| 28      | Previcur Flex 6F                   | 1.2 pt/A in transplant water, drip irrigation, or direct spray at base of plant and soil | propamocarb<br>hydrochloride | 2       | 12         | N         |

To determine the amount of Ridomil Gold, Ultra Flourish or MetaStar needed per acre, use the following calibration formula for changing from broadcast to band application: [Band width (ft) / row spacing (ft)] x broadcast rate (lb/A) = Amount needed lb/A.

# **Bacterial and Fungal Diseases**

### Alternaria Leaf Blight

Rotate muskmelons with unrelated crops. Begin sprays when vines begin to run, or earlier if symptoms are detected.

| Code     | Product Name                       | Product Rate                    | Active Ingredient(s)                      | PHI | REI | Bee |
|----------|------------------------------------|---------------------------------|---|-----|-----|-----|
|          | (*=Restricted Use)                 |                                 | _   | (d) | (h) | TR  |
| Begin sp | orays when vines begin to ru       | n. ALTERNATE one of the fol     | lowing:                                   |     |     |     |
| M03      | mancozeb 75DF1                     | 2.0 to 3.0 lb/A <sup>1</sup>    | mancozeb                                  | 5   | 24  | N   |
| M05      | chlorothalonil 6F                  | 2.0 to 3.0 pt/A                 | chlorothalonil                            | 0   | 12  | N   |
| WITH A   | A TANK MIX of one of the           | following fungicides PLUS chlor | rothalonil 6F 2.0 to 3.0 pt/A every 14 da | ys. |     |     |
| Materia  | ls with different modes of a       | ction (FRAC codes) should alwa  | nys be alternated.                        |     |     |     |
| 7 + 11   | Pristine 38WG <sup>2</sup>         | 12.5 to 18.5 oz/A               | boscalid + pyraclostrobin                 | 0   | 12  |     |
| 3 + 9    | Inspire Super 2.82EW               | 16.0 to 20.0 fl oz/A            | difenoconazole + cyprodinil               | 7   | 12  |     |
| 3 + 11   | Quadris Top 1.67SC <sup>3</sup>    | 12.0 to 14.0 fl oz/A            | difenoconazole + azoxystrobin             | 1   | 12  |     |
| 7 + 11   | Luna Sensation 4.25SC <sup>4</sup> | 7.6 fl oz/A                     | fluopyram + trifloxystrobin               | 0   | 12  |     |
| 3 + 7    | Aprovia Top 1.62EC                 | 10.5 to 13.5 fl oz/A            | difenoconazole + benzovindiflupyr         | 0   | 12  |     |
| 7 + 11   | Merivon 2.09SC <sup>2</sup>        | 4.0 to 5.5 fl oz/A              | fluxapyroxad + pyraclostrobin             | 0   | 12  | N   |
| 3 + 11   | Topguard EQ 4.29SC <sup>3,5</sup>  | 5.0 to 8.0 fl oz/A              | flutriafol + azoxystrobin                 | 1   | 12  |     |
| 11       | azoxystrobin 2.08F <sup>3,5</sup>  | 11.0 to 15.5 fl oz/A            | azoxystrobin                              | 1   | 24  | N   |
| 11       | Cabrio 20EG <sup>2</sup>           | 12.0 to 16.0 oz/A               | pyraclostrobin                            | 0   | 12  | N   |
| 11       | Reason 500SC                       | 5.5 fl oz/A                     | fenamidone                                | 14  | 12  |     |

<sup>&</sup>lt;sup>1</sup>The varieties 'Harvest Queen', 'Gold Star', 'Super Star', 'Sweet and Early', and 'Saticoy' are sensitive to mancozeb.

# **Angular Leaf Spot and Bacterial Leaf Spot**

At first sign of disease, apply the labeled rates of fixed copper plus mancozeb. Some copper-based products are OMRI listed and can be used in organic systems to help suppress Angular leaf spot and other fungal diseases. Repeat every 7 d. Avoid overhead irrigation when symptoms are present and working in field while foliage is wet.

### **Bacterial Wilt**

Controlling striped and spotted cucumber beetles is essential for preventing bacterial wilt. See preceding "Cucumber Beetle" section under Insect Control for specific recommendations. Insecticide applications made at seeding may not prevent beetle damage all season; additional foliar insecticide applications may be necessary.

<sup>&</sup>lt;sup>2</sup>Tank mixes of additives, adjuvants, and/or other products may result in crop injury.

<sup>&</sup>lt;sup>3</sup>Do not apply near apples.

<sup>&</sup>lt;sup>4</sup>A mild yellowing on leaf margins is sometimes seen following application of Luna Sensation in cucurbits.

<sup>&</sup>lt;sup>5</sup>Do not tank mix with crop oil concentrates, methylated spray oil, or silicon adjuvants. Do not tank mix with Malathion, Thiodan, Lannate, MPede, or Botran.

#### F. Muskmelons and Mixed Melons

# **Downy Mildew**

Scout fields for disease incidence beginning in early summer. Strains of Downy Mildew that infect one cucurbit crop may not affect other cucurbit crops. Unnecessary fungicide applications can be avoided by not spraying until disease is predicted in the region on melon or cucumber (check the Cucurbit Downy Mildew Forecasting website at: <a href="https://cdm.ipmpipe.org">https://cdm.ipmpipe.org</a>). **Preventative applications are much more effective than applications made after detection.** Materials with different modes of action (FRAC codes) should always be alternated. Tank mix with protectant if not included in the product.

| Code       | Product Name   | Product Rate                                     | Active Ingredient(s)             | PHI          | REI | Bee |  |  |
|------------|--|--|----------------------------------|--------------|-----|-----|--|--|
|            | (*=Restricted Use)   |  |                                  | ( <b>d</b> ) | (h) | TR  |  |  |
| The follow | ving are the most effecti  | ve products. Sprays should be applied            | on a 7-day schedule.             |              |     |     |  |  |
| Under sev  | Under severe disease conditions spray interval may be reduced IF the label allows. |  |                                  |              |     |     |  |  |
| 49 + 40    | Orondis Ultra 2.33SC   | 5.5 to 8.0 fl oz/A                               | oxathiapiprolin + mandipropamid  | 0            | 4   |     |  |  |
| 21         | Ranman 400SC   | 2.10 to 2.75 fl oz/A ( <b>do not apply</b>       | cyazofamid                       | 0            | 12  | L   |  |  |
|            |  | with copper; see label for details) <sup>1</sup> |                                  |              |     |     |  |  |
| Other ma   | terials for use in rotation  | n as tank mix partners with a protecta           | nnt:                             |              |     |     |  |  |
| M03+22     | Gavel 75DF <sup>2</sup>  | 1.5 to 2.0 lb/A contains protectant              | mancozeb + zoxamide              | 5            | 48  |     |  |  |
| M05+22     | Zing! 4.9SC  | 36 fl oz/A contains protectant                   | chlorothalonil + zoxamide        | 0            | 12  | N   |  |  |
| M05+27     | Ariston 42SC   | 1.9 to 3.0 pt/A contains protectant              | chlorothalonil + cymoxanil       | 3            | 12  |     |  |  |
| 11 + 27    | Tanos 50DF   | 8.0 oz/A   | famoxadone + cymoxanil           | 3            | 12  |     |  |  |
| 27         | Curzate 60DF   | 3.2 to 5.0 oz/A                                  | cymoxanil                        | 3            | 12  | N   |  |  |
| 28         | Previcur Flex 6F   | 1.2 pt/A   | propamocarb hydrochloride        | 2            | 12  | N   |  |  |
| 40         | Forum 4.17SC   | 6.0 fl oz/A                                      | dimethomorph                     | 0            | 12  | N   |  |  |
| 40 + 45    | Zampro 525SC   | 14.0 fl oz/A                                     | dimethomorph + ametoctradin      | 0            | 12  |     |  |  |
| 43         | Presidio 4SC   | 4.0 fl oz/A                                      | fluopicolide                     | 2            | 12  | L   |  |  |
| 49+M05     | Orondis Opti   | 1.75 to 2.5 pt/A                                 | oxathiapiprolin + chlorothalonil | 0            | 12  |     |  |  |
| 29         | Omega 500F   | 12.0 to 24.0 fl oz/A                             | fluazinam                        | 30           | 12  | N   |  |  |
| 22         | Elumin 4SC   | 8.0 fl oz/A                                      | ethaboxam                        | 2            | 12  |     |  |  |

<sup>&</sup>lt;sup>1</sup>Ranman should be tank mixed with an organosilicone surfactant when disease is severe, or a non-ionic surfactant or blend of organosilicone and non-ionic surfactant disease is moderate or light.

### **Fusarium Wilt**

Rotate to allow 5 years between muskmelon plantings in any given location. Use resistant cultivars, when possible, see table Recommended Varieties. A FIFRA 2(ee) label for chemigation of Rhyme (FRAC code 3) to suppress Fusarium Wilt has been approved in DE, MD, PA, NJ. VA, and WV. See label for details.

| Code        | Product Name  | Product Rate | Active Ingredient(s) | PHI | REI          | Bee |  |  |  |
|-------------|---|--------------|----------------------|-----|--------------|-----|--|--|--|
|             | (*=Restricted Use)  |              |                      | (d) | ( <b>h</b> ) | TR  |  |  |  |
| Application | Application of Proline through drip irrigation or as a post-plant drench followed by two foliar applications may reduce |              |                      |     |              |     |  |  |  |
| Fusarium    | Fusarium Wilt early season:   |              |                      |     |              |     |  |  |  |
| 3           | Proline 480SC <sup>1</sup>  | 5.7 fl oz/A  | prothioconazole      | 7   | 12           |     |  |  |  |

<sup>&</sup>lt;sup>1</sup>Note: only one soil application of Proline is allowed per season.

### **Gummy Stem Blight**

In the mid-Atlantic regions, fungicide that only contain FRAC code 11 components are not recommended. Pristine, which contains both FRAC code 11 and 7 components should always be tank-mixed with a protectant fungicide to reduce the possibility of resistance development. When tank-mixing use at least the minimum labeled rate of each fungicide. Alternate fungicides with different modes of action. Do not apply FRAC code 11 fungicides more than 4 times total per season. Begin sprays when vines begin to run.

| Code     | Product Name                   | Product Rate                      | Active Ingredient(s)                  | PHI | REI | Bee |
|----------|--------------------------------|-----------------------------------|---------------------------------------|-----|-----|-----|
|          | (*=Restricted Use)             |                                   |                                       | (d) | (h) | TR  |
| Under LC | OW DISEASE PRESSURE, a         | apply the following every 7 days: | •                                     |     |     |     |
| M05      | chlorothalonil 6F              | 2.0 to 3.0 pt/A                   | chlorothalonil                        | 0   | 12  | N   |
| Under HI | GH DISEASE PRESSURE,           | ALTERNATE:                        |                                       |     |     |     |
| M05      | chlorothalonil 6F              | 2.0 to 3.0 pt/A <sup>1</sup>      | chlorothalonil                        | 0   | 12  | N   |
| WITH A   | TANK-MIX containing a pro      | otectant fungicide (such as chlor | othalonil) PLUS one of the following: |     |     |     |
| 3        | Proline 480SC                  | 5.7 fl oz/A                       | prothioconazole                       | 7   | 12  |     |
| 3        | tebuconazole 3.6F <sup>2</sup> | 8.0 fl oz/A                       | tebuconazole                          | 7   | 12  | N   |

Gummy Stem Blight - continued next page

<sup>&</sup>lt;sup>2</sup>The varieties 'Harvest Queen', 'Gold Star', 'Super Star', 'Sweet and Early', and 'Saticoy' are sensitive to mancozeb.

Gummy Stem Blight - continued

| 3      | Rhyme 2.08SC                | 5.0 to 7.0 fl oz/A   | flutriafol                        | 0 | 12 |   |
|--------|-----------------------------|----------------------|-----------------------------------|---|----|---|
| 3 + 9  | Inspire Super 2.82EW        | 16.0 to 20.0 fl oz/A | difenoconazole + cyprodinil       | 7 | 12 |   |
| 3 + 7  | Aprovia Top 1.62EC          | 10.5 to 13.5 fl oz/A | difenoconazole + benzovindiflupyr | 0 | 12 |   |
| 7 + 11 | Merivon 2.09SC <sup>3</sup> | 5.5 fl oz/A          | fluxapyroxad + pyraclostrobin     | 0 | 12 | N |
| 7 + 11 | Pristine 38WG <sup>3</sup>  | 12.5 to 18.5 oz/A    | boscalid + pyraclostrobin         | 0 | 12 |   |
| 9 + 12 | Switch 62.5WG               | 11.0 to 14.0 oz/A    | cyprodinil + fludioxonil          | 1 | 12 | L |
| 7 + 12 | Miravis Prime               | 9.2 to 11.4 fl oz/A  | pydiflumetofen + fludioxonil      | 1 | 12 |   |

<sup>&</sup>lt;sup>1</sup>Use low rate early in season.

# Phytophthora Crown and Fruit Rot

Multiple practices should be used to minimize the occurrence of this disease. Grow muskmelons on raised beds and drain fields adequately so that water will not accumulate around the base of the plants. Rotate away from susceptible crops (cucurbits, peppers, lima beans and beans, eggplants, and tomatoes) for as long as possible. Apply pre-plant fumigants to suppress disease. Apply fungicides when conditions are favorable for disease development. Fruit are susceptible at all growth stages and must be protected season-long.

| Code  | Product Name              | Product Rate                                    | Active Ingredient(s)             | PHI | REI | Bee |  |  |  |
|---|---------------------------|---|----------------------------------|-----|-----|-----|--|--|--|
|   | (*=Restricted Use)        |   | _                                | (d) | (h) | TR  |  |  |  |
| Apply one of the following fungicides and tank mix with fixed copper at labeled rates when conditions favor disease development |                           |   |                                  |     |     |     |  |  |  |
| (for suppression only). Materials with different modes of action (FRAC codes) should always be alternated to reduce the chances |                           |   |                                  |     |     |     |  |  |  |
| for fungic  | ide resistance developmen | t:  |                                  |     |     |     |  |  |  |
| 49 + 40   | Orondis Ultra 2.33SC      | 5.5 to 8.0 fl oz/A                              | oxathiapiprolin + mandipropamid  | 0   | 4   |     |  |  |  |
| 40  | Revus 2.08F               | 8.0 fl oz/A                                     | mandipropamid                    | 0   | 4   |     |  |  |  |
| 40 + 45   | Zampro 525SC              | 14.0 fl oz/A                                    | dimethomorph + acetoctradin      | 0   | 12  |     |  |  |  |
| 43  | Presidio 4SC <sup>1</sup> | 4.0 fl oz/A                                     | fluopicolide                     | 2   | 12  | L   |  |  |  |
| M03+22  | Gavel 75DF <sup>2</sup>   | 1.5 to 2.0 lb/A                                 | mancozeb + zoxamide              | 5   | 48  |     |  |  |  |
| 11 + 27   | Tanos 50DF                | 8.0 to 10.0 oz/A                                | famoxadone + cymoxanil           | 3   | 12  |     |  |  |  |
| 21  | Ranman 400SC              | 2.75 fl oz/A (Do not apply with                 | cyazofamid                       | 0   | 12  | L   |  |  |  |
|   |                           | <b>copper</b> , see label details) <sup>3</sup> |                                  |     |     |     |  |  |  |
| 40  | Forum 4.17SC              | 6.0 fl oz/A                                     | dimethomorph                     | 0   | 12  | N   |  |  |  |
| 49+M05  | Orondis Opti              | 1.75 to 2.5 pt/A                                | oxathiapiprolin + chlorothalonil | 0   | 12  |     |  |  |  |
| 22  | Elumin 4SC                | 8.0 fl oz/A                                     | ethaboxam                        | 2   | 12  |     |  |  |  |
| M05+22  | Zing! 4.9SC               | 36.0 fl oz/A                                    | chlorothalonil + zoxamide        | 0   | 12  | N   |  |  |  |

<sup>&</sup>lt;sup>1</sup>Presidio may also be applied through the drip irrigation (see supplemental label).

### **Powdery Mildew**

Excellent host resistance is available (see table Recommended Varieties). The fungus that causes cucurbit Powdery Mildew has developed resistance to high-risk fungicides. In the Eastern US, resistance to strobilurin (FRAC code 11), SDHI (FRAC code 7), and DMI (FRAC code 3) fungicides has been reported. Proper fungicide resistance management should be followed to help delay the development of resistance and minimize control failures. Materials with different FRAC codes should always be alternated. Powdery Mildew generally occurs from mid-July until the end of the season. Scout fields for the presence of Powdery Mildew. If one lesion is found on the underside of 45 old leaves per acre, begin the following fungicide program:

| Code  | Product Name                        | Product Rate        | Active Ingredient(s)        | PHI | REI | Bee |  |  |
|---|-------------------------------------|---------------------|-----------------------------|-----|-----|-----|--|--|
|   | (*=Restricted Use)                  |                     |                             | (d) | (h) | TR  |  |  |
| TANK MIX one of these products with a protectant such as chlorothalonil 6F 2.0 to 3.0 pt/A:                       |                                     |                     |                             |     |     |     |  |  |
| 50  | Vivando 2.5SC <sup>1</sup>          | 15.4 fl oz/A        | metrafenone                 | 0   | 12  |     |  |  |
| 13  | Quintec 2.08SC                      | 4.0 to 6.0 fl oz/A  | quinoxyfen                  | 3   | 12  |     |  |  |
| 3 + 7   | Luna Experience 3.34SC <sup>2</sup> | 6.0 to 17.0 fl oz/A | tebuconazole + fluopyram    | 7   | 12  |     |  |  |
| 7 + 11  | Luna Sensation 4.25SC <sup>2</sup>  | 4.0 to 7.6 fl oz/A  | fluopyram + trifloxystrobin | 0   | 12  |     |  |  |
| AND ALTERNATE with a TANK MIX of one of the following and a protectant such as chlorothalonil 6F 2.0 to 3.0 pt/A: |                                     |                     |                             |     |     |     |  |  |
| 3   | Proline 480SC                       | 5.7 fl oz/A         | prothioconazole             | 7   | 12  |     |  |  |
| 3   | Procure 480SC                       | 4.0 to 8.0 fl oz/A  | triflumizole                | 0   | 12  | N   |  |  |

Powdery Mildew - continued next page

<sup>&</sup>lt;sup>2</sup>Note: reduced sensitivity of the pathogen to tebuconazole has been found in the Southern U.S.

<sup>&</sup>lt;sup>3</sup>Tank mixes of additives, adjuvants, and/or other products may result in crop injury.

<sup>&</sup>lt;sup>2</sup>The varieties 'Harvest Queen', 'Gold Star', 'Super Star', 'Sweet and Early', and 'Saticoy' are sensitive to mancozeb.

<sup>&</sup>lt;sup>3</sup>Ranman should be tank mixed with an organosilicone surfactant when disease is severe, or a non-ionic surfactant or blend of organosilicone and non-ionic surfactant disease is moderate or light.

#### F. Muskmelons and Mixed Melons

Powdery Mildew - continued

| 3      | Rally 40WSP                 | 2.5 to 5.0 oz/A      | myclobutanil                        | 0 | 24 | N |
|--------|-----------------------------|----------------------|-------------------------------------|---|----|---|
| 3      | tebuconazole 3.6F           | 4.0 to 6.0 fl oz/A   | tebuconazole                        | 7 | 12 | N |
| 3 + 7  | Aprovia Top 1.62EC          | 10.5 to 13.5 fl oz/A | difenoconazole + benzovindiflupyr   | 0 | 12 |   |
| 3      | Rhyme 2.08SC                | 5.0 to 7.0 fl oz/A   | flutriafol                          | 0 | 12 |   |
| 7 + 11 | Pristine 38WG <sup>3</sup>  | 12.5 to 18.5 oz/A    | boscalid + pyraclostrobin           | 0 | 12 |   |
| 3 + 9  | Inspire Super 2.82EW        | 16.0 to 20.0 fl oz/A | difenoconazole + cyprodinil         | 7 | 12 |   |
| P05    | Regalia (OMRI)              | 4.0 qt/A             | Extract of Reynoutria sachalinensis | 0 | 4  |   |
| 39     | Magister 1.6SC <sup>4</sup> | 24.0 to 36.0 fl oz/A | fenazaquin                          | 3 | 12 | Н |
| 7 + 12 | Miravis Prime               | 9.2 to 11.4 fl oz/A  | pydiflumetofen + fludioxonil        | 1 | 12 |   |
| U13    | Gatten 5EC                  | 6.0 to 8.0 fl oz/A   | flutianil                           | 0 | 12 |   |
| U06    | Torino 0.85SC               | 3.4 fl oz/A          | cyflufenamid                        | 0 | 4  |   |

<sup>&</sup>lt;sup>1</sup>Do not mix Vivando with horticultural oils.

### Scab

The fungus that causes Scab typically occurs during periods of cool, wet weather when temperatures are below normal. Rotate away from fields with a history of Scab for at least 2 years.

| Code  | Product Name<br>(*=Restricted Use) | Product Rate    | Active Ingredient(s) | PHI (d) | REI<br>(h) | Bee<br>TR |  |  |
|---|------------------------------------|-----------------|----------------------|---------|------------|-----------|--|--|
| Begin sprays as true leaves form and repeat every 5-7 days: |                                    |                 |                      |         |            |           |  |  |
| M05   | chlorothalonil 6F                  | 2.0 to 3.0 pt/A | chlorothalonil       | 0       | 12         | N         |  |  |

# Viruses

The most prevalent virus in the mid-Atlantic region is **WMV**, followed by **PRSV**, **ZYMV** and **CMV**. Plant fields as far away from existing cucurbit plantings as possible to help reduce the chances of aphid transmission of viruses from existing fields to new fields.

<sup>&</sup>lt;sup>2</sup>A mild yellowing on leaf margins is sometimes seen following application of Luna Experience and Luna Sensation in cucurbits.

<sup>&</sup>lt;sup>3</sup>Tank mixes of additives, adjuvants, and/or other products may result in crop injury.

<sup>&</sup>lt;sup>4</sup>Do not make more than one application per year of Magister.

# Okra

### **Recommended Varieties**

**Note**: Okra is a tropical annual with a wide range of adaptation. However, okra is very sensitive to frost and cold temperatures and should not be planted until soil has warmed in the spring.

| Variety <sup>1</sup> | Hybrid | Height (ft) | Days | Pod Color    |
|----------------------|--------|-------------|------|--------------|
| Candle Fire          | Yes    | 4           | 60   | Red          |
| Carmine Splendor     | Yes    | 4           | 51   | Red          |
| Clemson Spineless 80 | No     | 6           | 55   | Green        |
| Clemson Spineless 99 | No     | 4           | 55   | Green        |
| Jambalaya            | Yes    | 4           | 50   | Dark Green   |
| Red Burgundy         | No     | 4           | 55   | Red-Burgundy |

<sup>&</sup>lt;sup>1</sup>Listed alphabetically.

#### **Recommended Nutrients Based on Soil Tests**

In addition to using the table below, check the suggestions on rate, timing, and placement of nutrients in your soil test report and chapter B Soil and Nutrient Management. Your state's soil test report recommendations and/or your farm's nutrient management plan supersede recommendations found below.

|                     |                      | Soi | l Phospl | norus Le                             | evel | So                      | il Potas | sium Le | vel  |   |
|---------------------|----------------------|-----|----------|--------------------------------------|------|-------------------------|----------|---------|------|---|
|                     |                      | Low | Med      | High                                 | Very | Low                     | Med      | High    | Very |   |
|                     |                      |     |          | (Opt)                                | High |                         |          | (Opt)   | High |   |
| Okra <sup>1,2</sup> | N (lb/A)             |     | $P_2O_5$ | P <sub>2</sub> O <sub>5</sub> (lb/A) |      | K <sub>2</sub> O (lb/A) |          |         |      | <b>Nutrient Timing and Method</b>           |
| OKIA                | 100-150 <sup>1</sup> | 250 | 150      | 100                                  | 0    | 250                     | 150      | 100     | 0    | Total nutrient recommended                  |
|                     | 50-100               | 250 | 150      | 100                                  | 0    | 250                     | 150      | 100     | 0    | Broadcast and disk-in                       |
|                     | 25-50                | 0   | 0        | 0                                    | 0    | 0                       | 0        | 0       | 0    | Sidedress or fertigate 3-4 w after planting |
|                     | 25-50                | 0   | 0        | 0                                    | 0    | 0                       | 0        | 0       | 0    | Sidedress or fertigate 6-8 w after planting |

<sup>&</sup>lt;sup>1</sup>Apply 1-2 lb/A of boron (B) with broadcast fertilizer; see also Table B-7. in chapter B Soil and Nutrient Management.

#### **Seed Treatment**

See Disease Control for seed treatment to prevent disease.

# **Seeding and Spacing**

Field seeding is usually done between May 20 and June 1. Generally, only one planting is made. In northern areas of the region, sow seed in the greenhouse in cell trays in early May and transplant to the field through black plastic mulch on raised beds with drip irrigation in early to mid-June, two rows per bed, 12 inches between plants in the row. For direct seeding, drill seeds \(^{1}4-\frac{1}{2}\) inch deep, 2-4 per ft of row (3-7 lb/A). Thin the plants when they are 5 inches tall to 12-15 inches apart in the row. Space the rows 3-3\frac{1}{2}\) ft apart.

#### **Harvest and Post-Harvest Considerations**

Okra pods usually reach harvesting maturity 4-6 days after the flowers open. At this stage, the pods are 3-3½ inches long, free of excessive fiber and tender. Pick pods at 2-day intervals by snapping off or clipping the pedicel. Avoid bruising pods during harvest. Gloves should be worn to avoid skin reactions to the fine spines on the fruit. Large and undesirable pods should be removed to keep the plant productive over a longer period. Harvested okra should be kept at 50-55°F (10-13°C) and 85-90% relative humidity. Below 50°F, okra pods are subject to chilling injury.

# **Weed Control**

# THE LABEL IS THE LAW-see the Pesticide Use Disclaimer on the first page of chapter F. Recommended Herbicides

**1.** Identify the weeds in each field and select recommended herbicides. More information is available in the "Herbicide Effectiveness on Common Weeds in Vegetables" (Table E-3) in chapter E Pest Management.

<sup>&</sup>lt;sup>2</sup>Apply 25-30 lb/A of sulfur (S) for most soils.

#### F. Okra

2. Minimize herbicide resistance development. Identify the herbicide mode of action group number and follow recommended good management practices; bolded group numbers in tables below are herbicides at higher risk for selecting resistant weed populations. Include non-chemical weed control whenever possible.

| 1. Soil-A  | 1. Soil-Applied (Pre-plant Incorporated or Preemergence)   |                               |                                |                  |    |    |  |  |  |  |
|------------|--|-------------------------------|--------------------------------|------------------|----|----|--|--|--|--|
| Group      | Product Name<br>(*=Restricted Use)   |                               |                                |                  |    |    |  |  |  |  |
| 3          | Treflan 4EC  | 1 to 2 pt/A                   | trifluralin                    | 0.5 to 0.75 lb/A |    | 12 |  |  |  |  |
| -Incorpora | te into 2-3 inches of soil wit   | thin 8 h after application.   |                                |                  |    |    |  |  |  |  |
| -Primarily | controls annual grasses and  | a few broadleaf weeds.        |                                |                  |    |    |  |  |  |  |
| -Do not us | se (or reduce the rate) used v   | when cold, wet soil condition | ns are expected, or crop injur | ry may result.   |    |    |  |  |  |  |
| -Poor inco | -Poor incorporation can reduce overall weed control. Maximum application not addressed on label. |                               |                                |                  |    |    |  |  |  |  |
| 27         | Callisto 4SC   | 6 fl oz/A                     | mesotrione                     | 0.188 lb/A       | 28 | 12 |  |  |  |  |

<sup>-</sup>Use as row-middle or hooded post-directed treatment, but not both.

- -Apply as a band, leaving 1 foot of untreated soil over the seeded row (6" of untreated soil on each side of the row); **do not** apply over the row or severe injury will occur. If replanting, **do not** plant into treated soil.
- -Callisto controls common lambsquarters, pigweeds, as well and many other small-seeded annual broadleaf weeds, but Callisto is weak on ragweed and morningglory species. Apply Treflan 4EC between the rows of mulch to control annual grasses.
- -Crop injury may occur if an organophosphate or carbamate insecticide is applied within 7 days of Callisto.
- -Do not apply more than 1 application of Callisto per crop; do not apply more than 6 fl oz per year as a banded application.

| 2. Poste | 2. Postemergence                   |                 |                   |                        |            |            |  |  |  |  |
|----------|------------------------------------|-----------------|-------------------|------------------------|------------|------------|--|--|--|--|
| Group    | Product Name<br>(*=Restricted Use) | Product Rate    | Active Ingredient | Active Ingredient Rate | PHI<br>(d) | REI<br>(h) |  |  |  |  |
| 1        | Select Max 0.97EC                  | 9 to 16 fl oz/A | clethodim         | 0.07 to 0.125 lb/A     | 3          | 24         |  |  |  |  |
|          | Poast 1.5EC                        | 1 to 1.5 pt/A   | sethoxydim        | 0.2 to 0.3 lb/A        | 14         | 12         |  |  |  |  |

**<sup>-</sup>Select Max**: use nonionic surfactant (NIS) at 0.25% v/v (1 qt/100 gal of spray solution); Poast: Use crop oil concentrate at 1.0% v/v (1.0 gal/100 gal of spray solution).

- -The use of oil concentrate may increase the risk of crop injury when hot or humid conditions prevail. To reduce the risk of crop injury, omit additives or switch to nonionic surfactant (NIS) when grasses are small and soil moisture is adequate.
- -Use lower labeled rates for annual grass control and higher labeled rates for perennial grass control.
- -Yellow nutsedge, wild onion, or broadleaf weeds will not be controlled.
- -Controls many annual and certain perennial grasses, including annual bluegrass. For best results, treat annual grasses when they are actively growing and before tillers are present. Control may be reduced if grasses are large or under hot or dry weather conditions.
- -Repeated applications may be needed to control certain perennial grasses. If repeat applications are necessary, allow 14 days between applications
- -Do not tank mix with or apply within 2 to 3 days of any other pesticide, unless labeled, as this may increase the risk of crop injury or reduce the control of grasses.
- -Do not apply more than 16 fl oz of Select Max in a single application and do not exceed 2 qt/A for the season.
- -Do not apply more than 1.5 pt/A Poast in a single application and do not exceed 5.5 pt/A for the season.

| 22 | Gramoxone SL 2.0* | 1.95 pt/A | paraquat | 0.49 lb/A | 21 | 24 |
|----|-------------------|-----------|----------|-----------|----|----|
|    | Gramoxone SL 3.0* | 1.3 pt/A  |          |           |    |    |

- -Row middles as a shielded application. Include a nonionic surfactant at 0.25% v/v. Use shields or hoods to prevent spray contact with the crop and low spray pressure (maximum of 30 psi) to reduce small droplets that are prone to drift. See the label for additional information and warnings.
- -Rainfastness is 30 min.
- -A maximum of 3 applications per year are allowed.
- -Restricted-use pesticide. Only certified applicators, who successfully complete the paraquat-specific training, can mix, load or apply paraquat. Application of paraquat "under the direct supervision" of a certified applicator is no longer allowed. -Required training link (http://usparaquattraining.com); certified applicators must repeat training every three years.

**27** Callisto 4SC 3.0 fl oz/A **mesotrione** 0.094 lb/A 28 12

- -Use as row-middle or hooded post-directed treatment, but not both.
- -Apply as a direct spray using a hooded sprayer. Okra must be at least 3 inches tall at time of application. -Use a nonionic surfactant at 0.25% v/v (1 qt/100 gal).
- -Set spray equipment to minimize amount of Callisto that comes in contact with okra foliate or crop injury will occur.
- -Callisto controls common lambsquarters, pigweeds, as well and many other small-seeded annual broadleaf weeds, but Callisto is weak on ragweed and morningglory species. Apply Treflan 4EC between the rows of mulch to control annual grasses.
- -Crop injury may occur if an organophosphate or carbamate insecticide is applied within 7 days of Callisto.
- -Rainfastness is 1 h.
- -Do not apply more than 1 application of Callisto per crop; do not apply more than 3 fl oz/A per year as a post-directed application.

| 3. Posth | 3. Postharvest                         |                                 |                   |                        |            |            |  |  |  |  |
|----------|--|---------------------------------|-------------------|------------------------|------------|------------|--|--|--|--|
| Group    | Product Name<br>(*=Restricted Use)     | Product Rate                    | Active Ingredient | Active Ingredient Rate | PHI<br>(d) | REI<br>(h) |  |  |  |  |
| 22       | Gramoxone SL 2.0*<br>Gramoxone SL 3.0* | 2.25 to 3 pt/A<br>1.5 to 2 pt/A | paraquat          | 0.56 to 0.75 lb/A      |            | 24         |  |  |  |  |

- -A Supplemental Label in DE for the use of both Gramoxone formulations for postharvest application to desiccate the crop.
- -Apply after the last harvest for bareground or plasticulture. Always include an adjuvant.
- -Spray coverage is essential for optimum effectiveness. See the label for additional information and warnings. -Rainfastness 30 min. A maximum of 2 applications for crop desiccation are allowed.
- -Restricted-use pesticide. Only certified applicators, who successfully complete the paraquat-specific training, can mix, load or apply paraquat. Application of paraquat "under the direct supervision" of a certified applicator is no longer allowed.
- -Required training link (http://usparaquattraining.com); certified applicators must repeat training every three years.

|       | <b>4. Other Labeled Herbicides</b> These products are labeled but limited local data are available; and/or are labeled but not recommended in our region due to potential crop injury concerns. |               |  |  |  |  |
|-------|---|---------------|--|--|--|--|
| Group | roduct Name (*=Restricted Use) Active Ingredient  |               |  |  |  |  |
| 2     | Sandea  | halosulfuron  |  |  |  |  |
| 5     | Caparol   | prometryn     |  |  |  |  |
| 14    | Aim   | carfentrazone |  |  |  |  |

# **Insect Control**

# THE LABEL IS THE LAW-see the Pesticide Use Disclaimer on the first page of chapter F. Recommended Insecticides

# **Aphids**

Cotton/melon aphids and green peach aphids (GPA) are most common on okra. In the summer, GPA winged females can produce numerous pale yellow or pink colored live young (nymphs). GPA are larger than cotton/melon aphids. Cotton/melon aphids are yellow. Tremendous numbers of aphids can build up on the undersides of leaves and on pods often following pyrethroid insecticide applications. Aphids are sucking insects that excrete a sugary, sticky substance ("honeydew") that can coat fruit and cause growth of black sooty mold fungus. Both honeydew and mold can hurt marketability. Predators and parasitoids (braconid wasps) often can keep aphid populations below damaging levels. Broad-spectrum insecticides, like pyrethroids, destroy these natural enemies. Preserve natural enemies by using selective insecticides whenever possible. Sample plants for aphids as well as the presence of natural enemy species. Spray only when aphid densities appear to be increasing in the absence of predators.

| Group  | Product Name<br>(*=Restricted Use)                | Product Rate         | Active Ingredient(s)         | PHI (d) | REI<br>(h) | Bee<br>TR |
|--------|---|----------------------|------------------------------|---------|------------|-----------|
| 1B     | Malathion 57 EC                                   | 1.5 pt/A             | malathion                    | 1       | 12         | Н         |
| 4A     | Admire Pro  | 7.0 to 14.0 fl oz/A  | imidacloprid - soil          | 21      | 12         | Н         |
| 4A     | Admire Pro  | 1.3 to 2.2 fl oz/A   | imidacloprid - foliar        | 0       | 12         | Н         |
| 4A     | Assail 30SG                                       | 2.0 to 4.0 oz/A      | acetamiprid                  | 7       | 12         | M         |
| 4A+3A  | Savoy EC*   | 4.9 to 9.6 fl oz/A   | acetamiprid + bifenthrin     | 7       | 12         | Н         |
| 4C     | Closer SC   | 1.5 to 2.0 fl oz/A   | sulfoxaflor                  | 1       | 12         | Н         |
| 4C     | Transform WG                                      | 0.75 to 1.0 oz/A     | sulfoxaflor                  | 1       | 24         | Н         |
| 4D     | Sivanto Prime or 200SL (except green peach aphid) | 21.0 to 28.0 fl oz/A | flupyradifurone - soil       | 45      | 4          | M         |
| 4D     | Sivanto Prime or 200SL                            | 7.0 to 14.0 fl oz/A  | flupyradifurone - foliar     | 1       | 4          | M         |
| 9B     | PQZ   | 2.4 to 3.2 fl oz/A   | pyrifluquinazon              | 1       | 12         | L         |
| 9D     | Sefina  | 3.0 fl oz/A          | afidopyropen                 | 0       | 12         | L         |
| 21A    | Torac   | 17.0 to 21.0 fl oz/A | tolfenpyrad                  | 1       | 12         | Н         |
| 23     | Movento   | 4.0 to 5.0 fl oz/A   | spirotetramat                | 1       | 24         | L         |
| 23+7C  | Senstar   | 8.0 to 10.0 fl oz/A  | spirotetramat + pyriproxyfen | 1       | 24         | L         |
| 28     | Exirel <sup>1</sup> (GPA and potato aphid)        | 13.5 to 20.5 fl oz/A | cyantraniliprole             | 1       | 12         | Н         |
| 28 + 6 | Minecto Pro* (GPA and potato aphid)               | 10.0 fl oz/A         | cyantraniliprole + abamectin | 7       | 12         | Н         |
| 29     | Beleaf 50SG                                       | 2.8 to 4.3 oz/A      | flonicamid                   | 0       | 12         | L         |

<sup>&</sup>lt;sup>1</sup> For best performance, use an adjuvant

# Corn Earworm, Armyworm, European Corn Borer and Other Lepidopteran "Worm" Pests

Corn Earworm (CEW) is a lepidopteran pest of okra that appears when moths emerge from drying field corn. Moths lay a single egg on a leaf. Larvae vary in color (yellow, brown, green or red) but display longitudinal light-colored stripes and black dots from which hair grow. CEW larvae can be distinguished from other larvae due to the presence of hair on their body. Larvae will attack fruit almost immediately following their emergence. Scouting for signs of their presence is necessary. Pheromone traps can also be used to determine periods of moth activity.

| Apply one | of the following formulations:    |                           |                                       |     |              |     |
|-----------|-----------------------------------|---------------------------|---------------------------------------|-----|--------------|-----|
| Group     | Product Name                      | Product Rate              | Active Ingredient(s)                  | PHI | REI          | Bee |
| -         | (*=Restricted Use)                |                           |                                       | (d) | ( <b>h</b> ) | TR  |
| 1A        | Sevin XLR Plus (CEW only)         | 1.0 to 1.5 qt/A           | carbaryl                              | 3   | 12           | Н   |
| 3A        | Pyrethroid insecticides registere | ed for use on Okra: see t | able at the end of Insect Control.    |     |              |     |
| 5         | Entrust SC (OMRI)                 | 3.0 to 8.0 fl oz/A        | spinosad                              | 1   | 4            | M   |
| 5         | Radiant SC                        | 5.0 to 10.0 fl oz/A       | spinetoram                            | 1   | 4            | M   |
| 6         | Proclaim 5SG*                     | 2.4 to 4.8 oz/A           | emamectin benzoate                    | 7   | 12           | Н   |
| 11A       | Dipel DF, others (OMRI)           | 0.5 to 2.0 lb/A           | Bacillus thuringiensis kurstaki       | 0   | 4            | N   |
| 11A       | XenTari (OMRI)                    | 0.5 to 2.0 lb/A           | Bacillus thuringiensis aizawai        | 0   | 4            | N   |
| 15        | Rimon 0.83EC                      | 9.0 to 12.0 fl oz/A       | novaluron                             | 1   | 12           | M   |
| 22        | Avaunt 30WDG                      | 3.5 oz/A                  | indoxacarb                            | 3   | 12           | Н   |
| 22        | Avaunt eVo                        | 3.5 to 6.0 oz/A           | indoxacarb                            | 3   | 12           | Н   |
| 28        | Coragen 1.67SC                    | 3.5 to 7.5 fl oz/A        | chlorantraniliprole - soil and foliar | 1   | 4            | L   |
| 28        | Exirel                            | 7.0 to 13.5 fl oz/A       | cyantraniliprole                      | 1   | 12           | Н   |
| 28        | Verimark                          | 5.0 to 13.5 fl oz/A       | cyantraniliprole - soil               | 1   | 4            | Н   |
| 28        | Harvanta 50SL                     | 10.9 to 16.4 fl oz/A      | cyclaniliprole                        | 1   | 4            | Н   |
| 28 + 6    | Minecto Pro*                      | 5.5 to 10.0 fl oz/A       | cyantraniliprole + abamectin          | 7   | 12           | Н   |

# Japanese beetles

Adult Japanese beetles emerge in June and can cause substantial feeding damage on okra leaves. They skeletonize leaves leaving a lace-like appearance.

| Apply one of the following formulations: |                                   |   |                      |     |            |     |  |  |
|--|-----------------------------------|---|----------------------|-----|------------|-----|--|--|
| Group                                    | Product Name                      | Product Rate  | Active Ingredient(s) | PHI | REI        | Bee |  |  |
|  | (*=Restricted Use)                |   |                      | (d) | <b>(h)</b> | TR  |  |  |
| 1B                                       | Malathion 57 EC                   | 1.5 pt/A  | malathion            | 1   | 12         | Н   |  |  |
| 3A                                       | Pyrethroid insecticides registere | Pyrethroid insecticides registered for use on Okra: see table at the end of Insect Control. |                      |     |            |     |  |  |

#### Stink Bugs

Multiple species may damage fruit including brown and green stink bugs, and the invasive brown marmorated stink bug (BMSB). Stink bugs have a characteristic shield shape, a triangle on their thorax, are approximately 0.5 inch long and can emit a foul odor when disturbed. BMSB can be distinguished from the native brown stink bug by the white stripes on the antennae. BMSB nymphs have characteristic black and white striped legs and a dark colored or dark and white body, depending on the instar or stage of development. Stink bug eggs are in masses, barrel shaped and cream to greenish colored. Both nymphs and adults remove fluid from the fruit tissue, leaving a conspicuous white "halo" or discoloration on the surface. BMSB feeding injury can be significantly more severe than that of other species. Growers should scout for their presence on plants and initiate weekly spays if observed.

| Apply one of the following formulations: |                                   |                           |                                   |     |              |     |  |  |  |
|--|-----------------------------------|---------------------------|-----------------------------------|-----|--------------|-----|--|--|--|
| Group                                    | Product Name                      | Product Rate              | Active Ingredient(s)              | PHI | REI          | Bee |  |  |  |
| _  | (*=Restricted Use)                |                           | _                                 | (d) | ( <b>h</b> ) | TR  |  |  |  |
| 3A                                       | Pyrethroid insecticides registere | d for use on Okra: see ta | ble at the end of Insect Control. |     |              |     |  |  |  |

#### Whiteflies

Whiteflies can be found on the underside of leaves where they aggregate in numbers. When disturbed, the white, tiny moth-like adults will fly off but quickly return to the plant. Nymphs and adults feed by removing fluids from plant material, creating stippling, yellowing and distortion of the leaves. Whiteflies also secrete honeydew, leaving a conspicuous sticky, shiny appearance to the plant during times of heavy infestation. (*continued next page*)

Whiteflies - continued

| Apply on | e of the following formulation     | ons:                 |                                 | •          | •          |           |
|----------|------------------------------------|----------------------|---------------------------------|------------|------------|-----------|
| Group    | Product Name<br>(*=Restricted Use) | Product Rate         | Active Ingredient(s)            | PHI<br>(d) | REI<br>(h) | Bee<br>TR |
| 4A       | Admire Pro                         | 7.0 to 14.0 fl oz/A  | imidacloprid - soil             | 21         | 12         | Н         |
| 4A       | Admire Pro                         | 1.3 to 2.2 fl oz/A   | imidacloprid - foliar           | 0          | 12         | Н         |
| 4A       | Assail 30SG                        | 2.5 to 4.0 oz/A      | acetamiprid                     | 7          | 12         | M         |
| 4A + 3A  | Savoy EC*                          | 6.0 to 9.6 fl oz/A   | acetamiprid + bifenthrin        | 7          | 12         | Н         |
| 4C       | Closer SC                          | 4.25 to 4.5 fl oz/A  | sulfoxaflor                     | 1          | 12         | Н         |
| 4C       | Transform WG                       | 2.0 to 2.25 oz/A     | sulfoxaflor                     | 1          | 24         | Н         |
| 4D       | Sivanto Prime or 200SL             | 21.0 to 28.0 fl oz/A | flupyradifurone - soil          | 45         | 4          | M         |
| 4D       | Sivanto Prime or 200SL             | 10.5 to 14.0 fl oz/A | flupyradifurone - <b>foliar</b> | 1          | 4          | M         |
| 7C       | Knack                              | 8.0 to 10.0 fl oz/A  | pyriproxyfen                    | 1          | 12         | L         |
| 9B       | PQZ                                | 2.4 to 3.2 fl oz/A   | pyrifluquinazon                 | 1          | 12         | L         |
| 9D       | Sefina                             | 14.0 fl oz/A         | afidopyropen                    | 0          | 12         | L         |
| 15       | Rimon 0.83EC                       | 12.0 fl oz/A         | novaluron                       | 1          | 12         | M         |
| 16       | Courier SC                         | 9.0 to 13.6 fl oz/A  | buprofezin                      | 1          | 12         | L         |
| 21A      | Portal                             | 2.0 pt/A             | fenpyroximate                   | 1          | 12         | L         |
| 23       | Movento                            | 4.0 to 5.0 fl oz/A   | spirotetramat                   | 1          | 24         | L         |
| 23 + 7 C | Senstar                            | 8.0 to 10.0 fl oz/A  | spirotetramat + pyriproxyfen    | 1          | 24         | L         |
| 28 + 6   | Minecto Pro*                       | 10.0 fl oz/A         | cyantraniliprole + abamectin    | 7          | 12         | Н         |

| Group 3A Pyrethro  | Group 3A Pyrethroid Insecticides Registered for Use on Okra |  |         |            |           |  |  |  |  |  |
|--|---|--|---------|------------|-----------|--|--|--|--|--|
| Apply one of the following formulations (check if the product label lists the insect you intend to spray; the label is the law): |   |  |         |            |           |  |  |  |  |  |
| Product Name<br>(*=Restricted Use)   | Product Rate  | Active Ingredient(s)                                 | PHI (d) | REI<br>(h) | Bee<br>TR |  |  |  |  |  |
| Brigade 2EC*, others   | 2.1 to 6.4 fl oz/A  | bifenthrin   | 7       | 12         | Н         |  |  |  |  |  |
| Capture LFR*   | 3.4 to 8.5 fl oz/A  | bifenthrin   | 7       | 12         | Н         |  |  |  |  |  |
| Declare*   | 0.77 to 1.54 fl oz/A  | gamma-cyhalothrin                                    | 5       | 24         | Н         |  |  |  |  |  |
| Hero EW*   | 4.0 to 13.0 fl oz/A   | zeta-cypermethrin + bifenthrin                       | 7       | 12         | Н         |  |  |  |  |  |
| Mustang Maxx*  | 2.24 to 4.0 fl oz/A   | zeta-cypermethrin                                    | 1       | 12         | Н         |  |  |  |  |  |
| Combo products containing  | a pyrethroid  | •  |         |            |           |  |  |  |  |  |
| Brigadier*   | 3.8 to 9.85 fl oz/A   | bifenthrin + imidacloprid (Group 4A) - <b>foliar</b> | 7       | 12         | Н         |  |  |  |  |  |
| Savoy EC*  | 4.9 to 9.6 fl oz/A  | bifenthrin + acetamiprid (Group 4A)                  | 7       | 12         | Н         |  |  |  |  |  |

# **Disease Control**

# THE LABEL IS THE LAW-see the Pesticide Use Disclaimer on the first page of chapter F. Recommended Fungicides

# **Nematode Control**

Okra roots are very susceptible to the damage caused by root knot and sting nematodes.

See also sections E 1.5. Soil Fumigation and E 1.6. Nematode Control.

Use the fumigants listed in section E 1.5. or the nematicide in the table below. Consult the label.

| Code      | Product Name<br>(*=Restricted Use)                | Product Rate    | Active Ingredient(s) | PHI<br>(d) | REI<br>(h) | Bee<br>TR |  |  |  |  |
|-----------|---|-----------------|----------------------|------------|------------|-----------|--|--|--|--|
| Incorpora | Incorporate or drip-apply 7 days before planting: |                 |                      |            |            |           |  |  |  |  |
|           | Nimitz 4EC  | 3.5 to 5.0 pt/A | fluensulfone         | n/a        | 12         | N         |  |  |  |  |

# **Seed Treatment**

Use Thiram 480DP at 3.0 to 4.0 oz/100 lb of seed (2/3 tsp/lb) plus Apron XL (0.32 to 0.64 fl oz/100 lb of seed) for improved germination and stand.

#### F. Okra

# Damping-off caused by Rhizoctonia

For control of seedling root rot and basal stem rot apply the following fungicide:

| Code | Product Name<br>(*=Restricted Use) | Product Rate                   | Active Ingredient(s) | PHI<br>(d) | REI<br>(h) | Bee<br>TR |
|------|------------------------------------|--------------------------------|----------------------|------------|------------|-----------|
| 11   | azoxystrobin 2.08F                 | 0.40 to 0.80 fl oz/1000 row ft | azoxystrobin         | 0          | 4          | N         |

# **Fungal Diseases**

# Fruit Rot (Choanephora)

Choanephora is a soil-borne fungal disease, which attacks senescent blossoms and fruit. There are no fungicides labeled for Choanephora control. Improving air circulation is the only effective means of reducing the chances for Choanephora development. In extreme cases, growers may remove the lower juvenile leaves to improve air circulation.

#### **Fusarium and Verticillium Wilts**

Rotate with non-solanaceous crops and avoid planting in fields with a history of either disease. If rotation is not an option, soil fumigation will help reduce soil population of causal agents. Use the fumigants listed in section E 1.5. Soil Fumigation. If fumigation with synthetic chemicals is not possible, biofumigation with mustard or anaerobic soil disinfestation (ASD) should be helpful. Raising transplants in beneficial microbes such as TerraGrow inoculated growing mix followed by planting in ASD soil can significantly lower the disease severity.

Cercospora Leaf Spot and Powdery Mildew

| Code      | Product Name  | Product Rate        | Active Ingredient(s) | PHI | REI          | Bee |  |  |  |  |
|-----------|---|---------------------|----------------------|-----|--------------|-----|--|--|--|--|
|           | (*=Restricted Use)  |                     |                      | (d) | ( <b>h</b> ) | TR  |  |  |  |  |
| Rotate th | Rotate the following every 7 d as long as weather conditions favor disease development: |                     |                      |     |              |     |  |  |  |  |
| M01       | copper (OMRI)1  | at labeled rates    | copper               | 0   | 48           | N   |  |  |  |  |
| M05       | chlorothalonil 6F <sup>2</sup>  | 1.5 pt/A            | chlorothalonil       | 7   | 12           | N   |  |  |  |  |
| 3         | tebuconazole 3.6F <sup>3</sup>  | 4.0 to 6.0 fl oz/A  | tebuconazole         | 4   | 12           | N   |  |  |  |  |
| 11        | azoxystrobin 2.08F4   | 6.0 to 15.5 fl oz/A | azoxystrobin         | 0   | 4            | N   |  |  |  |  |

<sup>&</sup>lt;sup>1</sup>There are several OMRI listed copper-based products; see labels for specifics. Copper applications for bacterial disease control may help suppress some fungal pathogens in organic production systems.

<sup>&</sup>lt;sup>2</sup> Cercospora and Powdery Mildew.

<sup>&</sup>lt;sup>3</sup> Cercospora only.

<sup>&</sup>lt;sup>4</sup> Powdery Mildew only.

# **Onions**

**Recommended Bulbing Onion Varieties** 

| Type              | Variety <sup>1</sup> | Hybrid | Days <sup>2</sup> | Description <sup>3</sup> | Color  | Storage      | Method <sup>4</sup> | Size <sup>5</sup> |
|-------------------|----------------------|--------|-------------------|--------------------------|--------|--------------|---------------------|-------------------|
| Long Day          | Blush                | Yes    | 107               | Sweet Spanish            | Pink   | Medium       | TP                  | L                 |
| (direct seeded or | Braddock             | Yes    | 107               | Storage LD N             | Yellow | Long         | DS, TP              | L                 |
| transplanted in   | Bradley              | Yes    | 118               | Storage LD Sp            | Yellow | Long         | DS, TP              | L                 |
| early spring)     | Delgado              | Yes    | 118               | Storage LD Sp            | Yellow | Long         | DS, TP              | M-L               |
|                   | Dulce Reina          | Yes    | 120               | Sweet Spanish            | Yellow | Medium       | TP                  | L                 |
|                   | Ebenezer             | No     | 120               | Storage LD               | Yellow | Long         | Sets                | M-L               |
|                   | Legend               | Yes    | 120               | Storage LD Sp            | Yellow | Long         | DS, TP              | L                 |
|                   | Red Sky              | Yes    | 110               | Storage LD               | Red    | Long         | DS, TP              | L                 |
|                   | Redwing              | Yes    | 110               | Storage LD Sp            | Red    | Long         | DS, TP              | M-L               |
|                   | Safrane              | Yes    | 106               | Storage LD N             | Yellow | Long         | DS, TP              | M                 |
|                   | Scout                | Yes    | 118               | Sweet Spanish            | Yellow | Medium       | TP                  | VL                |
|                   | Sedona               | Yes    | 120               | Storage LD Sp            | Yellow | Long         | DS, TP              | L                 |
|                   | Talon                | Yes    | 110               | Storage LD Sp            | Yellow | Long         | DS, TP              | L                 |
| Intermediate      | Candy                | Yes    | 95                | Sweet Spanish            | Yellow | Very Short   | TP                  | VL                |
| Day               | Expression           | Yes    | 98                | Sweet Spanish            | Yellow | Short        | TP                  | L                 |
| (normally         | Highlander           | Yes    | 90                | Sweet Spanish            | Yellow | Short/Medium | TP                  | L                 |
| early spring      | Great Western        | Yes    | 110               | Sweet Spanish            | Yellow | Medium       | TP                  | L                 |
| transplanted)     | Great White          | Yes    | 103               | Sweet Spanish            | White  | Medium       | TP                  | L                 |
|                   | Sierra Blanca        | Yes    | 100               | Sweet Spanish            | White  | Short        | TP                  | L                 |
|                   | Spanish Medallion    | Yes    | 110               | Sweet Spanish            | Yellow | Medium       | TP                  | VL                |
| Overwinter        | Bridger              | Yes    | n/a               | Storage                  | Yellow | Medium       | DS, TP              | M-L               |
| (direct seeded in | T-420                | Yes    | n/a               | Storage                  | Yellow | Long         | DS                  | M-L               |
| later summer)     | T-448                | Yes    | n/a               | Storage                  | Yellow | Medium       | DS, TP              | L                 |

<sup>&</sup>lt;sup>1</sup>Listed alphabetically within type. <sup>2</sup>Days to maturity; n/a=not available. <sup>3</sup>Storage=long keeping types; LD=Long Day; Sp=Spanish type; N=Northern type; Sweet Spanish=short keeping softer scale sweet types. <sup>4</sup>DS=Direct Seeded, TP=Transplanted. <sup>5</sup>M=Medium, L=Large, VL=Very Large.

**Recommended Green or Bunching Onions (Scallions) Varieties** 

| Variety                       | <b>Production Method</b>  | Variety <sup>1</sup>      | <b>Production Method</b> |
|-------------------------------|---------------------------|---------------------------|--------------------------|
| Evergreen Long White Bunching | Overwinter                | Nabechan                  | Summer                   |
| Feast                         | Summer                    | Parade                    | Summer                   |
| Green Banner                  | Fall, Overwinter, Spring, | Southport White Globe     | Overwinter               |
|                               | Summer                    | Tokyo Long White Bunching | Summer                   |
| Guardsman                     | Spring-Summer             | White Gem                 | Summer-Fall              |
| Ishikura Improved             | Summer                    | White Sweet Spanish       | Spring-summer            |

<sup>&</sup>lt;sup>1</sup>Listed alphabetically.

# **Recommended Nutrients Based on Soil Tests**

In addition to using the table below, check the suggestions on rate, timing, and placement of nutrients in your soil test report and chapter B Soil and Nutrient Management. Your state's soil test report recommendations and/or your farm's nutrient management plan supersede recommendations found below.

|                       |          | Soil Pl                              | hosphor | us Level |         | Soil Po                 | otassium | Level |         |                                    |
|-----------------------|----------|--------------------------------------|---------|----------|---------|-------------------------|----------|-------|---------|------------------------------------|
| Onions <sup>1,2</sup> |          | Low                                  | Med     | High     | Very    | Low                     | Med      | High  | Very    |                                    |
| Omons                 |          |                                      |         | (Opt)    | High    |                         |          | (Opt) | High    |                                    |
|                       | N (lb/A) | P <sub>2</sub> O <sub>5</sub> (lb/A) |         |          |         | K <sub>2</sub> O (lb/A) |          |       |         | Nutrient Timing and Method         |
|                       | 75-100   | 200                                  | 100     | 50       | $0^{3}$ | 200                     | 100      | 50    | $0^{3}$ | Total nutrient recommended         |
| <b>Bulb Onions</b>    | 50-75    | 200                                  | 100     | 50       | $0^{3}$ | 200                     | 100      | 50    | $0^{3}$ | Broadcast and disk-in              |
|                       | 25-50    | 0                                    | 0       | 0        | 0       | 0                       | 0        | 0     | 0       | Sidedress 4-5 weeks after planting |
|                       | 150-200  | 200                                  | 100     | 50       | $0^{3}$ | 200                     | 100      | 50    | $0^{3}$ | Total nutrient recommended         |
| Green Onions          | 50-75    | 200                                  | 100     | 50       | $0^{3}$ | 200                     | 100      | 50    | $0^{3}$ | Broadcast and disk-in              |
| Green Onlons          | 50       | 0                                    | 0       | 0        | 0       | 0                       | 0        | 0     | 0       | Sidedress 4-5 weeks after planting |
|                       | 50       | 0                                    | 0       | 0        | 0       | 0                       | 0        | 0     | 0       | Sidedress 3-4 weeks before harvest |

 $<sup>^{1}</sup>$ Apply 1-2 lb/A of boron (B) with broadcast fertilizer; see also Table B-7. in chapter B Soil and Nutrient Management.  $^{2}$ For sweet onions avoid sulfur applications. For other onions apply 20-30 lb/A of sulfur (S) for most soils.  $^{3}$ In VA, crop replacement values of 25 lb/A of P<sub>2</sub>O<sub>5</sub> and 25 lb/A of K<sub>2</sub>O are recommended on soils testing Very High.

# **Seed Treatment**

Buy commercial fungicide treated seed, if available. See Disease Control below.

## **Planting and Seeding Dates**

For dry bulb onions, sets or seeds can be planted as soon as soil conditions are favorable in the spring; transplants can be planted March 20 to April 1. For bunching onions, seeds can be planted as soon as soil conditions are favorable in the spring; successive plantings can be made through the summer. For PA growers, the Simply Sweet Onion<sup>TM</sup> branding program is an option. Visit <a href="https://www.pvga.org/services/pennsylvanias-simply-sweet-onion/">https://www.pvga.org/services/pennsylvanias-simply-sweet-onion/</a> and/or contact the PA Vegetable Growers Association for more information (717-694-3596 or <a href="pvga@pvga.org">pvga@pvga.org</a>).

# **Transplant Production**

Produce onion transplants in cell trays. For sweet Spanish transplants, the recommended maximum cell size is 338 cells per tray. Grow transplants 10-12 weeks and maintain a plant height of 4 inches by trimming the plants with a sharp clean blade.

# **Spacing**

For dry bulb onions, space rows 24 inches apart. Space 8-9 sets per ft (24 bushels/A). For large Spanish onions, space sets 4-5 inches apart and seeds ½-2 inches in row (2 lb/A using split shoe). For bunching onions, space rows 12-16 inches apart; space seed ½-1½ inches apart (7-10 lb/A). Plant seed ½-¾ inch deep except on muck soils. On muck soils plant seed ½-1 inch deep. Place sets 1-1½ inches deep.

#### **Plasticulture**

For sweet Spanish onion, plasticulture has resulted in consistent high quality, large-sized bulb onions. Raised beds (6-8 inches high) are generally placed on 72-78-inch centers (66-inch centers if equipment is adjustable and soil friable). Transplant on 6 x 6 inch spacing with 4 rows across a 28-30-inch-wide raised bed. Two drip irrigation lines are placed in the bed between each of the outer 2 rows of transplants to maintain adequate soil moisture for sizing onion bulbs and producing a sweet taste.

Broadcast 2/3 of the recommended N prior to making raised beds and laying plastic and 1/3 through the drip irrigation system. Apply P and K as well as any magnesium or calcium based on soil test results prior to making the beds with plastic mulch and drip tape. If top growth appears chlorotic (yellow) or stunted, a tissue test analysis is recommended to make corrective measures before onions initiate bulb enlargement. Avoid using sulfur containing fertilizers. While some sulfate is required for optimum plant growth, soil sulfur levels should be less than 20 ppm, since high soil sulfur increases the pungency of onion bulbs by increasing pyruvic acid levels.

Onions are shallow-rooted, and unless moisture supply is constant, they bulb early and produce small bulbs. To minimize leaching of nitrogen from the root zone, light, frequent irrigations should be used when onions are small (3 to 5 applications of 1.5-2 inches of water/week are recommended). Soil type does not affect the total amount of water needed but does dictate the frequency of application. Lighter soils need more frequent applications, but less water applied per application. Irrigation should thoroughly wet the soil to a depth of 18 inches. Stop watering after bulbs have reached full size, and tops have begun to fall.

#### Cultivation

For bunching onions, hill 1-2 inches to ensure white bases.

### **Harvest and Post-Harvest Considerations**

<u>Bulb Onions</u>: Start harvesting when at least 50% of tops have fallen. Tops of some Sweet Spanish cultivars may not fall at maturity and bulbs must be checked for desired size before harvesting. Pull bulbs by hand or undercut them without damaging their base. In plasticulture, pull bulbs through existing holes in the plastic. Under dry conditions, lay bulbs on the soil or mulch surface for 3 days. If rain is predicted, cut the tops (leaving 1.5-inch necks; shorter necks increase the risk of disease) and place bulbs in potato burlap bags or bulk bins. Place burlap bags in a greenhouse or high tunnel for 5-7 days; cover burlap with sheets of row cover material to reduce/eliminate sunburn. Place bulk bins in a room with high air flow and controlled heat source (maximum drying temperature 90°F or 32°C). Keep in dryer at moderate heat for at least 48 hours. Check randomly selected onions for dryness of the neck surface paper. For storage of sweet onion (up to 2 months), maintain cool temperatures (38-45°F, 3-7°C), low relative humidity (75-85%) and active air movement.

For storage-type onions, bulbs are undercut, and after an appropriate time, lifted and windrowed for field curing. Rod-weeder diggers and knife undercutters are commonly used. Tops may be left on to prevent sunscald or removed by hand or machine in the windrowing operation. With good air movement and proper placement, onions store best with tops on. However, this may complicate removal from storage and cause extra handling at packing.

Onions should be adequately cured in the field, in open sheds, or by forced air. In the field or in open sheds, this may require 2-4 weeks, depending on the weather. The best skin color develops between 75-90°F (24-32°C) and 60-75% relative humidity. The most common curing method is forced ventilation in storage. Heated air (75-85°F, 24-29°C) is blown through onions at a rate of 2 cubic feet per minute (CFM). Onions are considered cured when the neck is tight, and the outer scales are dry and brittle. This condition is reached after a 3-5% weight loss. If not adequately cured, stored onions are likely to decay.

Onions that are marketed in late spring are often stored refrigerated. Onions should be placed in cold storage immediately after curing. At 32°F (0°C) and with enough air circulation, onions that were cured well will stay dormant and reasonably free from decay for 6-8 months.

Green Onions and Scallions: Harvest should begin when the base is ¼-½ inch in diameter. Semi-bulbing types will be slightly enlarged (up to 1 inch) at the base. Hand pull and bunch with 6-9 onions, or ¼ lb, held together with rubber bands. Pulling is usually done without undercutting and bunching is usually done in the field. Field boxes are moved to packing areas within 2-3 hours after harvesting. It is recommended that bunched green onions are run through a washer/cooler machine with wash water temperatures of 33-35°F (1-2°C). Green tops are usually trimmed to 12 inches. Harvested onions may be bunched in the packing shed. Chilled wash water removes field and ambient heat and then the onions are immediately packed in waxed boxes. Hold green onions at 32°F and 95-100% relative humidity. Green onions are normally marketed promptly but can be stored 3-4 weeks at 32°F if moisture loss is prevented. Crushed ice or packaging in perforated polyethylene film aids in preventing moisture loss.

# **Weed Control**

# THE LABEL IS THE LAW-see the Pesticide Use Disclaimer on the first page of chapter F. Recommended Herbicides

- **1.** Identify the weeds in each field and select recommended herbicides. More information is available in the "Herbicide Effectiveness on Common Weeds in Vegetables" (Table E-3) in chapter E Pest Management.
- 2. Minimize herbicide resistance development. Identify the herbicide mode of action group number and follow recommended good management practices; bolded group numbers in tables below are herbicides at higher risk for selecting resistant weed populations. Include non-chemical weed control whenever possible.

|            | 0  |                                |                                 |                               |            |            |  |  |  |  |
|------------|--|--------------------------------|---------------------------------|-------------------------------|------------|------------|--|--|--|--|
| 1.a. Soil  | 1.a. Soil-Applied (Pre-plant Incorporated or Preemergence) |                                |                                 |                               |            |            |  |  |  |  |
| Group      | Product Name<br>(*=Restricted Use)                         | Product Rate                   | Active Ingredient               | Active Ingredient Rate        | PHI<br>(d) | REI<br>(h) |  |  |  |  |
| 3          | Dacthal 6F   | 6 to 14 pt/A                   | DCPA                            | 4.5 to 10.5 lb/A              |            | 12         |  |  |  |  |
|            | Dacthal W-75   | 6 to 14 lb/A                   |                                 |                               |            |            |  |  |  |  |
| -Bulb onio | ons and green onions. App                                  | ly at time of seeding or imm   | ediately after planting sets. I | Labeled for applications dire | ctly ove   | r          |  |  |  |  |
| transplan  | ts without crop damage. A s                                | econd application may be no    | eeded for longer season seed    | onions; but will not control  | emerge     | d          |  |  |  |  |
| weeds. Pr  | rimarily controls annual gras                              | sses and a few broadleaf wee   | eds, including common purs      | lane.                         |            |            |  |  |  |  |
| -Results h | ave been most consistent wh                                | nen used in fields with coarse | e-textured soils low in organ   | ic matter, and when the app   | lication   | is         |  |  |  |  |
| followed   | by rainfall or irrigation. Ma                              | ximum application not addre    | essed on label.                 |                               |            |            |  |  |  |  |

3 Prowl H2O 3.8CS 2 pt/A **pendimethalin** 0.95 lb/A 30 24 -**Labeled for green onions**. Apply at time of seeding or postemergence. Do not apply preemergence to onions planted on mineral soils

with less than 3% organic matter or injury may occur. Onion seed must be fully covered by soil, injury may occur if seed is exposed. Prowl H2O can be applied directly over emerged plants with 2 to 3 true leaves without crop damage.

-If sequential applications are made, allow 30 days between applications.

-Prowl will not control emerged weeds, only provides residual control; controls most annual grasses and certain broadleaf weeds.

**-Do not** apply more than 2 pt/A per application; and **do not** apply more than 4 pt/A per season.

| 20 2200 4 | 3 pr. j 111010 tilall 2 pt. 11 pol tap | prication, and accurating | more than . part per season | •        |    |    |
|-----------|--|---------------------------|-----------------------------|----------|----|----|
| 3         | Prowl 3.3EC                            | 4.8 pt/A                  | pendimethalin               | 1.9 lb/A | 45 | 24 |
|           | Prowl H2O 3.8CS                        | 4 pt/A                    |                             |          |    |    |

-Bulb onions grown on muck soils only. Apply from preemergence through 9 true leaf stage; crop safety is greater if application is delayed to loop stage. If irrigating, **do not** apply more than 0.5 inches of water until loop stage, **do not** apply more than 0.5 inches of water until loop stage. -Prowl will not control emerged weeds, only provides residual control. Controls most annual grasses and certain broadleaf weeds. -Do not apply more than 14.4 pt/A per season of Prowl 3.8EC, or more than 12.6 pt/A per season of Prowl H2O.

#### F. Onions

1.a. Soil-Applied (Pre-plant Incorporated or Preemergence) - continued

| 8 | Prefar 4E | 5 to 6 qt/A | bensulide | 5 to 6 lb/A | <br>12 |
|---|-----------|-------------|-----------|-------------|--------|

-Bulb onions only. Labeled for pre-plant incorporated or preemergence applications; do not incorporate more than 2 inches deep (1 inch is optimum). If applied preemergence, irrigate within 36 h of application with ½ inch of water; if not incorporated with irrigation or rainfall within 36 h, weed control maybe reduced. -Provides control/suppression of some annual grass weeds and some broadleaves including pigweeds, purslane, and lambsquarters. -Do not apply more than 6 lb ai/A per season.

# 1.b. Post-Transplant Application / Preemergence Control

| Group | Product Name<br>(*=Restricted Use) | Product Rate                       | Active Ingredient | Active Ingredient Rate | PHI<br>(d) | REI<br>(h) |
|-------|------------------------------------|------------------------------------|-------------------|------------------------|------------|------------|
| 3     | Prowl 3.3EC<br>Prowl H2O 3.8CS     | 1.8 to 3.6 pt/A<br>1.5 to 3.2 pt/A | pendimethalin     | 0.7 to 1.5 lb/A        | 45         | 24         |

-Bulb onions only. Apply directly over emerged onions with 2 to 9 true leaves. If sequential applications are made, allow 30 days between applications. -Prowl will not control emerged weeds, only provides residual control; controls most annual grasses and certain broadleaf weeds. -Do not apply more than 3.6 pt/A per season of Prowl 3.8EC, or more than 3.2 pt/A per season of Prowl H2O.

- Dual Magnum 7.62E 0.67 to 1.33 pt/A s-metolachlor 0.0.64 to 1.27 lb/A 21/6 0

  -A Special Local Needs Label 24(c) has been approved for the use of Dual Magnum 7.62E to control weeds in dry bulb onions in NJ and PA and in green onions in NJ (NJ expires 1/30/2022; PA expires 4/28/2023). The use of this product is legal ONLY if a
- waiver of liability has been completed (see <a href="www.syngenta-us.com/labels/indemnified-label-login">www.syngenta-us.com/labels/indemnified-label-login</a>).

  -Apply at the 2 true leaf stage; a second application if soil organic matter is greater than 5%. The 2<sup>nd</sup> application cannot be less than 21 days apart (bulb onions only). Dual Magnum will **not** control emerged weeds. Emerged weeds should be controlled by cultivation, hoeing, or postemergence herbicides prior to Dual Magnum application.
- -For bulb onions: **do not** make more than 2 applications per crop and **do not** apply more than 1.3 pt/A in a single application or more than 2.6 pt per crop; for green onions **do not** apply more than once and **do not** apply more than 1.33 pt/A.
- -Do not harvest bulb onions within 60 days of application or green onions within 21 days of application.

| 15 | Outlook 6E | 10 to 21 fl oz | dimethenamid | 0.47 to 0.98 lb/A | 30 | 12 |
|----|------------|----------------|--------------|-------------------|----|----|
|----|------------|----------------|--------------|-------------------|----|----|

- **-Bulb onions only**. Apply after onions have reached the 2 true-leaf stage. A second application may be needed for longer season seed onions; but will not control emerged weeds. If split applications are made allow at least 14 days between applications.
- -Application rates vary with soil and organic matter content. See label for specific instructions. Outlook provides control of many grass species and a few small-seeded broadleaf weeds. **Do not** apply more than 21 fl oz/A in a single growing season.

# 2. Postemergence

| Group | Product Name<br>(*=Restricted Use) | Product Rate                       | Active Ingredient | Active Ingredient Rate | PHI (d) | REI<br>(h) |
|-------|------------------------------------|------------------------------------|-------------------|------------------------|---------|------------|
| 1     | Select 2EC<br>Select Max 0.97EC    | 6 to 16 fl oz/A<br>9 to 32 fl oz/A | clethodim         | 0.07 to 0.24 lb/A      | 45      | 24         |
|       | Fusilade DX 2EC                    | 8 to 12 fl oz/A                    | fluazifop         | 0.125 to 0.19 lb/A     | 45      | 12         |
|       | Poast 1.5EC                        | 1 to 1.5 pt/A                      | sethoxydim        | 0.2 to 0.3 lb/A        | 30      | 12         |

-Select 2EC/Select Max labeled for bulb onions only

- **-Select 2EC**: use crop oil concentrate (COC) at 1% v/v (1 gal/100 gal of spray solution). **Select Max**: use nonionic surfactant (NIS) at 0.25% v/v (1 qt/100 gal of spray solution). **Fusilade DX**: use COC at 1.0% v/v or NIS at 0.25% v/v. **Poast**: use COC at 1.0% v/v.
- -The use of COC may increase the risk of crop injury when hot or humid conditions prevail. To reduce the risk of crop injury, omit additives or switch to NIS when grasses are small and soil moisture is adequate.
- -Use lower labeled rates for annual grass control and higher labeled rates for perennial grass control. Yellow nutsedge, wild onion, wild garlic, and broadleaf weeds will not be controlled. Controls many annual and certain perennial grasses, including annual bluegrass, but Poast is preferred for goosegrass control. Control may be reduced if grasses are large or under hot or dry weather conditions.
- -Repeated applications may be necessary to control certain perennial grasses. If repeated applications are necessary, allow 14 days between applications. -Rainfastness is 1 h.
- **-Do not** tank mix with or apply within 2 to 3 days of any other pesticide, unless labeled, as this may increase the risk of crop injury or reduce the control of grasses. **Do not** apply more than 8 fl oz of Select 2EC in a single application and **do not** exceed 2 applications for the season; **do not** apply more than 32 fl oz of Select Max in a single application and **do not** exceed 4 pt/A for the season.
- -Do not apply more than 24 fl oz/A of Fusilade DX in a single application and do not exceed 3 pt/A per season.
- -Do not apply more than 1.5 pt/A Poast in a single application and do not exceed 4.5 pt/A for the season.

| 6 | Maestro 2E / Moxy 2E | 1 to 1.5 pt/A | bromoxynil | 0.25 to 0.375 lb/A | 60, 112* | 24 |
|---|----------------------|---------------|------------|--------------------|----------|----|
|   |                      |               |            |                    |          |    |

- -Bulb onions only. Apply to onions with 2 to 5 true leaves. Apply in a minimum of 50 gals/A. Leaf surface should be dry at time of application. No surfactant or adjuvant is recommended due to risk of crop injury.
- -Apply to small broadleaf weeds (up to 4-leaf stage, 2 inches in height or 1inch diameter).
- -Rainfastness is 1 h. **Do not** apply more than 1.5 pt/A during the season.
- \*Do not harvest for 112 days after application on mineral soils or 60 days on muck soils grown in the northeastern US.
- 2. Postemergence continued next page

2. Postemergence - continued

| 14 | Goal 2XL      | 2 to 4 fl oz/A (NJ)                | oxyfluorfen | 0.03 to 0.125 lb/A | 45 | 48 |
|----|---------------|------------------------------------|-------------|--------------------|----|----|
|    |               | Up to 8 fl oz (all other states)   |             |                    |    |    |
|    | GoalTender 4F | 1 to 2 fl oz/A (NJ)                |             |                    |    |    |
|    |               | up to 4 fl oz/A (all other states) |             |                    |    |    |

#### -Bulb onions only Apply when onions have a minimum of 3 true leaves (do not count the flag leaf)

- -Multiple treatments of 8 fl oz (4 fl oz in NJ) can be made up to a maximum of 32 fl oz/A per season.
- -Goal may cause injury to onion foliage; the injury will appear as necrotic spots on leaves and/or twisted leaves. Heed the following precautions to avoid or minimize injury: Use flat fan nozzles, 20-40 psi and 20-40 gal/A of water. **Do not** tank mix with any other pesticide. **Do not** use surfactant, oil concentrates, or any other additive. **Do not** apply during extended periods of cool, wet, cloudy weather. Control is best if weeks are in the 2 to 4 leaf stage and actively growing. Rainfastness is not specified.

-Maximum Goal 2XL application per season 32 fl oz/A. Maximum Goal Tender 4F application per season 16 fl oz/A.

| 1 | 15 | Zidua SC 4.17L | 2 to 2.75 fl oz/A | pyroxasulfone | 0.065 to 0.09 lb/A | A 60 | 12 |
|---|----|----------------|-------------------|---------------|--------------------|------|----|

- -A Supplemental Label has been approved for the use of Zidua SC to control weeds in dry bulb onions (expires 12312022).
- -Apply to onions with 2 to 6 true leaves that have been direct seeded or transplanted. May result in temporary crop injury.
- -Zidua controls germinating annual broadleaf and grassy weeds but does not control emerged weeds. Tank mix to control emerged weeds.
- -Do not use on coarse soil types.
- -Do not apply more than 2.75 fl oz/A during the season.
- -Do not harvest for 60 days after application.

| 3. Posth | 3. Postharvest                         |                                 |                   |                        |            |            |  |  |  |
|----------|--|---------------------------------|-------------------|------------------------|------------|------------|--|--|--|
| Group    | Product Name<br>(*=Restricted Use)     | Product Rate                    | Active Ingredient | Active Ingredient Rate | PHI<br>(d) | REI<br>(h) |  |  |  |
| 22       | Gramoxone SL 2.0*<br>Gramoxone SL 3.0* | 2.25 to 3 pt/A<br>1.5 to 2 pt/A | paraquat          | 0.56 to 0.75 lb/A      |            | 24         |  |  |  |

- -A Supplemental Label in DE for the use of both Gramoxone formulations for postharvest application to desiccate the crop.
- -Apply after the last harvest for bareground or plasticulture. Always include an adjuvant.
- -Spray coverage is essential for optimum effectiveness. See the label for additional information and warnings.
- -Rainfastness 30 min. A maximum of 2 applications for crop desiccation are allowed.
- -Restricted-use pesticide. Only certified applicators, who successfully complete the paraquat-specific training, can mix, load or apply paraquat. Application of paraquat "under the direct supervision" of a certified applicator is no longer allowed. Required training link (http://usparaquattraining.com); certified applicators must repeat training every three years.

| 4. Other | 4. Other Labeled Herbicides These products are labeled but limited local data are available; and/or are labeled but not |                               |  |  |  |  |
|----------|---|-------------------------------|--|--|--|--|
| recommen | recommended in our region due to potential crop injury concerns.  |                               |  |  |  |  |
| Group    | oduct Name (*=Restricted Use) Active Ingredient   |                               |  |  |  |  |
| 8        | Nortron   | ethofumesate (dry bulb onion) |  |  |  |  |
| 14       | Aim carfentrazone   |                               |  |  |  |  |

# **Insect Control**

# THE LABEL IS THE LAW-see the Pesticide Use Disclaimer on the first page of chapter F. Recommended Insecticides

## **Soil Pests**

#### **Onion Maggots**

Rotation is extremely important to reduce damage. First-brood adult flies appear in early to mid-May, 2<sup>nd</sup> brood in July, and 3<sup>rd</sup> brood in August-September. Flies migrate up to half a mile. Foliar insecticide applications are not likely to control maggot flies as flies spend most of their time outside onion fields. If a spray is applied, apply directly over the row. Soak soil around base of seedlings. Fall maggots are most important because they may end up in stored onions and cause rot. Avoid mechanical injury to bulbs in the field or during harvesting. Crushed onions or culls attract onion maggot flies. Eliminate (bury) culls. Onion seed treated commercially with cyromazine (Trigard ST) is available (pelleted). While only one insecticide is listed other formulations can be used.

| Group     | Product Name   | Product Rate    | Active Ingredient(s) | PHI | REI        | Bee |  |  |  |
|-----------|--|-----------------|----------------------|-----|------------|-----|--|--|--|
|           | (*=Restricted Use)   |                 | _                    | (d) | <b>(h)</b> | TR  |  |  |  |
| Pre-plant | Pre-planting or in-furrow broadcast just before planting, mix into top 3-4 inches of soil: |                 |                      |     |            |     |  |  |  |
| 1B        | Diazinon AG500*  | 2.0 to 4.0 qt/A | diazinon             | 60  | 72         | Н   |  |  |  |
|           | Diamon 110000  | 2.0 to quii     | GIALITOTI            | 00  | ·-         | _   |  |  |  |

#### F. Onions

Onion Maggots - continued

| Post-Plan | Post-Planting Spray Treatment: |                      |  |    |    |   |  |  |
|-----------|--------------------------------|----------------------|--|----|----|---|--|--|
| 1B        | Malathion 57 EC                | 2.5 pt/A             | malathion                                | 3  | 12 | Н |  |  |
| 3A        | Mustang Maxx*                  | 2.2 to 4.0 fl oz/A   | zeta-cypermethrin                        | 7  | 12 | Н |  |  |
| 3A        | Permethrin 3.2EC*, others      | 4.0 to 12.0 fl oz/A  | permethrin (also has a repellent effect) | 1  | 12 | Н |  |  |
| 3A        | Proaxis*                       | 1.92 to 3.20 fl oz/A | gamma-cyhalothrin - bulb only            | 14 | 24 | Н |  |  |
| 3A        | Warrior II*                    | 0.96 to 1.60 fl oz/A | lambda-cyhalothrin - bulb only           | 14 | 24 | Н |  |  |

# **Aboveground Pests**

### **Allium Leafminers**

This new pest to the mid-Atlantic area is a long grey-black fly with a distinctive yellow or orange patch on the top of its head, yellow sides, and "knees" (femur-tibia junction), and white halteres (knobs as second pair of wings). The larvae are a typical whitish maggot. Leek (*A. porrum*) or scallions (green onions) tends to be the most damaged Allium species or cultivar. Females repeatedly puncture leaves with their ovipositor, resulting in a line of small white dots. Leaves can be wavy, curled, and distorted. Larvae mine leaves and move into bulbs and leaf sheathes where they pupate. Covering plants in April-May, or September-October, during the adult flight, can exclude the pest. Avoid the adult oviposition period by delaying planting. Systemic and contact insecticides can be effective.

| Apply or | ne of the following formula     | ations:              |                              | •       | •          |           |
|----------|---------------------------------|----------------------|------------------------------|---------|------------|-----------|
| Group    | Product Name (*=Restricted Use) | Product Rate         | Active Ingredient(s)         | PHI (d) | REI<br>(h) | Bee<br>TR |
| 3A       | Mustang Maxx*                   | 2.9 to 4.0 fl oz/A   | zeta-cypermethrin            | 7       | 12         | Н         |
| 3A       | Proaxis*                        | 1.92 to 3.2 fl oz/A  | gamma-cyhalothrin            | 14      | 24         | Н         |
| 3A       | Warrior II*                     | 0.96 to 1.60 fl oz/A | lambda-cyhalothrin           | 14      | 24         | Н         |
| 4A       | Scorpion 35SL                   | 8.75 to 10.5 fl oz/A | dinotefuran - soil           | 21      | 12         | Н         |
| 4A       | Scorpion 35SL                   | 5.25 to 7.0 fl oz/A  | dinotefuran - foliar         | 1       | 12         | Н         |
| 4A       | Venom 70SG                      | 5.0 to 6.0 oz/A      | dinotefuran - soil           | 21      | 12         | Н         |
| 4A       | Venom 70SG                      | 3.0 to 4.0 oz/A      | dinotefuran - foliar         | 1       | 12         | Н         |
| 5        | Entrust SC (OMRI)               | 3.0 to 6.0 fl oz/A   | spinosad                     | 1       | 4          | M         |
| 5        | Radiant SC                      | 6.0 to 10.0 fl oz/A  | spinetoram                   | 1       | 4          | M         |
| 17       | Trigard 75WSP                   | 2.66 oz/A            | cyromazine                   | 0       | 12         | Н         |
| 28       | Exirel                          | 13.5 to 20.5 fl oz/A | cyantraniliprole             | 1       | 12         | Н         |
| 28 + 6   | Minecto Pro*                    | 7.0 to 10.0 fl oz/A  | cyantraniliprole + abamectin | 30      | 12         | Н         |

**Armyworms (note: yellow striped armyworm is very uncommon)** 

| Apply on | Apply one of the following formulations: |                     |                      |         |            |           |  |  |  |
|----------|--|---------------------|----------------------|---------|------------|-----------|--|--|--|
| Group    | Product Name<br>(*=Restricted Use)       | Product Rate        | Active Ingredient(s) | PHI (d) | REI<br>(h) | Bee<br>TR |  |  |  |
| 3A       | Permethrin 3.2EC*                        | 6.0 to 12.0 fl oz/A | permethrin           | 1       | 12         | Н         |  |  |  |
| 5        | Entrust SC (OMRI)                        | 3.0 to 6.0 fl oz/A  | spinosad             | 1       | 4          | M         |  |  |  |
| 5        | Radiant SC                               | 5.0 to 10.0 fl oz/A | spinetoram           | 1       | 4          | M         |  |  |  |
| 28       | Vantacor                                 | 1.2 to 2.5 fl oz/A  | chlorantraniliprole  | 1       | 4          | L         |  |  |  |

#### **Cutworms** See also section E 3.1. Soil Pests - Detection and Control.

Infestations often occur early in the spring and damaging infestations are usually limited to the earliest plantings. Infestations are intermittent and there are no useful methods to predict when and if the pest might occur. Black cutworm moths are attracted to fields containing winter and perennial weeds such as chickweed, purslane, shepherd's purse, and yellow rocket. Moths also are attracted to cereals used as a winter cover crop. Larvae feed just below the soil surface, eventually pulling the above ground portion into the feeding cell. One possible management option includes reducing winter and perennial weeds that serve as oviposition sites.

|       | Apply one of the following formulations, sprays should be directed at the bases of plants. |                     |                      |              |     |     |  |  |  |
|-------|--|---------------------|----------------------|--------------|-----|-----|--|--|--|
| Group | Product Name   | Product Rate        | Active Ingredient(s) | PHI          | REI | Bee |  |  |  |
|       | (*=Restricted Use)   |                     |                      | ( <b>d</b> ) | (h) | TR  |  |  |  |
| 1A    | Lannate LV*  | 3.0 pt/A            | methomyl             | 7            | 48  | Н   |  |  |  |
| 3A    | Mustang Maxx*  | 2.24 to 4.0 fl oz/A | zeta-cypermethrin    | 7            | 12  | Н   |  |  |  |
| 3A    | Proaxis*   | 1.92 to 3.2 fl oz/A | gamma-cyhalothrin    | 14           | 24  | Н   |  |  |  |
| 3A    | Warrior II*  | 0.96 to 1.6 fl oz/A | lambda-cyhalothrin   | 14           | 24  | Н   |  |  |  |
| 3A    | Permethrin 3.2EC*  | 4.0 to 12.0 fl oz/A | permethrin           | 1            | 12  | Н   |  |  |  |

#### **Leafminers** (*Liriomyza*)

Adult flies are black and yellow. The female punctures the leaf to feed on plant sap and to lay eggs. Eggs hatch within 2-4 days and the yellow larvae tunnel within the leaf tissue producing the characteristic "mines" in the leaf. Larvae pupate in the soil or in the leaf axils on plants. Many generations occur each year. Damage caused by leafminers can result in dried out, dead foliage and loss of yield or quality.

| Apply or | Apply one of the following formulations: |                      |                                      |         |            |           |  |  |  |
|----------|--|----------------------|--------------------------------------|---------|------------|-----------|--|--|--|
| Group    | Product Name<br>(*=Restricted Use)       | Product Rate         | Active Ingredient(s)                 | PHI (d) | REI<br>(h) | Bee<br>TR |  |  |  |
| 4A       | Scorpion 35 SL                           | 8.75 to 10.5 fl oz/A | dinotefuran - soil                   | 21      | 12         | Н         |  |  |  |
| 4A       | Scorpion 35 SL                           | 5.25 to 7.0 fl oz/A  | dinotefuran - foliar                 | 1       | 12         | Н         |  |  |  |
| 4A       | Venom 70SG                               | 5.0 to 6.0 oz/A      | dinotefuran - soil                   | 21      | 12         | Н         |  |  |  |
| 4A       | Venom 70SG                               | 3.0 to 4.0 oz/A      | dinotefuran - foliar                 | 1       | 12         | Н         |  |  |  |
| 5        | Entrust SC (OMRI)                        | 3.0 to 6.0 fl oz/A   | spinosad                             | 1       | 4          | M         |  |  |  |
| 5        | Radiant SC                               | 6.0 to 10.0 fl oz/A  | spinetoram                           | 1       | 4          | M         |  |  |  |
| 17       | Trigard 75WSP                            | 2.66 oz/A            | cyromazine                           | 60      | 12         | Н         |  |  |  |
| 28       | Exirel                                   | 13.5 to 20.5 fl oz/A | cyantraniliprole - use with adjuvant | 1       | 12         | Н         |  |  |  |
| 28 + 6   | Minecto Pro*                             | 7.0 to 10.0 fl oz/A  | cyantraniliprole + abamectin         | 30      | 12         | Н         |  |  |  |

## **Thrips**

Onion thrips populations frequently increase following adjacent alfalfa or cereal harvest, as adults overwinter in these fields. Thrips pierce plant tissue and remove plant liquids. Immature thrips usually feed on young tissue between the leaf sheaths and stem, adults feed on more mature tissue. Feeding damage on leaves looks like whitish or chlorotic streaks. If feeding is severe, particularly under dry conditions, the tips of leaves become brown. Prolonged feeding reduces bulb size and increases the incidence of leaf and bulb rots. There are 3-5 overlapping generations per season. Effective management relies primarily on foliar insecticide sprays based on some treatment threshold, usually from 2-4 immatures/leaf. High spray pressures and high gallonages are necessary to ensure good contact between the pest and chemical. Twin flat fan nozzles result in greater coverage than single flat fans. **Note**: Use of spinosad for leafminer control will suppress thrips population. Other thrips species that are less susceptible to pyrethroids may be present besides onion thrips.

| Apply on | e of the following formulation | ns:                  |                              |              |              |     |
|----------|--------------------------------|----------------------|------------------------------|--------------|--------------|-----|
| Group    | Product Name                   | Product Rate         | Active Ingredient(s)         | PHI          | REI          | Bee |
|          | (*=Restricted Use)             |                      |                              | ( <b>d</b> ) | ( <b>h</b> ) | TR  |
| 1A       | Lannate LV*                    | 3.0 pt/A             | methomyl                     | 7            | 48           | Н   |
| 3A       | Lambda-Cy 1EC*, others         | 2.56 to 3.84 fl oz/A | lambda-cyhalothrin           | 14           | 24           | Н   |
| 3A       | Mustang Maxx*                  | 2.88 to 4.0 fl oz/A  | zeta-cypermethrin            | 7            | 12           | Н   |
| 3A       | Permethrin 3.2EC*, others      | 6.0 to 12.0 fl oz/A  | permethrin                   | 1            | 12           | Н   |
| 3A       | Warrior II*                    | 1.28 to 1.92 fl oz/A | lambda-cyhalothrin           | 14           | 24           | Н   |
| 4A       | Admire Pro                     | 14.0 fl oz/A         | imidacloprid - soil          | 21           | 12           | Н   |
| 4A       | Assail 30SG                    | 5.0 to 8.0 oz/A      | acetamiprid                  | 7            | 12           | M   |
| 4A       | Scorpion 35SL                  | 8.75 to 10.5 fl oz/A | dinotefuran - soil           | 21           | 12           | Н   |
| 4A       | Scorpion 35SL                  | 5.25 to 7.0 fl oz/A  | dinotefuran - foliar         | 1            | 12           | Н   |
| 4A       | Venom 70SG                     | 5.0 to 6.0 oz/A      | dinotefuran - soil           | 21           | 12           | Н   |
| 4A       | Venom 70SG                     | 3.0 to 4.0 oz/A      | dinotefuran - foliar         | 1            | 12           | Н   |
| 5        | Entrust SC (OMRI)              | 3.0 to 6.0 fl oz/A   | spinosad                     | 1            | 4            | M   |
| 5        | Radiant SC                     | 6.0 to 10.0 fl oz/A  | spinetoram                   | 1            | 4            | M   |
| 6        | Agri-Mek SC*                   | 1.75 to 3.5 fl oz/A  | abamectin                    | 30           | 12           | Н   |
| 6 + 28   | Minecto Pro*                   | 7.0 to 10.0 fl oz/A  | abamectin + cyantraniliprole | 30/7 (green) | 12           | Н   |
| 21A      | Torac                          | 24 fl oz/A           | tolfenpyrad                  | 7            | 12           | Н   |
| 23       | Movento (larvae)               | 5.0 fl oz/A          | spirotetramat                | 3            | 24           | L   |

# **Disease Control**

# THE LABEL IS THE LAW-see the Pesticide Use Disclaimer on the first page of chapter F. Recommended Fungicides

<u>Seed Treatment</u> Check with your seed company if fungicide treated seed is available. Multiple fungicides are often needed to manage the diversity of soilborne fungi that cause decay.

# Damping-off caused by Pythium and Rhizoctonia

| Code      | Product Name<br>(*=Restricted Use) | Product Rate  | Active Ingredient(s) | PHI (d)      | REI<br>(h) | Bee<br>TR |
|-----------|------------------------------------|---|----------------------|--------------|------------|-----------|
| Pythium 1 |                                    |   |                      | ( <b>u</b> ) | (11)       | IN        |
| 4         | Ridomil Gold 4SL <sup>1</sup>      | 0.5 to 1.0 pt/A                                     | mefenoxam            | 7            | 48         | N         |
| 4         | Ultra Flourish 2E <sup>1</sup>     | 1.0 to 2.0 pt/A                                     | mefenoxam            | AP           | 48         | N         |
| Pythium a | and/or Rhizoctonia Roc             | ot Rot  |                      | •            |            | •         |
| 4 + 11    | Uniform 3.66SE                     | 0.34 fl oz/1000 ft of row in-furrow (see label), or | mefenoxam +          | AP           | 0          | N         |
|           |                                    | apply 4.5 fl oz/A to the bed during shaping for     | azoxystrobin         |              |            |           |
|           |                                    | transplanted onions                                 |                      |              |            |           |

Applied as a broadcast or banded immediately after seeding the field

## **Bacterial Diseases**

# Soft rot, Slippery Skin, Sour Skin and Center Rot

Plant pathogen-free seed and transplants. Rotate to a non-host for 2 or more years and eliminate volunteer onions and weeds. Avoid overhead irrigation especially with water that may be contaminated with pathogen(s). Minimize injury to maturing or harvested bulbs and consider harvesting early under high disease pressure. Dry mature bulbs as soon as possible after harvest. For sweet onions grown on plastic mulch, consider transplanting into silver reflective or black biodegradable plastic mulch to reduce the soil temperatures associated with increased losses due to center rot. When conditions are favorable for bacterial diseases, typically warm and wet, initiate a preventative program consisting of fixed copper tank mixed with mancozeb or ManKocide at 2.5 lb/A. There are also several copper-based products that are OMRI listed for use in organic production systems which will help suppress damage caused by bacterial diseases.

## **Fungal Diseases**

# Black Mold (Aspergillus niger)

This fungus is common in the soil and crop residue and affects numerous vegetables. Manage by promptly and adequately drying bulbs after harvest. Heated air favors disease development. Storing bulbs at low temperature and humidity will help manage black mold.

# Botrytis Leaf Blight (Botrytis squamosa)

The pathogen overwinters in cull piles, on onion debris in the soil, and as sclerotia where related crops were recently grown. Botrytis leaf blight is promoted by moist, cool to mild conditions. Eliminate inoculum sources and rotate 2 or 3 years between onion-related crops. Fungicides can be delayed until there is an average of 1 lesion on 10 leaves.

|        | d alternate between one of<br>or fungicide resistance deve |                      | ernate between fungicides from differen | t FRAC codes | to redu    | ice       |
|--------|--|----------------------|---|--------------|------------|-----------|
| Code   | Product Name<br>(*=Restricted Use)                         | Product Rate         | Active Ingredient(s)                    | PHI (d)      | REI<br>(h) | Bee<br>TR |
| M05    | chlorothalonil 6F  | 1.0 to 3.0 pt/A      | chlorothalonil                          | 7            | 12         | N         |
| 2      | iprodione 4F   | 1.5 pt/A             | iprodione                               | 7            | 24         | N         |
| 3 + 9  | Inspire Super 2.82EW                                       | 16.0 to 20.0 fl oz/A | difenoconazole + cyprodonil             | 7            | 12         |           |
| 7      | Endura 70W   | 6.8 oz/A             | boscalid                                | 7            | 12         |           |
| 7      | Fontelis 1.67SC  | 16.0 to 24.0 fl oz/A | penthiopyrad                            | 3            | 12         | L         |
| 7 + 11 | Merivon 2.09SC   | 8.0 to 11.0 fl oz/A  | fluxapyroxad + pyraclostrobin           | 7            | 12         | N         |
| 7 + 11 | Pristine 38WG  | 14.5 to 18.5 oz/A    | boscalid + pyraclostrobin               | 7            | 12         |           |
| 9      | Scala 5SC  | 9.0 oz/A             | pyrimethanil                            | 7            | 12         |           |
| 9 + 12 | Switch 62.5WG  | 11.0 to 14.0 oz/A    | cyprodinil + fludioxonil                | 7            | 12         | L         |
| 11     | azoxystrobin 2.08F   | 9.0 to 15.5 fl oz/A  | azoxystrobin                            | 0            | 4          | N         |
| 11+M05 | Quadris Opti 5.5SC   | 1.6 to 3.2 pt/A      | azoxystrobin + chlorothalonil           | 7            | 12         | N         |
| 29     | Omega 500F   | 1.0 pt/A             | fluazinam                               | 7            | 48         | N         |

# Botrytis Neck Rot (Botrytis alli)

Infection is favored by cool, wet conditions and poor drying and curing, and often develops on injured bulbs in storage. Minimize nitrogen late in the season to promote drying of the necks at harvest. Windrow plants to ensure dry tops before topping operation. Apply and alternate between the following. Always alternate fungicides from different FRAC codes to reduce chances for fungicide resistance development. (*continued next page*)

Botrytis Neck Rot - continued

| Code   | Product Name              | Product Rate        | Active Ingredient(s)          | PHI          | REI | Bee |
|--------|---------------------------|---------------------|-------------------------------|--------------|-----|-----|
|        | (*=Restricted Use)        |                     |                               | ( <b>d</b> ) | (h) | TR  |
| 2      | iprodione 4F <sup>1</sup> | 1.5 pt/A            | iprodione                     | 7            | 24  | N   |
| 7      | Endura 70W                | 6.8 oz/A            | boscalid                      | 7            | 12  |     |
| 7 + 11 | Merivon 2.09SC            | 8.0 to 11.0 fl oz/A | fluxapyroxad + pyraclostrobin | 7            | 12  | N   |
| 9      | Scala 5SC                 | 9.0 oz/A            | pyrimethanil                  | 7            | 12  |     |
| 29     | Omega 500F                | 1.0 pt/A            | fluazinam                     | 7            | 48  | N   |

<sup>&</sup>lt;sup>1</sup>Apply at 14-day intervals (for dry bulb onions only)

# Downy Mildew (Peronospora destuctor)

The pathogen can survive as oospores in the soil, or on bulbs, sets and seed. Downy Mildew development is promoted by cool, moist conditions. Management begins with planting pathogen-free seed or sets and crop rotations of at least 3 years without related crops. Be sure to eliminate culls and volunteers from the field. Apply one of the following fungicides accordingly and rotate between different FRAC codes.

| Code    | Product Name<br>(*=Restricted Use) | Product Rate     | Active Ingredient(s)             | PHI<br>(d) | REI<br>(h) | Bee<br>TR |
|---------|------------------------------------|------------------|----------------------------------|------------|------------|-----------|
| M03     | mancozeb 75DF                      | 3.0 lb/A         | mancozeb                         | 7          | 24         | N         |
| M05     | chlorothalonil 6F                  | 1.0 to 3.0 pt/A  | chlorothalonil                   | 7          | 12         | N         |
| 11      | Cabrio 20EG                        | 12.0 oz/A        | pyraclostrobin                   | 7          | 12         | N         |
| 11      | Reason 500SC                       | 5.5 fl oz/A      | fenamidone                       | 7          | 12         |           |
| 11+M05  | Quadris Opti 5.5SC                 | 1.6 to 3.2 pt/A  | azoxystrobin + chlorothalonil    | 7          | 12         | N         |
| 29      | Omega 500F                         | 1.0 pt/A         | fluazinam                        | 7          | 48         | N         |
| 40 + 45 | Zampro 525SC                       | 14.0 fl oz /A    | dimethomorph + acetoctradin      | 0          | 12         |           |
| 49+M05  | Orondis Opti <sup>1</sup>          | 1.75 to 2.5 pt/A | oxathiapiprolin + chlorothalonil | 7          | 12         |           |

<sup>&</sup>lt;sup>1</sup>Also labeled for Botrytis leaf blight and purple blotch.

# Purple Blotch (Alternaria porri) and Stemphylium Leaf Blight (Stemphylium vesicarium)

The pathogen overwinters in plant residue from onion-related plants. Purple blotch and Stemphylium development are favored by warm, moist conditions. Grow onions in well-drained soil and rotate with non-related crops. Sweet Spanish types are especially susceptible to purple blotch.

|        | nd rotate between one of the following even<br>t FRAC codes to help reduce the developm |                      |                               | otate fui | ngicides | from |
|--------|---|----------------------|-------------------------------|-----------|----------|------|
| Code   | Product Name  | Product Rate         | Active Ingredient(s)          | PHI       | REI      | Bee  |
|        | (*=Restricted Use)  |                      |                               | (d)       | (h)      | TR   |
| M05    | chlorothalonil 6F (for purple blotch only)  | 1.0 to 3.0 pt/A      | chlorothalonil                | 7         | 12       | N    |
| 2      | iprodione 4F <sup>1</sup>   | 1.5 pt/A             | iprodione                     | 7         | 24       | N    |
| 3 + 9  | Inspire Super 2.82EW  | 16.0 to 20.0 fl oz/A | difenoconazole + cyprodonil   | 7         | 12       |      |
| 3 + 11 | Quadris Top 1.67SC  | 12.0 to 14.0 fl oz/A | difenoconazole + azoxystrobin | 7         | 12       |      |
| 7      | Endura 70W  | 6.8 oz/A             | boscalid                      | 7         | 12       |      |
| 7      | Fontelis 1.67SC   | 16.0 to 24.0 fl oz/A | penthiopyrad                  | 3         | 12       | L    |
| 7 + 9  | Luna Tranquility 4.16SC   | 16.0 to 27.0 fl oz/A | fluopyram + pyrimethanil      | 7         | 12       |      |
| 7 + 11 | Merivon 2.09SC  | 5.5 to 11.0 fl oz/A  | fluxapyroxad + pyraclostrobin | 7         | 12       | N    |
| 7 + 11 | Pristine 38WG (apply at 14-d intervals)   | 10.5 to 18.5 oz/A    | boscalid + pyraclostrobin     | 7         | 12       |      |
| 9      | Scala 5SC   | 9.0 oz/A             | pyrimethanil                  | 7         | 12       |      |
| 9 + 12 | Switch 62.5WG <sup>2</sup>  | 11.0 to 14.0 oz/A    | cyprodinil + fludioxonil      | 7         | 12       | L    |
| 11     | azoxystrobin 2.08F  | 9.0 to 15.5 fl oz/A  | azoxystrobin                  | 0         | 4        | N    |
| 29     | Omega 500F  | 1.0 pt/A             | fluazinam                     | 7         | 48       | N    |

<sup>&</sup>lt;sup>1</sup>Apply at high rate and at 14-day intervals (for dry bulb onions only). <sup>2</sup> For Stemphylium leaf blight only.

### White Rot (Sclerotium cepivorum)

White rot is most limiting in cool, moist soils and most severe on overwintered onions. The sclerotia can be long lived (over 20 years) in the soil in the absence of an Allium host. White rot development is very dependent on soil temperatures with optimum temperatures of 60-65°F (16-18°C).

| Code   | Product Name<br>(*=Restricted Use)  | PHI<br>(d)         | REI<br>(h)   | Bee<br>TR |    |   |  |  |  |
|--|---|--------------------|--------------|-----------|----|---|--|--|--|
| Apply in a   | Apply in a 4- to 6-inch band over or into the furrow at planting or may also be applied by chemigation: |                    |              |           |    |   |  |  |  |
| 3  | tebuconazole 3.6F   | 7                  | 12           | N         |    |   |  |  |  |
| Two additional foliar applications may be applied (dry bulb onion only): |   |                    |              |           |    |   |  |  |  |
| 3  | tebuconazole 3.6F   | 4.0 to 6.0 fl oz/A | tebuconazole | 7         | 12 | N |  |  |  |

# **Parsley**

#### Recommended Varieties<sup>1</sup>

| Type       | Variety <sup>1</sup>               |
|------------|------------------------------------|
| Curly Leaf | Banquet (Overwintering)            |
|            | Darki                              |
|            | Einfache Schnitt (overwinter)      |
|            | Forest Green (Semi-curled)         |
|            | Moss Curled II                     |
|            | Wega                               |
| Flat Leaf  | Gigante D'Italian (Giant of Italy) |
|            | Italian Plain Leaf (Dark Green)    |
|            | Peione                             |
|            | Pinocchio                          |
|            | Plain (Overwinter)                 |

<sup>&</sup>lt;sup>1</sup>Listed alphabetically within type;

all varieties are open pollinated.

#### **Recommended Nutrients Based on Soil Tests**

In addition to using the table below, check the suggestions on rate, timing, and placement of nutrients in your soil test report and chapter B Soil and Nutrient Management. Your state's soil test report recommendations and/or your farm's nutrient management plan supersede recommendations found below.

|         |          | Soi | l Phospl                      | horus Le      | evel         | So  | il Potas         | sium Le       | vel          |   |
|---------|----------|-----|-------------------------------|---------------|--------------|-----|------------------|---------------|--------------|---|
|         |          | Low | Med                           | High<br>(Opt) | Very<br>High | Low | Med              | High<br>(Opt) | Very<br>High |   |
| Parsley | N (lb/A) |     | P <sub>2</sub> O <sub>5</sub> | (lb/A)        |              |     | K <sub>2</sub> O | (lb/A)        |              | Nutrient Timing and Method              |
| rarsiey | 150-175  | 200 | 150                           | 100           | 0            | 200 | 150              | 100           | 0            | Total nutrient recommended              |
|         | 50-75    | 200 | 150                           | 100           | 0            | 200 | 150              | 100           | 0            | Broadcast and disk-in                   |
|         | 25-50    | 0   | 0                             | 0             | 0            | 0   | 0                | 0             | 0            | Sidedress after first cutting           |
|         | 25-50    | 0   | 0                             | 0             | 0            | 0   | 0                | 0             | 0            | Sidedress after each additional cutting |

## **Seeding and Spacing**

Seed is sown 1/3-inch-deep in a well-prepared seedbed as early as ground can be worked in late February/early March through mid-May for late spring/summer harvest. Later plantings can be sown beginning in mid-July for fall harvest and through mid-August for overwintered production. Spacing between rows is 12-18 inches. Parsley seeds are drilled at a rate of 20-40 lb/A, with plants spaced 1-2 inches apart in each row. Seed is slow to germinate. If seeds are more than 1 year old, test the germination and increase the sowing rate to compensate for reduced germination.

Overwintered and the earliest spring and later fall plantings benefit from the use of floating row covers and/or low or high tunnels for protection from freezing. Floating row covers can create conditions favorable for bacterial leaf spot infections to start and spread. Removing row covers on warm or windy days to allow excess moisture to evaporate will help reduce incidence of bacterial leaf diseases.

#### **Harvest and Post-Harvest Considerations**

Parsley can be harvested by cutting a few leaves at a time from each plant, or entire plants may be cut or dug with roots attached and bunched for sale. If cut above the crown, plants will regrow for a second cutting. Parsley leaves are used commonly for fresh market, but also for dried herb markets where the characteristic flavor and green color can be retained if the leaves are dehydrated. Store fresh parsley at 32°F (0°C) and 95-100% relative humidity. Parsley can keep up to 2-2.5 months at 32°F, but high humidity is essential to prevent desiccation. Do not store with other crops that produce ethylene as parsley is very sensitive to ethylene. Packaging in perforated polyethylene bags and using top ice are beneficial for longer storage periods. Controlled atmosphere of approximately 10% oxygen and 11% carbon dioxide at moderate temperatures (41-50°F/5-10°C) can help retain green color and salability.

# **Weed Control**

# THE LABEL IS THE LAW-see the Pesticide Use Disclaimer on the first page of chapter F. Recommended Herbicides

- **1.** Identify the weeds in each field and select recommended herbicides. More information is available in the "Herbicide Effectiveness on Common Weeds in Vegetables" (Table E-3) in chapter E Pest Management.
- 2. Minimize herbicide resistance development. Identify the herbicide mode of action group number and follow recommended good management practices; bolded group numbers in tables below are herbicides at higher risk for selecting resistant weed populations. Include non-chemical weed control whenever possible.

| -Apply after seeding, but before crop emergence. Follow with overhead irrigation if rainfall does not occur. Primarily controls annual broadleaf weeds. Annual grasses may only be suppressed. Additional postemergence treatments may be needed for full-season control to take mix Caparol with any other pesticide.  -Do not tank mix Caparol with any other pesticide.  -Do not apply more than 1 pt/A in a single application and maximum Caparol 4L application per season is 3 pt/A.  -Apply immediately after seeding. Follow with irrigation if rainfall does not occur. Primarily controls broadleaf weeds. Annual grasses may only be suppressed.  -Do not apply more than 1.5 lb/A linuron per season. Do not apply to parsley through any type of irrigation system.  -The restricted-entry interval is extended from 24 to 96 h (4 days) after hand-set irrigation activity. | Group                  | Product Name<br>(*=Restricted Use)                        | Product Rate                                 | Active Ingredient            | Active Ingredient Rate     | PHI<br>(d) | REI<br>(h) |
|--|------------------------|---|--|------------------------------|----------------------------|------------|------------|
| broadleaf weeds. Annual grasses may only be suppressed. Additional postemergence treatments may be needed for full-season control on to use on sand or loamy sand soils, or crop injury may occur.  -Do not tank mix Caparol with any other pesticide.  -Do not apply more than 1 pt/A in a single application and maximum Caparol 4L application per season is 3 pt/A.  -Apply immediately after seeding. Follow with irrigation if rainfall does not occur. Primarily controls broadleaf weeds. Annual grassemay only be suppressed.  -Do not apply more than 1.5 lb/A linuron per season. Do not apply to parsley through any type of irrigation system.  -The restricted-entry interval is extended from 24 to 96 h (4 days) after hand-set irrigation activity.   | 5                      | Caparol 4L  | 1 pt/A                                       | prometryn                    | 0.5 lb/A                   | 30         | 12         |
| Lorox 50DF 1 to 3 lb/A linuron 0.5 to 1.5 lb/A 30 24/6  Apply immediately after seeding. Follow with irrigation if rainfall does not occur. Primarily controls broadleaf weeds. Annual grasses may only be suppressed.  Do not apply more than 1.5 lb/A linuron per season. Do not apply to parsley through any type of irrigation system.  The restricted-entry interval is extended from 24 to 96 h (4 days) after hand-set irrigation activity.   | -Do not t<br>-Do not t | use on sand or loamy sand s<br>ank mix Caparol with any o | oils, or crop injury may on their pesticide. | occur.                       | ·                          | season c   | OHITOI     |
| may only be suppressed. <b>Do not</b> apply more than 1.5 lb/A linuron per season. <b>Do not</b> apply to parsley through any type of irrigation system.  The restricted-entry interval is extended from 24 to 96 h (4 days) after hand-set irrigation activity.   | 7                      | <del>'''''''''''''''''''''''''''''''''''''</del>          |  |                              |                            | 30         | 24/9<br>6  |
| 8   Prefar 4E   5 to 6 qt/A   <b>bensulide</b>   5 to 6 lb/A     12  | may onl -Do not a      | y be suppressed.<br>apply more than 1.5 lb/A lir          | nuron per season. <b>Do not</b>              | apply to parsley through any | type of irrigation system. | nnual g    | rasses     |
|  | 8                      | Prefar 4E   | 5 to 6 qt/A                                  | bensulide                    | 5 to 6 lb/A                |            | 12         |

| 2. Postemergence |                                    |                                   |                   |                        |            |            |  |  |  |  |  |
|------------------|------------------------------------|-----------------------------------|-------------------|------------------------|------------|------------|--|--|--|--|--|
| Group            | Product Name<br>(*=Restricted Use) | Product Rate                      | Active Ingredient | Active Ingredient Rate | PHI<br>(d) | REI<br>(h) |  |  |  |  |  |
| 1                | Select 2 EC<br>Select Max 0.97EC   | 6 to 8 fl oz/A<br>9 to 16 fl oz/A | clethodim         | 0.07 to 0.125 lb/A     | 14         | 24         |  |  |  |  |  |
|                  | Poast 1.5EC                        | 1 to 1.5 pt/A                     | sethoxydim        | 0.2 to 0.28 lb/A       | 15         | 12         |  |  |  |  |  |

-Select 2EC: use crop oil concentrate (COC) at 1% v/v (1 gal/100 gal of spray solution).

**Select Max**: use nonionic surfactant (NIS) at 0.25% v/v (1 qt/100 gal of spray solution).

**Poast**: use COC at 1.0% v/v.

-**Do not** apply more than 6 lb ai/A per season.

- -The use of COC may increase the risk of crop injury when hot or humid conditions prevail. To reduce the risk of crop injury, omit additives or switch to NIS when grasses are small and soil moisture is adequate.
- -Use lower labeled rates for annual grass control and higher labeled rates for perennial grass control.
- -Yellow nutsedge, wild onion, wild garlic, and broadleaf weeds will not be controlled. Controls many annual and certain perennial grasses, including annual bluegrass, but Poast is preferred for goosegrass control. For best results, treat annual grasses when they are actively growing and before tillers are present. Control may be reduced if grasses are large or under hot or dry weather conditions.
- -Repeated applications may be necessary to control certain perennial grasses. If repeated applications are necessary, allow 14 days between applications.
- -Rainfastness is 1 h.
- **-Do not** tank mix with or apply within 2 to 3 days of any other pesticide, unless labeled, as this may increase the risk of crop injury or reduce the control of grasses. **Do not** apply more than 8 fl oz of Select 2EC in a single application and **do not** exceed 2 pt/A for the season; **do not** apply more than 16 fl oz of Select Max in a single application and **do not** exceed 4 pt/A for the season.

**-Do not** apply more than 1.5 pt/A Poast in a single application and **do not** exceed 3 pt/A for the season.

| 5 |     | Caparol 4 | 4L |   |   | 1   | pt/A |    |       | pr | ometryi |     |    | 0 | .5 lb/A |     |    |   | - 1  | 30 | 12 |  |
|---|-----|-----------|----|---|---|-----|------|----|-------|----|---------|-----|----|---|---------|-----|----|---|------|----|----|--|
|   | 1 C | 1         | 1  | 1 | 1 | 10. | 1    | ъ. | • • • | 1  | 111*    | 1.1 | 11 | - | 1 1     | - 1 | ٥. | 1 | . 11 |    | 1  |  |

- -Apply after the crop has developed 3 true leaves. Primarily controls seedling annual broadleaf weeds less than 2 inches tall. Annual grasses may only be suppressed. An additional treatment can be applied to regrowth after the first harvest.
- -Do not use on sand or loamy sand soils, or crop injury may occur. Do not apply if parsley is under stress.
- -Do not tank mix Caparol with any other pesticide. Do not use spray additives such as nonionic surfactant or oil concentrate.
- -Do not apply more than 1 pt/A in a single application and maximum Caparol 4L application per season is 3 pt/A.

### F. Parsley

| 3. Postharvest |  |                                 |                   |                        |            |            |  |  |
|----------------|--|---------------------------------|-------------------|------------------------|------------|------------|--|--|
| Group          | Product Name<br>(*=Restricted Use)     | Product Rate                    | Active Ingredient | Active Ingredient Rate | PHI<br>(d) | REI<br>(h) |  |  |
| 22             | Gramoxone SL 2.0*<br>Gramoxone SL 3.0* | 2.25 to 3 pt/A<br>1.5 to 2 pt/A | paraquat          | 0.56 to 0.75 lb/A      | 1          | 24         |  |  |

-A Supplemental Label in DE for the use of both Gramoxone formulations for postharvest application to desiccate the crop.
-Apply after the last harvest for bareground or plasticulture. Always include an adjuvant. -Spray coverage is essential for optimum effectiveness. See the label for additional information and warnings. -Rainfastness 30 min. A maximum of 2 applications for crop desiccation are allowed. *Restricted-use pesticide*. Only certified applicators, who successfully complete the paraquat-specific training, can mix, load, or apply paraquat. Application of paraquat "under the direct supervision" of a certified applicator is no longer allowed. Required training link (http://usparaquattraining.com); certified applicators must repeat training every three years.

| 4. Other | 4. Other Labeled Herbicides These products are labeled but limited local data are available; and/or are labeled but not |               |  |  |  |  |
|----------|---|---------------|--|--|--|--|
|          | recommended in our region due to potential crop injury concerns.  |               |  |  |  |  |
| Group    | Product Name (*=Restricted Use) Active Ingredient   |               |  |  |  |  |
| 14       | Aim   | carfentrazone |  |  |  |  |
| 14       | Vida <b>pyraflufen</b>  |               |  |  |  |  |

# **Insect Control**

# THE LABEL IS THE LAW-see the Pesticide Use Disclaimer on the first page of chapter F. Recommended Insecticides

## **Aphids**

| Apply or | ne of the following formulation | ons:                        |   |     |     |     |
|----------|---------------------------------|-----------------------------|---|-----|-----|-----|
| Group    | Product Name                    | Product Rate                | Active Ingredient(s)                        | PHI | REI | Bee |
|          | (*=Restricted Use)              |                             |   | (d) | (h) | TR  |
| 1B       | Malathion 57 EC                 | 1.0 to 2.0 pt/A             | malathion (2 applications per season, only) | 7   | 24  | Н   |
| 4A       | Neonicotinoid insecticides i    | egistered for use on Parsle | ey: see table at the end of Insect Control. |     |     |     |
| 4C       | Closer SC                       | 1.5 to 2 fl oz/A            | sulfoxaflor                                 | 3   | 12  | Н   |
| 4D       | Sivanto Prime                   | 21.0 to 208.0 fl oz/A       | flupyradifurone - soil                      | 21  | 12  | M   |
| 4D       | Sivanto Prime                   | 7.0 to 14.0 fl oz/A         | flupyradifurone - foliar                    | 1   | 12  | M   |
| 9B       | Fulfill 50WDG                   | 2.75 oz/A                   | pymetrozine                                 | 7   | 12  | L   |
| 9B       | PQZ                             | 2.4 to 3.2 fl oz/A          | pyrifluquinazon                             | 1   | 12  | L   |
| 23       | Movento                         | 4 to 5 fl oz/A              | spirotetramat                               | 3   | 24  | L   |
| 28       | Exirel                          | 13.5 to 20.5 fl oz/A        | cyantraniliprole                            | 1   | 12  | Н   |
| 28       | Harvanta 50SL                   | 10.9 to 16.4 fl oz/A        | cyclaniliprole                              | 1   | 4   | Н   |
| 28 + 6   | Minecto Pro*                    | 5.5 to 10.0 fl oz/A         | cyantraniliprole + abamectin                | 7   | 12  | Н   |
| 29       | Beleaf 50SG                     | 2.0 to 2.8 oz/A             | flonicamid                                  | 0   | 12  | L   |
| UN       | Azatin O, Aza-Direct,           | Refer to individual         | azadirachtin                                | 0   | 4   | L   |
|          | Ecozin, Neemix (OMRI)           | labels for rates            |   |     |     |     |

### **Armyworms**

| Apply on | e of the following formulatio      | ns:                 |   | •       |            |           |
|----------|------------------------------------|---------------------|---|---------|------------|-----------|
| Group    | Product Name<br>(*=Restricted Use) | Product Rate        | Active Ingredient(s)                      | PHI (d) | REI<br>(h) | Bee<br>TR |
| 3A       | Mustang Maxx*                      | 3.2 to 4.0 fl oz/A  | zeta-cypermethrin - not for beet armyworm | 1       | 12         | Н         |
| 3A       | Tombstone*, others                 | 2.4 to 3.2 fl oz/A  | cyfluthrin - not for beet armyworm        | 0       | 12         | Н         |
| 3A + 4A  | Leverage 360*                      | 3.0 fl oz/A         | imidacloprid + beta-cyfluthrin            | 7       | 12         | Н         |
|          |                                    |                     | - not for beet armyworm                   |         |            |           |
| 5        | Entrust SC (OMRI)                  | 6.0 to 10.0 fl oz/A | spinosad                                  | 1       | 4          | M         |
| 5        | Radiant SC                         | 5.0 to 10.0 fl oz/A | spinetoram                                | 1       | 4          | M         |
| 6        | Proclaim 5SG*                      | 2.4 to 4.8 oz/A     | emamectin benzoate                        | 7       | 12         | Н         |
| 18       | Intrepid 2F (early season)         | 4.0 to 8.0 fl oz/A  | methoxyfenozide                           | 1       | 4          | L         |
| 18       | Intrepid 2F (late season)          | 8.0 to 10.0 fl oz/A | methoxyfenozide                           | 1       | 4          | L         |
| 28       | Coragen 1.67SC                     | 3.5 to 7.5 fl oz/A  | chlorantraniliprole - soil and foliar     | 1       | 4          | L         |
| 28       | Exirel                             | 7.0 to 13.5 fl oz/A | cyantraniliprole                          | 1       | 12         | Н         |

Armyworms - continued next page

Armyworms - continued

| 28     | Verimark      | 5 to 10 fl oz/A      | cyantraniliprole             | n/a | 4  | Н |
|--------|---------------|----------------------|------------------------------|-----|----|---|
| 28     | Harvanta 50SL | 10.9 to 16.4 fl oz/A | cyclaniliprole               | 1   | 4  | Н |
| 28 + 6 | Minecto Pro*  | 5.5 to 10.0 fl oz/A  | cyantraniliprole + abamectin | 7   | 12 | Н |

### **Carrot Weevils**

| Group | Product Name<br>(*=Restricted Use) | <b>Product Rate</b> | Active Ingredient(s) | PHI<br>(d) | REI<br>(h) | Bee<br>TR |
|-------|------------------------------------|---------------------|----------------------|------------|------------|-----------|
| 1B    | Malathion 57 EC                    | 1.0 to 2.0 pt/A     | malathion            | 7          | 24         | Н         |

Flea Beetles, Leafhoppers

| Apply or | Apply one of the following formulations: |                             |   |            |            |           |  |  |  |
|----------|--|-----------------------------|---|------------|------------|-----------|--|--|--|
| Group    | Product Name<br>(*=Restricted Use)       | Product Rate                | Active Ingredient(s)                        | PHI<br>(d) | REI<br>(h) | Bee<br>TR |  |  |  |
| 1A       | Sevin XLR Plus                           | 0.5 to 1 qt/A               | carbaryl                                    | 14         | 12         | Н         |  |  |  |
| 3A       | Baythroid XL*                            | 2.4 to 3.2 fl oz/A          | beta-cyfluthrin                             | 0          | 12         | Н         |  |  |  |
| 3A       | Mustang Maxx*                            | 2.24 to 4.0 fl oz/A         | zeta-cypermethrin                           | 1          | 12         | Н         |  |  |  |
| 3A       | Permethrin 3.2EC*, others                | 2.0 to 8.0 fl oz/A          | permethrin                                  | 1          | 12         | Н         |  |  |  |
| 3A       | Tombstone*, others                       | 2.4 to 3.2 fl oz/A          | cyfluthrin                                  | 0          | 12         | Н         |  |  |  |
| 4A       | Neonicotinoid insecticides r             | egistered for use on Parsle | ey: see table at the end of Insect Control. |            |            |           |  |  |  |
| 4C       | Closer SC                                | 1.5 to 2 fl oz/A            | sulfoxaflor                                 | 3          | 12         | Н         |  |  |  |
| 28       | Harvanta 50SL                            | 10.9 to 16.4 fl oz/A        | cyclaniliprole                              | 1          | 4          | Н         |  |  |  |

**Tarnished Plant Bugs** 

| Apply on | Apply one of the following formulations: |                    |                                |         |            |           |  |  |  |
|----------|--|--------------------|--------------------------------|---------|------------|-----------|--|--|--|
| Group    | Product Name<br>(*=Restricted Use)       | Product Rate       | Active Ingredient(s)           | PHI (d) | REI<br>(h) | Bee<br>TR |  |  |  |
| 1A       | Sevin XLR Plus                           | 1 to 2 qt/A        | carbaryl                       | 14      | 12         | Н         |  |  |  |
| 3A       | Baythroid XL*                            | 2.4 to 3.2 fl oz/A | beta-cyfluthrin                | 0       | 12         | Н         |  |  |  |
| 3A       | Mustang Maxx*                            | 3.2 to 4.0 fl oz/A | zeta-cypermethrin              | 1       | 12         | Н         |  |  |  |
| 3A       | Tombstone*, others                       | 2.4 to 3.2 fl oz/A | cyfluthrin                     | 0       | 12         | Н         |  |  |  |
| 3A + 4A  | Leverage 360*                            | 3.0 fl oz/A        | imidacloprid + beta-cyfluthrin | 7       | 12         | Н         |  |  |  |
| 29       | Beleaf 50SG                              | 2.0 to 2.8 oz/A    | flonicamid                     | 0       | 12         | L         |  |  |  |

| Group  | Group 4A Neonicotinoid Insecticides Registered for Use on Parsley |                     |                                |         |            |           |  |  |  |  |
|--|---|---------------------|--------------------------------|---------|------------|-----------|--|--|--|--|
| Apply one of the following formulations (check if the product label lists the insect you intend to spray; the label is the law): |   |                     |                                |         |            |           |  |  |  |  |
| Group  | Product Name<br>(*=Restricted Use)                                | Product Rate        | Active Ingredient(s)           | PHI (d) | REI<br>(h) | Bee<br>TR |  |  |  |  |
| 4A   | Actara 25WDG  | 1.5 to 3.0 oz/A     | thiamethoxam                   | 7       | 12         | Н         |  |  |  |  |
| 4A   | Platinum 75SG   | 5 to 11 oz/A        | thiamethoxam                   | 30      | 12         | Н         |  |  |  |  |
| 4A   | Admire Pro  | 1.3 fl oz/A         | imidacloprid - foliar          | 7       | 12         | Н         |  |  |  |  |
| 4A   | Belay 2.13SC  | 9.0 to 12.0 fl oz/A | clothianidin - soil            | 21      | 12         | Н         |  |  |  |  |
| 4A   | Belay 2.13SC  | 3.0 to 4.0 fl oz/A  | clothianidin - foliar          | 7       | 12         | Н         |  |  |  |  |
| 4A   | Scorpion 35SL   | 9 to 10.5 fl oz/A   | dinotefuran - soil             | 21      | 12         | Н         |  |  |  |  |
| 4A   | Scorpion 35SL   | 2 to 5.2 fl oz/A    | dinotefuran - foliar           | 7       | 12         | Н         |  |  |  |  |
| 4A   | Venom 70SG  | 5 to 7.5 oz/A       | dinotefuran - soil             | 21      | 12         | Н         |  |  |  |  |
| 4A   | Venom 70SG  | 1.0 to 3.0 oz/A     | dinotefuran - foliar           | 1       | 12         | Н         |  |  |  |  |
| Combo p  | roducts containing a neor   | nicotinoid          | •                              | -       |            |           |  |  |  |  |
| 3A + 4A  | Leverage 360*   | 3.0 fl oz/A         | imidacloprid + beta-cyfluthrin | 7       | 12         | Н         |  |  |  |  |

# **Disease Control**

# THE LABEL IS THE LAW-see the Pesticide Use Disclaimer on the first page of chapter F. Recommended Fungicides

# Nematode Control

Nematode control is essential for satisfactory parsley production, see sections E 1.5. Soil Fumigation and E 1.6. Nematode Control. Before planting, soil should be fumigated with metam-sodium (Vapam HL) according to directions in section E 1.5.

### **Seed Treatment**

| Code      | Product Name<br>(*=Restricted Use)    | Product Rate                    | Active Ingredient(s) | PHI<br>(d) | REI<br>(h) | Bee<br>TR |  |  |  |
|-----------|---------------------------------------|---------------------------------|----------------------|------------|------------|-----------|--|--|--|
| For Pythi | For Pythium and Phytophthora Control: |                                 |                      |            |            |           |  |  |  |
| 4         | Apron XL <sup>1</sup>                 | 0.085 to 0.64 fl oz/100 lb seed | mefenoxam            | n/a        | n/a        | N         |  |  |  |
| For Conti | For Control of Other Root Rots:       |                                 |                      |            |            |           |  |  |  |
| 12        | Maxim 4FS <sup>1</sup>                | 0.08 to 0.16 fl oz/100 lb seed  | fludioxonil          | n/a        | n/a        | L         |  |  |  |

<sup>&</sup>lt;sup>1</sup>Apron XL and Maxim 4FS can be combined.

# Damping-off caused Pythium and Rhizoctonia

| Code      | Product Name                   | Product Rate                     | Active Ingredient(s)        | PHI          | REI | Bee |
|-----------|--------------------------------|----------------------------------|-----------------------------|--------------|-----|-----|
|           | (*=Restricted Use)             |                                  | _                           | ( <b>d</b> ) | (h) | TR  |
| For Pythi | ium root rot control, apply a  | s banded spray:                  |                             |              |     |     |
| 4         | Ridomil Gold 4SL               | 0.5 to 1.0 pt/A                  | mefenoxam                   | AP           | 48  | N   |
| 4         | MetaStar 2E AG                 | 2.0 to 4.0 pt/A                  | metalaxyl                   | AP           | 48  | N   |
| 49 + 4    | Orondis Gold 1.67SC            | 13.9 to 27.8 fl oz/A             | oxathiapiprolin + mefenoxam | AP           | 48  |     |
| For Rhize | octonia root rot control, appl | y as in-furrow application:      |                             |              |     |     |
| 11        | azoxystrobin 2.08F             | 0.40 to 0.80 fl oz/A             | azoxystrobin                | AP           | 4   | N   |
| For Pythi | ium and Rhizoctonia root ro    | t control apply as banded spray: |                             |              |     |     |
| 11 + 4    | Uniform 3.66SE                 | 0.34 fl oz/1000 ft row           | azoxystrobin + mefenoxam    | AP           | 0   | N   |

# **Bacterial and Fungal Diseases**

# **Bacterial Leaf Blight and Septoria Leaf Spot**

To help reduce disease pressure from bacterial and fungal diseases, rotate with non-related crops for at least 2 years. Space successive plantings in the same year as far apart as possible. Heavy winds and rain may damage leaves and predispose leaves to bacterial infections.

## **Bacterial leaf blight:**

Prevention is key. Avoid working in the fields while the foliage is wet to help reduce spread. Scout fields on a regular basis for early symptoms, apply fixed copper at labeled rates with regular maintenance applications for leaf spot diseases and repeat every 7 days. Some copper-based products are OMRI listed and can be used in organic production systems for the suppression of bacterial and some fungal diseases.

#### Septoria leaf spot:

The disease causes serious problems in fields where parsley has been grown extensively. Grow parsley in fields without a history of the disease. Plant blocks as far apart as possible. **Early detection and prevention are key**. **Scout daily and apply fungicides preventatively** before first leaf spots appear in fields with history of the disease. Early season infections (*i.e.*, prior to first cutting) will severely reduce subsequent harvests.

| Code      | Product Name                      | Product Rate                 | Active Ingredient(s)                   | PHI          | REI  | Bee |
|-----------|-----------------------------------|------------------------------|--|--------------|------|-----|
|           | (*=Restricted Use)                |                              |  | ( <b>d</b> ) | (h)  | TR  |
| Rotate or | ne of the following every 7 d     | ays:                         |  |              |      |     |
| 3         | Rhyme 2.08SC <sup>1</sup>         | 5.0 to 7.0 fl oz/A           | flutriafol                             | 7            | 12   |     |
| 3 + 11    | Topguard EQ4.29SC <sup>1,2</sup>  | 6.0 to 8.0 fl oz/A           | flutriafol + azoxystrobin              | 7            | 12   |     |
| with one  | of the following as long as d     | isease is active:            |  |              |      |     |
| 7         | Fontelis 1.67SC <sup>1</sup>      | 14.0 to 24.0 fl oz/A         | penthiopyrad                           | 3            | 12   | L   |
| 7 + 11    | Merivon 2.09SC <sup>1.2</sup>     | 4.0 to 11.0 fl oz/A          | fluxapyroxad + pyraclostrobin          | 1            | 12   | N   |
| 7 + 12    | Miravis Prime <sup>1</sup>        | 9.2 to 13.4 fl oz/A          | pydiflumetofen + fludioxonil           | 0            | 12   |     |
| Rotate or | ne of the above FRAC code :       | 3 or 7 fungicides with a FRA | C code 11 fungicide where resistance i | s not pres   | ent: |     |
| 11        | azoxystrobin 2.08F <sup>1,2</sup> | 6.0 to 15.5 fl oz/A          | azoxystrobin                           | 0            | 4    | N   |
| 11        | Cabrio 20EG <sup>1,2</sup>        | 12.0 to 16.0 oz/A            | pyraclostrobin                         | 0            | 12   | N   |

<sup>(\*)</sup> See labels for specific crop use.

<sup>&</sup>lt;sup>1</sup>Tank-mixing the above with a fixed copper may also help suppress bacterial infections.

<sup>&</sup>lt;sup>2</sup> Poor control has been noted in areas of southern NJ where FRAC code 11 fungicides have been used extensively to control Septoria leaf spot.

# **Parsnips**

#### **Recommended Varieties**

| Albion (hybrid)                     |
|-------------------------------------|
| Harris Model                        |
| Javelin (hybrid)                    |
| Pearl (hybrid) - large growers only |

#### **Recommended Nutrients Based on Soil Tests**

In addition to using the table below, check the suggestions on rate, timing, and placement of nutrients in your soil test report and chapter B Soil and Nutrient Management. Your state's soil test report recommendations and/or your farm's nutrient management plan supersede recommendations found below.

|                         |          | Soi | l Phospl                      | horus Le      | evel         | So  | il Potas         | sium Le       | vel          |                                    |
|-------------------------|----------|-----|-------------------------------|---------------|--------------|-----|------------------|---------------|--------------|------------------------------------|
|                         |          | Low | Med                           | High<br>(Opt) | Very<br>High | Low | Med              | High<br>(Opt) | Very<br>High |                                    |
| Parsnips <sup>1,2</sup> | N (lb/A) |     | P <sub>2</sub> O <sub>5</sub> | (lb/A)        | 8            |     | K <sub>2</sub> O | (lb/A)        |              | Nutrient Timing and Method         |
| _                       | 50-75    | 150 | 100                           | 50            | 0            | 150 | 100              | 50            | 0            | Total nutrient recommended         |
|                         | 25-50    | 150 | 100                           | 50            | 0            | 150 | 100              | 50            | 0            | Broadcast and disk-in              |
|                         | 25-50    | 0   | 0                             | 0             | 0            | 0   | 0                | 0             | 0            | Sidedress 4-5 weeks after planting |

Apply 1-2 lb/A of boron (B) with broadcast fertilizer; see also Table B-7. in chapter B Soil and Nutrient Management.

## **Seeding and Spacing**

Seeds germinate slowly. Large growers should purchase primed seed for more even germination. Never use seed that is more than 1 yr. old. In March and April, seed 3-5 lb/A at a depth of 1/4 to 3/8 inch in rows 18-30 inches apart. Adjust seeder to give 8-10 plants/ft of row. Thin seedlings to 2-4 inches in the row.

### **Harvest and Post-Harvest Considerations**

Parsnips may be dug, topped, and stored at 32°F (0°C). Storage relative humidity must be kept high (90-95%) to prevent wilting; ventilated plastic crate liners help to prevent moisture loss. Parsnips can be stored for up to 6 months. Good market quality is the result of starch changing to sugar which occurs after 2-3 weeks in storage below 35°F (2°C); leaving parsnips in the ground over winter or freezing them is not necessary. If parsnips are left in the ground over winter, remove them before growth starts in the spring.

# **Weed Control**

# THE LABEL IS THE LAW-see the Pesticide Use Disclaimer on the first page of chapter F. Recommended Herbicides

- **1.** Identify the weeds in each field and select recommended herbicides. More information is available in the "Herbicide Effectiveness on Common Weeds in Vegetables" (Table E-3) in chapter E Pest Management.
- 2. Minimize herbicide resistance development. Identify the herbicide mode of action group number and follow recommended good management practices; **bolded group numbers in tables below are herbicides at higher risk for selecting resistant weed populations.** Include non-chemical weed control whenever possible.

| 1. Soil-A | Applied (Preemergenc               | <b>e</b> )                     |                   |                        |            |            |
|-----------|------------------------------------|--------------------------------|-------------------|------------------------|------------|------------|
| Group     | Product Name<br>(*=Restricted Use) | Product Rate                   | Active Ingredient | Active Ingredient Rate | PHI<br>(d) | REI<br>(h) |
| 7         | Lorox 50DF<br>Linex 4L             | 1.5 to 3 lb/A<br>1.5 to 3 pt/A | linuron           | 0.75 to 1.5 lb/A       | 1          | 24         |

<sup>-</sup>Apply right after seeding, but before crop emergence. Plant seed at least 0.5 inch deep.

<sup>&</sup>lt;sup>2</sup>Apply 20-30 lb/A of sulfur (S) for most soils.

<sup>-</sup>Primarily controls broadleaf weeds and is weak on grasses.

<sup>-</sup>Use lower rates on coarse-textured soil low in organic matter and higher rates on medium- or fine-textured soils with greater organic matter.

<sup>-</sup>Maximum for Lorox and Linex is one application per season.

#### F. Parsnips

| 2. Poste | 2. Postemergence                   |                                 |                   |                        |            |            |  |  |
|----------|------------------------------------|---------------------------------|-------------------|------------------------|------------|------------|--|--|
| Group    | Product Name<br>(*=Restricted Use) | Product Rate                    | Active Ingredient | Active Ingredient Rate | PHI<br>(d) | REI<br>(h) |  |  |
| 1        | Select 2EC<br>Select Max 0.97EC    | 6 to 8 fl oz<br>9 to 16 fl oz/A | clethodim         | 0.07 to 0.125 lb/A     | 30         | 24         |  |  |
|          | Poast 1.5EC                        | 1 to 2.5 pt/A                   | sethoxydim        | 0.2 to 0.5 lb/A        | 14         | 12         |  |  |

- -Postemergence as broadcast spray with both plasticulture and bareground
- -Select 2EC: use crop oil concentrate (COC) at 1% v/v (1 gal/100 gal of spray solution). Select Max: use nonionic surfactant (NIS) at 0.25% v/v (1 qt/100 gal of spray solution). Poast: use COC at 1.0% v/v.
- -The use of COC may increase the risk of crop injury when hot or humid conditions prevail. To reduce the risk of crop injury, omit additives or switch to NIS when grasses are small and soil moisture is adequate.
- -Use lower labeled rates for annual grass control and higher labeled rates for perennial grass control, yellow nutsedge, wild onion, wild garlic, and broadleaf weeds will not be controlled. -Controls many annual and certain perennial grasses, including annual bluegrass, but Poast is preferred for goosegrass control. For best results, treat annual grasses when they are actively growing and before tillers are present. Control may be reduced if grasses are large or under hot or dry weather conditions. -Repeated applications may be necessary to control certain perennial **grasses**. If repeat applications are necessary, allow 14 days between applications. Rainfastness is 1 h.
- **-Do not** tank mix with or apply within 2 to 3 days of any other pesticide, unless labeled, as this may increase the risk of crop injury or reduce the control of grasses.
- **-Do not** apply more than 8 fl oz of Select 2EC in a single application and **do not** exceed 32 fl oz/A for the season; **do not** apply more than 16 fl oz of Select Max in a single application and **do not** exceed 64 fl oz/A for the season.
- -Do not apply more than 2.5 pt/A Poast in a single application and do not exceed 2.5 pt/A for the season.

| 3. Other | 3. Other Labeled Herbicides These products are labeled but limited local data are available; and/or are labeled but not |  |  |  |  |  |  |
|----------|---|--|--|--|--|--|--|
| recommen | ecommended in our region due to potential crop injury concerns.   |  |  |  |  |  |  |
| Group    | Group Product Name (*=Restricted Use) Active Ingredient   |  |  |  |  |  |  |
| 14       | 4 Aim carfentrazone   |  |  |  |  |  |  |

# **Insect Control**

# THE LABEL IS THE LAW-see the Pesticide Use Disclaimer on the first page of chapter F. Recommended Insecticides

# **Aphids**

Aphids are small soft bodied insects, usually green or yellow. They are found on the underside of leaves and/or on stems. If aphid infestation is heavy, it may cause yellowing or distorted leaves, necrotic spots on leaves and stunted shoots. Aphids secrete a sticky, sugary substance called honeydew which encourages the growth of sooty mold. Plants generally tolerate low to medium levels of infestations.

| Apply on | e of the following formulation                 | ns:                                  |                                 |         |            |           |
|----------|--|--------------------------------------|---------------------------------|---------|------------|-----------|
| Group    | Product Name<br>(*=Restricted Use)             | Product Rate                         | Active Ingredient(s)            | PHI (d) | REI<br>(h) | Bee<br>TR |
| 1B       | Malathion 57 EC                                | 1.5 pt/A                             | malathion                       | 7       | 24         | Н         |
| 4A       | Admire Pro                                     | 4.4 to 10.5 fl oz/A                  | imidacloprid – <b>soil</b>      | 21      | 12         | Н         |
| 4A       | Admire Pro                                     | 1.2 fl oz/A                          | imidacloprid – <b>foliar</b>    | 7       | 12         | Н         |
| 4A       | Actara 25WDG                                   | 1.5 to 3.0 oz/A                      | thiamethoxam                    | 7       | 12         | Н         |
| 4A       | Platinum 75SG                                  | 1.7 to 4.0 oz/A                      | thiamethoxam                    | 7       | 12         | Н         |
| 4C       | Closer SC                                      | 1.5 to 2.0 fl oz/A                   | sulfoxaflor                     | 7       | 12         | Н         |
| 4D       | Sivanto Prime or 200SL                         | 7.0 to 14.0 fl oz/A                  | flupyradifurone – <b>foliar</b> | 7       | 4          | M         |
| 28       | Exirel   | 13.5 to 20.5 fl oz/A                 | cyantraniliprole                | 1       | 12         | Н         |
| 29       | Beleaf 50SG                                    | 2.0 to 2.8 oz/A                      | flonicamid                      | 3       | 12         | L         |
| UN       | Azatin O, Aza-Direct,<br>Ecozin, Neemix (OMRI) | Refer to individual labels for rates | azadirachtin                    | 0       | 4          | L         |

# Leafhoppers

Leafhoppers suck sap and plant juices, causing small white spots (stippling) on the upper leaf surface, usually beginning near the midrib. Stippled areas can coalesce into larger whitish blotches on mature leaves. Prolonged feeding causes a drying and yellowing (or browning) of leaf margins, and possibly the whole leaf. In our area leafhoppers only occasionally require treatment. Some leafhopper species cause curling or stunting of terminal leaves and can transmit Aster Yellows, which cause a yellowing of leaves while the veins remain green. Aster

Yellows also slows down growth and leaves may be smaller and narrower. The spread of Aster Yellows is worse in a cool, wet summer. Row covers can be used to eliminate leafhoppers. Control weeds such as plantain and dandelion.

| Apply or | ne of the following formula | ntions:              |                          |              |     |     |
|----------|-----------------------------|----------------------|--------------------------|--------------|-----|-----|
| Group    | Product Name                | Product Rate         | Active Ingredient(s)     | PHI          | REI | Bee |
|          | (*=Restricted Use)          |                      | _                        | ( <b>d</b> ) | (h) | TR  |
| 1A       | Sevin XLR Plus              | 0.5 to 1.0 qt/A      | carbaryl                 | 7            | 12  | Н   |
| 4A       | Admire Pro                  | 4.4 to 10.5 fl oz/A  | imidacloprid - soil      | 21           | 12  | Н   |
| 4A       | Admire Pro                  | 1.2 to 4.0 fl oz/A   | imidacloprid - foliar    | 7            | 12  | Н   |
| 4A       | Actara 25WDG                | 1.5 to 3.0 oz/A      | thiamethoxam             | 7            | 12  | Н   |
| 4A       | Platinum 75SG               | 1.7 to 4.0 oz/A      | thiamethoxam             | 7            | 12  | Н   |
| 4C       | Closer SC                   | 2.75 to 5.75 fl oz/A | sulfoxaflor              | 7            | 12  | Н   |
| 4D       | Sivanto Prime               | 7.0 to 14.0 fl oz/A  | flupyradifurone - foliar | 7            | 4   | M   |

#### Whiteflies

While whiteflies are not very common pests on parsnips, they can occasionally build their populations up and need treatment. Whiteflies use their piercing, sucking mouthparts to suck sap from phloem tissues in plant stems and leaves. Large populations can cause leaves to turn yellow and die. Whiteflies excrete honeydew, so leaves may be sticky or covered with black sooty mold that grows on the honeydew.

| Apply or | ne of the following formulation    | ons:                 |                       |         | •          |           |
|----------|------------------------------------|----------------------|-----------------------|---------|------------|-----------|
| Group    | Product Name<br>(*=Restricted Use) | Product Rate         | Active Ingredient(s)  | PHI (d) | REI<br>(h) | Bee<br>TR |
| 4A       | Admire Pro                         | 4.4 to 10.5 fl oz/A  | imidacloprid - soil   | 21      | 12         | Н         |
| 4A       | Admire Pro                         | 1.2 fl oz/A          | imidacloprid - foliar | 7       | 12         | Н         |
| 4A       | Actara 25WDG                       | 3.0 to 4.0 oz/A      | thiamethoxam          | 7       | 12         | Н         |
| 4A       | Platinum 75SG                      | 1.7 to 4.0 oz/A      | thiamethoxam          | 7       | 12         | Н         |
| 4D       | Sivanto Prime or 200SL             | 10.5 to 14.0 fl oz/A | flupyradifurone       | 7       | 4          | M         |
| 4C       | Closer SC                          | 4.25 to 5.75 fl oz/A | sulfoxaflor           | 7       | 12         | Н         |
| 29       | Beleaf 50SG                        | 2.8 oz/A             | flonicamid            | 3       | 12         | L         |

# **Disease Control**

# THE LABEL IS THE LAW-see the Pesticide Use Disclaimer on the first page of chapter F. Recommended Fungicides

Damping-off caused by *Phytophthora* and *Pythium* 

| Code      | Product Name<br>(*=Restricted Use) | Product Rate               | Active Ingredient(s)  | PHI<br>(d) | REI<br>(h) | Bee<br>TR |
|-----------|------------------------------------|----------------------------|-----------------------|------------|------------|-----------|
| Apply the | following pre-plant incorpo        | rated or as a soil-surface | spray after planting: |            |            |           |
| 4         | Ridomil Gold 4SL                   | 1.0 to 2.0 pt/A            | mefenoxam             | 0          | 48         | N         |
| 4         | Ultra Flourish 2E                  | 2.0 to 4.0 pt/A            | mefenoxam             | AP         | 48         | N         |

# Leaf Spots (Alternaria and Cercospora), Rhizoctonia Stem Canker, and Powdery Mildew

Rotate fields to allow at least 2 yr between parsnip plantings. Always plant in well-drained soils with a pH of 7.0. Ridge soil over shoulders to prevent pathogen infection. Begin sprays at the first sign of disease and repeat no more than 3 times at 10-day intervals. **Do not** make more than one consecutive application of a FRAC code 11 fungicide.

| Code    | Product Name                 | Product Rate                    | Active Ingredient(s)               | PHI | REI | Bee |
|---------|------------------------------|---------------------------------|------------------------------------|-----|-----|-----|
|         | (*=Restricted Use)           |                                 |                                    | (d) | (h) | TR  |
| Rotate, | or tank-mix the following    |                                 |                                    |     |     |     |
| M05     | chlorothalonil 6F            | 1.5 to 2.0 pt/A                 | chlorothalonil                     | 10  | 12  | N   |
| WITH (  | ONE of the following FRAC of | ode 11 fungicides:              |                                    |     |     |     |
| 7 + 9   | Luna Tranquility 4.16SC      | 8.0 to 11.2 fl oz/A             | fluopyram + pyrimethanil           | 7   | 12  |     |
| 7 + 11  | Luna Sensation 4.25SC        | 5.0 to 5.8 fl oz/A              | fluopyram + trifloxystrobin        | 7   | 12  |     |
| 7 + 11  | Merivon 2.09SC               | 4.4 to 5.5 fl oz/A <sup>1</sup> | fluxapyroxad + pyraclostrobin      | 7   | 12  | N   |
| 11      | azoxystrobin 2.08F           | 9.0 to 15.5 fl oz/A             | azoxystrobin                       | 0   | 12  | N   |
| 11      | Cabrio 20EG                  | 8.0 to 12.0 oz/A                | pyraclostrobin                     | 0   | 12  | N   |
| 11      | Flint Extra 500SC            | 2.0 to 2.9 fl oz/A              | trifloxystrobin (Do not apply near | 7   | 12  | N   |
|         |                              |                                 | Concord grapes, see label)         |     |     |     |

<sup>&</sup>lt;sup>1</sup>Use highest rate for Cercospora Leaf Spot

# Peas (Succulent)

#### **Recommended Varieties**

| Processing        | Season      | Variety <sup>1</sup> | Heat Units | Leaf Type | Reported Disease Reaction <sup>2</sup> |
|-------------------|-------------|----------------------|------------|-----------|--|
| Peas <sup>1</sup> | First Early | Jumpstart            | 1110       | Normal    | F1                                     |
|                   | •           | Strike               | 1140       | Normal    | F1                                     |
|                   | Early       | June                 | 1160       | Normal    | F1                                     |
|                   | ·           | Icepack              | 1170       | afila     | F1                                     |
|                   | Midseason   | Dakota               | 1190       | normal    | F1, PM                                 |
|                   |             | Topps                | 1260       | normal    | F1                                     |
|                   |             | 11P42                | 1275       | afila     | F1                                     |
|                   |             | Marias               | 1290       | normal    | F1                                     |
|                   |             | CS 455 AF            | 1300       | afila     | F1                                     |
|                   |             | Portage              | 1325       | afila     | F1                                     |
|                   |             | M-14                 | 1330       | normal    | F1                                     |
|                   |             | GV 490               | 1380       | normal    | PM                                     |
|                   |             | SV0935QF             | 1390       | afila     | F1, F2, PM, DM                         |
|                   | Late        | Ashton               | 1480       | normal    | F1, DM(I)                              |
|                   |             | Bolero               | 1480       | normal    | F1                                     |
|                   |             | BSC 7120             | 1520       | afila     |  |
|                   |             | Hacienda             | 1520       | afila     | F1, F2, PM                             |
|                   |             | SV7688QF             | 1520       | afila     | F1, F2, PM                             |
|                   |             | Hudson               | 1540       | normal    | F1, F2, PM                             |
|                   |             | PLS 196              | 1550       | afila     | DM(I)                                  |
|                   |             | Dancer               | 1580       | afila     | F1, PM, DM(I)                          |
|                   |             | Grundy               | 1595       | normal    | F1                                     |
|                   |             | Quad                 | 1600       | normal    | F1, PM                                 |

<sup>&</sup>lt;sup>1</sup>Listed in Heat Units order within season. Use varieties recommended by processors.

Consult the University of Delaware Extension website for results from recent processing peas variety trials (http://extension.udel.edu/ag/vegetable-fruit-resources/vegetable-small-fruits-program/variety-trial-results/).

<sup>&</sup>lt;sup>2</sup>Information provided by source seed companies. F1=Resistant to Fusarium Wilt race 1, F2=Resistant to Fusarium Wilt race 2, DM= resistance to Downy Mildew; PM=Resistant to Powdery Mildew, (I) indicates intermediate resistance or tolerance.

| Fresh             | Use     | Variety <sup>1</sup> | Days | Height (Inch) <sup>2</sup> | Reported Disease Reaction <sup>3</sup> |
|-------------------|---------|----------------------|------|----------------------------|--|
| Market            | Shelled | Bolero               | 68   | 30                         | F1                                     |
| Peas <sup>1</sup> |         | Green Arrow          | 70   | 30                         | PM                                     |
| 1 cus             |         | Jumpstart            | 56   | 22                         | F1                                     |
|                   |         | Knight               | 61   | 19                         | F, PM                                  |
|                   |         | Lincoln              | 67   | 30                         | F                                      |
|                   |         | Mr. Big              | 60   | 30                         | F1, PM                                 |
|                   |         | PLS 595              | 72   | 30                         | F1, PM(I)                              |
|                   |         | Progress #9          | 62   | 16                         |  |
|                   |         | Strike               | 49   | 24                         | F                                      |
|                   | Snow    | Avalanche            | 56   | 26                         | F1                                     |
|                   |         | Dwarf Gray Sugar     | 74   | 28                         |  |
|                   |         | Oregon Sugar Pod II  | 60   | 28                         | F1, PM                                 |
|                   | Snap    | Sugar Ann            | 55   | 26                         |  |
|                   | 1       | Sugar Sprint         | 55   | 26                         | PM                                     |
|                   |         | Super Sugar Snap     | 58   | 60                         | F1, PM                                 |

<sup>&</sup>lt;sup>1</sup>Listed alphabetically within use.

#### **Recommended Nutrients Based on Soil Tests**

In addition to using the table below, check the suggestions on rate, timing, and placement of nutrients in your soil test report and chapter B Soil and Nutrient Management. Your state's soil test report recommendations and/or your farm's nutrient management plan supersede recommendations found below. (*continued next page*)

<sup>&</sup>lt;sup>2</sup>Peas that are taller than 24 inches may require trellising.

<sup>&</sup>lt;sup>3</sup>Information provided by source seed companies: F=general Fusarium Wilt resistant, F1=Resistant to Fusarium Wilt race 1, PM=Powdery Mildew resistant.

Recommended Nutrients Based on Soil Tests - continued

|                   |          | Soi                                  | l Phospl | norus Le | evel                    | So  | il Potas | sium Le | vel                        |                            |
|-------------------|----------|--------------------------------------|----------|----------|-------------------------|-----|----------|---------|----------------------------|----------------------------|
|                   |          | Low                                  | Med      | High     | Very                    | Low | Med      | High    | Very                       |                            |
| Peas <sup>1</sup> |          |                                      |          | (Opt)    | High                    |     |          | (Opt)   | High                       |                            |
| reas              | N (lb/A) | P <sub>2</sub> O <sub>5</sub> (lb/A) |          |          | K <sub>2</sub> O (lb/A) |     |          |         | Nutrient Timing and Method |                            |
|                   | 40-80    | 120                                  | 80       | 40       | $0^{2}$                 | 120 | 80       | 40      | $0^{2}$                    | Total nutrient recommended |
|                   | 40-80    | 120                                  | 80       | 40       | $0^{2}$                 | 120 | 80       | 40      | $0^{2}$                    | Broadcast and disk-in      |

<sup>&</sup>lt;sup>1</sup>Apply 20-30 lb/A of sulfur (S) for most soils.

### **Seed Treatment**

Use seed already treated with an approved treatment or treat seed with a slurry or dust that contains an approved commercial fungicide-insecticide mixture. See the Disease Control section below.

## Seeding and Spacing

Peas thrive in cool weather and can tolerate light frost. Planting for processing is based on the heat unit theory. Plant peas between February 25 and April 30 when soil conditions are favorable. For processing peas, drill 250-275 lb/A of seed in rows 6-8 inches apart. For fresh market peas, seed 80-120 lb/A (25 seeds per ft in a band) in 30-36 inch rows. Sow at a depth of no more than 1 inch unless soil is dry. Use press wheel drill or seeder to fix seeds into soil. There is the potential for mid to late summer plantings for fall harvest where local markets exist. Fall plantings usually yield less than spring plantings.

#### **Harvest and Post-Harvest Considerations**

Processing peas are mature from May 20 through July 5. Pick shelling types while they are firm, but still succulent. Harvest snow peas before seed swelling becomes too pronounced. Crisp fleshy snap types should be picked when they are round and firm, but still succulent. Peas in pod, shelled peas, and edible pod peas lose part of their sugar content, on which much of their flavor depends, unless they are cooled to near 32°F (0°C) immediately after harvest and maintained at 32°F and 90-95% relative humidity. Forced air cooling is preferred since it does not result in surface moisture formation and minimizes the risk of decay. After precooling, the peas should be packed with crushed ice (top ice) to maintain freshness and turgidity. Top ice provides the desired high humidity to prevent wilting. Temperatures should not exceed 34°F (1°C) when any moisture is present on the surface of the peas or rapid decay and deterioration will occur. Edible pod peas, peas in pod, and shelled peas are only salable for 1-2 weeks even at 32°F unless packed in crushed ice. With top ice, the storage period may be extended a week.

#### **Pea Shoots**

Peas, preferably snap and snow pea varieties, may also be grown for shoots for local markets. Follow the instructions for planting and spacing described above. When plants are 8-12 inches tall, clip off the growing points plus one pair of leaves to encourage branching. These clippings can be used as a first harvest. Keep clipping the top 2-6 inches of each plant after regrowth, every 3-4 weeks. Harvested shoots should include the top pair of small leaves, delicate tendrils and a few larger leaves and blossoms or immature buds. Select undamaged, fresh, crisp and bright green shoots. Harvest a planting until shoots begin to taste bitter. Pea shoots for fall harvest are planted mid to late summer and harvested until a hard freeze. Shoots may also be grown in high tunnels throughout the fall, winter, and early spring. Pea shoots have a short storage life and should be marketed within 2 days after harvest. Rapidly precool shoots to 32°F, and store at 32-34°F (0-1°C) and 98-100% relative humidity. Freezing will damage leaf tissues, so maintain storage temperatures above 28°F (-2°C).

# **Weed Control**

# THE LABEL IS THE LAW-see the Pesticide Use Disclaimer on the first page of chapter F. Recommended Herbicides

- **1.** Identify the weeds in each field and select recommended herbicides. More information is available in the "Herbicide Effectiveness on Common Weeds in Vegetables" (Table E-3) in chapter E Pest Management.
- 2. Minimize herbicide resistance development. Identify the herbicide mode of action group number and follow recommended good management practices; bolded group numbers in tables below are herbicides at higher risk for selecting resistant weed populations. Include non-chemical weed control whenever possible.

<sup>&</sup>lt;sup>2</sup>In VA, crop replacement values of 20 lb/A of P<sub>2</sub>O<sub>5</sub> and 20 lb/A of K<sub>2</sub>O are recommended on soils testing Very High.

#### 1. Non-Selective or Burndown

| Group | Product Name<br>(*=Restricted Use) | Product Rate     | Active Ingredient | Active Ingredient Rate | PHI<br>(d) | REI<br>(h) |
|-------|------------------------------------|------------------|-------------------|------------------------|------------|------------|
| 9     | Roundup PowerMax 4.5L              | 16 to 32 fl oz/A | glyphosate        | 0.75 to 1.13 lb        |            | 4          |
|       | "Generic" glyphosate 3L            | 24 to 48 fl oz/A |                   | acid equivalent/A      |            |            |

-Apply pre-plant or preemergence. Some glyphosate formulations may require an adjuvant, refer to label.

-Tank mix with appropriate herbicides for residual weed control. Glyphosate controls many perennial weeds as well as annuals if applied when the weed is actively growing and has reached the stage of growth listed on the label. Repeat applications are allowed, with maximum application of 5.3 qt/A per year.

22 Gramoxone SL 2.0\* 2.5 to 4 pt/A Gramoxone SL 3.0\* 2.5 to 4 pt/A 1.7 to 2.7 pt/A

- -Apply pre-plant or preemergence. Always include an adjuvant (nonionic surfactant or crop oil concentrate). Tank mix with appropriate herbicides for residual weed control. Paraquat may not control established grasses. Spray coverage is essential for optimum control.
- -Rainfastness 30 min. A maximum of 3 applications per year are allowed.
- -Restricted-use pesticide. Only certified applicators, who successfully complete the paraquat-specific training, can mix, load or apply paraquat. Application of paraquat "under the direct supervision" of a certified applicator is no longer allowed. Required training link (http://usparaquattraining.com); certified applicators must repeat training every three years.

## 2. Soil-Applied (Pre-plant Incorporated or Preemergence)

| Group | Product Name<br>(*=Restricted Use) | Product Rate     | Active Ingredient | Active Ingredient Rate | PHI<br>(d) | REI<br>(h) |
|-------|------------------------------------|------------------|-------------------|------------------------|------------|------------|
| 2     | Pursuit 2L                         | 1.5 to 2 fl oz/A | imazethapyr       | 0.024 to 0.032 lb/A    |            | 4          |

- -Shallow, thorough incorporation improves consistency of performance when dry weather follows application.
- -Primarily controls broadleaf weeds. Use in combination with another herbicide to control annual grasses.
- -In DE, MD, and VA do not apply more than 2 fl oz/A to sand or loamy sand soils; other states in the region can use up to 3 fl oz/A.
- -Pursuit residues persist in the soil after harvest and may affect following crops (check the label).

-Maximum number of applications per year: 1.

| 13    | Command 3ME | 1.3 pt/A   | clomazone | 0.5 lb/A  |   | 12 |
|-------|-------------|------------|-----------|-----------|---|----|
| 4 1 . | . 1 1 1     | 1 11 6 1 1 |           | 1 1 6 1 1 | • |    |

2

- -Apply to control annual grasses and many broadleaf weeds including common lambsquarters, velvetleaf, spurred anoda, and jimsonweed. Mustards, morningglory species, and pigweed species will not be controlled.
- -Some temporary injury, seen as a partial whitening of leaf and/or stem of the crop, may be observed after seedling emergence. Complete recovery from early injury will occur without affecting yield or delaying maturity.
- -Rates of 4 to 8 fl oz are often used to reduce risk of injury.
- -WARNING: Command spray or vapor drift may injure sensitive crops and other vegetation up to several hundred yards from the point of application. **Do not** apply adjacent to sensitive crops (see label) or vegetation, or under unfavorable wind or weather conditions. -Herbicide residues may limit subsequent cropping options when Command is used for weed control in peas. See planting restrictions on the label.

-Maximum number of applications per season: 1.

| ı | 15 | Dual Magnum 7.62E | 0.5 to 1 pt/A | s-metolachlor | 0.48 to 0.96 lb/A | 60 | 24 |
|---|----|-------------------|---------------|---------------|-------------------|----|----|

- -Primarily controls annual grasses, suppresses yellow nutsedge, and suppresses or controls certain annual broadleaf weeds including pigweed and nightshade species. Common lambsquarters and common ragweed will NOT be controlled.
- -Recommended rates may be lower than the labeled rate to reduce the risk of crop injury. The use of less than 1 pt/A of Dual Magnum may reduce the duration or level of control of some weeds. Cold wet weather after application increases the risk of crop injury, which may delay maturity. Use the minimum recommended rate or choose another herbicide when cold wet weather is anticipated.
- -Other generic versions of metolachlor and s-metolachlor may be available and may or may not be labeled for use in the crop.
- -Maximum number of applications per season: 1.

# 3. Postemergence

| <b>2.1</b> OSC | amer genee                         |                                   |                    |                        |         |            |
|----------------|------------------------------------|-----------------------------------|--------------------|------------------------|---------|------------|
| Group          | Product Name<br>(*=Restricted Use) | Product Rate                      | Active Ingredient  | Active Ingredient Rate | PHI (d) | REI<br>(h) |
| 1              | Select 2EC<br>Select Max 0.97EC    | 6 to 8 fl oz/A<br>9 to 16 fl oz/A | clethodim          | 0.07 to 0.125 lb/A     | 14      | 12         |
|                | Assure II/Targa 0.88EC             | 6 to 12 fl oz/A                   | quizalofop-P-ethyl | 0.04 to 0.08 lb/A      | 15      | 12         |
|                | Poast 1.5EC                        | 1 to 1.5 pt/A                     | sethoxydim         | 0.2 to 0.3 lb/A        | 15      | 12         |

-Select 2EC: use crop oil concentrate (COC) at 1% v/v (1 gal/100 gal of spray solution).

**Select Max**: use nonionic surfactant (NIS) at 0.25% v/v (1 qt/100 gal of spray solution).

**Assure II/Targa**: use COC at 1% v/v. **Poast**: use COC at 1% v/v.

-The use of COC may increase the risk of crop injury under hot or humid conditions. To reduce this risk, omit additives or switch to NIS when grasses are small and soil moisture is adequate. Addition of nitrogen is not recommended.

<sup>3.</sup> Postemergence Select, Select Max, Assure, Targa, Poast - continued next page

#### 3. Postemergence Select, Select Max, Assure, Targa, Poast - continued

- -Use lower labeled rates for annual grass control and higher labeled rates for perennial grass control.
- -Yellow nutsedge, wild onion, wild garlic, and broadleaf weeds will not be controlled. Controls many annual and certain perennial grasses, including annual bluegrass, but Poast is preferred for goosegrass control. For best results, treat annual grasses when they are actively growing and before tillers are present. Control may be reduced if grasses are large or under hot or dry weather conditions.
- -Repeated applications may be necessary to control certain perennial grasses. If repeat applications are necessary, allow 14 days between applications.
- -Rainfastness is 1 h.
- -Do not tank mix with or apply within 2 to 3 days of any other pesticide, unless labeled, as this may increase the risk of crop injury or reduce the control of grasses.
- **-Do not** apply more than 8 fl oz/A of Select 2EC in a single application and **do not** exceed 2 pt/A for the season; **do not** apply more than 16 fl oz/A of Select Max in a single application and **do not** exceed 4 pt/A for the season.
- -Do not exceed more than 14 fl oz Assure/Targa for the season. Do not apply more than 2.5 pt/A Poast in a single application and do not exceed 5 pt/A for the season.

-Do not exceed more than 14 fl oz/A Assure II/Targa for the season.

| 2 | Pursuit 2L | 1.5 to 3 fl oz/A  | imazethapyr      | 0.024 to 0.048 lb/A    | <br>4 |
|---|------------|-------------------|------------------|------------------------|-------|
| _ |            | 110 00 0 11 02,11 | 11110120011019,1 | 0.02 : 60 0.0 :0 10/11 |       |

- -Apply early postemergence to control annual broadleaf weeds and some grasses when the crop is at least 3-inches tall (after 1-true leaf stage) but before 5 nodes before flowering. Add nonionic surfactant to be 0.25% of the spray solution (1 qt/100 gal of spray).
- -Pursuit can delay maturity if growing conditions are less than favorable at time of application.
- -Rainfastness is 1 h.

-Do not apply more than 1 application per growing season.

| 2 | Raptor 1L | 3 fl oz/A | imazamox | 0.023 lb/A | <br>4 |
|---|-----------|-----------|----------|------------|-------|
|   |           |           |          |            |       |

- -Apply to control annual broadleaf weeds and some grasses when the crop is at least 3-inches tall but before 5 nodes before flowering. -Add nonionic surfactant to be 0.25% of the spray solution (1 qt/100 gal of spray); **do not** use nitrogen fertilizer in spray solution.
- -In DE and MD, Basagran must always be added to the spray mixture to reduce crop injury; mix 6 to 16 fl oz/A of bentazon (Basagran) to reduce the expression of injury symptoms or use. **Varisto 4.18L** which is a prepackaged mixture of Raptor plus Basagran; 21 fl oz of Varisto = 4 fl oz of Raptor and 21 fl oz of Basagran 4L
- -The use of trifluralin (e.g., Treflan) before Raptor application may increase the possibility and severity of crop injury.
- -Use Raptor only if good agronomic practices have been used to establish and maintain the crop.

-Rainfastness is 1 h. Do not apply more than 3 fl oz/A per year and more than 1 application per growing season.

| l | 4          | Thistrol 2L  | 2 to 6 pt/A                  | MCPB                          | 0.5 to 1.5 lb/A |  | 24 |  |  |
|---|------------|--|------------------------------|-------------------------------|-----------------|--|----|--|--|
| ſ | -Apply pos | -Apply postemergence to control certain annual broadleaf weeds (e.g., lambsquarters, pigweed, smartweed, morningglory) and Canada        |                              |                               |                 |  |    |  |  |
| l | thistle wh | thistle when the crop is from shoot emergence to 3-leaf nodes before flowering. Typical application is from 6 to 12 nodes.               |                              |                               |                 |  |    |  |  |
| l | -Tank mix  | with Basagran to broaden w   | veed control spectrum. See l | abel for additional guideline | s.              |  |    |  |  |
| l | -Do not sp | <b>Do not</b> spray peas under moisture stress and when air temperatures exceed 90F. Temporary twisting may occur on some pea varieties. |                              |                               |                 |  |    |  |  |

6 Basagran 4L 1.5 to 2 pt/A **bentazon** 0.75 to 1 lb/A 30 12

-Apply after peas have more than 3 pairs of leaves. **Do not** add oil concentrate. Ground application in a minimum of 20 gal/A is preferred. For broadleaf weed control only. See label for weed size for effective control. Rainfastness is 8 h.

## 4. Postharvest

| Group | Product Name<br>(*=Restricted Use) | Product Rate | Active Ingredient | Active Ingredient Rate | PHI<br>(d) | REI<br>(h) |
|-------|------------------------------------|--------------|-------------------|------------------------|------------|------------|
| 22    | Gramoxone SL 2.0*                  | 2.5 pt/A     | paraquat          | 0.6 lb/A               |            | 24         |
|       | Gramoxone SL 3.0*                  | 1.7 pt/A     |                   |                        |            |            |

- -A Special Local Needs Label 24(c) has been approved in VA (expires 12/31/2022) and a Supplemental Label in DE for the use of Gramoxone SL 2.0 for postharvest application to desiccate the crop. -Apply after the last harvest. Always include an adjuvant. Spray coverage is essential for optimum effectiveness. See the label for additional information and warnings. -Rainfastness 30 min. A maximum of 2 applications for crop desiccation are allowed.
- -Restricted-use pesticide. Only certified applicators, who successfully complete the paraquat-specific training, can mix, load or apply paraquat. Application of paraquat "under the direct supervision" of a certified applicator is no longer allowed. Required training link (http://usparaquattraining.com); certified applicators must repeat training every three years.

**5. Other Labeled Herbicides** These products are labeled but limited local data are available; and/or are labeled but not recommended in our region due to potential crop injury concerns.

| Group | Product Name (*=Restricted Use) | Active Ingredient |
|-------|---------------------------------|-------------------|
| 3     | Prowl 3.3 EC / Prowl H2O        | pendimethalin     |
| 3     | Treflan                         | trifluralin       |
| 7     | Lorox                           | linuron           |
| 14    | Aim                             | carfentrazone     |
| 14    | Sharpen                         | saflufenacil      |
| 14    | Sulfentrazone                   | sulfentrazone     |

# **Insect Control**

# THE LABEL IS THE LAW-see the Pesticide Use Disclaimer on the first page of chapter F. Recommended Insecticides

### **Soil Pests**

# **Seed Maggots**

Commercially applied seed treatments only: thiamethoxam (Cruiser 5FS).

# **Above-ground Pests**

# Armyworms and Other "Worm" or Caterpillar Pests

Armyworms often feed in groups on leaves and also attack pods. An action threshold of 30 larvae per 3 ft of row or about 20% defoliation is often used pre-pod. Note that some localized corn earworm, armyworm, and soybean looper populations have developed resistance to pyrethroids (Group 3A), and that these insecticides should be used with caution and rotated to other insecticide classes within a season.

| Apply o | ne of the following formulat | ions:                |  |           |     |     |
|---------|------------------------------|----------------------|--|-----------|-----|-----|
| Group   | Product Name                 | Product Rate         | Active Ingredient(s)                   | PHI       | REI | Bee |
|         | (*=Restricted Use)           |                      |  | (d)       | (h) | TR  |
| 1A      | Lannate LV*                  | 1.5 to 3 pt/A        | methomyl                               | see label | 48  | Н   |
| 3A      | Asana XL*                    | 2.9 to 9.6 fl oz/A   | esfenvalerate                          | 3         | 12  | Н   |
| 3A      | Baythroid XL*                | 1.6 to 2.1 fl oz/A   | beta-cyfluthrin                        | 3         | 12  | Н   |
| 3A      | Brigade 2EC*, others         | 2.1 to 6.4 fl oz/A   | bifenthrin                             | 3         | 12  | Н   |
| 3A      | Declare*                     | 1.02 to 1.54 fl oz/A | gamma-cyhalothrin                      | 7         | 24  | Н   |
| 3A      | Hero EW*                     | 4.0 to 10.3 fl oz/A  | zeta-cypermethrin + bifenthrin         | 3         | 12  | Н   |
| 3A      | Lambda-Cy 1EC*, others       | 1.92 to 3.84 fl oz/A | lambda-cyhalothrin                     | 7         | 24  | Н   |
| 3A      | Mustang Maxx*                | 1.28 to 4.0 fl oz/A  | zeta-cypermethrin                      | 1         | 12  | Н   |
| 3A+4A   | Brigadier*                   | 5.6 fl oz/A          | bifenthrin + imidacloprid - foliar     | 7         | 12  | Н   |
| 3A+28   | Besiege*                     | 5.0 to 10.0 fl oz/A  | lambda-cyhalothrin+chlorantraniliprole | 7         | 24  | Н   |
| 3A+28   | Elevest*                     | 4.8 to 9.6 fl oz/A   | bifenthrin + chlorantraniliprole       | 3         | 12  | Н   |
| 5       | Blackhawk 36WG               | 1.7 to 3.3 oz/A      | spinosad                               | 3         | 4   | M   |
| 5       | Radiant SC                   | 3.0 to 8.0 fl oz/A   | spinetoram                             | 3         | 4   | M   |
| 18      | Intrepid 2F                  | 4.0 to 16.0 fl oz/A  | methoxyfenozide                        | 7         | 4   | L   |
| 28      | Coragen 1.67SC               | 5.0 to 7.5 fl oz/A   | chlorantraniliprole - soil             | 1         | 4   | L   |
| 28      | Coragen 1.67SC               | 3.5 to 7.5 fl oz/A   | chlorantraniliprole - foliar           | 1         | 4   | L   |
| 28      | Exirel                       | 10.0 to 20.5 fl oz/A | cyantraniliprole (CEW/ECB only)        | 1         | 12  | Н   |
| 28      | Vantacor                     | 1.7 to 2.5 fl oz/A   | chlorantraniliprole - soil             | 1         | 4   | L   |
| 28      | Vantacor                     | 1.2 to 2.5 fl oz/A   | chlorantraniliprole - foliar           | 1         | 4   | L   |
| 28      | Verimark                     | 6.75 to 13.5 fl oz   | cyantraniliprole (FAW only) - soil     | n/a       | 4   | Н   |

#### **Cutworms**

See also section E 3.1. Soil Pests - Detection and Control.

| Apply on | e of the following formulation     | ons:                |  |            |            |           |
|----------|------------------------------------|---------------------|--|------------|------------|-----------|
| Group    | Product Name<br>(*=Restricted Use) | Product Rate        | Active Ingredient(s)                     | PHI<br>(d) | REI<br>(h) | Bee<br>TR |
| 1A       | Sevin XLR Plus                     | 1.0 to 1.5 qt/A     | carbaryl                                 | 3          | 12         | Н         |
| 1B       | Diazinon AG500*1                   | 2.0 to 4.0 qt/A     | diazinon                                 | 45         | 72         | Н         |
| 3A       | Asana XL*                          | 5.8 to 9.6 fl oz/A  | esfenvalerate                            | 3          | 12         | Н         |
| 3A       | Baythroid XL*                      | 0.8 to 1.6 fl oz/A  | beta-cyfluthrin                          | 3          | 12         | Н         |
| 3A       | Brigade 2EC*, others               | 2.1 to 6.4 fl oz/A  | bifenthrin                               | 3          | 12         | Н         |
| 3A       | Hero EW*                           | 4.0 to 10.3 fl oz/A | zeta-cypermethrin + bifenthrin           | 3          | 12         | Н         |
| 3A       | Lambda-Cy 1EC*, others             | 1.92 to 3.2 fl oz/A | lambda-cyhalothrin                       | 7          | 24         | Н         |
| 3A       | Mustang Maxx*                      | 1.28 to 4.0 fl oz/A | zeta-cypermethrin                        | 1          | 12         | Н         |
| 3A       | Warrior II*                        | 0.96 to 1.6 fl oz/A | lambda-cyhalothrin                       | 7          | 24         | Н         |
| 3A+4A    | Brigadier*                         | 5.6 fl oz/A         | bifenthrin + imidacloprid - foliar       | 7          | 12         | Н         |
| 3A+28    | Besiege*                           | 5.0 to 8.0 fl oz/A  | lambda-cyhalothrin + chlorantraniliprole | 7          | 24         | Н         |
| 3A+28    | Elevest*                           | 4.8 to 9.6 fl oz/A  | bifenthrin + chlorantraniliprole         | 3          | 12         | Н         |

<sup>&</sup>lt;sup>1</sup>Broadcast just before planting and immediately incorporate into soil

## **Pea Aphids**

Treat when there are 5-10 aphids per plant or 50 or more aphids per sweep in a 15-inch sweep net.

| Apply on | e of the following formulation     | ons:                     |                                    |           |            |           |
|----------|------------------------------------|--------------------------|------------------------------------|-----------|------------|-----------|
| Group    | Product Name<br>(*=Restricted Use) | Product Rate             | Active Ingredient(s)               | PHI (d)   | REI<br>(h) | Bee<br>TR |
| 1A       | Lannate LV*                        | 1.5 to 3.0 pt/A          | methomyl                           | see label | 48         | Н         |
| 1B       | Dimethoate 400                     | 0.32 pt/A                | dimethoate                         | 01        | 48         | Н         |
| 3A       | Asana XL*                          | 5.8 fl oz to 9.6 fl oz/A | esfenvalerate                      | 3         | 12         | Н         |
| 3A+4A    | Brigadier*                         | 3.8 to 5.6 fl oz/A       | bifenthrin + imidacloprid - foliar | 7         | 12         | Н         |
| 4A       | Admire Pro                         | 7.0 to 10.5 fl oz/A      | imidacloprid - soil                | 21        | 12         | Н         |
| 4A       | Admire Pro                         | 1.2 fl oz/A              | imidacloprid - foliar              | 7         | 12         | Н         |
| 4A       | Assail 30SG                        | 2.5 to 5.3 oz/A          | acetamiprid                        | 7         | 12         | M         |
| 4D       | Sivanto Prime or 200SL             | 7.0 to 14.0 fl oz/A      | flupyradifurone                    | 7         | 4          | M         |
| 7C+23    | Senstar                            | 8.0 to 10.0 fl oz/A      | spirotetramat + pyriproxifen       | 7         | 12         | L         |
| 23       | Movento                            | 4.0 to 5.0 fl oz/A       | spirotetramat                      | 1         | 24         | L         |
| 23       | Movento HL                         | 2.0 to 2.5 fl oz/A       | spirotetramat                      | 1         | 24         | L         |
| 29       | Beleaf 50SG                        | 2.8 oz/A                 | flonicamid                         | 7         | 12         | L         |

<sup>&</sup>lt;sup>1</sup>Mechanical Harvest only

# **Disease Control**

# THE LABEL IS THE LAW-see the Pesticide Use Disclaimer on the first page of chapter F. Recommended Fungicides

#### **Seed Treatment**

Use seed already treated with an approved seed treatment or treat seed with a slurry or dust that contains an approved commercial fungicide-insecticide mixture. Use seed treated with:

| Code     | Product Name               | Product Rate                   | Active Ingredient(s) | PHI | REI | Bee |
|----------|----------------------------|--------------------------------|----------------------|-----|-----|-----|
|          | (*=Restricted Use)         |                                |                      | (d) | (h) | TR  |
| For Rhiz | octonia and Fusarium Contr | ol:                            |                      |     |     |     |
| 12       | Maxim 4FS                  | 0.08 to 0.16 fl oz/100 lb seed | fludioxonil          |     | 12  | L   |
| For Pyth | ium Control:               |                                |                      |     |     |     |
| 4        | Apron XL                   | 0.16 to 0.64 fl oz/100 lb seed | mefenoxam            |     | 48  | N   |
| 4        | Allegiance FL              | 0.75 fl oz/100 lb seed         | metalaxyl            |     | 24  | N   |

## Damping-off caused Pythium and Rhizoctonia

Rotate and allow 4 to 5 years between plantings. Do not double crop with another legume of any type.

| Code      | Product Name                 | Product Rate                   | Active Ingredient(s)     | PHI | REI | Bee |
|-----------|------------------------------|--------------------------------|--------------------------|-----|-----|-----|
| A l a     | (*=Restricted Use)           | to the lebel.                  |                          | (d) | (h) | TR  |
|           | e of the following according | to the label:                  |                          |     |     |     |
| Pythium 1 | root rot only:               |                                |                          |     |     |     |
| 4         | Ridomil Gold 4SL             | 0.5 to 1.0 pt/A                | mefenoxam                |     | 48  | N   |
| 4         | Ultra Flourish 2E            | 1.0 to 2.0 pt/A                | mefenoxam                | AP  | 48  | N   |
| 4         | MetaStar 2E AG               | 2.0 to 4.0 pt/A                | metalaxyl                |     | 48  | N   |
| For Pythi | um and/or Rhizoctonia root   | rots:                          |                          |     |     |     |
| 4 + 11    | Uniform 3.66SE               | 0.34 fl oz/1000 ft of row in-  | mefenoxam + azoxystrobin | AP  | 0   | N   |
|           |                              | furrow, see label              |                          |     |     |     |
| Rhizoctor | nia root rot only:           |                                |                          |     |     |     |
| 11        | azoxystrobin 2.08F           | 0.40 to 0.80 fl oz/1000 row ft | azoxystrobin             | 0   | 4   | N   |

# **Bacterial and Fungal Diseases**

# **Ascochyta Blight**

Ascochyta Blight is favored by long periods of leaf wetness and heavy growth of vines that creates a moist environment under the pea vine canopy. Plant fungicide treated seed. Deeply incorporate crop debris immediately after harvest before the fungus can be dispersed by wind or rain. Scout on a regular basis; the disease can develop and spread rapidly. In fields with a history of Ascochyta Blight apply one of the following fungicides preventatively and rotate between fungicides every 7 days as long as conditions favor disease development. (*continued next page*)

#### F. Peas

Ascochyta Blight - continued

| Code   | Product Name                | Product Rate        | Active Ingredient(s)          | PHI          | REI | Bee |
|--------|-----------------------------|---------------------|-------------------------------|--------------|-----|-----|
|        | (*=Restricted Use)          |                     |                               | ( <b>d</b> ) | (h) | TR  |
| 7      | Endura 70W                  | 8.0 to 11.0 oz/A    | boscalid                      | 7            | 12  |     |
| 7 + 11 | Priaxor 4.17SC <sup>1</sup> | 4.0 to 8.0 fl oz/A  | fluxapyroxad + pyraclostrobin | 7            | 12  | N   |
| 11     | azoxystrobin 2.08F          | 6.0 to 15.5 fl oz/A | azoxystrobin                  | 0            | 4   | N   |
| 11     | Headline 2.09EC             | 6.0 to 9.0 fl oz/A  | pyraclostrobin                | 7            | 12  | N   |

<sup>&</sup>lt;sup>1</sup>Also effective for Powdery Mildew.

# **Bacterial Blight**

The pathogen can be seedborne so source high quality seed. Avoid walking or moving equipment through fields when vines are wet, as this will spread the disease. Copper-based fungicides may provide some suppression.

# Downy Mildew (Peronospora viciae)

Management strategies include planting recommended resistant cultivars, crop rotations of 3 years or more, and effective seed treatments (*e.g.*, Allegiance FL or Apron XL) prior to seeding. Avoid planting in fields that had peas the previous year because the pathogen can overwinter on old debris. Downy Mildew development is favored by prolonged cool, wet weather conditions.

| Code   | Product Name<br>(*=Restricted Use) | Product Rate       | Active Ingredient(s)          | PHI<br>(d) | REI<br>(h) | Bee<br>TR |
|--------|------------------------------------|--------------------|-------------------------------|------------|------------|-----------|
| 7 + 11 | Priaxor 4.17SC                     | 4.0 to 8.0 fl oz/A | fluxapyroxad + pyraclostrobin | 7          | 12         | N         |

#### **Fusarium Wilt**

Use resistant cultivars if available. Plant as early as possible to minimize crop growth when soil temperatures are ideal for Fusarium Wilt development (68 to  $72^{\circ}F$ ).

## **Powdery Mildew**

Powdery Mildew is favored by warm, dry days and cool nights that lead to dew formation. Disease severity is usually highest in late summer. Fall plantings are most susceptible. If available plant resistant or less susceptible cultivars. At first appearance of symptoms, apply one of the following and rotate between different fungicides as long as conditions favor disease development.

| Code   | Product Name                | Product Rate         | Active Ingredient(s)              | PHI          | REI          | Bee |
|--------|-----------------------------|----------------------|-----------------------------------|--------------|--------------|-----|
|        | (*=Restricted Use)          |                      |                                   | ( <b>d</b> ) | ( <b>h</b> ) | TR  |
| M02    | sulfur (OMRI) <sup>1</sup>  | 3.0 to 10.0 lb/A     | sulfur                            |              | 24           | N   |
| 7      | Endura 70W                  | 8.0 to 11.0 oz/A     | boscalid                          | 7            | 12           |     |
| 3 + 7  | Aprovia Top 1.62EC          | 10.5 to 11.0 fl oz/A | difenoconazole + benzovindiflupyr | 14           | 12           |     |
| 7 + 11 | Priaxor 4.17SC <sup>2</sup> | 4.0 to 8.0 fl oz/A   | fluxapyroxad + pyraclostrobin     | 7            | 12           | N   |

<sup>&</sup>lt;sup>1</sup>Some sulfur-based products are OMRI listed for use in organic production systems.

White Mold (Sclerotinia)/Grav Mold (Botrytis)

| Code                   | Product Name                      | Product Rate                              | Active Ingredient(s)            | PHI       | REI          | Bee  |
|------------------------|-----------------------------------|---|---------------------------------|-----------|--------------|------|
|                        | (*=Restricted Use)                |   |                                 | (d)       | ( <b>h</b> ) | TR   |
| Pre-plan               | nt. Apply 3 to 4 months prior     | to planting to reduce levels of sclerotia | inoculum in the soil. Incorpora | te to a d | lepth of     | 1-2  |
| inches. l              | Do not plow before seeding pe     | as to avoid moving untreated sclerotia    | from lower to upper soil layers | . See lab | oel for n    | nore |
| detailed instructions. |                                   |   |                                 |           |              |      |
| 44                     | Contans 5.3WG (OMRI) <sup>1</sup> | 1.0 to 4.0 lb/A                           | Coniothyrium minitans           | 0         | 4            | N    |
| At the b               | eginning of flowering or prior    | to onset of disease apply:                |                                 |           |              |      |
| 7                      | Endura 70W <sup>2</sup>           | 8.0 to 11.0 oz/A                          | boscalid                        | 7         | 12           |      |
| 7                      | Fontelis 1.67SC                   | 16.0 to 30.0 fl oz/A                      | penthiopyrad                    | 0         | 12           | L    |
| 7 + 11                 | Priaxor 4.17SC                    | 6.0 to 8.0 fl oz/A (suppression only)     | fluxapyroxad + pyraclostrobin   | 7         | 12           | N    |

<sup>&</sup>lt;sup>1</sup>Only effective for White Mold

#### Viruses

Use resistant varieties when possible and manage aphid populations.

<sup>&</sup>lt;sup>2</sup>Also effective for Ascochyta Blight.

<sup>&</sup>lt;sup>2</sup>Apply at 7 to 10 d interval, maximum 2 applications per growing season.

# **Peppers**

# **Recommended Varieties**

| Variety (al | l hybrids) <sup>1</sup>         | Color <sup>2</sup> |           |     | Dis | sease Ro | esistanc | e <sup>3</sup> |     |      |
|-------------|---------------------------------|--------------------|-----------|-----|-----|----------|----------|----------------|-----|------|
|             |                                 |                    | BLSR      | CMV | PVY | PHY      | TEV      | TM             | TMV | TSWV |
| Bell        | Aristotle                       | G/R                | 1-3       |     |     | T        |          | R              |     |      |
| Type        | Delirio                         | G/O                |           |     |     |          |          |                | R   | R    |
| JF          | Early Sunsation                 | G/Y                | 0-3, 7, 8 |     |     |          |          |                |     |      |
|             | Flavorburst                     | G/Y                |           |     |     |          |          |                |     |      |
|             | Intruder                        | G/R                | 1-3       |     |     | T        | R        |                | R   |      |
|             | Mecate                          | G/Y                | 1-3       |     |     |          |          |                | R   |      |
|             | Mercer                          | G/R                | 0-3, 7, 8 |     |     | T        |          |                | R   |      |
|             | Nitro S-10                      | G/R                | 0-10      |     |     | T        |          |                | R   | T    |
|             | Red Knight                      | G/R                | 1-3       |     | R   |          |          |                |     |      |
|             | Revolution                      | G/R                | 1-3, 5    | Т   |     | T        |          |                |     |      |
|             | Shogun S-10                     | G/R                | 0-10      |     |     |          |          |                | R   | T    |
|             | Turnpike                        | G/R                | 0-5, 7-9  |     |     | T        |          |                |     |      |
|             | 1819                            | G/R                | 1-5       |     |     | Т        |          |                |     |      |
|             | 3964                            | G/R                | 0-4, 7-9  |     |     |          |          |                |     |      |
|             | 9325                            | G/R                | 0-10      |     |     |          |          |                |     |      |
| Cherry      | Fireball (hot)                  | G/R                |           |     |     |          |          |                |     |      |
| Type        | Grandi (hot)                    | G/R                |           |     |     |          |          |                |     |      |
| Турс        | Super Sweet Cherry              | G/R                |           |     |     |          |          |                | Т   |      |
| Sweet       | Aruba                           | LG                 |           |     |     | Т        |          |                | _   |      |
| Frying      | Biscayne                        | LY                 |           |     |     | 1        |          |                |     |      |
| Type        | Carmen                          | G/R                |           |     |     |          |          |                |     |      |
| Турс        | Key West                        | LG/R               | 1-3       |     |     |          |          |                |     |      |
|             | Red Crest                       | G/R                | 1.5       |     |     |          |          |                |     |      |
|             | Yellow Crest                    | G/Y                |           |     |     |          |          |                |     |      |
| Hot         | Campeon (Jalapeno)              | G/R                | 0-3, 7, 8 |     | R   |          |          |                |     |      |
| Type        | Charger (Anaheim)               | G/DR               | 0-3, 7, 0 |     | K   |          |          |                |     | I    |
| Турс        | Compadre (Jalapeno)             | G/DR<br>G/R        |           |     |     |          |          |                |     | -    |
|             | El Jefe (Jalapeno)              | G/R                | 0-3, 7, 8 |     | R   |          | Т        |                |     |      |
|             | Mesilla (Cayenne)               | G/R                | 0 3, 7, 0 |     | R   |          | R        |                | R   |      |
|             | Nainari (Cayenne)               | G/R                |           |     | - 1 |          | IX.      |                | - 1 |      |
|             | Numex Joe E. Parker (Anaheim)   | G/R                |           |     |     |          |          |                |     |      |
|             | Rayo (Jalapeno, processing)     | G/R                | 1-3       |     |     |          |          |                |     |      |
| Non-Hot     | Pace 105 (Jalapeno, processing) |                    | 1.5       |     |     |          |          |                |     |      |
| Type        | race 105 (sarapeno, processing) | G/R                |           |     |     |          |          |                |     |      |
| Banana      | Doblon                          | Y/R                |           |     |     |          |          |                | R   | R    |
| Pepper      | Inferno (hot)                   | Y/R                |           |     |     |          |          |                |     |      |
| ••          | Pagaent                         | Y/R                | 1-3       |     |     |          |          |                |     |      |
|             | Sopron                          | Y/R                | 1-3       |     |     |          |          |                |     |      |
|             | Sweet Savannah                  | Y/R                |           |     |     |          |          |                |     |      |
|             | Sweet Sunset                    | Y/R                | 1-3       |     |     |          |          |                |     |      |

<sup>&</sup>lt;sup>1</sup>Listed alphabetically within type.

#### **Recommended Nutrients Based on Soil Tests**

In addition to using the table below, check the suggestions on rate, timing, and placement of nutrients in your soil test report and chapter B Soil and Nutrient Management. Your state's soil test report recommendations and/or your farm's nutrient management plan supersede recommendations found below.

Recommended Nutrients Based on Soil Tests - continued next page

<sup>&</sup>lt;sup>2</sup>G/O=Green to Orange, G/R=Green to Red, G/DR=Green to Dark Red, G/Y=Green to Yellow, LG=Light Green, LG/R=Light Green to Red, LY=Light Yellow, Y/R Yellow to Red.

<sup>&</sup>lt;sup>3</sup>Information provided by seed companies; T=tolerant and R=resistant. BLSR=Bacterial Leaf Spot Resistance (races listed), CMV=Cucumber Mosaic Virus, PHY=*Phytophthora capsici*, PVY=Potato Virus Y, TEV=Tobacco Etch Virus, TM=Tobamovirus, TMV=Tobacco Mosaic Virus, TSWV=Tomato Spotted Wilt Virus.

### F. Peppers

Recommended Nutrients Based on Soil Tests - continued

|                        |             | Soi | l Phospl                      | orus Le       | evel         | So  | il Potass        | sium Le       | vel          |                                     |
|------------------------|-------------|-----|-------------------------------|---------------|--------------|-----|------------------|---------------|--------------|-------------------------------------|
|                        |             | Low | Med                           | High<br>(Opt) | Very<br>High | Low | Med              | High<br>(Opt) | Very<br>High |                                     |
|                        | N (lb/A)    |     | P <sub>2</sub> O <sub>5</sub> | (lb/A)        |              |     | K <sub>2</sub> O | (lb/A)        |              | Nutrient Timing and Method          |
|                        | $100-180^3$ | 200 | 150                           | 100           | $0^{4}$      | 200 | 150              | 100           | $0^{4}$      | Total nutrient recommended          |
| Peppers <sup>1,2</sup> |             |     |                               |               |              |     |                  |               |              |                                     |
| Геррего                | 50          | 200 | 150                           | 100           | $0^{4}$      | 200 | 150              | 100           | $0^{4}$      | Broadcast and disk-in               |
|                        |             |     |                               |               |              |     |                  |               |              | or follow fertigation schedule      |
|                        | 50          | 0   | 0                             | 0             | 0            | 0   | 0                | 0             | 0            | Sidedress after first fruit set     |
|                        |             |     |                               |               |              |     |                  |               |              | or follow fertigation schedule      |
|                        | 25-30       | 0   | 0                             | 0             | 0            | 0   | 0                | 0             | 0            | Sidedress later in season if needed |
|                        |             |     |                               |               |              |     |                  |               |              | or follow fertigation schedule      |

<sup>&</sup>lt;sup>1</sup>Apply 1 lb/A of boron (B) with broadcast fertilizer; see also Table B-7. in chapter B Soil and Nutrient Management.

# **Fertigation Schedule Examples**

This table provides examples of fertigation schedules based on two common scenarios – sandy coastal plain soils and heavier upland soils. Modify according to specific soil tests and base fertility.

| Fertigation recommendati      | ons for 75 lb   | N and 125 ll | $K_2O^{1,2}$  |              |              |                  |                  |                  |
|-------------------------------|-----------------|--------------|---------------|--------------|--------------|------------------|------------------|------------------|
| For soils with organic matte  | er content less | than 2% or c | oarse texture | and low to m | edium or def | icient K         |                  |                  |
|                               |                 |              | Nitrogen      | l            |              | Potash           |                  |                  |
| Pre-plant (lb/A) <sup>3</sup> |                 |              | 50            |              |              | 100              |                  |                  |
|                               |                 |              | N             | N            | N            | K <sub>2</sub> O | K <sub>2</sub> O | K <sub>2</sub> O |
| Stage and Description         | Weeks           | Days         | lb/day        | lb/week      | lb/stage     | lb/day           | lb/week          | lb/stage         |
| 1 Early vegetative            | 1-2             | 1-14         | 0.5           | 3.5          | 7            | 0.5              | 3.5              | 7                |
| 2 Late vegetative             | 3-4             | 15-28        | 0.7           | 4.9          | 9.8          | 0.7              | 4.9              | 9.8              |
| 3 Early Flowering             | 5-6             | 29-42        | 1.0           | 7            | 14           | 1                | 7                | 14               |
| 4 Fruit Development           | 7-8             | 43-56        | 1.5           | 10.5         | 21           | 1.5              | 10.5             | 21               |
| 5 Harvest Period <sup>4</sup> | 9-14            | 56-98        | 1.8           | 12.6         | 75.6         | 1.8              | 12.6             | 75.6             |

### Fertigation recommendations for 75 lb N and 75 lb $K20^{1,2}$

For soils with organic matter content greater than 2% or fine texture and high or optimum K

|                               |                               |       | Nitrogen |         | •        | Potash           |                  |                  |
|-------------------------------|-------------------------------|-------|----------|---------|----------|------------------|------------------|------------------|
| Pre-plant (lb/A) <sup>3</sup> | Pre-plant (lb/A) <sup>3</sup> |       |          |         |          | 50               |                  |                  |
|                               |                               |       | N        | N       | N        | K <sub>2</sub> O | K <sub>2</sub> O | K <sub>2</sub> O |
| Stage and Description         | Weeks                         | Days  | lb/day   | lb/week | lb/stage | lb/day           | lb/week          | lb/stage         |
| 1 Early vegetative            | 1-2                           | 1-14  | 0.25     | 1.75    | 3.5      | 0.25             | 1.75             | 3.5              |
| 2 Late vegetative             | 3-4                           | 15-28 | 0.35     | 2.45    | 4.9      | 0.35             | 2.45             | 4.9              |
| 3 Early Flowering             | 5-6                           | 29-42 | 0.5      | 3.5     | 7        | 0.5              | 3.5              | 7                |
| 4 Fruit Development           | 7-8                           | 43-56 | 0.75     | 5.25    | 10.5     | 0.75             | 5.25             | 10.5             |
| 5 Harvest Period <sup>4</sup> | 9-14                          | 56-98 | 1.25     | 7.7     | 46.2     | 1.1              | 7.7              | 46.2             |

<sup>&</sup>lt;sup>1</sup>Based on 7,260 linear bed ft/A (6 ft bed spacing). If beds have a different width, adjust fertilizer rates. Drive rows should not be used in acreage calculations (see section C 3. Fertigation).

# **Plant Tissue Testing**

Plant tissue testing can be a valuable tool to assess crop nutrient status during the growing season to aid with inseason fertility programs or to evaluate potential deficiencies or toxicities. Critical bell pepper tissue test values for most recently matured leaves prior to fruit set: N 3-5 %, P 0.3-0.5 %, K 2.5-5 %, Ca 0.9-1.5%, Mg 0.3-0.5% and S 0.3-0.6 %. For additional nutrients and other growth stages consult with a tissue testing laboratory or this web link at the University of Florida: <a href="https://edis.ifas.ufl.edu/publication/ep081">https://edis.ifas.ufl.edu/publication/ep081</a>.

#### **Seed Treatment**

Check with your seed company if seed is hot water-treated. Purchase hot water treated seed if possible or request hot water seed treatment - see also Disease Control below.

<sup>&</sup>lt;sup>2</sup>Apply 20-30 lb/A of sulfur (S) for most soils.

<sup>&</sup>lt;sup>3</sup>If crop is mulched with plastic but not drip/trickle fertilized, broadcast 150 lb/A of N with P and K fertilizer.

<sup>&</sup>lt;sup>4</sup>In VA, crop replacement values of 50 lb/A of P<sub>2</sub>O<sub>5</sub> and 50 lb/A of K<sub>2</sub>O are recommended on soils testing Very High.

<sup>&</sup>lt;sup>2</sup>Base overall application rate on soil tests.

<sup>&</sup>lt;sup>3</sup>Applied under plastic mulch to effective bed area using modified broadcast method.

<sup>&</sup>lt;sup>4</sup>For extended harvest after 10 w continue fertigation at this rate.

# **Transplant Production**

Sow seed in the greenhouse 6-8 weeks before field planting. Seven ounces of seed are necessary to produce 10,000 plants per acre. Optimum temperature for germination is 85°F. Seed in 72-200 cell trays, depending on desired earliness and greenhouse space. Larger cell sizes are easier to maintain and result in better transplants but are more expensive to produce.

# **Planting and Spacing**

Pepper is a warm-season crop that grows best at temperatures between 70-75°F. Peppers are sensitive to temperature extremes. Poor fruit set and blossom drop can be expected when night temperatures drop below 60°F or day temperatures rise above 85°F. Transplant into the field May 1-30 for summer harvest. In Southern New Jersey, transplants can be set until July 1. In VA and warm areas, transplant July 25 to August 1 for fall harvest. Space rows 4-5 feet apart. Set plants 12-18 inches apart in single or double rows. Select fields with good drainage. Plant on raised, beds to aid in disease management. To minimize sunscald when growing peppers on sandy soils and on plastic mulch without drip irrigation, plant varieties that have excellent fruit cover from foliage.

# **Drip/Trickle Fertilization**

Before mulching, adjust soil pH to approximately 6.5 and then apply enough fertilizer to supply 25-50% of total crop N and  $K_2O$  requirements and thoroughly incorporate into the soil. Apply all  $P_2O_5$  pre-plant and incorporate into the soil. Apply the balance of N and  $K_2O$  through the drip irrigation system throughout the season. On soils testing low and low to medium in boron, also include 0.25 lb/A of actual boron in each soluble fertilizer application.

The first soluble fertilizer application should be applied through the trickle irrigation system within 1 week after field transplanting peppers. The same rate of soluble fertilizer should be applied about every 3 weeks during the growing season for a total of 6 applications through the trickle irrigation system. The soluble fertilizer may be delivered in 12 equally timed applications provided the soluble nutrients are applied at half the above suggested rates per application so that the total seasonal rates of N, P<sub>2</sub>O<sub>5</sub>, and K<sub>2</sub>O and B are the same. The number of fertilizer applications can be reduced for late plantings and in areas where the growing season is short. These rates were developed on sandy loam soils with a cation exchange capacity (CEC) of 3--5. If your soil has a lower CEC, you may wish to increase the total seasonal soluble fertilizer nutrient rates by at least one-third. On very coarse, very low CEC soils, it may be profitable to increase the total seasonal soluble fertilizer nutrient rates two-thirds over the first suggestion. On the heavier textured soils with higher CEC, you may wish to decrease the total seasonal soluble fertilizer nutrients by one-half. Review the tables above for suggested application rates and timing.

# Mulching

The use of black plastic mulch with drip irrigation and double rows can greatly increase yields and percentage of large fruit. Use opaque, white plastic when planting in the summer for fall harvest. Plant double rows 12-15 inches apart with plants staggered 12-18 inches apart in each of the double rows. Use 5-ft wide plastic for double rows and 4-ft wide plastic for single row peppers. Do not use plastic mulch without trickle irrigation on coarse or sandy soils.

# **Staking**

Staking peppers helps protect fruit from sunburn by holding the plants in an upright position. Use 2-2½ ft long by 1½ x 1½-inch Honduran pine stakes (half-length tomato stakes). Drive stakes 6-8 inches into the soil every 4-5 ft in the plant row. Tie plants with polyethylene string that is used for staked tomatoes. Tie the first string 7-9 inches above the soil when plants are 10-12 inches tall or at first fruit set. For single row peppers, run the string on one side of the row, looping and tightening string around each stake for about 100 ft. Then run the string back on the opposite side of the plant row using the same procedure. Allow 3-4 ft untied breaks every 100 ft to make harvesting easier. For double rows of peppers, use one row of stakes in each row of peppers. Tie each row separately as described above for single row peppers.

A second tie should be made at 6 to 8 inches above the first string and <u>before</u> peppers enlarge and fall over the first string. Use the same procedure described above. An alternate method for applying the second string in single and double rows is to run a single string in the center of the plant canopy of each row, allowing the branches to grow up through the string and be caught and supported by the string.

Consider the cost of staking versus reduction in losses and increases in quality and price received. The higher price offered for red peppers increases the potential for profit when staking for the red compared to the green market.

#### **Production under Protective Structures**

Pepper plants can be classified by their growth habit as determine and indeterminate. The traditional open field pepper plants are determinate, decreasing their vegetative growth as flowering begins. Indeterminate cultivars are more common for production under greenhouses and high tunnels, as their vegetative growth does not slow down as the plant produces flowers and fruits. These systems allowed for a more specialized treatment of the plants, where stem and leaf pruning are common, usually leading to better fruit quality although overall production costs also tend to increase. Pepper plants produced under protective structures usually demand a high investment in labor, as many practices cannot be mechanized. Additionally, in some cases many plant disorders manifest earlier if the system is not professionally managed. Many insect and disease complexes tend to differ from the open field. More research is required to prepare a production management guide for peppers under protective structures in the mid-Atlantic region.

## **Physiological Disorders**

#### **Blossom End Rot**:

This physiological disorder is caused by reduced Calcium (Ca) uptake and movement into fruit at low soil moisture. To control blossom end rot, maintain proper soil Ca, nutrient balance, and uniform, favorable soil moisture. This is especially important when cropping in raised beds for Phytophthora control, because soil in raised beds will dry more quickly than in flat bed culture.

## Skin separation or "silvering" of bell pepper fruit:

Skin separation or "silvering" in bell pepper fruit reduces aesthetic fruit quality. Research in NJ has shown that phytophthora-tolerant bell pepper cultivars (such as 'Paladin' and 'Aristotle') are more prone to the development of "silvering" than phytophthora-susceptible varieties.

### **Sunscald**:

To reduce sunscald, select varieties with good foliage cover. Maintain vigorous vegetative growth by following the recommended fertilizer (especially N) program and timely irrigation. Harvest carefully to avoid damaging stems, branches, and foliage.

#### Stip:

In late summer and fall when temperatures drop into the 40's, pepper Stip disorder can be a problem in bell peppers causing them to be unmarketable. It is particularly a problem on peppers taken to ripe stage such as red bells but can also be an issue on green immature fruit. It causes gray, brown, black, or green spots that are slightly sunken and are ¼ inch or smaller in diameter. Pepper varieties vary considerably in their susceptibility to Stip. Reduce N fertilization in late plantings to reduce Stip and avoid Stip susceptible varieties for fall production.

#### **Harvest and Post-Harvest Considerations**

Harvest green fruit once they have reached full size and the walls are firm. Harvest every 7-14 days to achieve maximum yields. Harvest red, yellow, or orange peppers after they turn color. Colored pepper production requires 2-4 weeks of additional growing time. Increased attention to insects and diseases is required to produce mature, colored fruit. Harvest hot peppers after they reach full size and the walls are firm for green fruit, and after they have turned color for colored fruit.

Peppers are picked by hand using a upward snap and pull motion with part of the stem (peduncle) and fruit cap (calyx) adhering to the fruit; branches of the plant are usually brittle and can break easily if pulled too hard. Hot peppers generally detach from the plant much more easily than sweet peppers and plants are less brittle.

Keep harvested peppers out of direct sunlight to avoid water loss, sunscald, and heat damage. Peppers can be bruised when washed after harvest. If peppers are washed in a dump tank, wash water temperature should be up to 10°F warmer than the peppers. Cold water creates a partial vacuum that draws some water (and potentially bacteria) into the fruit, leading to premature breakdown. Chlorinated water or another labeled surface disinfectant should be used in the wash water. Only first-quality peppers should be packed. Peppers should be selected for uniform maturity, color, shape, and size and for freedom from defects. Any pepper showing signs of sunscald, mechanical or insect damage, or disease should be discarded. Most bell peppers are packed in 1½-bushel corrugated cartons that hold 28 to 30 pounds of peppers. Some are packed in 1½-bushel cartons holding 35 pounds. Peppers can be cooled with room cooling, forced air cooling, forced air with evaporative cooling, or vacuum cooling.

Optimal conditions for storing peppers are 45-50°F with relative humidity of 85-95%. Chilling injury occurs at temperatures below 45°F, and damage may occur even below 50°F depending on variety and other factors. Bell peppers may be stored 2--3 weeks if handled properly. Dried hot peppers are stored at 32-38°F.

# **Weed Control**

# THE LABEL IS THE LAW-see the Pesticide Use Disclaimer on the first page of chapter F. Recommended Herbicides

- **1.** Identify the weeds in each field and select recommended herbicides. More information is available in the "Herbicide Effectiveness on Common Weeds in Vegetables" (Table E-3) in chapter E Pest Management.
- 2. Minimize herbicide resistance development. Identify the herbicide mode of action group number and follow recommended good management practices; bolded group numbers in tables below are herbicides at higher risk for selecting resistant weed populations. Include non-chemical weed control whenever possible.

| Labeled Application Sites for Peppers |                         |                          |                |                 |                |                       |                       |      |                  |
|---------------------------------------|-------------------------|--------------------------|----------------|-----------------|----------------|-----------------------|-----------------------|------|------------------|
| Herbicide                             | HRAC<br>group<br>number | Plastic mulch production |                |                 |                | Bareground production |                       |      |                  |
| (*=Restricted Use)                    |                         | Soil-Applied             |                | Postemergence   |                |                       |                       |      |                  |
|                                       |                         | Under<br>Plastic         | Row<br>Middles | Over<br>Plastic | Row<br>Middles | Post-<br>Harvest      | Soil-<br>applied      | POST | Post-<br>harvest |
| League                                | 2                       |                          | YES            |                 | YES            |                       | directed <sup>2</sup> |      |                  |
| Sandea                                | 2                       |                          | YES            |                 | YES            |                       | directed <sup>2</sup> |      |                  |
| Prowl H2O                             | 3                       |                          | YES            |                 |                |                       | YES <sup>3</sup>      |      |                  |
| Treflan                               | 3                       |                          |                |                 |                |                       | $YES^3$               |      |                  |
| Prefar                                | 8                       | YES                      | YES            |                 |                |                       | YES                   |      |                  |
| Command                               | 13                      | YES                      | YES            |                 |                |                       | YES                   |      |                  |
| Reflex <sup>1</sup>                   | 14                      | YES                      | YES            |                 | YES            |                       | YES <sup>3</sup>      |      |                  |
| Dual <sup>1</sup>                     | 15                      | YES                      | YES            |                 |                |                       | YES <sup>3</sup>      |      |                  |
| Devrinol                              | 15                      | YES                      | YES            |                 |                |                       | YES                   |      |                  |
| Select                                | 1                       |                          |                | YES             |                |                       |                       | YES  |                  |
| SelectMax                             | 1                       |                          |                | YES             |                |                       |                       | YES  |                  |
| Poast                                 | 1                       |                          |                | YES             |                |                       |                       | YES  |                  |
| Gramoxone*1                           | 22                      | _                        |                |                 | YES            | YES                   | YES <sup>4</sup>      |      | YES              |

<sup>&</sup>lt;sup>1</sup> Special Local Needs Label 24(c), be sure it is registered for the specific state and for the intended use.

# 1. Soil Applied

| Group | Product Name<br>(*=Restricted Use) | Product Rate  | Active Ingredient | Active Ingredient Rate | PHI<br>(d) | REI<br>(h) |
|-------|------------------------------------|---------------|-------------------|------------------------|------------|------------|
| 2     | League 75WDG                       | 4 to 6.4 oz/A | imazosulfuron     | 0.19 to 0.3 lb/A       | 21         | 12         |

<sup>-</sup>Can be used on bell and non-bell peppers. -Plasticulture: row middles only; apply after peppers are well established and at least 10 inches tall. -Bareground: apply between rows of direct-seeded or transplants only after peppers are well established and at least 10 inches tall; spray should be directed at base of the stem and not contact the plant higher than 2 inches from soil surface. Do not apply as broadcast application.

-Maximum League applications per year is 1 and **do not** exceed 6.4 oz/A during the crop season.

| 2 Sandea 75DF 0.5 to 1 oz/A | halosulfuron | 0.023 to 0.047 lb/A | 30 | 12 |
|-----------------------------|--------------|---------------------|----|----|
|-----------------------------|--------------|---------------------|----|----|

<sup>-</sup>Plasticulture: row middles only; apply as shield application after crop has been planted.

<sup>&</sup>lt;sup>2</sup> League and Sandea are labeled for bareground only if the spray is directed to the row middles.

<sup>&</sup>lt;sup>3</sup> Transplants only.

<sup>&</sup>lt;sup>4</sup> Gramoxone can be applied early pre-plant or after planting but before crop emergence.

<sup>-</sup>For control of emerged weeds be sure to include appropriate adjuvant (see label).

<sup>-</sup>Movement of soil may reduce residual control. -Avoid rainfall or overhead irrigation (0.5 to 1 inch) within 12 hours of application. However, rainfall or irrigation with 5 days of application is needed to activate League.

<sup>-</sup>League controls a limited number of species including common purslane and hairy galinsoga.

<sup>-</sup>League is an ALS inhibiting herbicide and resistant weed populations are common in the region. -**Do not** use Group 2 herbicides repeatedly in the same field. -**Do not** apply League to crops treated with a soil applied organophosphate insecticide, or 21 days before a foliar applied organophosphate insecticide or 7 days after a organophosphate application.

<sup>-</sup>Bareground: apply between rows of direct-seeded or transplants; **Do not** apply as broadcast application; avoid contact of the herbicide with the planted crop

<sup>-</sup>Suppresses or controls yellow nutsedge and certain broadleaf weeds. Sandea provides both residual and postemergence control of susceptible weed species. Effective postemergence control requires an adjuvant. -Sandea is an ALS inhibiting herbicide and resistant weed populations are common in the region.

**<sup>-</sup>Do not** use Group 2 herbicides repeatedly in the same field. **-Do not** apply Sandea to crops treated with a soil applied organophosphate insecticide, or use a foliar applied organophosphate insecticide within 21 days before or 7 days after a Sandea application. **-Maximum Sandea applications per year is 2 and <b>do not** exceed 2 oz/A during the crop season.

<sup>1.</sup> Soil Applied - continued next page

#### F. Peppers

| Soil Apr   | olied - continued            |                                |                                  |                                       |              |        |
|------------|------------------------------|--------------------------------|----------------------------------|---------------------------------------|--------------|--------|
| 3          | Prowl H2O 3.8CS              | 1 to 3 pt/A                    | pendimethalin                    | 0.48 to 1.42 lb/A                     | 70           | 24     |
| -Plasticu  | · ·                          |                                | 1 2                              | al data or experience with thi        | s applicatio | n.     |
|            |                              |                                | efore transplanting; not labe    |                                       |              |        |
|            |                              |                                | splants into furrow or hole of   |                                       |              |        |
|            |                              |                                |                                  | rs; avoid contact with leaves         | or stems.    |        |
|            |                              |                                |                                  | ations may be made with Gra           |              | sing   |
|            |                              |                                |                                  | /2 inch of rainfall or sprinkle       |              |        |
| 48 h of a  | application to control most  | t annual grasses and certain   | broadleaf weeds.                 | •                                     |              |        |
| -Maximu    | m Prowl H2O application      | per season is 3 pt/A.          |                                  |                                       |              |        |
| 3          | Treflan 4E                   | 1 to 2 pt/A                    | trifluralin                      | 0.5 to 1 lb/A                         |              | 12     |
| -Labeled   | l for transplanted pepper    | s only; not labeled for seed   | ded peppers.                     |                                       |              |        |
|            |                              |                                | e soil within 8 h of application | on.                                   |              |        |
| -Slight st | unting may occur if weath    | er is cool and damp at time    | e of transplanting.              |                                       |              |        |
| -Maximu    | ım application per season:   | not specified.                 |                                  |                                       |              |        |
| 8          | Prefar 4E                    | 5 to 6 qt/A                    | bensulide                        | 5 to 6 lb/A                           |              | 12     |
| Plasticu   | lture under plastic: apply   | in a band under the plastic.   | immediately before laying        | the mulch. Allow 7 day before         | ore making   |        |
|            |                              |                                |                                  | ddles application is labeled.         | C            |        |
|            |                              | or pre-plant incorporated.     |                                  | 11                                    |              |        |
|            |                              | ches deep (1 inch is optimu    | ım).                             |                                       |              |        |
|            |                              |                                |                                  | ncorporated with irrigation o         | r rainfall w | ithin  |
|            | eed control maybe reduced    |                                |                                  |                                       |              |        |
| -Provides  | s control/suppression of so  | me annual grass weeds and      | d some broadleaves includin      | g pigweeds, purslane, and la          | mbsquarter   | s.     |
| 13         | Command 3ME                  | 0.66 to 1.33 pt/A              | clomazone                        | 0.25 to 0.50 lb/A                     |              | 12     |
| -Plasticu  | lture: under plastic: apply  | in a band under the plastic    | , immediately before laying      | the mulch. Plasticulture: ro          | w middles    |        |
|            |                              |                                |                                  | transplanting ( <b>do not</b> apply o |              | ed     |
| plants).   |                              | 7171                           | 1 11                             | S (                                   |              |        |
|            | lower rate on coarse-textu   | red soils low in organic ma    | atter, when weed pressure is     | light, or to minimize herbici         | de carryove  | r that |
|            |                              |                                |                                  | organic matter, or to improve         |              |        |
|            |                              | our (refer to label for specif |                                  |                                       |              |        |
| -Do not    | use on banana peppers.       |                                |                                  |                                       |              |        |
| -Broad-s   | pectrum herbicide that wil   | l control annual grasses and   | d many broadleaf weeds, ex       | cept pigweed sp., carpetweed          | d, morning   | lory   |
| sp., and   | yellow nutsedge; combine     | with Devrinol or Dual Ma       | gnum (transplants only) to i     | improve the control.                  |              | -      |
| -WARN      | INGS: Command spray or       | vapor drift may injure sen     | sitive crops and other veget     | ation up to several hundred y         | ards from t  | he     |
| point of   | application. Do not apply    | adjacent to sensitive crops    | (see label) or vegetation, or    | r under unfavorable wind or           | weather      |        |
| conditio   | ons. Command may limit s     | ubsequent cropping options     | s, see the label.                |                                       |              |        |
| -Maximu    | m Command applications       | per season: 1.                 |                                  |                                       |              |        |
| 14         | Reflex 2SL                   | 16 to 20 fl oz/A NJ            | fomesafen                        | 0.25 to 0.375 lb/A                    | 60           | 24     |
|            |                              | 16 to 24 fl oz/A VA            |                                  |                                       |              |        |
| -Special   | Local Needs Label 24(c)      | has been approved for tra      | ansplanted peppers (bell, o      | chile, cooking, and sweet) in         | n NJ (expir  | es     |
| 12/31/20   | 023). Labeled for pre-tran   | splant application in baregi   | round and under plastic mul      | ch. Refer to label for use ins        | tructions.   |        |
|            |                              |                                |                                  | VA (expired 12/31/2021; c             |              |        |
| been re    | newed before use). The u     | se of Reflex 2SL is legal O    | NLY if a waiver of liability     | has been completed (see ww            | w.syngenta   | ţ-     |
| us.com/    | labels/indemnified-label-lo  | ogin).                         |                                  |                                       |              |        |
|            |                              |                                |                                  | fore laying the mulch; use or         |              | only   |
| (not for   | seeded peppers). Crops m     | ay be transplanted immedia     | ately following application.     | Row middles application is l          | abeled.      |        |
| -Baregro   | ound: apply as broadcast, p  | preemergence treatment on      | transplants only (not for see    | eded peppers). Do not incorp          | porate.      |        |
| -Label do  | oes not specify pepper type  | e.                             |                                  |                                       |              |        |
| -To avoid  | d injury, transplants must h | nave a minimum of 5 true le    | eaves when planted in soil to    | reated with Reflex.                   |              |        |
|            |                              |                                |                                  | postemergence control requ            | ires an adju | vant.  |
|            |                              |                                | reages first to determine cro    |                                       | J            |        |
|            |                              |                                |                                  | Rotational restrictions deper         | nd on whetl  | ıer    |
| fomesaf    | en was applied bareground    | d, or under or over plastic n  | nulch, see 24(c) label for sp    | ecifics.                              |              |        |
|            | D (1 1' ' 04 '               | CI /A TAT AT COUNTY TO A       | TEAD C                           |                                       |              |        |

-Maximum Reflex application: 24 fl oz/A IN ALTERNATE YEARS.

| 15 | Devrinol 2-XT 2EC   | 2 to 4 qt/A | napropamide | 1.0-2 lb/A | <br>24 |
|----|---------------------|-------------|-------------|------------|--------|
|    | Devrinol DF-XT 50DF | 2 to 4 lb/A |             |            |        |

- -Plasticulture: under plastic is labeled for seeded or transplanted peppers; apply in a band under the plastic, immediately before laying mulch. Use lower rate on coarse textured or sandy soil. Condensation that forms on the underside of the mulch will activate the
- herbicide. Plasticulture: row middles application is labeled. -Bareground: apply as broadcast, preemergence treatment for seeded and transplanted peppers. Rainfall or irrigation within 24 h after application improves performance (½ inch sprinkler irrigation).
- -Annual grasses and certain annual broadleaf weeds will be suppressed or controlled.
- -May reduce stand and yield of fall planted small grain crop. Moldboard plowing will reduce the risk of injury.
- -Maximum Devrinol application per season: 4 qt/A (2-XT) or 4 lb/A (DF-XT).

1. Soil Applied - continued

| 15     | Dual Magnum 7.62EC       | 0.5 to 1.33 pt/A          | s-metolachlor   | 0.48 to 1.27 lb/A           | 60 24 |
|--------|--------------------------|---------------------------|-----------------|-----------------------------|-------|
| Ci-l T | and Manda Label 24(a) ba | a been ammened for NT (1/ | 20/2022) (\$7.4 | 21. shash if it has been us |       |

- -Special Local Needs Label 24(c) has been approved for NJ (1/30/2022) (VA expired in 2021; check if it has been renewed before use). -Labeled for use in transplanted bell and non-bell peppers (except tabasco peppers). -Special Local Needs Label 24(c) has been approved for PA for bell peppers only (expires 4/28/2023) and maximum rate of 1 pt/A. -The use of Dual Magnum is legal ONLY if a waiver of liability has been completed (see <a href="https://www.syngenta-us.com/labels/indemnified-label-login">www.syngenta-us.com/labels/indemnified-label-login</a>).
- -Plasticulture: under plastic is labeled for seeded or transplanted peppers; apply in a band under the plastic, immediately before laying mulch. Use lower rate on coarse textured or sandy soil. Condensation that forms on the underside of the mulch will activate the herbicide. Plasticulture: row middles application is labeled.
- -Bareground: apply as broadcast, preemergence treatment for transplanted bell and non-bell peppers, do no use on seeded peppers; do not incorporate. For NJ only can be applied as post-directed spray to soil surface after the plants have recovered from transplant shock. Dual will not control emerged weeds. -Maximum Dual Magnum applications per season: 1.

#### 2. Postemergence Group **Product Name Product Rate Active Ingredient Active Ingredient Rate** PHI REI (\*=Restricted Use) (d) (h) 1 Select 2EC 20 24 6 to 8 fl oz/A clethodim 0.07 to 0.125 lb/A Select Max 0.97EC 9 to 16 fl oz/A Poast 1.5EC 1 to 2.5 pt/A sethoxydim 0.2 to 0.5 lb/A 12

-Select 2EC: use crop oil concentrate (COC) at 1% v/v (1 gal/100 gal of spray solution).

**Select Max**: use nonionic surfactant (NIS) at 0.25% v/v (1 qt/100 gal of spray solution).

**Poast**: use COC at 1.0% v/v

- -The use of COC may increase the risk of crop injury when hot or humid conditions prevail. To reduce the risk of crop injury, omit additives or switch to NIS when grasses are small and soil moisture is adequate.
- -Use lower labeled rates for annual grass control and higher labeled rates for perennial grass control. -Yellow nutsedge, wild onion, wild garlic, and broadleaf weeds will not be controlled. -Controls many annual and certain perennial grasses, including annual bluegrass, but Poast is preferred for goosegrass control. For best results, treat annual grasses when they are actively growing. Control may be reduced if grasses are large or under hot or dry weather conditions. -Repeated applications may be necessary to control certain perennial grasses. If repeat applications are necessary, allow 14 days between applications. -Rainfastness is 1 h.
- **-Do not** tank mix with or apply within 2 to 3 days of any other pesticide unless labeled, as this may increase the risk of crop injury or reduce the control of grasses. **Do not** apply more than 8 fl oz of Select 2EC in a single application and **do not** exceed 2 pt/A for the season; **do not** apply more than 16 fl oz of Select Max in a single application and **do not** exceed 4 pt/A for the season.

-Do not apply more than 1.5 pt/A Poast 1.5EC in a single application and do not exceed 4.5 pt/A for the season.

| 22 | Gramoxone SL 2.0* | 2 pt/A   | paraquat | 0.5 lb/A | <br>24 |
|----|-------------------|----------|----------|----------|--------|
|    | Gramoxone SL 3.0* | 1.3 pt/A |          |          |        |

- -Gramoxone can be applied before or after seeding to control emerged broadleaf weeds and grass seedlings. -For use in plasticulture: row middles as a shielded application. -Include a nonionic surfactant at 0.25% v/v. **Do not** allow spray to contact crop foliage as injury may result. Use flaps that drag along the edge of plastic mulch and use low spray pressure (maximum of 30 psi) to reduce small droplets that are prone to drift. -See the label for additional information and warnings. Rainfastness is 30 min. A maximum of 3 applications per year are allowed.
- **-Restricted-use pesticide**. Only certified applicators, who successfully complete the paraquat-specific training, can mix, load, or apply paraquat. Application of paraquat "under the direct supervision" of a certified applicator is no longer allowed. Required training link (http://usparaquattraining.com); certified applicators must repeat training every three years.

#### 3. Postharvest

| Group | Product Name<br>(*=Restricted Use) | Product Rate   | Active Ingredient | Active Ingredient Rate | PHI<br>(d) | REI<br>(h) |
|-------|------------------------------------|----------------|-------------------|------------------------|------------|------------|
| 22    | Gramoxone SL 2.0*                  | 2.25 to 3 pt/A | paraquat          | 0.56 to 0.75 lb/A      |            | 24         |
|       | Gramoxone SL 3.0*                  | 1.5 to 2 pt/A  |                   |                        |            |            |

-A Special Local Needs Label 24(c) has been approved for Gramoxone SL 2.0 in VA (expires 12/31/2022) and a Supplemental Label in DE for the use of both Gramoxone formulations for postharvest application to desiccate the crop. -Apply after the last harvest for bareground or plasticulture. Always include an adjuvant. -Spray coverage is essential for optimum effectiveness. See the label for additional information and warnings. -Rainfastness 30 min. A maximum of 2 applications for crop desiccation are allowed. -Restricted-use pesticide. Only certified applicators, who successfully complete the paraquat-specific training, can mix, load or apply paraquat. Application of paraquat "under the direct supervision" of a certified applicator is no longer allowed. Required training link (http://usparaquattraining.com); certified applicators must repeat training every three years.

| 4. Other Labeled Herbicides These products are labeled but limited local data are available; and/or are labeled but not |
|---|
| recommended in our region due to potential crop injury concerns   |

| Group | Product Name (*=Restricted Use) | Active Ingredient |
|-------|---------------------------------|-------------------|
| Group | Froduct Name (*-Restricted Use) | Active nigretient |
| 14    | Aim                             | carfentrazone     |
| 14    | Vida                            | pyraflufen        |

## **Insect Control**

## THE LABEL IS THE LAW-see the Pesticide Use Disclaimer on the first page of chapter F. Recommended Insecticides

## **Aphids**

Green peach aphid is the most common aphid on peppers. Females can produce numerous pale yellow or pink-colored young (nymphs); large numbers can build up on the undersides of leaves, often following pyrethroid insecticide applications. Aphids are sucking insects that excrete a sugary, sticky substance (honeydew) that coats fruit and causes growth of black sooty mold fungus. Both honeydew and mold can hurt marketability. Natural predators and parasitoids (braconid wasps) can keep aphid populations below damaging levels, but broad-spectrum insecticides, like pyrethroids, destroy natural enemies. Use selective insecticides whenever possible. Begin sampling plants in July for the presence of aphids and natural enemies. Spray only when aphid densities appear to be increasing in the absence of predators. Treat if aphids exceed 5 per leaf. When plants are small, silver reflective plastic mulch can significantly reduce the number of aphids landing on the crop.

|                    | e of the following formulation                               |  |  |         |            |           |
|--------------------|--|--|--|---------|------------|-----------|
| Note: Spi<br>Group | ay coverage to the underside Product Name (*=Restricted Use) | le of the leaf is important Product Rate | ; add a spreader-sticker to foliar sprays.  Active Ingredient(s) | PHI (d) | REI<br>(h) | Bee<br>TR |
| 1A                 | Lannate LV*  | 1.5 to 3.0 pt/A                          | methomyl   | 3       | 48         | Н         |
| 1A                 | Vydate L*  | 2.0 to 4.0 pt/A                          | oxamyl - <b>foliar</b>   | 7       | 48         | Н         |
| 1B                 | Dimethoate 400   | 0.5 to 0.66 pt/A                         | dimethoate   | 0       | 48         | Н         |
| 1B                 | Malathion 57 EC  | 1.25 to 1.5 pt/A                         | malathion  | 3       | 12         | Н         |
| 1B                 | Orthene 97   | 0.5 to 1.0 lb/A (bell)                   | acephate   | 7       | 24         | Н         |
| 1B                 | Orthene 97   | 0.5 lb/A (non-bell)                      | acephate   | 7       | 24         | Н         |
| 4A                 | Neonicotinoid insecticides                                   | registered for use on Pepp               | ers: see table at the end of Insect Control.                     |         |            |           |
| 4C                 | Closer SC  | 1.5 to 2.0 fl oz/A                       | sulfoxaflor  | 1       | 12         | Н         |
| 4C                 | Transform WG   | 0.75 to 1.0 oz/A                         | sulfoxaflor  | 1       | 24         | Н         |
| 4D                 | Sivanto Prime or 200SL                                       | 21 to 28 fl oz/A                         | flupyradifurone - soil   | 45      | 4          | M         |
| 4D                 | Sivanto Prime or 200SL                                       | 7.0 to 12.0 fl oz/A                      | flupyradifurone - <b>foliar</b>                                  | 1       | 4          | M         |
| 7C + 23            | Senstar  | 8.0 to 10.0 fl oz/A                      | pyriproxyfen + spirotetramat                                     | 1       | 24         | L         |
| 9B                 | Fulfill 50WDG  | 2.75 oz/A                                | pymetrozine  | 0       | 12         | L         |
| 9B                 | PQZ  | 2.4 to 3.2 fl oz/A                       | pyrifluquinazon  | 1       | 12         | L         |
| 9D                 | Sefina   | 3.0 fl oz/A                              | afidopyropen   | 0       | 12         | L         |
| 21A                | Torac  | 17.0 to 21.0 fl oz/A                     | tolfenpyrad  | 1       | 12         | Н         |
| 23                 | Movento  | 4.0 to 5.0 fl oz/A                       | spirotetramat  | 1       | 24         | L         |
| 28                 | Exirel   | 13.5 to 20.5 fl oz/A                     | cyantraniliprole   | 1       | 12         | Н         |
| 28                 | Verimark   | 6.75 to 13.5 fl oz                       | cyantraniliprole   | 1       | 4          | Н         |
| 28 + 6             | Minecto Pro*   | 10.0 fl oz/A                             | cyantraniliprole + abamectin                                     | 7       | 12         | Н         |
| 29                 | Beleaf 50SG  | 2.8 to 4.3 oz/A                          | flonicamid   | 0       | 12         | L         |
| n/a                | Grandevo CG (OMRI)   | 2 to 3 lb/A                              | Chromobacterium subtsugae  | 0       | 4          | M         |

## Caterpillar "Worm" Pests including:

# Corn Earworms (CEW), European Corn Borers (ECB), Beet Armyworms (BAW), Cabbage Loopers (CL), Hornworms, and other Armyworms

Peppers may be attacked by various lepidopteran pest species. For decades, ECB was the most important of these in the mid-Atlantic Region requiring intense (weekly) control measures throughout the fruiting period of peppers. However, since the mid-2000s, ECB populations and damage to peppers have declined significantly. Today, a mix of any of the species listed above can occur in peppers and sometimes require control. Local pheromone or blacklight traps are effective for monitoring key moth pest populations. Consult your Extension Agent or IPM alerts for information about trap catches. Also, visually inspecting plants and fruit or beat sheeting can help determine the presence or absence of lepidopteran pests. There is no reliable economic threshold. Note that not all lepidopteran pest species are listed on all of the insecticide labels below, but, unless noted, these products have activity on all caterpillars. **Pyrethroid (Group 3A) resistance is common in BAW and CEW.** So, caution should be used when using that class of insecticide. Also, multiple applications of pyrethroids may lead to aphid outbreaks on peppers. Rotating insecticide classes within a season is strongly recommended. (*continued next page*)

Caterpillar "Worm" Pests - continued

| Apply on | e of the following formulations:   |                           |  |         |            |           |
|----------|------------------------------------|---------------------------|--|---------|------------|-----------|
| Group    | Product Name<br>(*=Restricted Use) | Product Rate              | Active Ingredient(s)                             | PHI (d) | REI<br>(h) | Bee<br>TR |
| 1A       | Lannate LV*                        | 1.5 to 3.0 pt/A           | methomyl   | 3       | 48         | Н         |
| 1B       | Orthene 97 (not for CEW)           | 0.5 to 1.0 lb/A (bell)    | acephate   | 7       | 24         | Н         |
| 1B       | Orthene 97 (not for CEW)           | 0.5 lb/A (non-bell)       | acephate   | 7       | 24         | Н         |
| 3A       | Pyrethroid insecticides registere  | ed for use on Peppers: se | ee table at the end of Insect Control. Not recon | nmende  | d for BA   | <b>W</b>  |
| 5        | Entrust SC (OMRI)                  | 3.0 to 8.0 fl oz/A        | spinosad   | 1       | 4          | M         |
| 5        | Radiant SC                         | 5.0 to 10.0 fl oz/A       | spinetoram                                       | 1       | 4          | M         |
| 6        | Proclaim 5SG*                      | 2.4 to 4.8 oz/A           | emamectin benzoate                               | 7       | 12         | Н         |
| 11A      | XenTari (OMRI)                     | 0.5 to 2.0 lb/A           | Bacillus thuringiensis aizawai                   | 0       | 4          | N         |
| 11A      | Dipel DF, others (OMRI)            | 0.5 to 2.0 lb/A           | Bacillus thuringiensis kurstaki                  | 0       | 4          | N         |
| 15       | Rimon 0.83EC                       | 9.0 to 12.0 fl oz/A       | novaluron  | 1       | 12         | M         |
| 18       | Confirm 2F                         | 6.0 to 16.0 fl oz/A       | tebufenozide                                     | 7       | 4          | M         |
| 18       | Intrepid 2F                        | 4.0 to 16.0 fl oz/A       | methoxyfenozide                                  | 1       | 4          | L         |
| 22       | Avaunt 30WDG, Avaunt eVo           | 3.5 oz/A                  | indoxacarb - bell pepper only                    | 3       | 12         | Н         |
| 28       | Coragen 1.67SC                     | 3.5 to 7.5 fl oz/A        | chlorantraniliprole - soil and foliar            | 1       | 4          | L         |
| 28       | Exirel                             | 7.0 to 13.5 fl oz/A       | cyantraniliprole                                 | 1       | 12         | Н         |
| 28       | Verimark                           | 5.0 to 10.0 fl oz /A      | cyantraniliprole                                 | 1       | 4          | Н         |
| 28       | Harvanta 50SL                      | 10.9 to 16.4 fl oz/A      | cyclaniliprole                                   | 1       | 4          | Н         |
| 28 + 4A  | Durivo                             | 10.0 to 13.0 fl oz/A      | thiamethoxam + chlorantraniliprole               | 30      | 12         | Н         |
| 28 + 4A  | Voliam Flexi                       | 4.0 to 7.0 oz/A           | thiamethoxam + chlorantraniliprole               | 1       | 12         | Н         |
| 28 + 6   | Minecto Pro*                       | 5.5 to 10.0 fl oz/A       | cyantraniliprole + abamectin                     | 7       | 12         | Н         |
| 32       | Spear-Lep                          | 1.0 to 2.0 pt/A           | GS-omega/kappa-Hxtx-Hv1a                         | 0       | 4          | L         |

**Cutworms** See also section E 3.1. Soil Pests - Detection and Control. Cutworms are not a major pest of peppers but are occasionally encountered. They can feed on the lower smaller leaves but typically create the most damage by clipping small transplants off at the soil level. Cutworms feed at night and hide in the top layer of the soil near the plant roots during the day. Scout seedlings for presence of clipped seedlings.

| Apply one | Apply one of the following formulations: |                            |  |              |     |     |  |  |  |  |
|-----------|--|----------------------------|--|--------------|-----|-----|--|--|--|--|
| Group     | Product Name                             | Product Rate               | Active Ingredient(s)                               | PHI          | REI | Bee |  |  |  |  |
|           | (*=Restricted Use)                       |                            |  | ( <b>d</b> ) | (h) | TR  |  |  |  |  |
| 3A        | Pre-plant: Pyrethroid insec              | ticides registered for use | on Peppers: see table at the end of Insect Control | l.           |     |     |  |  |  |  |

#### Flea Beetles

Flea beetles can occasionally damage young pepper seedlings. Tobacco and eggplant flea beetle damage consists of foliage feeding resembling tiny shotgun holes, primarily on young transplants. Control of flea beetles is suggested before plants reach 25% defoliation.

| Apply on | Apply one of the following formulations: |                            |  |            |            |           |  |  |  |  |  |
|----------|--|----------------------------|--|------------|------------|-----------|--|--|--|--|--|
| Group    | Product Name<br>(*=Restricted Use)       | Product Rate               | Active Ingredient(s)                         | PHI<br>(d) | REI<br>(h) | Bee<br>TR |  |  |  |  |  |
| 3A       | Pyrethroid insecticides regis            | tered for use on Peppers:  | see table at the end of Insect Control.      |            |            |           |  |  |  |  |  |
| 4A       | Neonicotinoid insecticides r             | egistered for use on Peppe | ers: see table at the end of Insect Control. |            |            |           |  |  |  |  |  |
| 21A      | Torac                                    | 17.0 to 21.0 fl oz/A       | tolfenpyrad                                  | 1          | 12         | Н         |  |  |  |  |  |
| 28       | Verimark                                 | 6.75 to 13.5 fl oz /A      | cyantraniliprole                             | 1          | 4          | Н         |  |  |  |  |  |

#### Leafminers

Leafminers exhibit several generations per year, but they are considered minor pests of peppers. Adult flies penetrate the leaf surface to deposit a single egg. Larvae emerge and form galleries or tunnels during their feeding process. These tunnels can be observed as white, serpentine mines on the leaves. Excessive damage on small transplants can lead to leaf drop and plant death.

| icad to ica | cad to lear drop and plant death.        |  |   |              |     |     |  |  |  |  |
|-------------|--|--|---|--------------|-----|-----|--|--|--|--|
| Apply one   | Apply one of the following formulations: |  |   |              |     |     |  |  |  |  |
| Group       | Product Name                             | Product Rate   | Active Ingredient(s)                        | PHI          | REI | Bee |  |  |  |  |
|             | (*=Restricted Use)                       |  | _   | ( <b>d</b> ) | (h) | TR  |  |  |  |  |
| 1A          | Vydate L*                                | 2.0 to 4.0 pt/A  | oxamyl - foliar and soil injection          | 7            | 48  | Н   |  |  |  |  |
| 1B          | Dimethoate 400                           | 0.5 to 0.66 pt/A   | dimethoate                                  | 0            | 48  | Н   |  |  |  |  |
| 3A          | Pyrethroid insecticides regis            | Pyrethroid insecticides registered for use on Peppers: see table at the end of Insect Control. |   |              |     |     |  |  |  |  |
| 4A          | Neonicotinoid insecticides re            | egistered for use on Peppe   | rs: see table at the end of Insect Control. |              |     |     |  |  |  |  |

Leafminers - continued next page

#### F. Peppers

Leafminers - continued

| 5      | Entrust SC (OMRI) | 6.0 to 10.0 fl oz/A  | spinosad                              | 1  | 4  | M |
|--------|-------------------|----------------------|---------------------------------------|----|----|---|
| 5      | Radiant SC        | 6.0 to 10.0 fl oz/A  | spinetoram                            | 1  | 4  | M |
| 6      | Agri-Mek SC*      | 1.75 to 3.5 fl oz/A  | abamectin                             | 7  | 12 | Н |
| 15     | Rimon 0.83EC      | 12.0 fl oz/A         | novaluron                             | 1  | 12 | M |
| 17     | Trigard 75WSP     | 2.66 oz/A            | cyromazine                            | 0  | 12 | Н |
| 28     | Coragen 1.67SC    | 5.0 to 7.5 fl oz/A   | chlorantraniliprole - soil and foliar | 1  | 4  | L |
| 28     | Exirel            | 13.5 to 20.5 fl oz/A | cyantraniliprole                      | 1  | 12 | Н |
| 28     | Verimark          | 6.75 to 13.5 fl oz/A | cyantraniliprole                      | AP | 4  | Н |
| 28     | Harvanta 50SL     | 10.9 to 16.4 fl oz/A | cyclaniliprole                        | 1  | 4  | Н |
| 28 + 6 | Minecto Pro*      | 5.5 to 10.0 fl oz/A  | cyantraniliprole + abamectin          | 7  | 12 | Н |

#### **Mites**

Two-spotted spider mites (TSSM) are the most common mites found on peppers, although broad mites are also a sporadic pest. TSSM are tiny (1/60-1/80 inch), yellowish in color with 2 dark spots on each side of their body. Their damage is most often the first indicator of their presence on pepper plants. They feed by removing fluids from plant tissue leading to lighter colored or white areas described as stippling. Extensive feeding can lead to reduced photosynthesis, reduced vigor, and potential death of plants. TSSM most often occur on the undersides of leaves. They reproduce very quickly and once a heavy population is reached, webbing can be observed on plants. Mites are flared by hot, dry conditions, particularly in July and August, and using broad-spectrum insecticides like organophosphates, carbamates or pyrethroids killing predators, or by frequent applications of fungicides.

| Apply on | e of the following formulations    | S:                   |                               |         |            |           |
|----------|------------------------------------|----------------------|-------------------------------|---------|------------|-----------|
| Group    | Product Name<br>(*=Restricted Use) | Product Rate         | Active Ingredient(s)          | PHI (d) | REI<br>(h) | Bee<br>TR |
| 6        | Agri-Mek SC*                       | 1.75 to 3.5 fl oz/A  | abamectin                     | 7       | 12         | Н         |
| 6 + 3A   | Gladiator*                         | 19.0 fl oz/A         | abamectin + zeta-cypermethrin | 7       | 12         | Н         |
| 6 + 28   | Minecto Pro*                       | 5.5 to 10.0 fl oz/A  | abamectin + cyantraniliprole  | 7       | 12         | Н         |
| 10A      | Onager 1EC                         | 12 to 24 fl oz/A     | hexythiazox                   | 1       | 12         | N         |
| 10B      | Zeal Miticide                      | 4.0 to 6.0 oz/A      | etoxazole                     | 7       | 12         | L         |
| 20B      | Kanemite 15SC                      | 31 fl oz/A           | acequinocyl                   | 1       | 12         | L         |
| 21A      | Magister SC                        | 24.0 to 31.0 fl oz/A | fenazaquin                    | 3       | 12         | Н         |
| 21A      | Portal                             | 2.0 pt/A             | fenpyroximate                 | 1       | 12         | L         |
| 21A      | Torac (broad mite only)            | 14.0 to 21.0 fl oz/A | tolfenpyrad                   | 1       | 12         | Н         |
| 23       | Oberon 2SC                         | 7.0 to 8.5 fl oz/A   | spiromesifen                  | 1       | 12         | M         |
| 23       | Movento (broad mite only)          | 4.0 to 5.0 fl oz/A   | spirotetramat                 | 1       | 24         | L         |
| 7C + 23  | Senstar (broad mite only)          | 8.0 to 10.0 fl oz/A  | pyriproxyfen + spirotetramat  | 1       | 24         | L         |
| 20D      | Acramite 50WS                      | 0.75 to 1.0 lb/A     | bifenazate                    | 3       | 12         | M         |

## Pepper Maggots (PM)

Horsenettle and ground cherries are primary hosts of the pepper maggot. Adult flies are active all summer and deposit eggs in the tissue of young pepper fruit by piercing it with their ovipositor. PM strongly prefer cherry peppers and other round fruit. Maggots feed on the developing seeds and internal tissue of the fruit then exit the fruit leaving a large hole that is highly susceptible to pathogens and rot. Sanitation and rotation is important as adult flies are attracted to rotting fruit. Yellow sticky traps baited with a 30% liquid ammonia and installed in trees surrounding fields can indicate the presence of adult flies. Planting cherry peppers can alert growers of PM's presence. Sprays should be initiated one week following detection of the first flies; 2-3 sprays may be necessary.

| Apply on | Apply one of the following formulations: |   |                      |              |              |     |  |  |  |  |
|----------|--|---|----------------------|--------------|--------------|-----|--|--|--|--|
| Group    | Product Name                             | Product Rate  | Active Ingredient(s) | PHI          | REI          | Bee |  |  |  |  |
|          | (*=Restricted Use)                       |   |                      | ( <b>d</b> ) | ( <b>h</b> ) | TR  |  |  |  |  |
| 1B       | Dimethoate 400                           | 0.50 to 0.66 pt/A   | dimethoate           | 0            | 48           | Н   |  |  |  |  |
| 1B       | Malathion 57 EC                          | 2.5 pt/A  | malathion            | 3            | 12           | Н   |  |  |  |  |
| 3A       | Pyrethroid insecticides regi             | Pyrethroid insecticides registered for use on Peppers: see table at the end of Insect Control.    |                      |              |              |     |  |  |  |  |
| 4A       | Neonicotinoid insecticides               | Neonicotinoid insecticides registered for use on Peppers: see table at the end of Insect Control. |                      |              |              |     |  |  |  |  |

**Note:** Use of acephate in bell peppers will reduce pepper maggot infestations.

**Pepper Weevils (PW)** Adults are small beetles with a long snout. PW do not overwinter in our area, but is a sporadic pest occasionally imported on transplants or fruit from the South. PW require a constant pepper host

throughout the year and can therefore not survive north of South Carolina. The materials listed here are effective for adult was ineffective in controlling the larges.

| C1141            | 4114          |                    | 4 112 41 1 .       |        |
|------------------|---------------|--------------------|--------------------|--------|
| tor adult weevii | control but a | are ineffective in | controlling the la | ırvae. |
|                  |               |                    |                    |        |

| Apply one of the following formulations: |                                    |                               |  |         |            |           |  |  |  |
|--|------------------------------------|-------------------------------|--|---------|------------|-----------|--|--|--|
| Group                                    | Product Name<br>(*=Restricted Use) | Product Rate                  | Active Ingredient(s)                         | PHI (d) | REI<br>(h) | Bee<br>TR |  |  |  |
| 1A                                       | Vydate L*                          | 2.0 to 4.0 pt/A               | oxamyl - <b>foliar</b>                       | 7       | 48         | Н         |  |  |  |
| 3A                                       | Pyrethroid insecticides re         | egistered for use on Peppers: | see table at the end of Insect Control.      |         |            |           |  |  |  |
| 4A                                       | Neonicotinoid insecticide          | es registered for use on Pepp | ers: see table at the end of Insect Control. |         |            |           |  |  |  |
| 15                                       | Rimon 0.83EC                       | 9.0 to 12.0 fl oz/A           | novaluron                                    | 1       | 12         | M         |  |  |  |
| 21A                                      | Torac                              | 17.0 to 21.0 fl oz/A          | tolfenpyrad                                  | 1       | 12         | Н         |  |  |  |
| 28                                       | Harvanta 50SL                      | 10.9 to 16.4 fl oz/A          | cyclaniliprole                               | 1       | 4          | Н         |  |  |  |

### **Stink Bugs**

Brown, green, and the invasive brown marmorated stink bugs (BMSB) may attack pepper fruit. Stink bugs have a characteristic shield shape, a triangle on their thorax, are approximately 0.5 inch long and can emit a foul odor when disturbed. BMSB have white stripes on their antennae; nymphs have a dark colored or dark and white body, depending on the instar or stage of development, and have characteristic black and white striped legs. Stink bug eggs are in masses, barrel shaped and cream to greenish colored. Both nymphs and adults feed on fruit and leave a conspicuous white "halo" or discoloration on the surface. Feeding injury from BMSB can be significantly more severe than that from other species. Growers should scout for stink bugs and initiate weekly sprays if observed.

| Apply one | Apply one of the following formulations: |  |   |              |     |     |  |  |  |
|-----------|--|--|---|--------------|-----|-----|--|--|--|
| Group     | Product Name                             | Product Rate   | Active Ingredient(s)                        | PHI          | REI | Bee |  |  |  |
|           | (*=Restricted Use)                       |  |   | ( <b>d</b> ) | (h) | TR  |  |  |  |
| 1A        | Lannate LV*                              | 1.5 to 3.0 pt/A  | methomyl                                    | 3            | 48  | Н   |  |  |  |
| 3A        | Pyrethroid insecticides regis            | Pyrethroid insecticides registered for use on Peppers: see table at the end of Insect Control. |   |              |     |     |  |  |  |
| 4A        | Neonicotinoid insecticides re            | egistered for use on Peppe   | rs: see table at the end of Insect Control. | •            | •   |     |  |  |  |

### **Thrips**

Several species can be present; tobacco, flower, and Western flower thrips are the most common. Thrips fly in from surrounding crops or weeds and feed on the foliage, flowers and fruit. Larvae and adults cause damage by removing fluids from tissues. Adults can also damage fruit by leaving oviposition marks forming a small indent. Resulting damage from feeding leaves silvery or gray areas on fruit. Leaf distortion can also occur. More importantly, several species of thrips are vectors of Tomato Spotted Wilt Virus (TSWV), an important and untreatable disease (once acquired) of tomato, tobacco, and pepper crops. Thrips control is critical for reducing TSWV. Scout for thrips and begin treatments when observed. Do not produce transplants with bedding plants in the same greenhouse.

| Group           | Product Name (*=Restricted Use) | <b>Product Rate</b>  | Active Ingredient(s)                          | PHI<br>(d) | REI<br>(h) | Bee<br>TR |  |  |  |
|-----------------|---------------------------------|--|---|------------|------------|-----------|--|--|--|
| 1A              | Vydate L*                       | 2.0 to 4.0 pt/A  | oxamyl - <b>foliar</b>                        | 7          | 48         | Н         |  |  |  |
| 3A <sup>1</sup> | Pyrethroid insecticides re      | Pyrethroid insecticides registered for use on Peppers: see table at the end of Insect Control. |   |            |            |           |  |  |  |
| 4A <sup>2</sup> |                                 |  | pers: see table at the end of Insect Control. |            |            |           |  |  |  |
| 5               | Radiant SC                      | 6.0 to 10.0 fl oz/A  | spinetoram                                    | 1          | 4          | M         |  |  |  |
| 21A             | Torac                           | 21.0 fl oz/A   | tolfenpyrad                                   | 1          | 12         | Н         |  |  |  |
| 28              | Harvanta 50SL                   | 10.9 to 16.4 fl oz/A   | cyclaniliprole                                | 1          | 4          | Н         |  |  |  |
| 29              | Beleaf 50SG                     | 2.8 to 4.28 oz/A   | flonicamid - soil                             | 0          | 12         | L         |  |  |  |
| n/a             | Requiem EC                      | 2.0 to 3.0 qt/A  | Chenopodium extract                           | 0          | 4          | L         |  |  |  |

<sup>&</sup>lt;sup>1</sup>Resistance concerns with western flower thrips <sup>2</sup>Resistance concerns with tobacco thrips

| Group 3A Pyrethroid Insecticides Registered for Use on Peppers Note, resistance concerns with this class of insecticide with western flower thrips, BAW, and CEW. |                           |   |            |            |           |  |  |  |
|---|---------------------------|---|------------|------------|-----------|--|--|--|
| Apply one of the following  | formulations (check if tl | ne product label lists the insect you intend to spray; the la | abel is t  | he law):   |           |  |  |  |
| Product Name<br>(*=Restricted Use)  | Product Rate              | Active Ingredient(s)  | PHI<br>(d) | REI<br>(h) | Bee<br>TR |  |  |  |
| Asana XL*   | 5.8 to 9.6 fl oz/A        | esfenvalerate   | 7          | 12         | Н         |  |  |  |
| Baythroid XL*   | 1.6 to 2.8 fl oz/A        | beta-cyfluthrin   | 7          | 12         | Н         |  |  |  |
| Brigade 2EC*, others  | 2.1 to 6.4 fl oz/A        | bifenthrin  | 7          | 12         | Н         |  |  |  |
| Capture LFR*  | 3.4 to 6.8 fl oz/A        | bifenthrin  | 7          | 12         | Н         |  |  |  |

Group 3A Pyrethroid Insecticides Registered for Use on Peppers - continued next page

#### F. Peppers

Group 3A Pyrethroid Insecticides Registered for Use on Peppers - continued

| Danitol 2.4EC*            | 10.67 fl oz/A        | fenpropathrin  | 3 | 24 | Н |
|---------------------------|----------------------|--|---|----|---|
| Declare*                  | 0.77 to 1.54 fl oz/A | gamma-cyhalothrin                                    | 5 | 24 | Н |
| Hero EW*                  | 4.0 to 13.0 fl oz/A  | zeta-cypermethrin + bifenthrin                       | 7 | 12 | Н |
| Lambda-Cy 1EC*, others    | 1.92 to 3.84 fl oz/A | lambda-cyhalothrin                                   | 5 | 24 | Н |
| Mustang Maxx*             | 2.24 to 4.0 fl oz/A  | zeta-cypermethrin                                    | 1 | 12 | Н |
| Permethrin 3.2EC*, others | 4.0 to 8.0 fl oz/A   | permethrin   | 3 | 12 | Н |
| Tombstone*, others        | 1.6 to 2.8 fl oz/A   | cyfluthrin   | 7 | 12 | Н |
| Warrior II*               | 0.96 to 1.92 fl oz/A | lambda-cyhalothrin                                   | 5 | 24 | Н |
| Combo products containin  | g a pyrethroid       |  |   |    |   |
| Besiege*                  | 5.0 to 9.0 fl oz/A   | lambda-cyhalothrin + chlorantraniliprole (Group 28)  | 5 | 24 | Н |
| Brigadier*                | 5.1 to 9.85 fl oz/A  | bifenthrin + imidacloprid (Group 4A) - <b>foliar</b> | 7 | 12 | Н |
| Endigo ZC*                | 4.0 to 4.5 fl oz/A   | lambda-cyhalothrin + thiamethoxam (Group 4A)         | 5 | 24 | Н |
| Gladiator*                | 19.0 fl oz/A         | zeta-cypermethrin + abamectin (Group 6)              | 7 | 12 | Н |
| Leverage 360*             | 3.8 to 4.1 fl oz/A   | beta-cyfluthrin + imidacloprid (Group 4A)            | 7 | 12 | Н |
| Savoy EC*                 | 4.9 to 12.9 fl oz/A  | bifenthrin + acetamiprid (Group 4A)                  | 7 | 12 | Н |

| Group 4A Neoni        | icotinoid Insectici  | des Registered for Use on Peppers             |              |     |     |  |  |  |  |  |
|-----------------------|--|---|--------------|-----|-----|--|--|--|--|--|
|                       | Apply one of the following formulations (check if the product label lists the insect you intend to spray; the label is the law): |   |              |     |     |  |  |  |  |  |
| Product Name          | Product Rate   | Active Ingredient(s)                          | PHI          | REI | Bee |  |  |  |  |  |
| (*=Restricted Use)    |  |   | ( <b>d</b> ) | (h) | TR  |  |  |  |  |  |
| Admire Pro            | 7.0 to 14.0 fl oz/A  | imidacloprid - soil                           | 21           | 12  | Н   |  |  |  |  |  |
| Admire Pro            | 1.3 to 2.2 fl oz/A   | imidacloprid - foliar                         | 0            | 12  | Н   |  |  |  |  |  |
| Assail 30SG           | 2.0 to 4.0 oz/A  | acetamiprid                                   | 7            | 12  | M   |  |  |  |  |  |
| Belay 2.13SC          | 9.0 to 12.0 fl oz/A  | clothianidin - soil                           | 7            | 12  | Н   |  |  |  |  |  |
| Belay 2.13SC          | 3.0 to 4.0 fl oz/A   | clothianidin - foliar                         | 1            | 12  | Н   |  |  |  |  |  |
| Actara 25WDG          | 2.0 to 5.5 oz/A  | thiamethoxam - foliar                         | 0            | 12  | Н   |  |  |  |  |  |
| Platinum 75SG         | 1.66 to 3.67 oz/A  | thiamethoxam - soil                           | 30           | 12  | Н   |  |  |  |  |  |
| Scorpion 35SL         | 9.0 to 10.5 fl oz/A  | dinotefuran - soil                            | 21           | 12  | Н   |  |  |  |  |  |
| Scorpion 35SL         | 2.0 to 7.0 fl oz/A   | dinotefuran - foliar                          | 1            | 12  | Н   |  |  |  |  |  |
| Venom 70SG            | 5.0 to 7.5 oz/A  | dinotefuran - soil                            | 21           | 12  | Н   |  |  |  |  |  |
| Venom 70SG            | 1.0 to 4.0 oz/A  | dinotefuran - foliar                          | 1            | 12  | Н   |  |  |  |  |  |
| Combo products contai | ning a neonicotinoid   |   |              |     |     |  |  |  |  |  |
| Brigadier*            | 5.1 to 9.85 fl oz/A  | imidacloprid + bifenthrin (Group 3A) - foliar | 7            | 12  | Н   |  |  |  |  |  |
| Durivo                | 10.0 to 13.0 fl oz/A   | thiamethoxam + chlorantraniliprole (Group 28) | 30           | 12  | Н   |  |  |  |  |  |
| Endigo ZC*            | 4.0 to 4.5 fl oz/A   | thiamethoxam + lambda-cyhalothrin (Group 3A)  | 5            | 24  | Н   |  |  |  |  |  |
| Leverage 360*         | 3.8 to 4.1 fl oz/A   | imidacloprid + beta-cyfluthrin (Group 3A)     | 7            | 12  | Н   |  |  |  |  |  |
| Savoy EC*             | 6.0 to 12.9 fl oz/A  | acetamiprid + bifenthrin (Group 3A)           | 7            | 12  | Н   |  |  |  |  |  |
| Voliam Flexi          | 4.0 to 7.0 oz/A  | thiamethoxam + chlorantraniliprole (Group 28) | 1            | 12  | Н   |  |  |  |  |  |

## **Disease Control**

# THE LABEL IS THE LAW-see the Pesticide Use Disclaimer on the first page of chapter F. Recommended Fungicides

### **Nematodes**

See sections E 1.5. Soil Fumigation and E 1.6. Nematode Control for listed fumigants or use nematicides listed below. Consult the label.

| Code | Product Name<br>(*=Restricted Use) | Product Rate    | Active Ingredient(s) | PHI<br>(d) | REI<br>(h) | Bee<br>TR |
|------|------------------------------------|-----------------|----------------------|------------|------------|-----------|
| 1A   | Vydate L*                          | see label       | oxamyl               | 7          | 48         | Н         |
|      | Nimitz 4EC                         | 3.5 to 5.0 pt/A | fluensulfone         | n/a        | 12         | N         |

## **Seed Treatment: Reducing Bacterial Leaf Spot**

Purchase hot water treated seed if possible or request hot water seed treatment. Heat treatment of seeds is a nonchemical alternative to conventional chlorine treatments that only kill pathogens on the surface of the seed coat. Heat treatment has the additional benefit of killing pathogens within the seed coat and is particularly useful for

crops that are prone to seed-borne bacterial infections such as pepper and tomato. Seed heat treatment follows a strict time and temperature protocol and is best done with thermostatically controlled water baths. Two baths are required: one for pre-heating, and a second for the effective (pathogen killing) temperature. For pepper seed, the initial pre-heating is at 100°F (38°C) for 10 minutes, followed by the effective temperature of 125°F (52°C) for 30 minutes. Immediately after removal from the second bath, seeds should be rinsed with cool water to stop the heating process. After that, seeds should be dried on a screen or paper. Pelleted seed is not recommended for heat treatment. Only use heat treatment on seed that will be used during the current production season. Following heat or chlorine treatment, dust the dried seed with Captan 50WP or Thiram 480DP at 1 level tsp/lb of seed (3.0 oz/100 lb). Both for Bacterial leaf spot and Phytophthora, it is important to use resistant varieties on farms or fields with a history of the disease.

## Damping-off caused by Pythium and Rhizoctonia

Use new planting mix. Soilless mixes containing microorganisms that help suppress damping-off fungi should be considered. Transplants that have been in flats for extended periods of time and/or are slow to establish after setting are prone to Rhizoctonia root rot while wet soils favor Pythium root rot.

| Code      | Product Name                  | Product Rate                     | Active Ingredient(s) | PHI | REI | Bee |
|-----------|-------------------------------|----------------------------------|----------------------|-----|-----|-----|
|           | (*=Restricted Use)            |                                  |                      | (d) | (h) | TR  |
| Pythium 1 | Root Rot                      |                                  |                      |     |     |     |
| 28        | Previcur Flex 6F <sup>1</sup> | 1.2 pt/A                         | propamocarb HCl      | 5   | 12  | N   |
| Rhizoctor | nia Root Rot                  |                                  |                      |     |     |     |
| 11        | azoxystrobin 2.08F            | 0.40 to 0.80 fl oz/1000 row feet | azoxystrobin         | 0   | 4   | N   |

<sup>&</sup>lt;sup>1</sup>Can be applied via drip or mixed in transplant water with Admire Pro when setting transplants for Pythium control.

### **Bacterial and Fungal Diseases**

#### **Anthracnose Fruit Rot**

Anthracnose 'hot spots' typically develop in fields with prior history of the disease, especially in fields where peppers or tomatoes have been grown extensively. Heavy winds and rain help spread spores. Excessive fertilization may create dense canopies, which help create microclimates conducive for fruit infection and reduced fungicide control. Scout regularly as fruit begin to develop. Use adequate water when spraying to insure good penetration into canopy. Apply preventative applications starting at bloom, especially in fields with a history of the disease. Removing infected fruit from heavily infested areas of fields have been shown to reduce inoculum levels and help reduce spread of the disease if done early.

| Code     | Product Name                  | Product Rate                     | Active Ingredient(s)              | PHI | REI          | Bee |
|----------|-------------------------------|----------------------------------|-----------------------------------|-----|--------------|-----|
|          | (*=Restricted Use)            |                                  |                                   | (d) | ( <b>h</b> ) | TR  |
| Beginnii | ng at flowering, on a 7 day s | schedule, apply one of the       | following:                        |     |              |     |
| M03      | mancozeb 75DF                 | 1.5 to 3.0 lb/A                  | mancozeb                          | 7   | 24           | N   |
| M05      | chlorothalonil 6F             | 1.5 pt/A                         | chlorothalonil                    | 3   | 12           | N   |
| Tank mi  | ix one of the above WITH (    | <u>ONE</u> of the following fung | icides and rotate:                |     |              |     |
| 3 + 7    | Aprovia Top 1.62EC            | 10.5 to 13.5 fl oz/A             | difenoconazole + benzovindiflupyr | 0   | 12           |     |
| 3 + 11   | Topguard EQ4.29SC             | 4.0 to 8.0 fl oz/A               | flutriafol + azoxystrobin         | 0   | 12           |     |
| 3 + 11   | Quadris Top 1.67SC            | 8.0 to 14.0 fl oz/A              | difenoconazole + azoxystrobin     | 0   | 12           |     |
| 7 + 11   | Priaxor 4.17SC                | 4.0 to 8.0 fl oz/A               | fluxapyroxad + pyraclostrobin     | 7   | 12           | N   |
| 11       | Cabrio 20EG                   | 8.0 to 12.0 oz/A                 | pyraclostrobin                    | 0   | 12           | N   |
| 11       | azoxystrobin 2.08F            | 6.2 to 15.5 fl oz/A              | azoxystrobin                      | 0   | 4            | N   |
| NOTE:    | DO NOT make more than 2       | 2 consecutive applications       | of any FRAC code 11 fungicide.    |     |              |     |

## **Bacterial Leaf Spot (BLS)**

The best method for limiting loss due to BLS is to plant X10R cultivars. Races 1 to 6 and possibly 10 have been identified in areas of the region. Several new bell pepper cultivars have resistance to some or all races (X10R) of the pathogen (see table Recommended Varieties). In fields with a history of BLS, only plant cultivars that are X10R. When producing transplants, be sure to use seed treated with hot water (described above) or Clorox. Purchase heat-treated seed or disease-free transplants. Prior to transplanting, apply Agri-Mycin 17 (FRAC code 25, streptomycin) sprays when first true leaves appear and continue every 45 days until transplanting (1.0 lb/100 gal, 1.25 tsp/gal, REI 12 h). Streptomycin cannot be applied after transplanting. Copper resistance has been detected in the mid-Atlantic region. (continued next page)

#### F. Peppers

Bacterial Leaf Spot (BLS) - continued

Losses may be reduced by maintaining a high level of fertility, which will stimulate additional leaf formation and help replace leaves lost due to BLS. However, sufficient restraint with fertilization must be done to ensure that plants do not become overly vegetative, or fruit set may be severely reduced. Where disease is present or anticipated, do not work in fields when plant surfaces are wet. Disk fields as soon as possible after the growing season is finished. This will hasten breakdown of the crop debris that is harboring the bacteria and minimize overwintering of the bacteria in the field.

Field sprays to help reduce spread: If growing susceptible varieties or varieties showing symptoms of the disease, apply a fixed copper + mancozeb at labeled rates. If necessary, begin preventative fungicide applications shortly after transplanting and repeat every 7 to 10 days, especially if symptoms of BLS are present during transplant production.

| Code       | Product Name   | Product Rate                  | Active Ingredient(s) | PHI          | REI          | Bee |  |  |
|------------|--|-------------------------------|----------------------|--------------|--------------|-----|--|--|
|            | (*=Restricted Use)   |                               |                      | ( <b>d</b> ) | ( <b>h</b> ) | TR  |  |  |
| Tank mix   | the following beginning sh   | ortly after transplanting and | repeat every 7 days: |              |              |     |  |  |
| M01        | copper (OMRI) <sup>1,2,3</sup>   | 1.0 lb ai/A                   | copper               | 0            | see label    | N   |  |  |
| M03        | mancozeb 75DF  | 1.5 lb/A                      | mancozeb             | 5            | 12/24        | N   |  |  |
| The follow | The following is a <u>plant defense activator</u> and preventative applications should begin prior to the onset of symptoms. |                               |                      |              |              |     |  |  |
| P01        | Actigard 50WG  | 0.33 to 0.75 oz/A (see label) | acibenzolar-S-methyl | 14           | 12           | N   |  |  |

<sup>&</sup>lt;sup>1</sup>Copper-based OMRI listed products for suppression of BLS are available; see labels for rates.

#### **Bacterial Soft Rot in Harvested Fruit**

During periods of humid weather, the stem ends of harvested peppers may turn brown due to bacterial soft rot. If necessary, pack peppers without washing to minimize soft rot. If peppers must be washed, maintain 25 ppm of chlorine in the water (1 tbs Clorox/8 gal water). Avoid washing peppers with water more than 10°F (6°C) cooler than the fruit temperature to prevent movement of bacteria into the stem end of the fruit.

## Phytophthora Blight

Plant loss can be severe in all pepper types. Phytophthora blight typically develops in low-lying areas after rain and can spread quickly. Planting on a ridge or raised, dome-shaped bed will help provide better soil drainage. Use a minimum 3-year crop rotation with crops other than peppers, cucurbits, lima beans, snap beans, eggplants, or tomatoes. In fields with low-lying or wet areas, plant only Phytophthora-tolerant or -resistant cultivars. In heavily infested fields with a known history of Phytophthora blight, plant only resistant or tolerant cultivars to help reduce plant losses. If mefenoxam-insensitivity is known, plant only resistant or tolerant cultivars. Do not use mefenoxam or metalaxyl where insensitivity is present.

| Code          | Product Name   | Product Rate                    | Active Ingredient(s)                    | PHI              | REI          | Bee     |  |  |  |  |  |  |
|---------------|--|---------------------------------|---|------------------|--------------|---------|--|--|--|--|--|--|
|               | (*=Restricted Use)   |                                 |   | (d)              | ( <b>h</b> ) | TR      |  |  |  |  |  |  |
| For cont      | For control of the <u>CROWN ROT</u> phase of Phytophthora Blight, apply one of the following at transplanting and 30 days later. |                                 |   |                  |              |         |  |  |  |  |  |  |
| 4             | MetaStar 2E AG   | 4.0 to 8.0 pt/A <sup>1</sup>    | metalaxyl                               | 7                | 12           | N       |  |  |  |  |  |  |
| 4             | Ridomil Gold 4SL   | 1.0 pt/A <sup>1</sup>           | mefenoxam                               |                  |              | N       |  |  |  |  |  |  |
| 4             | Ultra Flourish 2E  | 1.0 qt/A <sup>1</sup>           | mefenoxam                               |                  |              | N       |  |  |  |  |  |  |
| 21            | Ranman 400SC   | 2.75 fl oz/A <sup>2,3</sup>     | cyazofamid                              | 0                | 12           | L       |  |  |  |  |  |  |
| 43            | Presidio 4SC   | 3.0 to 4.0 fl oz/A <sup>3</sup> | fluopicolide                            | 2                | 12           | L       |  |  |  |  |  |  |
| 49 + <b>4</b> | Orondis Gold 1.67SC  | See labels <sup>1,2,4</sup>     | oxathiapiprolin + mefenoxam             | 0                | 4            |         |  |  |  |  |  |  |
| For prev      | ention of the <u>AERIAL STE</u>  | M AND FRUIT ROT p               | hase of Phytophthora Blight, tank mix o | ne of the follow | ing wit      | h fixed |  |  |  |  |  |  |
| copper a      | nd alternate with Ridomil  | Gold Copper 65WP at 2           | 5 lb/A (PHI 7 d, REI 48 h).             |                  |              |         |  |  |  |  |  |  |
| 21            | Ranman 400SC   | 2.75 fl oz/A                    | cyazofamid                              | 0                | 12           | L       |  |  |  |  |  |  |
| 40            | Forum 4.17SC   | 6.0 fl oz/A                     | dimethomorph                            | 4                | 12           | N       |  |  |  |  |  |  |
| 40            | Revus 2.08F  | 8.0 fl oz/A                     | mandipropamid                           | 1                | 12           |         |  |  |  |  |  |  |
| 40 + 45       | Zampro 525SC   | 14.0 fl oz/A                    | dimethomorph + ametoctradin             | 4                | 12           |         |  |  |  |  |  |  |
| 43            | Presidio 4SC   | 3.0 to 4.0 fl oz/A              | fluopicolide                            | 2                | 12           | L       |  |  |  |  |  |  |
| 49 + <b>4</b> | Orondis Gold 1.67SC  | See label <sup>4</sup>          | oxathiapiprolin + mefenoxam             | 0                | 4            |         |  |  |  |  |  |  |

<sup>&</sup>lt;sup>1</sup>Apply at transplanting and 30 d later.

<sup>&</sup>lt;sup>2</sup>Copper can be tank mixed with mancozeb to also help reduce Anthracnose Fruit Rot.

<sup>&</sup>lt;sup>3</sup>Copper resistance has been detected in the mid-Atlantic region.

<sup>&</sup>lt;sup>2</sup>May also be applied via transplant water (see label for restrictions).

<sup>&</sup>lt;sup>3</sup>Apply Presidio or Ranman via drip between mefenoxam/metalaxyl applications.

<sup>&</sup>lt;sup>4</sup>If applying as drip(s), **do not apply** as foliar application, see label for restrictions.

#### Southern Blight (Sclerotium rolfsii)

High soil moisture and temperature favor disease development. Long crop rotations with corn and small grains help reduce disease incidence. Additionally, use the following in the transplant water. Consult label before use.

| In Trans | n Transplant Water |   |                                |     |              |     |  |  |  |  |  |
|----------|--------------------|---|--------------------------------|-----|--------------|-----|--|--|--|--|--|
| Code     | Product Name       | Product Rate                                | Active Ingredient(s)           | PHI | REI          | Bee |  |  |  |  |  |
|          | (*=Restricted Use) |   | _                              | (d) | ( <b>h</b> ) | TR  |  |  |  |  |  |
| 11       | azoxystrobin 2.08F | 15.5 fl oz/A as a directed spray            | azoxystrobin                   | 0   | 4            | N   |  |  |  |  |  |
| 14       | Terraclor 75WP     | 3.0 lb/100 gal of water, apply 0.5 pt/plant | pentachloronitrobenzene (PCNB) | AP  | 12           | Н   |  |  |  |  |  |

#### Verticillium Wilt

This soil-borne fungus can infect many crops including eggplant, tomato, pepper, potato, and strawberries and can survive in the soil for many years. A long, proper crop rotation is necessary to reduce losses. DO NOT grow tomato, potato, strawberries, or eggplant in rotation or consecutively in the same field and never plant other solanaceous crops, such as eggplants or tomatoes, between pepper plantings.

### **Viruses**

Cooler than normal temperatures in the early season often result in virus-like Mosaic symptoms and distorted appearances in actively growing young transplants. In past instances, entire fields or blocks looked symptomatic. Early season transplants will grow out of problem over time as temperatures rise.

## Aphid-transmitted viruses: Alfalfa Mosaic Virus, Cucumber Mosaic Virus, Potato Virus X, Potato Virus Y, and Tobacco Etch Virus.

Cucumber Mosaic Virus has caused problems in peppers in the mid-Atlantic region the past few growing seasons. Infected fruit may develop small, irregular brown spots that run parallel on fruit. Young leaves may develop Mosaic symptoms. The identification of pepper viruses with laboratory tests can be difficult. Importantly, pepper virus will not be properly controlled with insecticide applications, but symptom expression can be delayed through their use. Since aphids transmit the virus, growers may wish to use yellow trap pans containing water to determine when mass flights of aphids occur. Repeated applications of a contact aphicide at those times are most beneficial.

Thrips-transmitted viruses: Tomato Spotted Wilt Virus (TSWV) and Impatiens Necrotic Spot Virus (INSV). Resistant varieties should be used, especially in VA. TSWV can be severe on peppers during both greenhouse transplant and field production of the crop. INSV causes similar symptoms as TSWV, however, the virus is not as severe and does not limit production to the same extent. Both viruses are transmitted by a number of thrips species (e.g., Western flower thrips) during the entire thrips life cycle. DO NOT GROW ornamental bedding plants in the same greenhouse as pepper transplants, as thrips are known to transmit the virus from infected ornamental plants. Do not purchase or import transplants from southern states. Monitor greenhouses and scout fields regularly for thrips. When thrips are observed in the field, treat with an insecticide, and rogue out any plant showing TSWV symptoms.

Mechanically transmitted viruses: Tobacco Mosaic Virus (TMV). Use resistant varieties.

## **Potatoes**

#### **Recommended Varieties**

When selecting varieties, consider market preferences, variety adaptation to local conditions, specific field problems and the susceptibility-tolerance to stress disorders. Use certified, disease-free "seed" (tuber or cut piece used for planting) of good quality from reputable source to maximize yield and quality. Depending on variety, production area and market, crop takes 90 to 160 days to mature and harvest.

| Maturity Group | Varieties <sup>1,2</sup>                                       | Table Stock <sup>3</sup> | Chipping <sup>3</sup> | Yield <sup>3</sup> | Spacing (in.) |
|----------------|--|--------------------------|-----------------------|--------------------|---------------|
| Early          | Andover  | +++                      | +++                   | +                  | 9-10          |
| •              | Dark Red Norland D   | ++                       | No                    | +                  | 8-10          |
|                | Envol  | +++                      | No                    | ++                 | 8-10          |
|                | Michigan Purple (purple skin)                                  | ++                       | No                    | ++                 | 8-10          |
|                | Superior (S resistant, VW susceptible)                         | +++                      | +                     | ++                 | 8-12          |
|                | Vivaldi (yellow flesh)   | +++                      | No                    | ++                 | 8-10          |
| Midseason      | Atlantic <sup>4</sup>  | No                       | +++                   | +++                | 7- 9          |
|                | Chieftain (red skin)   | ++                       | No                    | ++                 | 7- 9          |
|                | Dakota Crisp   | ++                       | +++                   | +++                | 8-10          |
|                | Electra (pale yellow flesh) (S resistant)                      | ++                       | No                    | +++                | 9-10          |
|                | Eva  | ++                       | ++                    | ++                 | 8-10          |
|                | Harley Blackwell   | ++                       | +++                   | ++                 | 9-12          |
|                | King Harry (for organic production)                            | ++                       |                       | ++                 | 8-10          |
|                | Kueka Gold (pale yellow flesh)                                 | ++                       | +                     | +++                | 9-10          |
|                | NorDonna (red skin)  | ++                       | No                    | ++                 | 9-12          |
|                | Norkotah Russet  | ++                       | No                    | +                  | 9-12          |
|                | Peter Wilcox (purple skin/yellow flesh)                        | ++                       | No                    | ++                 | 8-10          |
|                | Purple Majesty (purple skin/purple flesh)                      | ++                       | ++                    | ++                 | 9-12          |
|                | Reba <sup>5</sup>  | +++                      | ++                    | ++                 | 7- 9          |
|                | Sebec  | +                        | +++                   | ++                 | 8-10          |
|                | Yukon Gold <sup>5</sup> (yellow flesh)                         | +++                      | No                    | ++                 | 8-10          |
| Late           | Gold Rush  | +++                      | No                    | ++                 | 8-10          |
|                | Katahdin (LR resistant)  | ++                       | No                    | +++                | 8-10          |
|                | Kennebec (VW susceptible, LB tolerant)<br>(not for eastern VA) | ++                       | No                    | +++                | 7-10          |
|                | Lehigh (yellow flesh)  | +++                      | ++                    | +++                | 8-10          |
|                | Marcy  | ++                       | +++                   | +++                | 7- 9          |
|                | Snowden (for chips only)                                       | No                       | +++                   | ++                 | 8-10          |

<sup>&</sup>lt;sup>1</sup>Listed alphabetically within maturity group. <sup>2</sup>LR=Leaf Roll, LB=Leaf Blight, S=Scab, VW=Verticillium Wilt. <sup>3</sup>+=fair, ++= good, +++= excellent. <sup>4</sup>Tubers are extremely susceptible to internal necrosis and hollow heart. <sup>5</sup>Tubers are susceptible to hollow heart during cool growing seasons. Apply one-third of the N at planting and sidedress the remainder when plants are 4-6 inches tall to help reduce hollow heart.

#### **Recommended Nutrients Based on Soil Tests**

In addition to using the table below, check the suggestions on rate, timing, and placement of nutrients in your soil test report and chapter B Soil and Nutrient Management. Your state's soil test report recommendations and/or your farm's nutrient management plan supersede recommendations found below.

|                         |             | Soi | l Phospl                             | horus Le      | evel                    | So  | Soil Potassium Level |                            |              |                                      |
|-------------------------|-------------|-----|--------------------------------------|---------------|-------------------------|-----|----------------------|----------------------------|--------------|--------------------------------------|
|                         |             | Low | Med                                  | High<br>(Opt) | Very<br>High            | Low | Med                  | High<br>(Opt)              | Very<br>High |                                      |
|                         | N (lb/A)    |     | P <sub>2</sub> O <sub>5</sub> (lb/A) |               | K <sub>2</sub> O (lb/A) |     |                      | Nutrient Timing and Method |              |                                      |
| Potatoes <sup>1,2</sup> | $150-180^3$ | 200 | 150                                  | 100           | $0^{4}$                 | 300 | 200                  | 100                        | $0^{4}$      | Total nutrient recommended           |
|                         | 50          | 200 | 150                                  | 100           | $0^{4}$                 | 300 | 200                  | 100                        | $0^{4}$      | Broadcast and disk-in                |
|                         | 100         | 0   | 0                                    | 0             | 0                       | 0   | 0                    | 0                          | 0            | Sidedress 4-5 weeks after planting   |
|                         | $0-30^3$    | 0   | 0                                    | 0             | 0                       | 0   | 0                    | 0                          | 0            | Adjust rate based on petiole nitrate |
|                         |             |     |                                      |               |                         |     |                      |                            |              | testing at flowering                 |

<sup>&</sup>lt;sup>1</sup>Apply 1 lb/A of boron (B) with broadcast fertilizer; see also Table B-7. in chapter B Soil and Nutrient Management.

<sup>&</sup>lt;sup>2</sup>Apply 20-30 lb/A of sulfur (S) for most soils. <sup>3</sup>For high yielding crop systems (>250 cwt/A), an extra split N application at flowering may be useful. <sup>4</sup>In VA, crop replacement values of 50 lb/A of P<sub>2</sub>O<sub>5</sub> and 50 lb/A of K<sub>2</sub>O are recommended on soils testing Very High.

#### **Plant Tissue Testing**

Plant tissue testing can be a valuable tool to assess crop nutrient status during the growing season to aid with inseason fertility programs or to evaluate potential deficiencies or toxicities. Critical potato tissue test values for most recently matured leaves at first flower are: N 3-4 %, P 0.2-0.5 %, K 3-5 %, Ca 0.6-2 %, Mg 0.25-0.6% and S 0.2-0.5 %. For additional nutrients and other growth stages consult with a tissue testing laboratory or this web link at the University of Florida: <a href="https://edis.ifas.ufl.edu/publication/ep081">https://edis.ifas.ufl.edu/publication/ep081</a>.

### Site Selection, Soil Preparation and Fertilization

The best soils are well-drained, deep, well aerated, sandy, and sandy loam soils high in organic matter (especially muck soils). Avoid heavy soils and soils that adhere to tubers. Ideally, the planting site should have a low to moderate slope to avoid water accumulation near the plants. Use crop rotation to decrease the incidence of soilborne diseases. Avoid fields that have had potatoes in the past 2 years, and those with high nematode populations. Test the soil for nematodes and fertility. Soil compaction reduces the available space for water and oxygen, resulting in a substantial reduction of potato yield. Avoid field operations when the soil is too wet. Vary the depth of tillage from year to year to reduce the chances of developing a hard pan. Incorporate green manure crops and deep-rooted cover crops to help increase soil organic matter, improve soil drainage, and return considerable amounts of crop residue to the soil. Optimum soil pH is 5.5 to 6.5. All P and K can be applied before planting. Split the recommended N (See table: Recommended Nutrients Based on Soil Tests above).

#### **Seed-Piece Treatment**

Use certified seed. See Disease Control below.

#### **Planting and Spacing**

The recommended planting dates are March 10 to April 5 in MD and coastal VA, March 20 to April 15 in DE, March 20 to April 25 in NJ, and March 25 to June 5 in PA. Space seed 7 to 12 inches apart in 34 or 36-inch rows. Use close spacing for large seed pieces and wider spacing for whole (B-size) seed. Use close spacing for potatoes that are to be marketed in 5 and 10-pound consumer packs, and for 'Katahdin' and 'Kennebec', which tend to produce few oversized tubers.

## **Irrigation**

Soil moisture and irrigation management are key for the success of the crop (see chapter C Irrigation Management). Shortage of water may reduce tuber size and increase deformation, but water excess may promote late blight and other soil-borne diseases. The critical stage for irrigating potatoes is in early tuber formation and tuber bulking. Potatoes are extremely sensitive to both excessive and deficient water applications. An effective potato irrigation plan requires regular monitoring of the soil water content and an irrigation schedule based on quantitative measurements. Plant available soil water should be maintained above 65% to avoid yield and quality losses. The optimum range for planting is about 70-80%. Soils that are too wet may slow down soil warming and delay sprout development and emergence early in the season. Cool, wet soils can increase seed decay. Available soil water should be allowed to decrease to 60-65% at vine kill. Dry soils during vine kill will increase the chances of developing stem-end discoloration.

### **Harvest and Storage Considerations**

Monitor environmental conditions prior to harvest to determine potential incidence of a disorder associated with adverse conditions (see Common Physiological Disorders below). Pre-harvest conditioning in potato is critical to set the skin and facilitate harvest. In early harvests, vine killing can hasten or improve skin set on relatively immature potatoes, thus reducing tuber damage during harvest, grading, packing, and shipping. Tubers stop growing after vine killing and proper skin set improves shelf life, promotes retention of potato quality during transport, and improves eye appeal. Chemical vine killing is the most common method (see Vine Killing below), but mechanical vine killing (mowing) is also used. Vines of potatoes going into storage should be completely dead at least 14-21 days before harvest. Use potato chain diggers or other means of bulk-harvest with appropriate design to reduce bruises. After harvest, healing of cuts and bruises is most rapid at 50-60°F (10-16°C) tuber temperature and 90-95% relative humidity without water condensation. This temperature should be maintained 2-3 weeks at the beginning of the storage period. The temperature should then be lowered to 40°F (4°C) for table stock or seed potatoes.

#### F. Potatoes

Potatoes for processing are stored at 45-50°F (7-10°C). If a rot-producing agent such as field frost, late blight, or soft rot is present, the curing period should be eliminated, air flow increased, and the temperature lowered to 45°F (7°C) as soon as possible. Monitor the storage daily and, if the rot continues, sell the crop immediately.

## **Common Physiological Disorders**

Disorders that are associated with adverse environmental conditions or cultural practices are listed below.

| Disorder                      | Primary Cause                 | Occurrence                  | Market Effect                   |
|-------------------------------|-------------------------------|-----------------------------|---------------------------------|
| Blackheart                    | low oxygen, wet soil          | bulking, storage            | quality, poor processing        |
| Brown center and hollow heart | rapid growth after stress     | early to mid-bulking        | quality, poor processing        |
| Chaining                      | hot soil                      | mid-bulking                 | yield (size)                    |
| Chilling, Freezing            | low temperature               | harvest, storage            | quality, yield prone to rots    |
| Deformation                   | growth stops and go           | bulking                     | quality                         |
| Greening                      | Light                         | bulking, storage            | quality                         |
| Growth crack                  | wet/dry soil                  | bulking                     | quality                         |
| Heat necrosis                 | heat, acid soil (low Ca)      | harvest                     | quality, yield, poor processing |
| Heat and hair sprouting       | hot soil                      | late bulking, early storage | quality, yield, poor processing |
| Internal sprouting            | piling, sprout inhibition     | storage                     | quality, poor seed              |
| Jelly End, Glassy End         | fast vine death, low moisture | harvest                     | poor processing                 |
| Swollen lenticel              | wet soil                      | bulking, harvest            | storage rots                    |
| Vascular discoloration        | fast vine death, low moisture | harvest                     | poor processing                 |

#### **Air Pollution**

Symptoms appear as tiny spots of brown tissue on the upper surface of leaves and a bronzing of the lower surfaces. Some varieties (*e.g.*, Snowden) are particularly sensitive.

#### Vine Killing

Vine desiccation facilitates harvesting by reducing potato and weed foliage, and to set the skin when done 2 to 3 weeks before harvest. Decisions as to when to kill the vines are based on market, demand for a given size, and the need for non-skinned tubers.

| Group | Product Name       | Product Rate | Active Ingredient | Active Ingredient Rate | PHI          | REI          |
|-------|--------------------|--------------|-------------------|------------------------|--------------|--------------|
|       | (*=Restricted Use) |              |                   |                        | ( <b>d</b> ) | ( <b>h</b> ) |
| 10    | Rely 280 2.34L     | 21 fl oz/A   | glufosinate       | 0.38 lb/A              | 9            | 12           |
|       | Scout 2.34L        |              |                   |                        |              |              |
|       | Interline 2.34L    |              |                   |                        |              |              |

- -Apply at the beginning of natural vine senescence in a single application. Cover vines thoroughly.
- -**Do not** apply to potatoes grown for seed. **Do not** plant treated areas with wheat, barley, and other small grains until 30 or more days after application. Refer to label for rotational restrictions. Presence of heavy or dense vines may require an application of another desiccation product (*i.e.*, Reglone).

-Rainfastness is 4 h. **Do not** apply more than 1 application per harvest.

- -Add a non-ionic surfactant 0.5% v/v (2 qt/100 gal). Ground application in a minimum of 20 gal/A of water.
- -Do not apply to drought stressed potatoes. If a second application is necessary, allow at least 5 days between applications.
- -Rainfastness is 30 min. Maximum application of Reglone per season is 4 pt/A

Other Labeled Products These products are labeled but limited local data is available; and/or are labeled but not recommended in our region due to potential crop injury concerns.

| Group | Product Name (*=Restricted Use) | Active Ingredient |
|-------|---------------------------------|-------------------|
| 14    | Aim                             | carfentrazone     |
| 14    | Vida                            | pyraflufen        |
| 22    | Generic paraquat*               | paraquat          |

## **Sprout Inhibitors**

| Group | Product Name<br>(*=Restricted Use) | Product Rate         | Active Ingredient | Active Ingredient Rate      | PHI<br>(d) | REI<br>(h) |
|-------|------------------------------------|----------------------|-------------------|-----------------------------|------------|------------|
|       | Sprout Nip 3EC                     | Apply at 1% emulsion | chlorpropham      | 0.01 lb ai/1100 lb potatoes |            |            |

- -Refer to label for respirator and other PPE requirements. **Do not** use on seed potatoes.
- -Use to treat potatoes after storage and washing; use only after bruises and cuts have healed (normally a minimum of 2 weeks)
- -Use at 1% emulsion by diluting 1 gal of Sprout Nip 3EC to 35 gal of water.
- -Apply at a rate of 1 qt of 1% emulsion per 20 bags of potatoes (100 lb/bag). Only one application is allowed.
- -Spray uniformly across rollers moving the potatoes.

## **Weed Control**

## THE LABEL IS THE LAW-see the Pesticide Use Disclaimer on the first page of chapter F. Recommended Herbicides

- **1.** Identify the weeds in each field and select recommended herbicides. More information is available in the "Herbicide Effectiveness on Common Weeds in Vegetables" (Table E-3) in chapter E Pest Management.
- 2. Minimize herbicide resistance development. Identify the herbicide mode of action group number and follow recommended good management practices; bolded group numbers in tables below are herbicides at higher risk for selecting resistant weed populations. Include non-chemical weed control whenever possible.

| 1. Non- | Selective or Burndown  |                                      |                   |                                   |           |            |
|---------|--|--------------------------------------|-------------------|-----------------------------------|-----------|------------|
| Group   | Product Name<br>(*=Restricted Use)                               | Product Rate                         | Active Ingredient | Active Ingredient Rate            | PHI (d)   | REI<br>(h) |
| 9       | Roundup PowerMax 4.5L "Generic" glyphosate 3L                    | 16 to 32 fl oz/A<br>24 to 48 fl oz/A | glyphosate        | 0.75 to 1.10 lb acid equivalent/A |           | 4          |
| ~ ~ ~ ~ | rior to planting. Some glyphosat ate controls many perennial wee |                                      |                   |                                   | ed the st | tage of    |

-Glyphosate controls many perennial weeds as well as annuals if applied when the weed is actively growing and has reached the stage of growth listed on the label. Repeat applications are allowed, with maximum application of 5.3 qt/A per year.

| 22 | Gramoxone SL 2.0* | 1 to 2 pt/A     | paraquat | 0.25 to 0.5 lb/A | <br>24 |
|----|-------------------|-----------------|----------|------------------|--------|
|    | Gramoxone SL 3.0* | 0.7 to 1.3 pt/A |          |                  |        |
|    |                   |                 |          |                  |        |

- -Apply up to ground cracking, before potato has emerged. Always include an adjuvant (nonionic surfactant or crop oil concentrate).
- -Tank mix with appropriate herbicides for residual weed control. Paraquat may not control established grasses. Spray coverage is essential for optimum control. -Rainfastness 30 min. A maximum of 3 applications per year are allowed.
- -Restricted-use pesticide. Only certified applicators, who successfully complete the paraquat-specific training, can mix, load or apply paraquat. Application of paraquat "under the direct supervision" of a certified applicator is no longer allowed. Required training link (http://usparaquattraining.com); certified applicators must repeat training every three years.

## 2. Soil-Applied (Preemergence/Drag-Off)

| Group | Product Name<br>(*=Restricted Use) | Product Rate    | Active Ingredient | Active Ingredient Rate | PHI<br>(d) | REI<br>(h) |
|-------|------------------------------------|-----------------|-------------------|------------------------|------------|------------|
| 2     | Matrix 25DF or                     | 1.0 to 1.5 oz/A | rimsulfuron       | 0.0156 to 0.023 lb/A   | 60         | 4          |
|       | Solida 25DF                        |                 |                   |                        |            |            |

- -Apply immediately after hilling or drag-off.
- -Apply with nonionic surfactant at 0.25% v/v (1.0 qt/100 gal of spray solution) if weeds are emerged at time of application.
- -Controls many weeds including foxtail species, pigweed species, wild mustard, and wild radish. Suppresses common lambsquarters, common ragweed, jimsonweed, morningglory species, and yellow nutsedge. Tank mix with other residual products to improve spectrum of weed control. Control may be reduced if grasses are large or if hot, dry weather or drought conditions occur.
- -Yellow nutsedge, wild onion, or broadleaf weeds will not be controlled.
- -Repeated applications may be needed to control certain perennial grasses.
- -Temporary chlorosis may occur to potatoes under stress from drought, cold temperatures, high temperatures, or extreme temperature variations.
- -**Do not** tank mix with or apply within 1 week before or after any pesticide unless labeled. The risk of crop injury may be increased, or reduced control of grasses may result. Matrix is an ALS inhibiting herbicide and resistant weed populations are common in the region. **Do not** use Group 2 herbicides repeatedly in the same field. -Maximum for Matrix: 2.5 oz/A per year.

3 Prowl H2O 3.8CS 1.5 to 3.0 pt/A Prowl 3.3 EC 1.8 to 3.6 pt/A

- -Apply preemergence after planting, but before potatoes and weeds emerge, or after drag-off.
- -Activity of Prowl H2O is improved by incorporation. Apply preemergence incorporated after planting but before potatoes and weeds emerge. Where drag-off is practiced, apply and incorporate before, at, or after drag-off, but before potatoes and weeds emerge.
- -Ensure incorporation equipment does not damage seed pieces or elongating sprouts.
- -Prowl H2O controls certain broadleaf weeds and annual grasses. Does not control yellow nutsedge.
- -Use lower rates on coarse-textured soils with < 3% organic matter and higher rates on medium- and fine-textured soil with > 3% organic matter. Tank mix with appropriate postemergence herbicides if weeds are emerged at time of application. Tank mix with other residual herbicides such as Lorox or Metribuzin to improve broadleaf control.
- -Application to 'White Rose' variety during or followed by cool and/or wet conditions may result in crop injury.

-A maximum of 1 application per season is allowed.

| ı | 3 | Sonalan HFP 3EC | 1.3 to 2.67 | ethalfluralin | 0.49 to 1.0 lb/A | 24 |
|---|---|-----------------|-------------|---------------|------------------|----|

#### -Supplemental labeling expires September 1, 2023.

- -Apply after planting but before potato emergence.
- -Use lower rates on coarse-textured soils and higher rates on medium- and fine-textured soil.
- 2. Soil-Applied (Preemergence/Drag-Off) Sonalan continued next page

#### F. Potatoes

#### 2. Soil-Applied (Preemergence/Drag-Off) Sonalan - continued

- -Must be incorporated for maximum effectiveness. Rainfall or irrigation (0.5 to 1 inch) is sufficient for incorporation. If rainfall or irrigation does not occur within 2 days of application, mechanical incorporation in the top 2 to 3 inches of soil is recommended.
- -Ensure incorporation equipment does not damage seed pieces or elongating sprouts.

Sonalan controls certain broadleaf weeds and annual grasses. Does not control yellow nutsedge, and only provides suppression of eastern black nightshade. Maximum application is 2.67 pt/A/season.

| 5 | Metribuzin 75DF | 0.33 to 0.66 lb/A | metribuzin | 0.25 to 0.5 lb/A | 60 | 12 |
|---|-----------------|-------------------|------------|------------------|----|----|
|   | Metribuzin 4L   | 0.5 to 1 pt/A     |            |                  |    |    |

- -Apply just prior to emergence or after drag-off. Metribuzin primarily controls broadleaf weeds and is weak on grasses.
- -Tank mix with Dual Magnum or Prowl H2O or use in addition to Eptam for preemergence annual grass control.
- -A pre-mix of Dual Magnum and metribuzin is sold under the trade name Boundary.
- -Metribuzin has some postemergence activity. To get consistent control, apply metribuzin before weeds are 1 inch tall.
- -Tank mix with appropriate postemergence herbicides if weeds are emerged at time of application.
- -Preemergence application to 'Atlantic' and 'Norland' or to any early maturing, smooth, white- or red-skinned potato varieties, may cause crop injury, especially under adverse weather conditions and when higher labeled rates are used. -'Atlantic', 'Bellchip',
- 'Centennial', 'Chipbell', and 'Shepody' are sensitive to metribuzin and may be injured by preemergence applications under adverse weather conditions on coarse soils, under high soil pH, with higher rates, and with mechanical incorporation.
- -Maximum for metribuzin 75DF: May be applied once preemergence and once postemergence. **Do not** exceed 1.33 lb/A per season of metribuzin 75DF or 2 pt/A of metribuzin 4L.

| 7 | Lorox 50DF | 0.8 to 2.0 lb/A | linuron | 0.4 to 1.0 lb/A | <br>24 |
|---|------------|-----------------|---------|-----------------|--------|
|   | Linex 4L   | 0.75 to 2 pt/A  |         |                 |        |

- -Apply just prior to emergence or after drag-off.
- -Primarily controls broadleaf weeds and is weak on grasses. Tank mix with Dual Magnum for preemergence annual grass control.
- -Use lower rates on coarse-textured soil low in organic matter and higher rates on medium- or fine-textured soils with greater organic matter. Linuron has some postemergence activity. To get consistent control, apply just before or when weed seedlings emerge. If weeds are emerged add a nonionic surfactant at 0.5% v/v (2 qt/100 gal spray solution).
- -Maximum for Lorox: 3 lb/A per year. Maximum for Linex: 3 pt/A per year.

| 8 | Eptam 7E | 3.4 to 5.1 pt/A | EPTC | 3.0 to 4.5 lb/A | 30 | 12 |
|---|----------|-----------------|------|-----------------|----|----|
|   |          |                 |      |                 |    |    |

- -Apply at one of the following timings: 1) just before planting and disking. For plantings before April 1, Eptam may reduce early vigor and yields slightly; 2) just after drag-off and incorporate with 1 or 2 cultivations by a spike-tooth harrow or similar piece of equipment; and 3) just before first or second cultivation.
- -Eptam controls annual grasses, yellow nutsedge, and a few broadleaf weeds. Tank mix with Lorox or metribuzin to improve broadleaf weed control. Maximum for Eptam: 14 pt/A per season.

**14** Reflex 2SL 0.75 to 1.0 pt/A **fomesafen** 0.188 to 0.25 lb/A 70 24

- -Apply after planting but before potato emergence. **Do not** apply pre-plant incorporated nor apply to emerged potatoes or severe injury will occur. Reflex primarily controls broadleaf weeds and is weak on grasses.
- -Tank mix with Dual Magnum, Prowl H2O, or use in addition to Eptam for preemergence annual grass control. Reflex rate labeled for potato is lower than other crops due to crop safety concerns.
- -Reflex has postemergence activity. To get consistent control, apply before weeds reach 4 inches.
- -Potato varieties vary in response to Reflex. Determine crop tolerance before using.
- -Maximum for Reflex 2SL: 1 pt/A per season on potatoes. Maximum fomesafen for all crops: NJ and most of PA 0.313 lb ai/A in alternate years; DE, MD, VA, and parts of PA 0.375 lb ai/A in alternate years.

| 15 | Dual Magnum 7.62E | 1.0 to 2.0 nt/A | s-metolachlor | 0.96 to 1.91 lb/A | 60 | 24 |
|----|-------------------|-----------------|---------------|-------------------|----|----|

- -Apply pre-plant incorporated, postplant incorporated up to drag-off, preemergence, delayed preemergence, or after drag-off prior to emergence of potatoes and weeds. If incorporate, use appropriate equipment to evenly distribute the herbicide into the top 2 to 3 inches of soil. Ensure incorporation equipment does not damage seed pieces or elongating sprouts.
- -Dual Magnum controls most annual grasses (except Texas panicum), small seeded broadleaf weeds, and suppresses yellow nutsedge.
- -Tank mix with Lorox or metribuzin for additional broadleaf weed control.
- -A pre-mix of Dual Magnum and metribuzin is sold under the trade name Boundary.
- -If cool, wet soil conditions occur after application, s-metolachlor may delay maturity and/or reduce yield of 'Superior' and other early maturing potato varieties. **Do not** use on muck or peat soils. **Do not** apply both a preemergence and an incorporated treatment.
- -Maximum for Dual Magnum: 3.6 pt/A per crop season.

| 2. Poste | 2. Postemergence                   |                                   |                   |                        |            |            |  |
|----------|------------------------------------|-----------------------------------|-------------------|------------------------|------------|------------|--|
| Group    | Product Name<br>(*=Restricted Use) | Product Rate                      | Active Ingredient | Active Ingredient Rate | PHI<br>(d) | REI<br>(h) |  |
| 1        | Select 2EC<br>Select Max 0.97EC    | 6 to 8 fl oz/A<br>9 to 32 fl oz/A | clethodim         | 0.07 to 0.242 lb/A     | 30         | 24         |  |
|          | Poast 1.5EC                        | 1.0 to 2.5 pt/A                   | sethoxydim        | 0.2 to 0.47 lb/A       | 30         | 12         |  |

-Select 2EC: use crop oil concentrate (COC) at 1% v/v (1 gal/100 gal of spray solution). Select Max: use nonionic surfactant (NIS) at 0.25% v/v (1 qt/100 gal of spray solution). Poast: use COC at 1.0% v/v.

-The use of COC may increase the risk of crop injury when hot or humid conditions prevail. To reduce the risk of crop injury, omit additives or switch to NIS when grasses are small and soil moisture is adequate.

<sup>2.</sup> Postemergence Select, Select Max, Poast - continued next page

#### 2. Postemergence Select, Select Max, Poast - continued

- -Use lower labeled rates for annual grass control and higher labeled rates for perennial grass control.
- -Yellow nutsedge, wild onion, wild garlic, and broadleaf weeds will not be controlled. Controls many annual and certain perennial grasses, including annual bluegrass, but Poast is preferred for goosegrass control. For best results, treat annual grasses when they are actively growing and before tillers are present. Control may be reduced if grasses are large or under hot or dry weather conditions.
- -Repeated applications may be necessary to control certain perennial grasses. If repeat applications are necessary, allow 14 days between applications. Rainfastness is 1 h.
- **-Do not** tank mix with or apply within 2 to 3 days of any other pesticide, unless labeled, as this may increase the risk of crop injury or reduce the control of grasses. **Do not** apply more than 8 fl oz of Select in a single application and **do not** exceed 2 pt/A for the season; **do not** apply more than 16 fl oz of Select Max in a single application and **do not** exceed 4 pt/A for the season.

-Do not apply more than 2.5 pt/A Poast in a single application and do not exceed 5 pt/A for the season.

| 2 | Matrix 25DF or | 1.0 to 1.5 oz/A | rimsulfuron | 0.0156 to 0.023 lb/A | 60 | 4 |
|---|----------------|-----------------|-------------|----------------------|----|---|
|   | Solida 25DF    |                 |             |                      |    |   |

- -Apply early postemergence; typically weeds at 1 inch tall or less; crop stage is not defined on label.
- -Apply with nonionic surfactant at 0.25% v/v (1.0 qt/100 gal of spray solution).
- -Controls many small weeds including foxtail species, pigweed species, wild mustard, and wild radish. Suppresses common lambsquarters, common ragweed, jimsonweed, morningglory species, and yellow nutsedge.
- -Temporary chlorosis may occur to potatoes under stress from drought, cold or high temperatures, or extreme temperature variations.
- -Matrix provides both residual and postemergence control of susceptible weed species. Matrix is an ALS inhibiting herbicide and resistant weed populations are common in the region. **Do not** use Group 2 herbicides repeatedly in the same field.

-Rainfastness is 4 h. Maximum for Matrix: 2.5 oz/A per year.

| 5 | Metribuzin 75DF | 0.33 to 0.66 lb/A | metribuzin | 0.25 to 0.50 lb/A | 60 | 12 |
|---|-----------------|-------------------|------------|-------------------|----|----|
|   | Metribuzin 4L   | 0.5 to 1 pt/A     |            |                   |    |    |

- -Apply just prior to emergence or after drag-off. Metribuzin primarily controls broadleaf weeds and is weak on grasses.
- -Tank mix with Dual Magnum or Prowl H2O or use in addition to Eptam for preemergence annual grass control.
- -Metribuzin has some postemergence activity. To get consistent control, apply metribuzin before weeds are 1 inch tall.
- -Tank mix with appropriate postemergence herbicides if weeds are emerged at time of application.
- -Postemergence application can used only on russet or white-skinned varieties that are not early maturing.

**Do not** use on red-skinned or early maturing, smooth, white-skinned varieties.

- -Potato varieties vary in sensitivity to metribuzin. Determine tolerance on a trial basis before using on field scale. 'Atlantic', 'Bellchip', 'Centennial', 'Chipbell', and 'Shepody' are sensitive to metribuzin. Avoid postemergence applications to these varieties.
- -Apply only if there have been at least three successive sunny days prior to application. May cause some chlorosis or minor necrosis.
- -Maximum for metribuzin 75DF: 0.66 lb/A postemergence or metribuzin 4L: 1 pt/A. May be applied once preemergence and once postemergence. -**Do not** exceed 1.33 lb/A per season of metribuzin 75DF or 2 pt/A per season of metribuzin 4L. Rainfastness is 6 h.

| 3. Othe  | 3. Other Labeled Herbicides These products are labeled but limited local data are available; and/or are labeled but not |                   |  |  |  |  |  |  |
|--|---|-------------------|--|--|--|--|--|--|
| recommended in our region due to potential crop injury concerns. |   |                   |  |  |  |  |  |  |
| Group  | Product Name (*=Restricted Use)   | Active Ingredient |  |  |  |  |  |  |
| 2  | League  | imazosulfuron     |  |  |  |  |  |  |
| 3  | Treflan   | trifluralin       |  |  |  |  |  |  |
| 14   | Chateau   | flumioxazin       |  |  |  |  |  |  |
| 15   | Outlook   | dimethenamid      |  |  |  |  |  |  |
| 15   | Zidua SC  | pyroxasulfone     |  |  |  |  |  |  |

## **Insect Control**

## THE LABEL IS THE LAW-see the Pesticide Use Disclaimer on the first page of chapter F. Recommended Insecticides

#### **Soil Pests**

#### Wireworms

See also section E 3.1. Soil Pests - Detection and Control.

| Apply or   | Apply one of the following formulations:                               |                                |            |     |     |     |  |  |  |
|--|--|--------------------------------|------------|-----|-----|-----|--|--|--|
| Group   Product Name   Product Rate   Active Ingredient(s) |  |                                |            | PHI | REI | Bee |  |  |  |
|  | (*=Restricted Use)   |                                |            | (d) | (h) | TR  |  |  |  |
| Pre-pla  | Pre-plant Application: Broadcast and incorporate just before planting. |                                |            |     |     |     |  |  |  |
| 1B   | Mocap EC*  | 2/3 to 1.0 gal/A (broadcast),  | ethoprop   | AP  | 48  | Н   |  |  |  |
|  |  | 4.4 fl oz/1000 row ft (banded) |            |     |     |     |  |  |  |
| 3A   | Brigade 2EC*, others   | 19.2 fl oz/A                   | bifenthrin | 21  | 12  | Н   |  |  |  |
| 3A   | Capture LFR*   | 12.75 to 25.5 fl oz/A          | bifenthrin | n/a | 12  | Н   |  |  |  |

#### F. Potatoes

Wireworms - continued

| Plantin | g Application           |  |  |     |    |   |
|---------|-------------------------|--|--|-----|----|---|
| 1B      | Mocap EC*               | 2/3 to 1.0 gal/A (broadcast),<br>4.4 fl oz/1000 row ft (banded)                    | ethoprop                                   | AP  | 48 | Н |
| 1B      | Thimet 20G*             | Light or sandy soil: 8.5-11.3 oz/1000 ft<br>Heavy or clay soil: 13-17.3 oz/1000 ft | phorate                                    | 90  | 48 | Н |
| 2B      | Regent 4SC*             | 2.9 to 3.2 fl oz/A (see label for rate based on row spacing)                       | fipronil                                   | 90  | 0  | Н |
| 3A      | Brigade 2EC*, others    | 19.2 fl oz/A   | bifenthrin                                 | 21  | 12 | Н |
| 3A      | Capture LFR*            | 12.75 to 25.5 fl oz/A  | bifenthrin                                 | n/a | 12 | Н |
| 3A      | Ethos XB*               | 12.75 to 25.5 fl oz/A  | bifenthrin + Bacillus<br>amyloliquefaciens | n/a | 12 | Н |
| 3A+4A   | Brigadier*              | 16.0 to 25.6 fl oz/A   | bifenthrin +imidacloprid                   | 21  | 12 | Н |
| Lay-by  | Application             |  |  |     |    |   |
| 1B      | Thimet 20G*             | 8.5 to 17.3 oz/1000 ft   | phorate                                    | 90  | 48 | Н |
| 3A      | Brigade 2EC*, others    | 3.2 to 9.6 fl oz/A   | bifenthrin                                 | 21  | 12 | Н |
| 3A      | Capture LFR*            | 12.75 to 25.5 fl oz/A  | bifenthrin                                 | n/a | 12 | Н |
| 3A      | Ethos XB*               | 12.75 to 25.5 fl oz/A  | bifenthrin + Bacillus<br>amyloliquefaciens | n/a | 12 | Н |
| System  | ic Foliar Application a | t Flowering  |  |     |    |   |
| 23      | Movento                 | 5.0 fl oz/A  | spirotetramat                              | 7   | 24 | L |

### **Above-ground Pests**

#### **Aphids**

Insecticide treatments are recommended when aphid counts exceed 2 per leaf prior to bloom, 4 per leaf during

bloom, and 10 per leaf within 2 weeks of vine kill. Apply one of the following formulations:

| Group   | Product Name                  | Product Rate   | Active Ingredient(s)            | PHI | REI          | Bee |  |  |
|---------|-------------------------------|--|---------------------------------|-----|--------------|-----|--|--|
|         | (*=Restricted Use)            |  |                                 | (d) | ( <b>h</b> ) | TR  |  |  |
| 1A      | Lannate LV*                   | 1.5 to 3.0 pt/A  | methomyl                        | 6   | 48           | Н   |  |  |
| 1B      | Dimethoate 400                | 0.5 to 1.0 pt/A  | dimethoate                      | 0   | 48           | Н   |  |  |
| 3A      | Pyrethroid insecticides regis | Pyrethroid insecticides registered for use on Potatoes: see table at the end of Insect Control.    |                                 |     |              |     |  |  |
| 4A      | Neonicotinoid insecticides i  | Neonicotinoid insecticides registered for use on Potatoes: see table at the end of Insect Control. |                                 |     |              |     |  |  |
| 4D      | Sivanto Prime or 200SL        | 7 to 14.0 fl oz/A  | flupyradifurone – <b>foliar</b> | 7   | 4            | M   |  |  |
| 4C      | Transform WG                  | 0.75 to 1.5 oz/A   | sulfoxaflor                     | 7   | 24           | Н   |  |  |
| 7C + 23 | Senstar (broad mite only)     | 8.0 to 10.0 fl oz/A  | pyriproxyfen + spirotetramat    | 7   | 24           | L   |  |  |
| 9B      | Fulfill 50WDG                 | 2.75 to 5.5 oz/A   | pymetrozine                     | 14  | 12           | L   |  |  |
| 21A     | Torac                         | 14 to 21 fl oz/A   | tolfenpyrad                     | 21  | 12           | Н   |  |  |
| 23      | Movento                       | 4.0 to 5.0 fl oz/A   | spirotetramat                   | 7   | 24           | L   |  |  |
| 28 + 6  | Minecto Pro*                  | 10.0 fl oz/A   | cyantraniliprole + abamectin    | 14  | 12           | Н   |  |  |
| 29      | Beleaf 50SG                   | 2.0 to 2.8 oz/A  | flonicamid                      | 7   | 12           | L   |  |  |

## Colorado Potato Beetles (CPB) – Pre-plant or Planting Application

<u>Pesticide Resistance Management</u> Do not rely exclusively on the neonicotinoid class of insecticides (Class 4: Actara, Assail, Cruiser, Gaucho, imidacloprid, Leverage 360, Platinum, Scorpion, or Venom) for CPB control. It is important to use all available effective pest management strategies, including crop rotation, pest scouting, treatment thresholds, and alternative (different class) insecticides, such as abamectin (Agri-Mek), Blackhawk, Coragen, Entrust, Radiant, Rimon, Verimark, Voliam Xpress, or Vydate.

For rotated fields adjacent to CBP overwintering sites or to previous year's potato fields, most of the colonizing adults can be killed by treating only a strip of rows along the field edge where the invasion front is expected. Fields should still be monitored for beetles and other insect pests throughout the season.

DO NOT use foliar applications of any neonicotinoid insecticide (clothianidin, imidacloprid, thiamethoxam, dinotefuron, acetamiprid) in fields previously treated with seed-treatment or at-planting neonicotinoids.

| Apply one of the following formulations. PRE-PLANT OR PLANTING APPLICATION |  |                      |                  |              |     |    |  |  |  |
|--|--|----------------------|------------------|--------------|-----|----|--|--|--|
| Group  | Product Name   |                      |                  |              |     |    |  |  |  |
|  | (*=Restricted Use)   |                      |                  | ( <b>d</b> ) | (h) | TR |  |  |  |
| 4A   | Neonicotinoid insecticides registered for use on Potatoes: see table at the end of Insect Control. |                      |                  |              |     |    |  |  |  |
| 28   | Verimark   | 6.75 to 13.5 fl oz/A | cyantraniliprole | AP           | 4   | Н  |  |  |  |

Colorado Potato Beetles - continued next page

#### **Colorado Potato Beetles - Postemergence Application**

Rotation to non-solanaceous crops (crops other than potato, tomato, eggplant, and pepper) is extremely important in reducing CPB problems. Avoid applying late-season sprays to prevent the buildup of insecticide-resistant beetles.

Beginning at plant emergence, sample fields weekly for CPB to determine the need to spray. Select at least 10 sites per field along a V- or W-shaped path throughout the field. At each site, select 1 stem from each of 5 adjacent plants and count and record all adults, large larvae (larger than half-grown), and small larvae (smaller than half-grown). If more than 50 adults or 75 large larvae or 200 small larvae are counted per 50 stems, treatment is recommended. Yield loss because of CPB feeding depends on the age of the potato plant. 'Superior' variety (short season) cannot compensate for early season defoliation by overwintered beetles, but during the last 30 days of the season, 'Superior' can withstand up to 50% defoliation without yield loss.

Note: Several of these insecticides may no longer be effective in certain areas due to CPB resistance. Check with your county Extension agent for most effective control.

| Apply on | e of the following formulations.  | POSTEMERGENCE A           | APPLICATION                               |              |              |     |
|----------|-----------------------------------|---------------------------|---|--------------|--------------|-----|
| Group    | Product Name                      | Product Rate              | Active Ingredient(s)                      | PHI          | REI          | Bee |
|          | (*=Restricted Use)                |                           |   | ( <b>d</b> ) | ( <b>h</b> ) | TR  |
| 1B       | Imidan 70W                        | 1.33 lb/A                 | phosmet                                   | 7            | 120          | Н   |
| 3A       | Pyrethroid insecticides registere | d for use on Potatoes: se | e table at the end of Insect Control.     |              |              |     |
| 4A       | Neonicotinoid insecticides regis  | tered for use on Potatoes | : see table at the end of Insect Control. |              |              |     |
| 4D       | Sivanto Prime or 200SL            | 10.5 to 14.0 fl oz/A      | flupyradifurone                           | 7            | 4            | M   |
| 5        | Blackhawk 36WG                    | 1.7 to 3.3 oz/A           | spinosad                                  | 7            | 4            | M   |
| 5        | Radiant SC                        | 6.0 to 8.0 fl oz/A        | spinetoram                                | 7            | 4            | M   |
| 6        | Agri-Mek SC*                      | 1.75 to 3.5 fl oz/A       | abamectin                                 | 14           | 12           | Н   |
| 11A      | Trident (OMRI)                    | 3.0 to 6.0 qt/A           | Bacillus thuringiensis tenebrionis        | 0            | 4            | L   |
| 15       | Rimon 0.83EC                      | 9.0 to 12.0 fl oz/A       | novaluron                                 | 14           | 12           | M   |
| 17       | Trigard 75WSP                     | 2.66 to 5.32 oz/A         | cyromazine                                | 17           | 12           | Н   |
| 21A      | Torac                             | 14 to 21 fl oz/A          | tolfenpyrad                               | 21           | 12           | Н   |
| 22       | Avaunt 30WDG, Avaunt eVo          | 3.5 to 6.0 oz/A           | indoxacarb                                | 7            | 12           | Н   |
| 28       | Coragen 1.67SC                    | 3.5 to 5 fl oz/A          | chlorantraniliprole - foliar              | 14           | 4            | L   |
| 28       | Exirel                            | 5.0 to 13.5 fl oz/A       | cyantraniliprole                          | 7            | 12           | Н   |
| 28       | Vantacor                          | 1.2 to 2.5 fl oz/A        | chlorantraniliprole - foliar              | 14           | 4            | L   |
| 28 + 6   | Minecto Pro*                      | 5.5 to 10.0 fl oz/A       | cyantraniliprole + abamectin              | 14           | 12           | Н   |
| UN       | Azatin O, Aza-Direct, Ecozin,     | Refer to individual       | azadirachtin                              | 0            | 4            | L   |
|          | Neemix (OMRI)                     | labels for rates          |   |              |              |     |
| UN+3A    | Azera (OMRI)                      | 2.0 to 3.0 pt/A           | azadirachtin + pyrethrins                 | 0            | 12           | Н   |

#### **Cutworms**

See also section E 3.1. Soil Pests - Detection and Control.

Present during July and August. Especially troublesome to tubers where soil cracking occurs. Variegated cutworms feed on lower leaves and petioles, and protective sprays should be applied if numbers exceed 6 worms per plant or foliar loss is more than 10%. Black cutworms are largely underground feeders but will occasionally feed on leaves.

| Note: No | Apply one of the following formulations.  Note: No materials are effective if larvae do not feed above ground (foliar and systemic insecticides are ineffective).  Several spray applications may be required for control. |                                       |                                       |     |     |    |  |  |
|----------|--|---------------------------------------|---------------------------------------|-----|-----|----|--|--|
| Group    | Product Name   | · · · · ·   · · · · · ·   · · · · · · |                                       |     |     |    |  |  |
|          | (*=Restricted Use)   |                                       |                                       | (d) | (h) | TR |  |  |
| 1A       | Lannate LV*  | 1.5 pt/A                              | methomyl                              | 6   | 48  | Н  |  |  |
| 1A       | Sevin XLR Plus   | 1.0 to 2.0 qt/A                       | carbaryl                              | 7   | 12  | Н  |  |  |
| 3A       | Pyrethroid insecticides registered for   | use on Potatoes: see tal              | ole at the end of Insect Control.     |     |     |    |  |  |
| 4A       | Neonicotinoid insecticides registered  | l for use on Potatoes: see            | e table at the end of Insect Control. |     |     | _  |  |  |

## **European Corn Borers (ECB)**

Proper timing of ECB sprays is critical. Apply first spray when 10% of the stems have entry holes in fresh market varieties or 25% in processing varieties. Make 2 to 3 applications on a 5-10-day schedule. Consult your county Extension agent and/or area pest management newsletter. (continued next page)

#### F. Potatoes

European Corn Borers - continued

| Apply or | ne of the following formulations:      |                            |                                       |            |            |           |
|----------|--|----------------------------|---------------------------------------|------------|------------|-----------|
| Group    | Product Name (*=Restricted Use)        | Product Rate               | Active Ingredient(s)                  | PHI<br>(d) | REI<br>(h) | Bee<br>TR |
| 3A       | Pyrethroid insecticides registered for | or use on Potatoes: see ta | ble at the end of Insect Control.     |            |            |           |
| 4A       | Neonicotinoid insecticides registere   | ed for use on Potatoes: se | e table at the end of Insect Control. |            |            |           |
| 5        | Blackhawk 36WG                         | 1.7 to 3.3 oz/A            | spinosad                              | 7          | 4          | M         |
| 5        | Radiant SC                             | 6.0 to 8.0 fl oz/A         | spinetoram                            | 7          | 4          | M         |
| 15       | Rimon 0.83EC                           | 6.0 to 12.0 fl oz/A        | novaluron                             | 14         | 12         | M         |
| 22       | Avaunt 30WDG, Avaunt eVo               | 3.5 to 6.0 oz/A            | indoxacarb                            | 7          | 12         | Н         |
| 28       | Coragen 1.67SC                         | 3.5 to 5.0 fl oz/A         | chlorantraniliprole - foliar          | 14         | 4          | L         |
| 28       | Exirel                                 | 7.0 to 13.5 fl oz/A        | cyantraniliprole                      | 7          | 12         | Н         |
| 28       | Verimark                               | 10.0 to 13.5 fl oz/A       | cyantraniliprole                      | AP         | 4          | Н         |
| 28       | Vantacor                               | 1.2 to 2.5 fl oz/A         | chlorantraniliprole - foliar          | 14         | 4          | L         |
| 28 + 6   | Minecto Pro*                           | 5.5 to 10.0 fl oz/A        | cyantraniliprole + abamectin          | 14         | 12         | Н         |

### Flea Beetles

| Apply on | Apply one of the following formulations: |   |                      |     |              |     |  |  |  |
|----------|--|---|----------------------|-----|--------------|-----|--|--|--|
| Group    | Product Name                             | Product Rate  | Active Ingredient(s) | PHI | REI          | Bee |  |  |  |
|          | (*=Restricted Use)                       |   |                      | (d) | ( <b>h</b> ) | TR  |  |  |  |
| 1A       | Lannate LV*                              | 1.5 pt/A  | methomyl             | 6   | 48           | Н   |  |  |  |
| 1B       | Imidan 70W                               | 1.33 lb/A   | phosmet              | 7   | 120          | Н   |  |  |  |
| 3A       | Pyrethroid insecticides registered for   | Pyrethroid insecticides registered for use on Potatoes: see table at the end of Insect Control.   |                      |     |              |     |  |  |  |
| 4A       | Neonicotinoid insecticides registered    | eonicotinoid insecticides registered for use on Potatoes: see table at the end of Insect Control. |                      |     |              |     |  |  |  |

## **Potato Leafhoppers**

Monitor fields for the buildup of leafhoppers from early June until early August. Treatment is suggested if leafhopper counts exceed 1 adult per sweep or 1 nymph per 10 leaves.

| Apply or | ne of the following formulations:     | •                         |  | •   |              |     |
|----------|---------------------------------------|---------------------------|--|-----|--------------|-----|
| Group    | Product Name                          | Product Rate              | Active Ingredient(s)                   | PHI | REI          | Bee |
|          | (*=Restricted Use)                    |                           | _                                      | (d) | ( <b>h</b> ) | TR  |
| 1A       | Lannate LV*                           | 1.5 to 3.0 pt/A           | methomyl                               | 6   | 48           | Н   |
| 1A       | Sevin XLR Plus                        | 0.5 to 1 qt/A             | carbaryl                               | 7   | 12           | Н   |
| 1B       | Dimethoate 400                        | 0.5 to 1.0 pt/A           | dimethoate                             | 0   | 48           | Н   |
| 1B       | Imidan 70W                            | 1.33 lb/A                 | phosmet                                | 7   | 120          | Н   |
| 3A       | Pyrethroid insecticides registered fo | r use on Potatoes: see ta | ble at the end of Insect Control.      |     |              |     |
| 4A       | Neonicotinoid insecticides registere  | d for use on Potatoes: se | ee table at the end of Insect Control. |     |              |     |
| 4C       | Transform WG                          | 1.5 to 2.75 oz/A          | sulfoxaflor                            | 7   | 24           | Н   |
| 4D       | Sivanto Prime or 200SL                | 7 to 10.5 fl oz/A         | flupyradifurone - foliar               | 7   | 4            | M   |
| 21A      | Portal                                | 2.0 pt/A                  | fenpyroximate                          | 7   | 12           | L   |
| 21A      | Torac                                 | 14 to 21 fl oz/A          | olfenpyrad                             | 21  | 12           | Н   |

#### **Potato Tuberworms**

Treat when foliage injury is first noted; 4 to 5 applications at 7 to 14 day intervals may be needed. Tuberworms are primarily a problem on the fall crop. Because moths are actively flying at dusk, sprays are most effective when applied early evening.

|          | •   |                           |                                       |     |              |     |  |  |
|----------|---|---------------------------|---------------------------------------|-----|--------------|-----|--|--|
| Apply on | e of the following formulations:  |                           |                                       |     |              |     |  |  |
| Group    | Product Name  | Product Rate              | Active Ingredient(s)                  | PHI | REI          | Bee |  |  |
|          | (*=Restricted Use)  |                           |                                       | (d) | ( <b>h</b> ) | TR  |  |  |
| 1A       | Lannate LV*   | 1.5 to 3.0 pt/A           | methomyl                              | 6   | 48           | Н   |  |  |
| 3A       | Pyrethroid insecticides registered for use on Potatoes: see table at the end of Insect Control. |                           |                                       |     |              |     |  |  |
| 4A       | Neonicotinoid insecticides registere  | d for use on Potatoes: se | e table at the end of Insect Control. |     |              |     |  |  |
| 15       | Rimon 0.83EC  | 6.0 to 12.0 fl oz/A       | novaluron                             | 14  | 12           | M   |  |  |
| 28       | Coragen 1.67SC  | 3.5 to 5 fl oz/A          | chlorantraniliprole - foliar          | 14  | 4            | L   |  |  |
| 28       | Vantacor  | 1.2 to 2.5 fl oz/A        | chlorantraniliprole - foliar          | 14  | 4            | L   |  |  |
| 28 + 6   | Minecto Pro*  | 5.5 to 10.0 fl oz/A       | cyantraniliprole + abamectin          | 14  | 12           | Н   |  |  |

| Group 3A Pyrethroi          | d Insecticides Re     | egistered for Use on Potatoes                           |           |              |     |
|-----------------------------|-----------------------|---|-----------|--------------|-----|
|                             |                       | product label lists the insect you intend to spray; the | abel is t | he law):     | :   |
| Product Name                | Product Rate          | Active Ingredient(s)                                    | PHI       | REI          | Bee |
| (*=Restricted Use)          |                       |   | (d)       | ( <b>h</b> ) | TR  |
| Asana XL*                   | 2.9 to 9.6 fl oz/A    | esfenvalerate   | 7         | 12           | Н   |
| Baythroid XL*               | 0.8 to 2.8 fl oz/A    | beta-cyfluthrin   | 0         | 12           | Н   |
| Brigade 2EC*, others        | 2.1 to 6.4 fl oz/A    | bifenthrin  | 21        | 12           | Н   |
| Hero EW*                    | 2.6 to 10.3 fl oz/A   | zeta-cypermethrin + bifenthrin                          | 21        | 12           | Н   |
| Lambda-Cy 1EC*, others      | 1.92 to 3.84 fl oz/A  | lambda-cyhalothrin                                      | 7         | 24           | Н   |
| Mustang Maxx*               | 1.28 to 4.0 fl oz/A   | zeta-cypermethrin                                       | 1         | 12           | Н   |
| Permethrin 3.2EC*, others   | 4.0 to 8.0 fl oz/A    | permethrin  | 14        | 12           | Н   |
| Tombstone*, others          | 0.8 to 2.8 fl oz/A    | cyfluthrin  | 0         | 12           | Н   |
| Warrior II*                 | 0.96 to 1.92 fl oz/A  | lambda-cyhalothrin                                      | 7         | 24           | Н   |
| Combo products containing a | pyrethroid            |   |           |              |     |
| Besiege*                    | 5.0 to 9.0 fl oz/A    | lambda-cyhalothrin + chlorantraniliprole (Group 28)     | 14        | 24           | Н   |
| Brigadier*                  | 16.0 to 25.6 fl oz/A  | bifenthrin + imidacloprid (Group 4A) - soil             | 21        | 12           | Н   |
| Brigadier*                  | 3.8 to 6.14 fl oz/A   | bifenthrin + imidacloprid (Group 4A) - <b>foliar</b>    | 21        | 12           | Н   |
| Elevest*                    | 5.6 to 9.6 fl oz/A    | bifenthrin + chlorantraniliprole (Group 28)             | 21        | 12           | Н   |
| Endigo ZC*                  | 3.5 to 4.5 fl oz/A    | lambda-cyhalothrin + thiamethoxam (Group 4A)            | 14        | 24           | Н   |
| Ethos XB*                   | 12.75 to 25.5 fl oz/A | bifenthrin + Bacillus amyloliquefaciens - soil          | n/a       | 12           | Н   |
| Leverage 360*               | 2.8 fl oz/A           | beta-cyfluthrin + imidacloprid (Group 4A)               | 7         | 12           | Н   |
| Savoy EC*                   | 3.6 to 9.6 fl oz/A    | bifenthrin + acetamiprid (Group 4A)                     | 21        | 12           | Н   |

| Group 4A Neoni        | cotinoid Insecticide  | s Registered for Use on Potatoes                          |              |            |             |
|-----------------------|-----------------------|---|--------------|------------|-------------|
|                       |                       | e product label lists the insect you intend to spray; the | he label     | is the law | <i>i</i> ): |
| Product Name          | Product Rate          | Active Ingredient(s)                                      | PHI          | REI        | Bee         |
| (*=Restricted Use)    |                       |   | ( <b>d</b> ) | (h)        | TR          |
| Admire Pro            | 5.7 to 8.7 fl oz/A    | imidacloprid - soil                                       | AP           | 12         | Н           |
| Admire Pro            | 1.3 fl oz/A           | imidacloprid - foliar                                     | 7            | 12         | Н           |
| Imidacloprid 2F       | 13.0 to 20.0 fl oz/A  | imidacloprid - soil                                       | AP           | 12         | Н           |
| Assail 30SG           | 1.5 to 4.0 oz/A       | acetamiprid   | 7            | 12         | M           |
| Belay 2.13SC          | 9.0 to 12.0 fl oz/A   | chlothianidin - soil                                      | AP           | 12         | Н           |
| Belay 2.13SC          | 2.0 to 3.0 fl oz/A    | chlothianidin - foliar                                    | 14           | 12         | Н           |
| Actara 25WDG          | 1.5 to 3.0 oz/A       | thiamethoxam  | 14           | 12         | Н           |
| Platinum 75SG         | 1.66 to 2.67 oz/A     | thiamethoxam  | AP           | 12         | Н           |
| Scorpion 35SL         | 11.5 to 13.25 fl oz/A | dinotefuran - soil  | AP           | 12         | Н           |
| Scorpion 35SL         | 2.0 to 2.75 fl oz/A   | dinotefuran - foliar                                      | 7            | 12         | Н           |
| Venom 70SG            | 6.5 to 13.25 oz/A     | dinotefuran - soil  | AP           | 12         | Н           |
| Venom 70SG            | 1.0 to 1.5 oz/A       | dinotefuran - foliar                                      | 7            | 12         | Н           |
| Combo products contai | ning a neonicotinoid  | •   | •            | •          |             |
| Brigadier*            | 16.0 to 25.6 fl oz/A  | imidacloprid + bifenthrin (Group 3A) - soil               | 21           | 12         | Н           |
| Brigadier*            | 3.8 to 6.14 fl oz/A   | imidacloprid + bifenthrin (Group 3A) - <b>foliar</b>      | 21           | 12         | Н           |
| Endigo ZC*            | 3.5 to 4.5 fl oz/A    | thiamethoxam + lambda-cyhalothrin (Group 3A)              | 14           | 24         | Н           |
| Leverage 360*         | 2.8 fl oz/A           | imidacloprid + beta-cyfluthrin (Group 3A)                 | 7            | 12         | Н           |
| Savoy EC*             | 3.6 to 9.6 fl oz/A    | acetamiprid + bifenthrin (Group 3A)                       | 21           | 12         | Н           |
| Voliam Flexi          | 4.0 oz/A              | thiamethoxam + chlorantraniliprole (Group 28)             | 14           | 12         | Н           |

## **Disease Control**

# THE LABEL IS THE LAW-see the Pesticide Use Disclaimer on the first page of chapter F. Recommended Fungicides

## **Nematodes**

See sections E 1.5. Soil Fumigation and E 1.6. Nematode Control (including "Nonchemical Management of Nematodes" - certain mustard green cover crops planted in the fall and incorporated prior to planting may offer nematode suppression). Use fumigants listed in section E 1.5., or one of the following:

#### F. Potatoes

Nematodes - continued

| Code | Product Name       | Product Rate   | Active        | PHI | REI | Bee |
|------|--------------------|--|---------------|-----|-----|-----|
|      | (*=Restricted Use) |  | Ingredient(s) | (d) | (h) | TR  |
| 1A   | Vydate CL-V 3.77L* | 34.0 to 68.0 fl oz/A in at least 20 gal/A preplant in-furrow treatment. See label. | oxamyl        | AP  | 48  | Н   |
| 1B   | Mocap 6F*          | 4.4 fl oz/1000 ft row in 12-inch band over the row at planting. See label.         | ethoprop      | AP  | 48  | Н   |
| 7    | Velum Prime 4.16SC | 6.5 to 6.84 fl oz/A, see label   | fluopyram     | 7   | 12  |     |

#### **Seed-Piece Treatment**

Use certified seed. Keep seed at 65-70°F (18-21°C) for 2-3 weeks before planting to encourage rapid emergence. Plant seed pieces immediately after cutting or store under conditions suitable for rapid healing of the cut surfaces (60-70°F, 16-21°C plus high humidity). Dust seed pieces with fungicides immediately after cutting. Some fungicide seed-piece treatments are formulated with fir or alder bark. Bark formulations have been effective treatments.

| Apply on | Apply one of the following formulations: |                    |                        |     |              |     |  |  |  |  |
|----------|--|--------------------|------------------------|-----|--------------|-----|--|--|--|--|
| Code     | Product Name                             | Product Rate       | Active Ingredient(s)   | PHI | REI          | Bee |  |  |  |  |
|          | (*=Restricted Use)                       |                    |                        | (d) | ( <b>h</b> ) | TR  |  |  |  |  |
| For Fusa | For Fusarium spp.:                       |                    |                        |     |              |     |  |  |  |  |
| M04      | Captan 7.5D                              | 1.0 lb/cwt         | captan                 |     |              | N   |  |  |  |  |
| For Fusa | rium spp. and <i>Rhizoctonia</i> sp      | р.:                |                        |     |              |     |  |  |  |  |
| 7 + M03  | MonCoat MZ 7.5D1                         | 0.75 to 1.0 lb/cwt | flutolanil + mancozeb  |     |              | N   |  |  |  |  |
| 12+M03   | Maxim MZ <sup>1</sup>                    | 0.5 lb/cwt         | fludioxonil + mancozeb |     |              | L   |  |  |  |  |

<sup>&</sup>lt;sup>1</sup>Seed-piece fungicides that contain Early Blight Disease Control (EBDC) fungicides or cymoxanil also provide protection against seedborne late blight infections.

## **Bacterial and Fungal Diseases**

#### **Bacterial Soft Rot**

Prevent wounding and make certain tubers are dry before packing. Free chlorine wash maintained at 25 ppm chlorine or use of a fresh chlorine rinse maintained at 50 ppm chlorine may help reduce soft rot.

#### **Common Scab**

Potato scab is caused by a soil-inhabiting fungus (*Streptomyces scabies*). The disease is suppressed in acid soils and the optimum soil pH for growing scab susceptible varieties is about 5.0 to 5.2. Scab resistant varieties may be grown at pH 5.5 to 6.2. If lime is needed, apply after potato harvest and before subsequent crops grown in rotation. Plant scab-free seed potatoes. Use resistant varieties and rotate with small grains, corn, or alfalfa. Avoid rotations using red clover. Maintain adequate soil moisture during and after tuber set. Avoid heavy application of manures.

#### Dickeya dianthicola and Pectobacterium spp.

In 2015, *Dickeya dianthicola* was introduced to the Mid-Atlantic region. *Dickeya* and related *Pectobacterium* species are transmitted via infested seed pieces and is thought to have limited or no survival ability in our soils. Growers should purchase certified seed that has been properly inspected and determined free of these pathogens. Growers are reminded to practice sound sanitation practices when handling seed pieces (particularly those not tested for *Dickeya* or *Pectobacterium*) to prevent contamination of other potato seed lots.

#### **Early Blight**

Begin preventative sprays and continue every 7-10 d according to a disease forecasting system where available. If late blight is a threat, then begin sprays when plants are 8 inches tall.

| Code      | Product Name                    | Product Rate                  | Active Ingredient(s)             | PHI | REI | Bee |
|-----------|---------------------------------|-------------------------------|----------------------------------|-----|-----|-----|
|           | (*=Restricted Use)              |                               |                                  | (d) | (h) | TR  |
| Rotate an | d TANK-MIX one of the following | lowing protectant fungicides: |                                  |     |     |     |
| M03       | mancozeb 75DF                   | 1.5 to 2.0 lb/A               | mancozeb                         | 0   | 12  | N   |
| M03       | Polyram 80DF                    | 2.0 lb/A                      | metiram                          | 14  | 24  | N   |
| M05       | chlorothalonil 6F               | 1.0 to 1.5 pt/A               | chlorothalonil                   | 0   | 12  | N   |
| M05+22    | Zing! 4.9SC                     | 32.0 to 34.0 fl oz/A          | chlorothalonil + zoxamide        | 7   | 12  | N   |
| 30        | Super Tin 4L*                   | 3.0 to 6.0 fl oz/A            | triphenyltin hydroxide           | 7   | 48  |     |
| WITH on   | e of the following pre-mix fu   | ngicides:                     |                                  |     |     |     |
| 49+M05    | Orondis Opti                    | 1.75 to 2.5 pt/A              | oxathiapiprolin + chlorothalonil | 7   | 12  |     |

Early Blight - continued next page

Early Blight - continued

| Builty Bugin  | Commuca                 |                     |                                 |    |    |   |  |
|---|-------------------------|---------------------|---------------------------------|----|----|---|--|
| M05+11  | Quadris Opti 5.5SC      | 1.6 pt/A            | chlorothalonil + azoxystrobin   | 14 | 12 | N |  |
| 3 + 11  | Quadris Top 1.67SC      | 8.0 to 14.0 fl oz/A | difenoconazole + azoxystrobin   |    | 12 |   |  |
| 3 + 40  | Revus Top 4.16 SC       | 5.5 to 7.0 fl oz/A  | difenoconazole + mandipropamid  | 1  | 12 | M |  |
| 7 + 9   | Luna Tranquility 4.16SC | 8.0 to 11.2 fl oz/A | fluopyram + pyrimethanil        | 7  | 12 |   |  |
| 7 + 11  | Priaxor 4.17SC          | 4.0 to 8.0 fl oz/A  | fluxapyroxad + pyraclostrobin   | 7  | 12 | N |  |
| 11 + 27   | Tanos 50DF              | 6.0 oz/A            | famoxadone + cymoxanil          | 3  | 12 |   |  |
| OR tank mix a protectant fungicide with one of the following single-active ingredient fungicides: |                         |                     |                                 |    |    |   |  |
| 3   | Quash 50WDG             | 2.5 to 4.0 oz/A     | metconazole                     | 1  | 12 |   |  |
| 7   | Endura 70W              | 2.5 to 4.5 oz/A     | boscalid                        | 0  | 12 |   |  |
| 11  | azoxystrobin 2.08F      | 6.0 to 15.5 fl oz/A | azoxystrobin                    | 0  | 4  | N |  |
| 11  | Flint Extra 500SC       | 3.0 to 3.8 fl oz/A  | trifloxystrobin (Do not apply   | 7  | 12 | N |  |
|   |                         |                     | near Concord grapes, see label) |    |    |   |  |
| 11  | Headline 2.09EC         | 6.0 to 9.0 fl oz/A  | pyraclostrobin                  | 3  | 12 | N |  |
| 11  | Reason 500SC            | 5.5 to 8.2 fl oz/A  | fenamidone                      | 14 | 12 |   |  |

#### Late Blight

Begin fungicide applications when plants are 6 inches tall and repeat every 7 d or apply fungicides according to a disease forecasting system such as BLITECAST or WISDOM. Monitor for progress of the disease by following local Extension reports or visiting the following website (http://www.usablight.org/). When a field contains new late blight infections and harvest is near, vines should be destroyed immediately to help prevent tuber infection.

| Code       | Product Name                 | Product Rate   | Active Ingredient(s)  | PHI          | REI       | Bee |
|------------|------------------------------|--|---|--------------|-----------|-----|
|            | (*=Restricted Use)           |  |   | ( <b>d</b> ) | (h)       | TR  |
| One of the | e following protective fungi | cides should be applied early                                    | in the season PRIOR to occurrence of an                                 | y diseas     | e in the  |     |
| region:    |                              |  |   |              |           |     |
| M03        | mancozeb 75DF <sup>1</sup>   | 1.5 to 2.0 lb/A <sup>1</sup>                                     | mancozeb  | 0            | 12        | N   |
| M03        | Polyram 80DF <sup>1</sup>    | 2.0 lb/A <sup>1</sup>  | metiram   | 14           | 24        | N   |
| M03+22     | Gavel 75DF                   | 1.5 to2.0 lb/A   | mancozeb + zoxamide   | 5            | 48        |     |
| M05        | chlorothalonil 6F            | 1.0 to 1.5 pt/A  | chlorothalonil  | 0            | 12        | N   |
| M05+22     | Zing! 4.9SC                  | 34.0 fl oz/A   | chlorothalonil + zoxamide   | 7            | 12        | N   |
|            |                              | rea, rotate and tank mix one o<br>long as conditions are favorab | of the following fungicides with a protectable for disease development. | ant fung     | icide lis | ted |
| 3 + 40     | Revus Top 4.16SC             | 5.5 to 7.0 fl oz/A   | difenoconazole + mandipropamid  | 1            | 12        | M   |
| 11+ 27     | Tanos 50DF                   | 6.0 to 8.0 oz/A  | famoxadone + cymoxanil  | 3            | 12        |     |
| 21         | Ranman 400SC                 | 1.40 to 2.75 fl oz/A   | cyazofamid  | 0            | 12        | L   |
| 27         | Curzate 60DF                 | 3.2 oz/A   | cymoxanil   | 3            | 12        | N   |
| 28         | Previcur Flex 6F             | 1.2 pt/A   | propamocarb HCl   | 5            | 12        | N   |
| 29         | Omega 500F                   | 5.5 fl oz/A  | fluazinam   | 14           | 48        | N   |
| 30         | Super Tin 4L*                | 3.0 to 6.0 fl oz/A   | triphenyltin hydroxide  | 7            | 48        |     |
| 40         | Forum 4.17SC                 | 4.0 to 6.0 fl oz/A   | dimethomorph  | 4            | 12        | N   |
| 49+M05     | Orondis Opti                 | 1.75 to 2.5 pt/A   | oxathiapiprolin + chlorothalonil  | 7            | 12        |     |
| 49 + 40    | Orondis Ultra 2.33SC         | 5.5 to 8.0 fl oz/A   | oxathiapiprolin + mandipropamid   | 14           | 4         |     |

<sup>&</sup>lt;sup>1</sup>DO NOT apply more than a combined total of 15.0 lb/A of mancozeb 75DF or Polyram 80DF per crop

#### Leak (*Pythium*) and Pink Rot (*Phytophthora*)

Leak usually enters the tubers through bruises occurring in conjunction with the harvesting of immature tubers during hot weather. Pink Rot generally occurs in poorly drained areas. Rotate field out of potatoes for at least 2 yr.

| Code      | Product Name Product Rate               |                                    | Active Ingredient(s) | PHI | REI | Bee |
|-----------|---|------------------------------------|----------------------|-----|-----|-----|
|           | (*=Restricted Use)                      |                                    |                      | (d) | (h) | TR  |
| Apply one |   |                                    |                      |     |     |     |
| 4         | Ridomil Gold 4SL                        | 0.42 fl oz/1000 ft row             | mefenoxam            | AP  | 48  | N   |
| 4         | Ultra Flourish 2E                       | 0.84 fl oz/1000 ft row             | mefenoxam            | AP  | 48  | N   |
| 21        | Ranman 400SC (Section 2ee) <sup>1</sup> | 0.42 fl oz/1000 ft row (see label) | cyazofamid           | AP  | 12  | L   |

As an alternative, apply one of the following fungicides with as much water as possible for ground applications and a minimum of 5 gal/A for aerial applications. Apply at flowering and 14 d later.

If the field has a history of Pink Rot or leak a third application might be warranted 14 d after that.

Be sure to get some coverage of the soil surrounding plants for root uptake to occur.

Leak and Pink Rot - continued next page

#### F. Potatoes

Leak and Pink Rot - continued

| 4 + M01 | Ridomil Gold Copper 65WP | 2.0 lb/A | mefenoxam + copper         | 14 | 48 | N |
|---------|--------------------------|----------|----------------------------|----|----|---|
| 4 + M03 | Ridomil Gold MZ 68WP     | 2.5 lb/A | mefenoxam + mancozeb       | 14 | 48 | N |
| 4 + M05 | Ridomil Gold Bravo 76WP  | 2.0 lb/A | mefenoxam + chlorothalonil | 14 | 48 | N |

A Section 2ee has been granted for the use of Ranman for Pythium control in the region. Grower must have label in possession.

#### Rhizoctonia stem canker and black scurf

| Code      | Product Name   | Product Rate Active Ingredient(s) |                                 | PHI | REI | Bee |  |  |  |
|-----------|--|-----------------------------------|---------------------------------|-----|-----|-----|--|--|--|
|           | (*=Restricted Use)   |                                   |                                 | (d) | (h) | TR  |  |  |  |
| Apply one | Apply one of the following formulations as an in-furrow spray at planting: |                                   |                                 |     |     |     |  |  |  |
| 7         | Moncot 70DF  | 0.79 to 1.18 oz/1000 ft row       | flutolanil                      | AP  | 12  | N   |  |  |  |
| 7 + 11    | Elatus 45WG  | 0.34 to 0.50 oz/1000 ft row       | benzovindiflupyr + azoxystrobin | AP  | 12  | N   |  |  |  |
| 11        | azoxystrobin 2.08F   | 0.4 to 0.6 fl oz/1000 ft row      | azoxystrobin                    | AP  | 4   | N   |  |  |  |

#### **Verticillium Wilt**

Select fields with a low incidence of wilt. Use resistant varieties where possible. Do not plant tomato, eggplant, or pepper in rotation with potato. The use of Sudangrass in rotation with potato may reduce nematode levels. The use of Mocap will reduce lesion nematode levels in the soil, resulting in less Verticillium Wilt.

| Code   | Product Name Product Rate A |                  | Active Ingredient(s)              |              | REI | Bee |  |  |  |
|--|-----------------------------|------------------|-----------------------------------|--------------|-----|-----|--|--|--|
|  | (*=Restricted Use)          |                  |                                   | ( <b>d</b> ) | (h) | TR  |  |  |  |
| Apply one of the following through center pivot irrigation in the fall to fallow fields for suppression of Verticillium and lesion nematode: |                             |                  |                                   |              |     |     |  |  |  |
|  | K-Pam HL*                   | 30 to 60 gal/A   | potassium N-methyldithiocarbamate | AP           | 48  | N   |  |  |  |
|  | Vapam HL*                   | 37.5 to 70 gal/A | metam-sodium                      | AP           | 48  | N   |  |  |  |

#### White Mold

| Code  | Product Name       | Product Rate       | Active Ingredient(s) |              | REI          | Bee |  |  |  |
|---|--------------------|--------------------|----------------------|--------------|--------------|-----|--|--|--|
|   | (*=Restricted Use) |                    |                      | ( <b>d</b> ) | ( <b>h</b> ) | TR  |  |  |  |
| Apply one of the following immediately prior to row closing and repeat 28 d later with a different FRAC code: |                    |                    |                      |              |              |     |  |  |  |
| 1   | Topsin M WSB       | 1.0 to 1.5 lb/A    | thiophanate-methyl   | 14           | 12           | N   |  |  |  |
| 2   | iprodione 4F       | 2.0 pt/A           | iprodione            | 14           | 24           | N   |  |  |  |
| 7   | Endura 70W         | 5.5 to 10.0 oz/A   | boscalid             | 0            | 12           |     |  |  |  |
| 29  | Omega 500F         | 5.5 to 8.0 fl oz/A | fluazinam            | 14           | 48           | N   |  |  |  |

## **Viruses**

Numerous seed-borne viruses can occur in potato including potato leafroll, potato virus S, potato virus M, and several strains of potato virus Y. There has been an increase in occurrence of the potato virus YN strain in the region. Control these seed borne viruses by obtaining virus-free certified or foundation seed.

## **Pumpkins and Winter Squash**

## **Recommended Varieties**

Varieties are listed by maturity within each type, earliest first (\*=hybrid varieties).

Disease resistance or tolerance in parentheses:

BRT=Black Rot tolerant,

FR=Fusarium Wilt Resistant,

PMR=Powdery Mildew Resistant,

PMT=Powdery Mildew Tolerant,

PR=Phytophthora Resistant,

ZYMVR=Zucchini Yellow Mosaic Virus Resistant.

| Pumpkins                         |  |  |  |
|----------------------------------|--|--|--|
| Pumpkins,<br>Less than 1 pound   | WeeeeOne* (PMR) Jill Be Little* (PMR) Wee-B-Little* Casperita  | Pumpkins<br>10 to 20 pounds              | Carbonado Gold* (PMT) Hermes* (PMT) Orange Sunrise* (PMT) Secretariat* (PMR) HSC151 (edible seeds) |
| Pumpkins 1 to 3 pounds  Pumpkins | Jack Sprat* (PMT) Baby Bear* Little Giant* (PMT) Touch of Autumn* (PMT) Prankster* (PMT)                     | Pumpkins<br>More than 20 pounds          | Cronos* (PMT) Kratos* (PMT) Gladiator* (PMT) Aladdin* (PMT) Gold Medal*                            |
| 2 to 6 pounds                    | Cannonball* (hard shell) Iron Man* (FR, PR, PMT) (hard shell) Field Trip*(PMT) Orange Smoothie* (hard shell) | Pumpkins                                 | Rhea* (PMT) Solid Gold* Captain Jack* Atlantic Giant   |
|                                  | Hybrid Pam*  Fall Splendor Plus*(PMT)  Mystic Plus* (PMT) (5-6 lb, plant at alease specing to radius size)   | More than 50 pounds Pumpkins, Ornamental | Prizewinner  Knucklehead*  Goosebumps II*  |
|                                  | at closer spacing to reduce size)  Small Sugar (BRT)  Naked Bear (ornamental, edible seeds)                  | Pumpkins,<br>Processing                  | Neck Pumpkin Types  Autumn Buckskin*  Dickenson Field Types  |

| Winter Squash         | 1                             |                   |                          |
|-----------------------|-------------------------------|-------------------|--------------------------|
| Winter Squash         | Table Ace*                    | Winter Squash     | Green Hubbard            |
| Acorn Type            | Taybelle* (semi bush, PMT)    | Hubbard Type      | Golden Hubbard           |
|                       | Table Gold                    |                   | New England Blue Hubbard |
|                       | Table Star* (PMT)             |                   | Blue Ballet              |
|                       | Autumn Delight* (PMT)         |                   | Other Hubbard Types      |
|                       | Celebration* (PMT, specialty) |                   | Boston Marrow Types      |
| Winter Squash         | Early Butternut*              | Spaghetti Squash  | Pinnacle                 |
| <b>Butternut Type</b> | Prism* (restricted vine)      |                   | Primavera*               |
|                       | Metro* (restricted vine, PMR) |                   | Vegetable Spaghetti      |
|                       | Quantum*                      | Processing Squash | Atlas*                   |
|                       | Waltham Butternut             |                   | Genesis*                 |
| Winter Squash         | Sunshine*(orange)             |                   | Other Butternut Types    |
| Buttercup Type        | Buttercup                     |                   |                          |
|                       | Sweet Mama*                   |                   |                          |
|                       | Bonbon*                       |                   |                          |

#### F. Pumpkins and Winter Squash

#### **Recommended Nutrients Based on Soil Tests**

In addition to using the table below, check the suggestions on rate, timing, and placement of nutrients in your soil test report and chapter B Soil and Nutrient Management. Your state's soil test report recommendations and/or your farm's nutrient management plan supersede recommendations found below.

|                     |          | Soi                                  | l Phospl | norus Le      | evel                    | So  | il Potas | sium Le       | vel                        |                                   |
|---------------------|----------|--------------------------------------|----------|---------------|-------------------------|-----|----------|---------------|----------------------------|-----------------------------------|
| Pumpkins            |          | Low                                  | Med      | High<br>(Opt) | Very<br>High            | Low | Med      | High<br>(Opt) | Very<br>High               |                                   |
| and                 | N (lb/A) | P <sub>2</sub> O <sub>5</sub> (lb/A) |          |               | K <sub>2</sub> O (lb/A) |     |          |               | Nutrient Timing and Method |                                   |
| Winter              | 50-100   | 150                                  | 100      | 50            | $0^{2}$                 | 200 | 150      | 100           | $0^{2}$                    | Total nutrient recommended        |
| Squash <sup>1</sup> | 25-50    | 150                                  | 100      | 50            | $0^{2}$                 | 200 | 150      | 100           | $0^{2}$                    | Broadcast and disk-in             |
|                     | 25-50    | 0                                    | 0        | 0             | 0                       | 0   | 0        | 0             | 0                          | Sidedress when vines start to run |

For crops grown on plastic mulch, fertilization rates are based on a standard row spacing of 6 ft.

#### **Seed Treatment**

Check if seed has been treated with an insecticide and fungicide. See Disease Control below.

## **Planting and Spacing**

Seed or transplant in the field between June 15 and July 5 in cooler areas, and between May 15 and July 15 in warmer, southern areas. Base plant spacing on vine habit and average fruit size of the variety. **Note**. Fruit size may be decreased at closer spacings.

Small vine/bush with fruit less than 8 lb: Rows 5-6 ft apart with 2 ft between plants in the row.

**Large/medium vine with fruit 8-15 lb**: Rows 6-7.5 ft apart with 3-4 ft between plants in the row.

Large vine with fruit 12 to 25 lb: Rows 7.5-9 ft apart with 4 ft between plants in the row.

Large vine with fruit over 30 lb: Rows 10-12 ft apart with 5-6 ft between plants in the row.

## **Conservation Tillage (No-Till) Pumpkins**

Seed or transplanted no-till pumpkins planted into small grain cover crop or stubble, hairy vetch, or fallow ground has produced commercially acceptable yields. A cover crop on the soil surface will reduce dirty pumpkins at harvest, provide some weed suppression, and minimize fruit rot by creating a barrier between pumpkins and the soil. Since cultivation is not an option in a no-till planting system and few postemergence herbicides are available to control escaped weeds, choose fields carefully for no-till production. The performance of residual preemergence herbicides depends on rainfall or overhead irrigation for activation. Moisture for activation is more critical in no-till fields consisting of a trash or straw layer. Postemergence control of grasses can be accomplished with Poast or Select. Sandea is labeled for postemergence control of yellow nutsedge and certain annual broadleaf weeds. Sandea can cause pumpkin stunting, see comments section below for more information. Sandea is an ALS inhibitor (Group 2) and is at high risk for weed resistance development. Not recommended in NJ due to the high risk of weed resistance development and the lack of postemergence control options for certain pigweed species, common lambsquarters, annual morningglory, Eastern black nightshade, or any ALS resistant weed.

## **Cover Crop Establishment and Weed Management**

## Small grain stubble provides an ideal crop-mulch for pumpkins.

Make sure the combine distributes straw uniformly. No other manipulation of the residue is required before planting pumpkins. An alternative crop-mulch is hairy vetch; seed in the fall 3-4 weeks before the average frost date at the rate of 20-25 lb/A with a grain drill or broadcast spreader. On sloping ground, mix a winter-killed variety of spring oats (0.5 bushel/A) with the vetch to decrease the time required for ground cover to reduce soil erosion. Adjust soil pH before vetch is seeded as tillage will not be performed before pumpkin planting. Application of P and K before seeding vetch is optional, depending on soil test results.

#### Soil moisture prior to planting is a critical factor for successful establishment of pumpkins.

The living, hairy vetch cover crop may remove soil moisture and prevent pumpkin germination and growth. If irrigation is not available, kill the vetch 10-14 days prior to planting in order for rainfall to provide adequate soil moisture for seeding or transplanting. If rainfall is excessive, hairy vetch may remove water to facilitate timely planting. Irrigation will eliminate the concerns about soil moisture for pumpkin seeding and germination.

<sup>&</sup>lt;sup>1</sup>Apply 20-30 lb/A of sulfur (S) for most soils.

<sup>&</sup>lt;sup>2</sup>In VA, crop replacement values of 25 lb/A of P<sub>2</sub>O<sub>5</sub> and 50 lb/A of K<sub>2</sub>O are recommended on soils testing Very High.

**Termination of the Cover Crop** 

| Group | Product Name (*=Restricted Use) | Product Rate     | Active Ingredient | Active Ingredient Rate | PHI<br>(d) | REI<br>(h) |
|-------|---------------------------------|------------------|-------------------|------------------------|------------|------------|
| 9     | Roundup PowerMax 4.5L           | 16 to 32 fl oz/A | glyphosate        | 0.75 to 1.13 lb acid   |            | 4          |
|       | "Generic" glyphosate 3L         | 24 to 48 fl oz/A |                   | equivalent/A           |            |            |

- -Allow at least 5-7 days between application and planting.
- -Some glyphosate formulations may require an adjuvant, refer to the label.
- -Glyphosate is not very effective for control of legumes (hairy vetch or crimson clover); glyphosate is preferred for the control for grasses.
- -Glyphosate-resistant horseweed is widespread in the region and will not be controlled with glyphosate.

-Repeat applications are allowed, with maximum application of 5.3 qt/A per year.

| 22 <b>Gramoxone SL 2.0*</b> 2.4 to 4 pt/A <b>paraquat</b> 0.6 to 1 lb/A |    |                   |               | J        |               |        |
|---|----|-------------------|---------------|----------|---------------|--------|
|   | 22 | Gramoxone SL 2.0* | 2.4 to 4 pt/A | paraquat | 0.6 to 1 lb/A | <br>24 |

- -Apply before planting, a second application maybe required for complete control.
- -Always include an adjuvant (nonionic surfactant or crop oil concentrate).
- -Tank mix with appropriate herbicides for residual weed control; see Weed Control For Seeding Into Soil Without Plastic Mulch.
- -Paraquat may not control established grasses. Spray coverage is essential for optimum control.
- -See the label for additional information and warnings. Rainfastness is 30 min. A maximum of 3 applications per year are allowed.
- -Restricted-use pesticide. Only certified applicators, who successfully complete the paraquat-specific training, can mix, load or apply paraquat. Application of paraquat "under the direct supervision" of a certified applicator is no longer allowed. Required training link (http://usparaquattraining.com); certified applicators must repeat training every three years.

#### **Pumpkin Planting**

See the herbicide recommendations for pumpkins for further discussion. Use "no-till" corn planters equipped with coulters to cut through straw or cover crop stems killed by contact herbicides. Planters with finger pickup or air/vacuum units function well for seeding pumpkins. Plate planters may damage seed and should be evaluated carefully before use. Cole plate planters are satisfactory. A disk coulter on the seeding unit is essential to cut through the vetch or straw stems. Mount a 3-inch wide waffle coulter ahead of pot-transplanters to provide for effective penetration of the cover crop and plant placement.

#### **Fertility**

Hairy vetch will normally supply all the N requirements for pumpkins. However, if N deficiency symptoms appear before fruit production, topdress with 20-30 lb N/A. P and K amendments can be applied (based on soil tests) to the soil surface before planting cover crop or before planting pumpkins. When planting pumpkins into non-legume cover crops for grain stubble, apply the recommended P, K, lime, and other nutrients based on soil tests before planting. N rate recommendations may need to be increased based on fertilizer source, fertilizer application method, crop residue amount, and amount of time in a conservation tillage (no-till) production system. See section A 6. Conservation Tillage Crop Production.

#### **Pollination** (see also section A 12. Pollination).

Honey bees, squash bees, bumble bees and other wild bees are important for proper set and pollination. Populations of pollinating insects may be adversely affected by insecticides applied to flowers or weeds in bloom. Apply insecticides only in the evening hours or wait until bloom is completed before application. Check the pesticide tables below for relative toxicity to bees.

#### **Harvest and Post-Harvest Considerations**

Disease-free fruit following a regular fungicide program during crop production will minimize post-harvest fruit rots. Harvest when fruits are mature and prior to frost. Use care in handling fruit to prevent wounds. **Wounding can negate benefits from a season-long fungicide program.** Cure fruit after harvest at temperatures between 80 and 85°F (27-29°C) with a relative humidity of 75-80% for approximately 10 days. Temperatures below 50°F (10°C) cause chilling injury.

The hard-shelled squashes, such as Butternut, Delicious, Spaghetti, and the Hubbard types, can be stored at 55°F (13°C) and 50-70% relative humidity. Acorn squash will store for 5-8 weeks; pumpkins for 2-3 months and other hard-shelled squashes will store for 3 months except Hubbard types that may hold for 5-6 months. Remove squash from the field before they have chilling injury and do not allow fruits to be exposed to extended periods below 50°F (10°C). Handle fruits carefully to eliminate bruising or damage and remove stems from squash like butternuts that can damage adjacent fruit. Store winter squash in a cool, dry, well-ventilated area. The longer keeping winter squash types can be kept in saleable condition through late winter into spring (3-6 months). Research has not documented any benefit to post-harvest fruit fungicide dips.

## **Weed Control**

## THE LABEL IS THE LAW-see the Pesticide Use Disclaimer on the first page of chapter F. Recommended Herbicides

- **1.** Identify the weeds in each field and select recommended herbicides. More information is available in the "Herbicide Effectiveness on Common Weeds in Vegetables" (Table E-3) in chapter E Pest Management.
- 2. Minimize herbicide resistance development. Identify the herbicide mode of action group number and follow recommended good management practices; bolded group numbers in tables below are herbicides at higher risk for selecting resistant weed populations. Include non-chemical weed control whenever possible.

| Labeled Applica     | Labeled Application Sites for Pumpkins |                  |                          |                 |                |                  |                       |      |                  |  |  |
|---------------------|--|------------------|--------------------------|-----------------|----------------|------------------|-----------------------|------|------------------|--|--|
| Herbicide           | HRAC                                   | Plastic m        | Plastic mulch production |                 |                |                  | Bareground production |      |                  |  |  |
| (*=Restricted Use)  | group                                  | Soil-Applied     |                          | Postemer        | gence          |                  |                       |      |                  |  |  |
|                     | number                                 | Under<br>Plastic | Row<br>Middles           | Over<br>Plastic | Row<br>Middles | Post-<br>Harvest | Soil-<br>applied      | POST | Post-<br>harvest |  |  |
| Sandea              | 2                                      |                  | YES                      |                 | YES            |                  | YES                   | YES  |                  |  |  |
| Curbit              | 3                                      |                  | YES                      |                 |                |                  | YES                   |      |                  |  |  |
| Prefar              | 8                                      | YES              | YES                      |                 |                |                  | YES                   |      |                  |  |  |
| Command             | 13                                     |                  | YES                      |                 |                |                  | YES                   |      |                  |  |  |
| Strategy            |  |                  | YES                      |                 |                |                  | YES                   |      |                  |  |  |
| Reflex <sup>1</sup> | 14                                     |                  | YES                      |                 | YES            |                  | YES <sup>2</sup>      |      |                  |  |  |
| Dual                | 15                                     |                  | YES                      |                 |                |                  | YES <sup>2</sup>      |      |                  |  |  |
| Select              | 1                                      |                  |                          | YES             |                |                  |                       | YES  |                  |  |  |
| Select Max          | 1                                      |                  |                          | YES             |                |                  |                       | YES  |                  |  |  |
| Poast               | 1                                      |                  |                          | YES             |                |                  |                       | YES  |                  |  |  |
| Gramoxone*1         | 22                                     |                  |                          |                 | YES            | YES              | YES <sup>3</sup>      |      | YES              |  |  |

Special Local Needs Label 24(c), be sure it is registered for the specific state and for the intended use.

<sup>&</sup>lt;sup>3</sup> Apply pre-plant or after seeding but before crop emergence.

| 1. Soil A  | pplied                             |                               |                            |                               |            |            |
|------------|------------------------------------|-------------------------------|----------------------------|-------------------------------|------------|------------|
| Group      | Product Name<br>(*=Restricted Use) | Product Rate                  | Active Ingredient          | Active Ingredient Rate        | PHI<br>(d) | REI<br>(h) |
| 2          | Sandea 75DF                        | 0.5 to 1 oz/A                 | halosulfuron               | 0.023 to 0.047 lb/A           | 30         | 12         |
| -Plasticul | ture row middles application       | n only: apply before or after | weed emergence; apply as a | a shielded application to avo | id conta   | ct         |

**<sup>-</sup>Plasticulture** row middles application only: apply before or after weed emergence; apply as a shielded application to avoid contact with the crop. If weeds have emerged, use a non-ionic surfactant at 0.25% v/v or include a non-selective herbicide.

-Bareground: apply broadcast after seeding but before crop emergence or no sooner than 7 days before transplanting.

-Maximum number of Sandea applications per year is 2 and **do not** exceed 2 oz/A during the crop season.

| 3 Curbit 3EC 1 to 3 pt/A <b>ethalfluralin</b> 0.38 to 1.13 lb/A 24 |
|--|
|--|

- -Plasticulture: row middles only: apply as a banded spray after crop emergence or transplanting. Do not soil incorporate.
- -Bareground: apply broadcast after direct-seeding but prior to crop emergence; do not use on transplanted pumpkins.
- -Controls annual grasses and certain annual broadleaf weeds, including carpetweed and pigweed sp.
- -Use lower rate for coarse-textured soils or soils with low organic matter.
- -Where overhead irrigation is available, activate Curbit with 0.5 inch of irrigation within 2 days after application; if no irrigation or rainfall occurs within 5 days of application, activity of Curbit can be reduced.
- -Available as a pre-mix herbicide Strategy. Strategy at 3 pt/A= Curbit at 26 fl oz (0.6 lb ai) and Command at 8 fl oz (0.188 lb ai) -Maximum applications per season: not specified

| 3 + 13 | Strategy 2.1SC | 1.5 to 6 pt/A | ethalfluralin plus | 0.39 to 1.58 lb/A | 45 | 24 |
|--------|----------------|---------------|--------------------|-------------------|----|----|
|        |                |               | clomazone          |                   |    |    |

<sup>-</sup>Plasticulture: row middles application only.

- **-Bareground**: apply broadcast just before planting or after planting but before crop emergence.
- -Strategy is a prepackage mixture of Curbit 3EC and Command 3ME. Refer to individual products for comments.
- -Clomazone spray or vapor drift may injure susceptible crops and other vegetation, refer to Command 3ME for comments.

<sup>&</sup>lt;sup>2</sup> Dual and Reflex are labeled for bareground only if the spray is directed to the row middles.

<sup>-</sup>Suppresses or controls yellow nutsedge and certain broadleaf weeds. Sandea provides both residual and postemergence control of susceptible weed species. Effective postemergence control requires an adjuvant.

<sup>-</sup>Sandea is an ALS inhibiting herbicide and resistant weed populations are common in the region. **Do not** use Group 2 herbicides repeatedly in the same field. -**Do not** apply Sandea to crops treated with a soil applied organophosphate insecticide or use a foliar applied organophosphate insecticide within 21 days before or 7 days after a Sandea application.

<sup>1.</sup> Soil Applied - Strategy continued next page

12

5 to 6 lb/A

#### 1. Soil Applied - Strategy continued

-Do not apply prior to planting crop. Do not soil incorporate.

-Certain crop varieties may have the potential for injury or loss with this product. Consult qualified crop advisors for information pertaining to varieties in your area. Maximum applications per season; not specified

pertaining to varieties in your area. -Maximum applications per season: not specified.

8 Prefar 4E 5 to 6 qt/A **bensulide** 

-Plasticulture: under plastic: apply in a band under the plastic, immediately before laying the mulch. Allow 7 day before making transplant holes to allow condensation to incorporate the herbicide. Plasticulture: row middles application is labeled.

-Bareground: apply preemergence or pre-plant incorporated.

- -Preemergence applications should be followed by irrigation within 36 h (apply enough water to wet the soil at least 2 to 4 inches deep). Pre-plant incorporated applications should be incorporated 1 to 2 inches deep (deeper than 2 inches will result in reduced weed control).
- -Provides control/suppression of some annual grass weeds and some broadleaves including pigweeds, purslane, and lambsquarters.

-Do not apply within 45 days of harvesting squash. -Do not apply more than 6 lb ai/A per season.

13 Command 3ME 0.67 to 2 pt/A **clomazone** 0..25 to 0.75 lb/A 45 12

- -Labeled for winter squash and processing pumpkins; not labeled for jack-o-lantern pumpkins.
- -Plasticulture: row middles application only. -Bareground: apply broadcast just before planting but before crop emergence, or just before transplanting. Use the lower rate when used on coarse-textured soils low in organic matter, when weed pressure is light, or to minimize herbicide carryover that could affect subsequent crops.
- -Controls annual grasses and many broadleaf weeds including common lambsquarters, velvetleaf, spurred anoda, and jimsonweed. Carpetweed, morningglory sp., pigweed sp., and yellow nutsedge will not be controlled. Higher rates will improve control (or expand number of species controlled) such as common cocklebur, common ragweed, or jimsonweed (refer to label for specific weeds and rates).
- **-WARNINGS**: Command spray *or* vapor drift may injure sensitive crops and other vegetation up to several hundred yards from the point of application. **Do not** apply adjacent to sensitive crops (see label) or vegetation, or under unfavorable wind or weather conditions. Command may limit subsequent cropping options, see the label.
- -Available as a pre-mix herbicide Strategy: Strategy at 3 pt/A= Command at 8 fl oz (0.188 lb ai) and Curbit at 26 fl oz (0.6 lb ai)

-Maximum number of Command applications per year: 1.

14Reflex 2SLRates vary, refer to the specific labelfomesafen0.13 to 0.38 lb/A3224

- -For pumpkins ONLY. A Special Local Needs Label 24(c) has been approved for the use of Reflex 2SL to control weeds in pumpkins in DE, NJ, PA (expires 12/31/2025 in DE, 12/31/2022 in NJ, and 12/31/2023 in PA). The use of this product is legal ONLY if a waiver of liability has been completed (see https://www.syngenta-us.com/labels/indemnified-label-login).
- -Rates differ by states, soil types, and planting method. Rates as low as 10 fl oz/A can cause injury on coarse-textured soils.
- -Plasticulture: row middles application only.
- **-Bareground:** apply broadcast within 24 h after direct-seeding and follow with 0.2 to 0.5 inches of overhead irrigation at least 36 h before pumpkin begin to crack through the soil. For transplants, apply Reflex and then irrigate with 0.2 to 0.5 inches of water and then transplant. **Do not** prepare transplant holes until after Reflex application and irrigation.
- -Foliar application of Reflex will severely damage or kill pumpkin. The potential of crop injury is greater on lighter textured soils combined with intensive irrigation programs or high amounts of rainfall, therefore, adjust rates accordingly.
- -Reflex provides both residual and postemergence control of susceptible weed species. Effective postemergence control requires an adjuvant. **Pumpkin varieties may vary in their response to Reflex**. Treat small acreages first to determine tolerance, especially when applying to a new variety.
- -Reflex rates lower than 16 fl oz/A may not provide full-season control and should be used with other herbicides and/or other methods of weed control. -Consider rotational crops when applying fomesafen. If crop is replanted, **do not** re-apply Reflex. Refer to 24(c) label for specifics on rotational restrictions.

-Maximum for Reflex application in DE, MD, NJ, PA, and VA: 24 fl oz/A IN ALTERNATE YEARS.

|--|

- **-For pumpkins ONLY. Plasticulture**: row middles application only. **Bareground**: apply as an inter-row or inter-hill spray, leaving 1 ft of untreated area over the row. **Do not** use as an over the top application. **Do not** soil incorporate.
- -Suppresses or controls annual grasses, yellow nutsedge, and certain annual broadleaf weeds including nightshade species.
- -Dual Magnum will not control emerged weeds. Cultivate and/or hoe or tank mix with Gramoxone to control emerged weeds before treatment. -Use the lower rate on fields with coarse-textured soils low in organic matter. Use the higher rates on fields with fine-textured soil and those with high organic matter. Maximum applications per season: not specified.

| 2. Poste | 2. Postemergence                   |                                   |                   |                        |            |            |  |  |
|----------|------------------------------------|-----------------------------------|-------------------|------------------------|------------|------------|--|--|
| Group    | Product Name<br>(*=Restricted Use) | Product Rate                      | Active Ingredient | Active Ingredient Rate | PHI<br>(d) | REI<br>(h) |  |  |
| 1        | Select 2EC<br>Select Max 0.97EC    | 6 to 8 fl oz/A<br>9 to 16 fl oz/A | clethodim         | 0.07 to 0.125 lb/A     | 14         | 24         |  |  |
|          | Poast 1.5EC                        | 1 to 1.5 pt/A                     | sethoxydim        | 0.19 to 0.28 lb/A      | 14         | 12         |  |  |

-Select 2EC: use crop oil concentrate (COC) at 1% v/v (1 gal/100 gal of spray solution). Select Max: use nonionic surfactant (NIS) at 0.25% v/v (1 qt/100 gal of spray solution). Poast: use COC at 1.0% v/v.

<sup>2.</sup> Postemergence Select, Select Max, Poast - continued next page

#### F. Pumpkins and Winter Squash

#### 2. Postemergence Select, Select Max, Poast - continued

- -The use of COC may increase the risk of crop injury when hot or humid conditions prevail. To reduce the risk of crop injury, omit additives or switch to NIS when grasses are small and soil moisture is adequate.
- -Use lower labeled rates for annual grass control and higher labeled rates for perennial grass control.
- -Yellow nutsedge, wild onion, wild garlic, and broadleaf weeds will not be controlled.
- -Controls many annual and certain perennial grasses, including annual bluegrass, but Poast is preferred for goosegrass control. For best results, treat annual grasses when they are actively growing and before tillers are present. Control may be reduced if grasses are large or under hot or dry weather conditions.
- -Repeated applications may be necessary to control certain perennial grasses. If repeat applications are necessary, allow 14 days between applications.
- -Rainfastness is 1 h.
- **-Do not** tank mix with or apply within 2 to 3 days of any other pesticide, unless labeled, as this may increase the risk of crop injury or reduce the control of grasses. **Do not** apply more than 8 fl oz of Select 2EC in a single application and **do not** exceed 32 fl oz/A for the season; do **not** apply more than 16 fl oz of Select Max in a single application and **do not** exceed 64 fl oz/A for the season.

-Do not apply more than 1.5 pt/A Poast in a single application and do not exceed 3 pt/A for the season.

| 2 | Sandea 75DF | 0.5 to 1 oz/A | halosulfuron | 0.023 to 0.047 lb/A | 30 | 12 |
|---|-------------|---------------|--------------|---------------------|----|----|
|   |             |               |              |                     |    |    |

- -Plasticulture: row middles application only.
- -Bareground: broadcast for bareground. Apply Sandea after the crop has at least 3 to 5 true leaves but before first female flowers appear and no sooner than 14 days after transplanting. If weeds have emerged, use a non-ionic surfactant at 0.25% v/v (1 qt/100 gal). -Suppresses or controls yellow nutsedge and certain broadleaf; control of weeds taller than 3 inches may not be adequate. Sandea will not control common lambsquarters or eastern black nightshade if applied postemergence; for row middle application, tank mix with a non-selective herbicide to increase spectrum of control.
- -Sandea provides both residual and postemergence control of susceptible weed species.
- -Sandea is an ALS inhibiting herbicide and resistant weed populations are common in the region. **Do not** use Group 2 herbicides repeatedly in the same field.
- **-Do not** apply Sandea to crops treated with a soil applied organophosphate insecticide, or use a foliar applied organophosphate insecticide within 21 days before or 7 days after a Sandea application.

-Rainfastness is 4 h. Maximum number of Sandea applications per year is 2 and **do not** exceed 2 oz/A during the crop season

| 22 | Gramoxone SL 2.0* | 1.95 pt/A | paraquat | 0.49 lb/A | 14 | 24 |
|----|-------------------|-----------|----------|-----------|----|----|
|    | Gramoxone SL 3.0* | 1.3 pt/A  |          |           |    |    |

- -A Supplemental Label has been approved for the use of Gramoxone 2SL or 3SL for postemergence weed control in DE, MD, NJ, PA, and VA. Row middles as a shielded application. Apply as a directed spray in a minimum of 20 gal spray mix/A to control emerged weeds between the rows after crop establishment. Include a nonionic surfactant at 0.25% v/v.
- -Use shields or hoods to prevent spray contact with the crop and low spray pressure (maximum of 30 psi) to reduce small droplets that are prone to drift. See the label for additional information and warnings.
- -Rainfastness is 30 min. A maximum of 3 applications per year are allowed.
- -Restricted-use pesticide. Only certified applicators, who successfully complete the paraquat-specific training, can mix, load or apply paraquat. Application of paraquat "under the direct supervision" of a certified applicator is no longer allowed. Required training link (http://usparaquattraining.com); certified applicators must repeat training every three years.

| 3. Posth | arvest                                 |                                 |                   |                        |            |            |
|----------|--|---------------------------------|-------------------|------------------------|------------|------------|
| Group    | Product Name<br>(*=Restricted Use)     | Product Rate                    | Active Ingredient | Active Ingredient Rate | PHI<br>(d) | REI<br>(h) |
| 22       | Gramoxone SL 2.0*<br>Gramoxone SL 3.0* | 2.25 to 3 pt/A<br>1.5 to 2 pt/A | paraquat          | 0.56 to 0.75 lb/A      |            | 24         |

- -A Special Local Needs Label 24(c) has been approved for Gramoxone SL 2.0 in VA (expires 12/31/2022) and a Supplemental Label in DE for the use of both Gramoxone formulations for postharvest application to desiccate the crop. Apply after the last harvest for bareground or plasticulture.
- -Always include an adjuvant. Spray coverage is essential for optimum effectiveness.
- -See the label for additional information and warnings.
- -Rainfastness 30 min. A maximum of 2 applications for crop desiccation are allowed.
- -Restricted-use pesticide. Only certified applicators, who successfully complete the paraquat-specific training, can mix, load or apply paraquat. Application of paraquat "under the direct supervision" of a certified applicator is no longer allowed. Required training link (http://usparaquattraining.com); certified applicators must repeat training every three years.

| 4. Other | r Labeled Herbicides These products are labeled by               | ut limited local data are available; and/or are labeled but not |  |  |  |  |  |  |
|----------|--|---|--|--|--|--|--|--|
| recommen | recommended in our region due to potential crop injury concerns. |   |  |  |  |  |  |  |
| Group    | Group Product Name (*=Restricted Use) Active Ingredient          |   |  |  |  |  |  |  |
| 14       | Aim  | carfentrazone   |  |  |  |  |  |  |
| 14       | Valkos 51 WDG  | flumioxazin   |  |  |  |  |  |  |
| 14       | Vida   | pyraflufen  |  |  |  |  |  |  |

## **Insect Control**

## THE LABEL IS THE LAW-see the Pesticide Use Disclaimer on the first page of chapter F. Recommended Insecticides

## Seed and At-Plant Treatments for Seedcorn Maggot

Farmore DI-400 as a commercially applied seed treatment which contains thiamethoxam (Group 4A).

Athena\* (bifenthrin + avermectin B1, Group 3A + 6) at planting at 8.5 to 17 fl oz/A.

Verimark (cyantraniprole, Group 28) applied no earlier than 72 hours prior to planting, at 10-13.5 oz/A using infurrow spray, transplant tray drench, transplant water treatment, hill drench, or surface band.

#### Note

The use of neonicotinoid insecticides (Group 4A) at planting may help reduce seedcorn maggot populations. See also <u>Maggots</u> in section E 3.1. Soil Pests - Detection and Control.

#### **Aphids**

Note: Aphids transmit Mosaic Virus.

| Apply o | ne of the following formulation  | ons:                                   |                                  |     |     |     |  |  |  |  |
|---------|--|--|----------------------------------|-----|-----|-----|--|--|--|--|
| Note: T | horough spray coverage bene  | ath leaves is important. Treat seedlin | gs every 5-7 days, or as needed. |     |     |     |  |  |  |  |
| Group   | Product Name   | Product Rate                           | Active Ingredient(s)             | PHI | REI | Bee |  |  |  |  |
|         | (*=Restricted Use)   |  |                                  | (d) | (h) | TR  |  |  |  |  |
| 4A      | Neonicotinoid insecticides registered for use on Pumpkins and Winter Squash: see table at the end of Insect Control. |  |                                  |     |     |     |  |  |  |  |
| 4D      | Sivanto Prime or 200SL   | 7.0 to 14.0 fl oz/A                    | flupyradifurone - foliar         | 1   | 4   | M   |  |  |  |  |
| 4D      | Sivanto Prime or 200SL   | 21.0 to 28.0 fl oz/A                   | flupyradifurone - soil           | 21  | 4   | M   |  |  |  |  |
| 9B      | Fulfill 50WDG  | 2.75 oz/A                              | pymetrozine                      | 0   | 12  | L   |  |  |  |  |
| 9B      | PQZ  | 2.4 to 3.2 fl oz/A                     | pyrifluquinazon                  | 1   | 12  | L   |  |  |  |  |
| 9D      | Sefina   | 3.0 fl oz/A                            | afidopyropen                     | 0   | 12  | L   |  |  |  |  |
| 21A     | Torac  | 17.0 to 21.0 fl oz/A                   | tolfenpyrad                      | 1   | 12  | Н   |  |  |  |  |
| 28      | Exirel   | 13.5 to 20.5 fl oz/A                   | cyantraniliprole                 | 1   | 12  | Н   |  |  |  |  |
| 28      | Verimark   | Soil, at planting: 10 to 13.5 fl oz/A  | cyantraniliprole                 | 1   | 4   | Н   |  |  |  |  |
|         |  | Drip chemigation: 10 fl oz/A           |                                  |     |     |     |  |  |  |  |
| 28      | Harvanta 50SL  | 10.9 to 16.4 fl oz/A                   | cyclaniliprole                   | 1   | 4   | H   |  |  |  |  |
| 28 + 6  | Minecto Pro*   | 10.0 fl oz/A                           | cyantraniliprole + abamectin     | 7   | 12  | H   |  |  |  |  |
| 29      | Beleaf 50SG  | Foliar: 2.0 to 2.8 oz/A                | flonicamid                       | 0   | 12  | L   |  |  |  |  |
|         |  | Drip: 2.8 to 4.28 oz/A                 |                                  |     |     |     |  |  |  |  |

**Armyworms and Cabbage Loopers** 

| Apply on | e of the following formulations:       |                       |  |          |     |     |
|----------|--|-----------------------|--|----------|-----|-----|
| Group    | Product Name                           | Product Rate          | Active Ingredient(s)                       | PHI      | REI | Bee |
|          | (*=Restricted Use)                     |                       |  | (d)      | (h) | TR  |
| 3A       | Pyrethroid insecticides registered for | use on Pumpkins and W | inter Squash: see table at the end of Inse | ct Contr | ol. |     |
| 5        | Entrust SC (OMRI)                      | 4.0 to 8.0 fl oz/A    | spinosad                                   | 3        | 4   | M   |
| 5        | Radiant SC                             | 5.0 to 10.0 fl oz/A   | spinetoram                                 | 3        | 4   | M   |
| 6        | Proclaim 5SG*                          | 3.0 to 4.8 oz/A       | emamectin benzoate                         | 7        | 12  | Н   |
| 11A      | Dipel DF, others (OMRI)                | 0.5 to 2.0 lb/A       | Bacillus thuringiensis kurstaki            | 0        | 4   | N   |
| 11A      | XenTari (OMRI) (armyworms)             | 0.5 to 2.0 lb/A       | Bacillus thuringiensis aizawai             | 0        | 4   | N   |
| 11A      | XenTari (OMRI) (cabbage loopers)       | 0.5 to 1.0 lb/A       | Bacillus thuringiensis aizawai             | 0        | 4   | N   |
| 18       | Intrepid 2F                            | 4.0 to 10.0 fl oz/A   | methoxyfenozide                            | 3        | 4   | L   |
| 22       | Avaunt 30WDG, Avaunt eVo               | 2.5 to 6.0 oz/A       | indoxacarb                                 | 3        | 12  | Н   |
| 28       | Coragen 1.67SC                         | 3.5 to 7.5 fl oz/A    | chlorantraniliprole - soil and foliar      | 1        | 4   | L   |
| 28       | Exirel (armyworms)                     | 7.0 to 13.5 fl oz/A   | cyantraniliprole                           | 1        | 12  | Н   |
| 28       | Exirel (cabbage loopers)               | 10.0 to 17.0 fl oz/A  | cyantraniliprole                           | 1        | 12  | Н   |
| 28       | Verimark                               | 6.75 to 13.5 fl oz/A  | cyantraniliprole                           | 1        | 4   | Н   |
| 28       | Harvanta 50SL                          | 10.9 to 16.4 fl oz/A  | cyclaniliprole                             | 1        | 4   | Н   |
| 28 + 4A  | Voliam Flexi (cabbage looper only)     | 4.0 to 7.0 oz/A       | thiamethoxam + chlorantraniliprole         | 1        | 12  | Н   |
| 28 + 6   | Minecto Pro*                           | 5.5 to 10.0 fl oz/A   | cyantraniliprole + abamectin               | 7        | 12  | Н   |

### F. Pumpkins and Winter Squash

#### **Cucumber Beetles**

Young plants need to be protected from cucumber beetle feeding as the beetles can transmit the causal agent of bacterial wilt. Cucumber beetles also cause direct damage to pumpkin and winter squash rinds. Management of adult cucumber beetles early in the season may help reduce damage to rinds later in the season. Seeds pretreated with a neonicotinoid seed treatment such as Farmore DI400 should provide up to 14 days of control of cucumber beetle. Otherwise, apply one of the following formulations:

| Group | Product Name<br>(*=Restricted Use)   | Product Rate                    | Active Ingredient(s) | PHI (d) | REI<br>(h) | Bee<br>TR |  |  |
|-------|--|---------------------------------|----------------------|---------|------------|-----------|--|--|
| 1A    | Sevin XLR Plus   | 1.0 qt/A                        | carbaryl             | 3       | 12         | Н         |  |  |
| 3A    | Pyrethroid insecticides registered for use on Pumpkins and Winter Squash: see table at the end of Insect Control.    |                                 |                      |         |            |           |  |  |
| 4A    | Neonicotinoid insecticides registered for use on Pumpkins and Winter Squash: see table at the end of Insect Control. |                                 |                      |         |            |           |  |  |
| 28    | Exirel   | 20.5 fl oz/A                    | cyantraniliprole     | 1       | 12         | Н         |  |  |
| 28    | Verimark   | Soil, at planting: 13.5 fl oz/A | cyantraniliprole     | 1       | 4          | Н         |  |  |
|       |  | Drip chemigation: 10 fl oz/A    | -                    |         |            |           |  |  |
| 28    | Harvanta 50SL  | 10.9 to 16.4 fl oz/A            | cyclaniliprole       | 1       | 4          | Н         |  |  |

#### **Cutworms** See also section E 3.1. Soil Pests - Detection and Control.

| Apply on | Apply one of the following formulations: |  |                      |              |     |     |  |  |
|----------|--|--|----------------------|--------------|-----|-----|--|--|
| Group    | Product Name                             | Product Rate   | Active Ingredient(s) | PHI          | REI | Bee |  |  |
| _        | (*=Restricted Use)                       |  | _                    | ( <b>d</b> ) | (h) | TR  |  |  |
| 3A       | Pyrethroid insecticides regis            | ethroid insecticides registered for use on Pumpkins and Winter Squash: see table at the end of Insect Control. |                      |              |     |     |  |  |

#### Leafminers

| Apply on | e of the following formulatio  | ns:                        |   |            | •          |           |  |
|----------|--|----------------------------|---|------------|------------|-----------|--|
| Group    | Product Name (*=Restricted Use)  | Product Rate               | Active Ingredient(s)                              | PHI<br>(d) | REI<br>(h) | Bee<br>TR |  |
| 3A       | Pyrethroid insecticides regis  | stered for use on Pumpkins | s and Winter Squash: see table at the end of Inse | ct Contr   | ol.        |           |  |
| 4A       | Neonicotinoid insecticides registered for use on Pumpkins and Winter Squash: see table at the end of Insect Control. |                            |   |            |            |           |  |
| 5        | Entrust SC (OMRI)  | 6.0 to 8.0 fl oz/A         | spinosad  | 3          | 4          | M         |  |
| 5        | Radiant SC   | 6.0 to 10.0 fl oz/A        | spinetroram                                       | 3          | 4          | M         |  |
| 6        | Agri-Mek SC*   | 1.75 to 3.5 fl oz/A        | abamectin   | 7          | 12         | Н         |  |
| 17       | Trigard 75WSP  | 2.66 oz/A                  | cyromazine  | 0          | 12         | Н         |  |
| 28       | Coragen 1.67SC   | 5.0 to 7.5 fl oz/A         | chlorantraniliprole - soil and foliar             | 1          | 4          | L         |  |
| 28       | Exirel   | 13.5 to 20.5 fl oz/A       | cyantraniliprole                                  | 1          | 12         | Н         |  |
| 28       | Verimark   | 6.75 to 13.5 fl oz/A       | cyantraniliprole                                  | 1          | 4          | Н         |  |
| 28       | Harvanta 50SL  | 10.9 to 16.4 fl oz/A       | cyclaniliprole                                    | 1          | 4          | Н         |  |
| 28 + 6   | Minecto Pro*   | 5.5 to 10.0 fl oz/A        | cyantraniliprole + abamectin                      | 7          | 12         | Н         |  |

### **Melonworms and Pickleworms**

|         | Apply one of the following formulations. When using foliar materials make one treatment prior to fruit set, and then treat weekly. For soil or drip applications check the label for instructions on treatment frequency. |   |                                    |              |     |     |  |  |  |  |
|---------|---|---|------------------------------------|--------------|-----|-----|--|--|--|--|
| Group   | Product Name  | Product Rate  | Active Ingredient(s)               | PHI          | REI | Bee |  |  |  |  |
| _       | (*=Restricted Use)  |   | _                                  | ( <b>d</b> ) | (h) | TR  |  |  |  |  |
| 1A      | Sevin XLR Plus  | 0.5 to 1.0 qt/A   | carbaryl                           | 3            | 12  | Н   |  |  |  |  |
| 3A      | Pyrethroid insecticides registered  | Pyrethroid insecticides registered for use on Pumpkins and Winter Squash: see table at the end of Insect Control. |                                    |              |     |     |  |  |  |  |
| 5       | Entrust SC (OMRI)   | 4.0 to 8.0 fl oz/A  | spinosad                           | 3            | 4   | M   |  |  |  |  |
| 5       | Radiant SC  | 5.0 to 10.0 fl oz/A   | spinetoram                         | 3            | 4   | M   |  |  |  |  |
| 6       | Proclaim 5SG*   | 3.0 to 4.8 oz/A   | emamectin benzoate                 | 7            | 12  | Н   |  |  |  |  |
| 18      | Intrepid 2F   | 4.0 to 10.0 fl oz/A   | methoxyfenozide                    | 3            | 4   | L   |  |  |  |  |
| 22      | Avaunt 30WDG, Avaunt eVo  | 2.5 to 6.0 oz/A   | indoxacarb                         | 3            | 12  | Н   |  |  |  |  |
| 28      | Coragen 1.67SC  | 5.0 to 7.5 fl oz/A  | chlorantraniliprole - soil         | 1            | 4   | L   |  |  |  |  |
| 28      | Coragen 1.67SC  | 2.0 to 3.5 fl oz/A  | chlorantraniliprole - foliar       | 1            | 4   | L   |  |  |  |  |
| 28      | Exirel  | 7.0 to 13.5 fl oz/A   | cyantraniliprole                   | 1            | 12  | Н   |  |  |  |  |
| 28      | Verimark  | 5.0 to 10.0 fl oz/A   | cyantraniliprole                   | 1            | 4   | Н   |  |  |  |  |
| 28      | Harvanta 50SL   | 10.9 to 16.4 fl oz/A  | cyclaniliprole                     | 1            | 4   | Н   |  |  |  |  |
| 28 + 4A | Durivo  | 10.0 to 13.0 fl oz/A  | thiamethoxam + chlorantraniliprole | 30           | 12  | Н   |  |  |  |  |
| 28 + 4A | Voliam Flexi  | 4.0 to 7.0 oz/A   | thiamethoxam + chlorantraniliprole | 1            | 12  | Н   |  |  |  |  |
| 28 + 6  | Minecto Pro*  | 5.5 to 10.0 fl oz/A   | cyantraniliprole + abamectin       | 7            | 12  | Н   |  |  |  |  |

#### **Mites**

Mite infestations generally begin around field margins and grassy areas. **DO NOT** mow or maintain these areas after midsummer to prevent mites from moving into the crop. Localized infestations can be spot-treated. Begin treatment when 10-15% of the crown leaves are infested early in the season.

|        |                    |  | se of carbaryl or pyrethroids may resul | t in mite outbro | eaks. Ac     | ldition |
|--------|--------------------|--|---|------------------|--------------|---------|
| Group  | Product Name       | additives will increase mit Product Rate | Active Ingredient(s)                    | PHI              | REI          | Bee     |
|        | (*=Restricted Use) |  |   | ( <b>d</b> )     | ( <b>h</b> ) | TR      |
| 6      | Agri-Mek SC*       | 1.75 to 3.5 fl oz/A                      | abamectin                               | 7                | 12           | Н       |
| 6 + 3A | Athena*            | 13.5 to 17 fl oz/A                       | avermectin B1 + bifenthrin              | 7                | 12           | Н       |
| 10B    | Zeal Miticide      | 2.0 to 3.0 oz/A                          | etoxazole                               | 7                | 12           | L       |
| 20B    | Kanemite 15SC      | 31.0 fl oz/A                             | acequinocyl                             | 1                | 12           | L       |
| 21A    | Magister SC        | 24.0 to 36.0 fl oz/A                     | fenazaquin                              | 3                | 12           | Н       |
| 23     | Oberon 2SC         | 7.0 to 8.5 fl oz/A                       | spiromesifen                            | 7                | 12           | M       |
| 28 + 6 | Minecto Pro*       | 5.5 to 10.0 fl oz/A                      | cyantraniliprole + abamectin            | 7                | 12           | Н       |
| 20D    | Acramite 50WS      | 0.75 to 1.0 lb/A                         | bifenazate                              | 3                | 12           | M       |

#### **Rindworms**

| For Lepi | For Lepidopteran Rindworms, apply one of the following formulations:   |                     |                      |     |     |     |  |  |  |  |
|----------|--|---------------------|----------------------|-----|-----|-----|--|--|--|--|
| Group    | Product Name   | Product Rate        | Active Ingredient(s) | PHI | REI | Bee |  |  |  |  |
|          | (*=Restricted Use)   |                     |                      | (d) | (h) | TR  |  |  |  |  |
| 3A       | Pyrethroid insecticides registered for use on Pumpkins and Winter Squash: see table at the end of Insect Control.    |                     |                      |     |     |     |  |  |  |  |
| 4A       | Neonicotinoid insecticides registered for use on Pumpkins and Winter Squash: see table at the end of Insect Control. |                     |                      |     |     |     |  |  |  |  |
| 5        | Entrust SC (OMRI)  | 4.0 to 8.0 fl oz/A  | spinosad             | 3   | 4   | M   |  |  |  |  |
| 5        | Radiant SC   | 5.0 to 10.0 fl oz/A | spinetoram           | 3   | 4   | M   |  |  |  |  |
| 6        | Proclaim 5SG*  | 3.0 to 4.8 oz/A     | emamectin benzoate   | 7   | 12  | Н   |  |  |  |  |
| 18       | Intrepid 2F  | 4.0 to 10.0 fl oz/A | methoxyfenozide      | 3   | 4   | L   |  |  |  |  |

#### **Squash Bugs**

Begin treatments if more than one egg mass per plant is present. Sprays should target nymphal stages.

| Apply on | Apply one of the following formulations: Note: Under-leaf spray coverage is essential.                               |                         |   |           |     |     |  |  |  |  |
|----------|--|-------------------------|---|-----------|-----|-----|--|--|--|--|
| Group    | Product Name   | Product Rate            | Active Ingredient(s)                            | PHI       | REI | Bee |  |  |  |  |
|          | (*=Restricted Use)   |                         |   | (d)       | (h) | TR  |  |  |  |  |
| 1A       | Sevin XLR Plus   | 1.0 qt/A                | carbaryl  | 3         | 12  | Н   |  |  |  |  |
| 3A       | Pyrethroid insecticides registered   | d for use on Pumpkins a | nd Winter Squash: see table at the end of Insec | et Contro | ol. |     |  |  |  |  |
| 4A       | Neonicotinoid insecticides registered for use on Pumpkins and Winter Squash: see table at the end of Insect Control. |                         |   |           |     |     |  |  |  |  |
| 4D       | Sivanto Prime or 200SL   | 10.5 to 14.0 fl oz/A    | flupyradifurone - foliar                        | 1         | 4   | M   |  |  |  |  |

## **Squash Vine Borers**

When vines begin to run, apply to bases of plants 4 times at 7-day intervals. Pheromone traps for squash vine borer are commercially available. These traps can be used to indicate when moth activity begins. Note: Use of spinosad or spinetoram for Cabbage Looper control will reduce squash vine borer populations.

| Apply one | e of the following formulations:  |              | 1 1                  |     |     |     |
|-----------|---|--------------|----------------------|-----|-----|-----|
| Group     | Product Name  | Product Rate | Active Ingredient(s) | PHI | REI | Bee |
|           | (*=Restricted Use)  |              |                      | (d) | (h) | TR  |
| 3A        | Pyrethroid insecticides registered for use on Pumpkins and Winter Squash: see table at the end of Insect Control. |              |                      |     |     |     |

### **Thrips**

| Apply or        | e of the following formulatio  | ns:   |                      |              |     |     |  |  |  |
|-----------------|--|---|----------------------|--------------|-----|-----|--|--|--|
| Group           | Product Name   | Product Rate  | Active Ingredient(s) | PHI          | REI | Bee |  |  |  |
|                 | (*=Restricted Use)   |   | _                    | ( <b>d</b> ) | (h) | TR  |  |  |  |
| 3A1             | Pyrethroid insecticides regis  | rethroid insecticides registered for use on Pumpkins and Winter Squash: see table at the end of Insect Control. |                      |              |     |     |  |  |  |
| 4A <sup>2</sup> | Neonicotinoid insecticides registered for use on Pumpkins and Winter Squash: see table at the end of Insect Control. |   |                      |              |     |     |  |  |  |
| 5               | Entrust SC (OMRI)  | 6.0 to 8.0 fl oz/A  | spinosad             | 3            | 4   | M   |  |  |  |
| 5               | Radiant SC   | 6.0 to 10.0 fl oz/A   | spinetoram           | 3            | 4   | M   |  |  |  |
| 21A             | Torac  | 21.0 fl oz/A  | tolfenpyrad          | 1            | 12  | Н   |  |  |  |
| 28              | Harvanta 50SL  | 10.9 to 16.4 fl oz/A  | cyclaniliprole       | 1            | 4   | Н   |  |  |  |
| 29              | Beleaf 50SG  | Foliar: 2.0 to 2.8 oz/A   | flonicamid           | 0            | 12  | L   |  |  |  |
|                 |  | Drip: 2.8 to 4.28 oz/A  |                      |              |     |     |  |  |  |

<sup>&</sup>lt;sup>1</sup>Resistance concerns with western flower thrips <sup>2</sup>Resistance concerns with tobacco thrips

## F. Pumpkins and Winter Squash

## Whiteflies

| Apply on | e of the following formulation     | ons:  |   |          |            |           |
|----------|------------------------------------|---|---|----------|------------|-----------|
| Group    | Product Name<br>(*=Restricted Use) | Product Rate                                      | Active Ingredient(s)                              | PHI (d)  | REI<br>(h) | Bee<br>TR |
| 4A       | Neonicotinoid insecticides         | registered for use on Pumpk                       | ins and Winter Squash: see table at the end of    | Insect C | ontrol.    |           |
| 4D       | Sivanto Prime or 200SL             | 7.0 to 14.0 fl oz/A                               | to 14.0 fl oz/A flupyradifurone - <b>foliar</b> 1 |          | 4          | M         |
| 4D       | Sivanto Prime or 200SL             | 21.0 to 28.0 fl oz/A                              | flupyradifurone - soil                            | 21       | 4          | M         |
| 7C       | Knack                              | 8.0 to 10.0 fl oz/A                               | pyriproxyfen                                      | 7        | 12         | L         |
| 9B       | Fulfill 50WDG                      | 2.75 oz/A   | pymetrozine                                       | 0        | 12         | L         |
| 9B       | PQZ                                | 2.4 to 3.2 fl oz/A                                | pyrifluquinazon                                   | 1        | 12         | L         |
| 9D       | Sefina                             | 14.0 fl oz/A                                      | afidopyropen                                      | 0        | 12         | L         |
| 23       | Oberon 2SC                         | 7.0 to 8.5 fl oz/A                                | spiromesifen                                      | 7        | 12         | M         |
| 28       | Exirel                             | 13.5 to 20.5 fl oz/A                              | cyantraniliprole                                  | 1        | 12         | Н         |
| 28       | Verimark                           | 6.75 to 13.5 fl oz/A                              | cyantraniliprole                                  | 1        | 4          | Н         |
| 28 + 6   | Minecto Pro*                       | 10.0 fl oz/A                                      | cyantraniliprole + abamectin                      | 7        | 12         | Н         |
| 29       | Beleaf 50SG                        | Foliar: 2.0 to 2.8 oz/A<br>Drip: 2.8 to 4.28 oz/A | flonicamid  | 0        | 12         | L         |

| Group 3A Pyrethro                  | Group 3A Pyrethroid Insecticides Registered for Use on Pumpkins and Winter Squash |   |            |            |           |  |  |  |  |  |
|------------------------------------|---|---|------------|------------|-----------|--|--|--|--|--|
| Apply one of the following         | formulations (check if the  | e product label lists the insect you intend to spray; the | label is t | he law)    | :         |  |  |  |  |  |
| Product Name<br>(*=Restricted Use) | Product Rate  | Active Ingredient(s)                                      | PHI (d)    | REI<br>(h) | Bee<br>TR |  |  |  |  |  |
| Asana XL*                          | 5.8 to 9.6 fl oz/A  | esfenvalerate   | 3          | 12         | Н         |  |  |  |  |  |
| Baythroid XL*                      | 0.8 to 2.8 fl oz/A  | beta-cyfluthrin   | 0          | 12         | Н         |  |  |  |  |  |
| Brigade 2EC*, others               | 2.6 to 6.4 fl oz/A  | bifenthrin  | 3          | 12         | Н         |  |  |  |  |  |
| Danitol 2.4EC*                     | 10.67 to 16.0 fl oz/A   | fenpropathrin   | 7          | 24         | Н         |  |  |  |  |  |
| Declare*                           | 1.02 to 1.54 fl oz/A  | gamma-cyhalothrin   | 1          | 24         | Н         |  |  |  |  |  |
| Hero EW*                           | 4.0 to 10.3 fl oz/A   | zeta-cypermethrin + bifenthrin                            | 3          | 12         | Н         |  |  |  |  |  |
| Lambda-Cy 1EC*, others             | 2.56 to 3.84 fl oz/A  | lambda-cyhalothrin  | 1          | 24         | Н         |  |  |  |  |  |
| Mustang Maxx*                      | 1.28 to 4.0 fl oz/A   | zeta-cypermethrin   | 1          | 12         | Н         |  |  |  |  |  |
| Permethrin 3.2EC*, others          | 4.0 to 8.0 fl oz/A  | permethrin  | 0          | 12         | Н         |  |  |  |  |  |
| Tombstone*, others                 | 0.8 to 2.8 fl oz/A  | cyfluthrin  | 0          | 12         | Н         |  |  |  |  |  |
| Warrior II*                        | 1.28 to 1.92 fl oz/A  | lambda-cyhalothrin  | 1          | 24         | Н         |  |  |  |  |  |
| Combo products containing          | g a pyrethroid  |   |            |            |           |  |  |  |  |  |
| Athena*                            | 7.0 to 17.0 fl oz/A   | bifenthrin + avermectin B1 (Group 6)                      | 7          | 12         | Н         |  |  |  |  |  |
| Besiege*                           | 6.0 to 9.0 fl oz/A  | lambda-cyhalothrin + chlorantraniliprole (Group 28)       | 1          | 24         | Н         |  |  |  |  |  |
| Endigo ZC*                         | 4.0 to 4.5 fl oz/A  | lambda-cyhalothrin + thiamethoxam (Group 4A)              | 1          | 24         | Н         |  |  |  |  |  |
| Gladiator*                         | 19.0 fl oz/A  | zeta-cypermethrin + abamectin (Group 6)                   | 7          | 12         | Н         |  |  |  |  |  |
| Savoy EC*                          | 6.0 to 12.9 fl oz/A   | bifenthrin + acetamiprid (Group 4A)                       | 7          | 12         | Н         |  |  |  |  |  |

| Group 4A Neonicotinoid Insecticides Registered for Use on Pumpkins and Winter Squash |                        |  |              |          |     |  |  |  |  |
|--|------------------------|--|--------------|----------|-----|--|--|--|--|
| Apply one of the following   | ng formulations (check | if the product label lists the insect you intend to spray; the | e label is t | he law): | :   |  |  |  |  |
| Product Name   | Product Rate           | Active Ingredient(s)   | PHI          | REI      | Bee |  |  |  |  |
| (*=Restricted Use)   |                        |  | (d)          | (h)      | TR  |  |  |  |  |
| Admire Pro   | 7.0 to 10.5 fl oz/A    | imidacloprid - soil  | 21           | 12       | Н   |  |  |  |  |
| Assail 30SG  | 2.5 to 5.3 oz/A        | acetamiprid  | 0            | 12       | M   |  |  |  |  |
| Belay 2.13SC   | 9 .0 to 12.0 fl oz/A   | clothianidin - soil/drip                                       | 21           | 12       | Н   |  |  |  |  |
| Belay 2.13SC   | 3.0 to 4.0 fl oz/A     | clothianidin - foliar (note: phi: do not make application      | see          | 12       | Н   |  |  |  |  |
|  |                        | after 4 <sup>th</sup> true leaf has unfolded)                  | note         |          |     |  |  |  |  |
| Actara 25WDG   | 1.5 to 5.5 oz/A        | thiamethoxam   | 0            | 12       | Н   |  |  |  |  |
| Platinum 75SG  | 1.66 to 3.67 oz/A      | thiamethoxam   | 30           | 12       | Н   |  |  |  |  |
| Scorpion 35SL  | 9.0 to 10.5 fl oz/A    | dinotefuran - soil/drip  | 21           | 12       | Н   |  |  |  |  |
| Scorpion 35SL  | 2.0 to 7.0 fl oz/A     | dinotefuran - foliar   | 1            | 12       | Н   |  |  |  |  |
| Venom 70SG   | 5.0 to 7.5 oz/A        | dinotefuran - soil/drip  | 21           | 12       | Н   |  |  |  |  |
| Venom 70SG   | 1.0 to 4.0 oz/A        | dinotefuran - foliar   | 1            | 12       | Н   |  |  |  |  |
| Combo products contain   | ing a neonicotinoid    |  |              |          |     |  |  |  |  |
| Durivo   | 10.0 to 13.0 fl oz/A   | thiamethoxam + chlorantraniliprole (Group 28)                  | 30           | 12       | Н   |  |  |  |  |
| Endigo ZC*   | 4.0 to 4.5 fl oz/A     | thiamethoxam + lambda-cyhalothrin (Group 3A)                   | 1            | 24       | Н   |  |  |  |  |
| Savoy EC*  | 6.0 to 12.9 fl oz/A    | acetamiprid + bifenthrin (Group 3A)                            | 7            | 12       | Н   |  |  |  |  |
| Voliam Flexi   | 4.0 to 7.0 oz/A        | thiamethoxam + chlorantraniliprole (Group 28)                  | 1            | 12       | Н   |  |  |  |  |

## **Disease Control**

## THE LABEL IS THE LAW-see the Pesticide Use Disclaimer on the first page of chapter F. Recommended Fungicides

<u>Nematodes</u> See also sections E 1.5. Soil Fumigation and E 1.6. Nematode Control. Use fumigants listed in section E 1.5., or nematicides listed below. Consult the label.

| Code | Product Name<br>(*=Restricted Use) | Product Rate   | Active<br>Ingredient(s) | PHI<br>(d) | REI<br>(h) | Bee<br>TR |
|------|------------------------------------|--|-------------------------|------------|------------|-----------|
| 1A   | Vydate L*                          | 1.0 to 2.0 gal/A incorporate into top 2-4 inches of soil, OR     | oxamyl                  | 1          | 48         | Н         |
|      |                                    | 2.0 to 4.0 pt/A apply 2 w after planting and repeat 2-3 w later. |                         |            |            |           |
| 7    | Velum Prime 4.16SC                 | 6.5 to 6.84 fl oz/A  | fluopyram               | 0          | 12         |           |
|      | Nimitz 4EC                         | 3.5 to 5.0 pt/A incorporate or drip-apply 7 d before planting    | fluensulfone            | n/a        | 12         | N         |

#### **Seed Treatment**

Check with your seed company if seed has been treated with an insecticide and fungicide. If it has not been treated, use a mixture of Thiram 480DP (4.5 fl oz/100 lb seed) and an approved commercially available insecticide.

#### Damping-off caused by Phytophthora, Pythium, and Rhizoctonia

| Code     | Product Name                   | Product Rate                                      | Active Ingredient(s) | PHI | REI          | Bee |
|----------|--------------------------------|---|----------------------|-----|--------------|-----|
|          | (*=Restricted Use)             |   |                      | (d) | ( <b>h</b> ) | TR  |
| Apply or | ne of the following at-pla     | nting (see label for application timing, methods, | and restrictions):   |     |              |     |
| Phytoph  | thora and Pythium Root         | Rot   |                      |     |              |     |
| 4        | Ridomil Gold 4SL <sup>1</sup>  | 1.0 to 2.0 pt/A                                   | mefenoxam            | 5   | 48           | N   |
| 4        | Ultra Flourish 2E <sup>1</sup> | 2.0 to 4.0 pt/A                                   | mefenoxam            | 5   | 48           | N   |
| 4        | MetaStar 2E AG <sup>1</sup>    | 4.0 to 8.0 pt/A                                   | metalaxyl            | AP  | 48           | N   |
| Phytoph  | thora, Pythium, and Rhi        | zoctonia Root Rot                                 |                      |     |              |     |
| 4 + 11   | Uniform 3.66SE                 | 0.34 fl oz/1000 ft row. Avoid direct seed         | mefenoxam +          | AP  | 0            | N   |
|          |                                | contact, which may cause delayed emergence.       | azoxystrobin         |     |              |     |
| Rhizocto | onia root rot                  |   |                      |     |              |     |
| 11       | azoxystrobin 2.08F             | 0.40 to 0.80 fl oz/1000 ft row                    | azoxystrobin         | 1   | 4            | N   |
| Pythium  | root rot only                  |   |                      |     |              |     |
| 28       | Previcur Flex 6F               | 1.2 pt/A in transplant water, drip irrigation, or | propamocarb          | 2   | 12           | N   |
|          |                                | direct spray at base of plant and soil            | hydrochloride        |     |              |     |

To determine the amount of Ridomil Gold, Ultra Flourish, or MetaStar needed per acre, use the following calibration formula for changing from broadcast to band application: [Band width (ft) / row spacing (ft)] x broadcast rate (lb/A) = Amount needed lb/A.

#### **Bacterial and Fungal Diseases**

## Angular Leaf Spot/Bacterial Leaf Spot

Both diseases can produce foliar symptoms that are often overlooked. Early detection is important, since control of the foliar phase can reduce infections in developing fruit. Infected fruit will become unmarketable. Both diseases are seedborne and can survive on infested debris for at least one year or until the debris decomposes. Rotate away from fields with a history of bacterial problems. Incorporate the following into a standard disease management program when leaf spot is first detected and repeat every 7 to 10 days: fixed copper at labeled rates plus mancozeb.

Anthracnose - see Gummy Stem Blight (Black Rot) and Anthracnose below.

#### **Bacterial Wilt**

Controlling striped and spotted cucumber beetles is essential for preventing bacterial wilt. See "Cucumber Beetles" in the Cucumber Insect Control section for specific recommendations. Insecticide applications made at planting may not prevent beetle damage season-long; additional foliar insecticide applications may be necessary.

#### **Choanophora Fruit Rot**

This disease occurs during warm wet weather and develops predominantly on flowers or fruit near the ground. Management is difficult because disease development is rapid and weather dependent. Fungicide sprays are not effective because flowers, which open daily, must be protected immediately. Practices that reduce soil moisture or reduce flower-soil contact, such as raised beds and plastic mulch, may be beneficial.

#### F. Pumpkins and Winter Squash

## **Downy Mildew**

Scout fields for disease incidence on a regular basis. Begin targeted sprays when Downy Mildew is predicted for the region. For current status of the disease, check the Cucurbit Downy Mildew Forecasting website at <a href="https://cdm.ipmpipe.org">https://cdm.ipmpipe.org</a>. Strains of Downy Mildew that infect one cucurbit crop may not affect pumpkin or winter squash. Unnecessary fungicide application can be avoided by not spraying until disease is predicted in the region on watermelon. Preventative applications are much more effective than applications made after disease is detected. Materials with different modes of action (FRAC codes) should always be alternated to reduce the chances for fungicide resistance development.

| Code  | Product Name                | Product Rate                                     | Active Ingredient(s)             | PHI          | REI | Bee |  |  |  |
|---|-----------------------------|--|----------------------------------|--------------|-----|-----|--|--|--|
|   | (*=Restricted Use)          |  |                                  | ( <b>d</b> ) | (h) | TR  |  |  |  |
| Sprays should be applied on a 7-d schedule when disease is forecast or present in the region. Under severe disease conditions |                             |  |                                  |              |     |     |  |  |  |
|   | ,                           | erval may be reduced IF the label allow          | ws. TANK-MIX one of these produc | ets WIT      | H a |     |  |  |  |
|   |                             | othalonil 6F or Gavel 75DF:                      | T                                | 1            |     | т   |  |  |  |
| 49 + 40   | Orondis Ultra 2.33SC        | 5.5 to 8.0 fl oz/A                               | oxathiapiprolin + mandipropamid  | 0            | 4   |     |  |  |  |
| 49+M05  | Orondis Opti                | 1.75 to 2.5 pt/A                                 | oxathiapiprolin + chlorothalonil | 0            | 12  |     |  |  |  |
| 21  | Ranman 400SC                | 2.10 to 2.75 fl oz/A ( <b>do not apply</b>       | cyazofamid                       | 0            | 12  | L   |  |  |  |
|   |                             | with copper; see label for details) <sup>1</sup> |                                  |              |     |     |  |  |  |
| Other ma  | terials for use in rotation | ns as tank mix partners with a protect           | ant:                             |              |     |     |  |  |  |
| 43  | Presidio 4SC                | 3.0 to 4.0 fl oz/A                               | fluopicolide                     | 2            | 12  | L   |  |  |  |
| 28  | Previcur Flex 6F            | 1.2 pt/A   | propamocarb hydrochloride        | 2            | 12  | N   |  |  |  |
| 40 + 45   | Zampro 525SC                | 14.0 fl oz/A                                     | dimethomorph + ametoctradin      | 0            | 12  |     |  |  |  |
| 22  | Elumin 4SC                  | 8.0 fl oz/A                                      | ethaboxam                        | 2            | 12  |     |  |  |  |
| M03+22  | Gavel 75DF                  | 1.5 to 2.0 lb/A contains protectant              | mancozeb + zoxamide              | 5            | 48  |     |  |  |  |
| M05+22  | Zing! 4.9SC                 | 36 fl oz/A contains protectant                   | chlorothalonil + zoxamide        | 0            | 12  | N   |  |  |  |
| M05+27  | Ariston 42SC                | 1.9 to 3.0 pt/A contains protectant              | chlorothalonil + cymoxanil       | 3            | 12  |     |  |  |  |
| 11 + 27   | Tanos 50DF                  | 8.0 oz/A   | famoxadone + cymoxanil           | 3            | 12  |     |  |  |  |
| 27  | Curzate 60DF                | 3.2 to 5.0 oz/A                                  | cymoxanil                        | 3            | 12  | N   |  |  |  |
| 29  | Omega 500F                  | 12.0 to 24.0 fl oz/A                             | fluazinam                        | 7            | 12  | N   |  |  |  |
| 40  | Forum 4.17SC                | 6.0 fl oz/A                                      | dimethomorph                     | 0            | 12  | N   |  |  |  |

Ranman should be tank mixed with an organosilicone surfactant when disease is severe, or a non-ionic surfactant or blend of organosilicone and non-ionic surfactant disease is moderate or light.

#### **Fusarium Fruit Rot**

This disease is especially destructive in fields where pumpkins are grown every year. Once the pathogen is established in a field, loss can be significant. Fruit Rot is caused by several Fusarium spp., and fungicide applications are not effective. Hard rind cultivars are less susceptible to Fusarium Fruit Rot than other cultivars. Production of pumpkin on a no-till cover crop mulch layer such as winter rye plus hairy vetch has been shown to help reduce disease incidence. Greater disease reductions will occur when the mulch layer is thicker.

### **Gummy Stem Blight (Black Rot) and Anthracnose**

Rotate crops to allow at least 2 years between cucurbit plantings. Pumpkin cv. 'Small Sugar' appears to be the least affected by Black Rot.

| Code   | Product Name   | Product Rate                    | Active Ingredient(s)                  | PHI | REI | Bee |  |  |  |  |  |
|--|--|---------------------------------|---------------------------------------|-----|-----|-----|--|--|--|--|--|
|  | (*=Restricted Use)   |                                 | _                                     | (d) | (h) | TR  |  |  |  |  |  |
| Fungicides with a high-risk for resistance development, such as FRAC code 11 fungicides (Cabrio, Pristine and Quadris), should |  |                                 |                                       |     |     |     |  |  |  |  |  |
| be tank-mixed with a protectant fungicide. Use at least the minimum labeled rate of each fungicide in the tank-mix. Do not     |  |                                 |                                       |     |     |     |  |  |  |  |  |
|  | apply FRAC code 11 fungicides more than 4 times total per season. If resistance to FRAC code 11 fungicides exists in the area, |                                 |                                       |     |     |     |  |  |  |  |  |
|  |  | code. Begin the following fungi | cide program when fruit start to form | :   |     |     |  |  |  |  |  |
| ALTERN   | ATE:   |                                 |                                       |     |     |     |  |  |  |  |  |
| M05  | chlorothalonil 6F  | 2.0 to 3.0 pt/A                 | chlorothalonil                        | 0   | 12  | N   |  |  |  |  |  |
|  |  | (use low rate early in season)  |                                       |     |     |     |  |  |  |  |  |
| WITH or  | ne of the following:   |                                 |                                       |     |     |     |  |  |  |  |  |
| 3  | tebuconazole 3.6F  | 8.0 fl oz/A                     | tebuconazole                          | 7   | 12  | N   |  |  |  |  |  |
| 3  | Proline 480SC  | 5.7 fl oz/A                     | prothioconazole                       | 7   | 12  |     |  |  |  |  |  |
| 3  | Rhyme 2.08SC   | 5.0 to 7.0 fl oz/A              | flutriafol                            | 0   | 12  |     |  |  |  |  |  |
| 3 + 9  | Inspire Super 2.82EW   | 16.0 to 20.0 fl oz/A            | difenoconazole + cyprodinil           | 7   | 12  |     |  |  |  |  |  |
| 3 + 7  | Luna Experience 3.34SC <sup>1</sup>  | 10.0 to 17.0 fl oz/A            | tebuconazole + fluopyram              | 7   | 12  |     |  |  |  |  |  |
| 7 + 12   | Miravis Prime  | 9.2 to 11.4 fl oz/A             | pydiflumetofen + fludioxonil          | 1   | 12  |     |  |  |  |  |  |

Gummy Stem Blight (Black Rot) and Anthracnose - continued next page

Gummy Stem Blight (Black Rot) and Anthracnose - continued

| 9 + 12 | Switch 62.5WG               | 11.0 to 14.0 oz/A    | cyprodinil + fludioxonil          |   | 12 | L |
|--------|-----------------------------|----------------------|-----------------------------------|---|----|---|
| 3 + 7  | Aprovia Top 1.62EC          | 10.5 to 13.5 fl oz/A | difenoconazole + benzovindiflupyr | 0 | 12 |   |
| 7 + 11 | Merivon 2.09SC <sup>2</sup> | 5.5 fl oz/A          | fluxapyroxad + pyraclostrobin     |   | 12 | N |
| 7 + 11 | Pristine 38WG <sup>2</sup>  | 12.5 to 18.5 oz/A    | boscalid + pyraclostrobin         | 0 | 12 |   |
| M05    | chlorothalonil 6F           | 2.0 to 3.0 pt/A      | chlorothalonil                    | 0 | 12 | N |

Maintain fungicide schedule until harvest (see "Harvest and Post-Harvest Considerations" section above). Fungicide application for Black Rot control will help maintain "handles" on the fruit.

Harvest carefully because wounding can negate benefits from a season-long fungicide program.

## **Phytophthora Crown and Fruit Rot**

Multiple practices should be used to minimize the occurrence of this disease. Rotate away from susceptible crops (such as peppers, eggplants, tomatoes, lima and snap beans, and other cucurbits) for as long as possible. Pre-plant fumigants will also suppress disease. Fields should be adequately drained to ensure that water does not accumulate around the base of the plant. Once the canopy closes, subsoil between the rows to allow for faster drainage following rainfall. Materials with different modes of action (*i.e.*, FRAC codes) should always be alternated to reduce the chances for fungicide resistance development. Apply fungicides when conditions are favorable for disease development. Fruit are susceptible at all growth stages and must be protected season-long.

| Code   | Product Name (*=Restricted Use)  | Product Rate  | Active Ingredient(s)   |                       | REI<br>(h)                      | Bee<br>TR     |
|--|--|---|--|-----------------------|---------------------------------|---------------|
| Apply on                                       | e of the following formula   | tions pre-plant for early season cont   | rol:   | 1 \ /                 | 1 \ /                           | 1             |
| 4  | MetaStar 2E AG   | 4.0 to 8.0 pt/A   | metalaxyl  | AP                    | 48                              | N             |
| 4  | Ridomil Gold 4SL   | old 4SL 1.0 to 2.0 pt/A mefenoxam   |  | 5                     | 48                              | N             |
| 4  | Ultra Flourish 2E  | 2.0 to 4.0 pt/A   | mefenoxam  | 5                     | 48                              | N             |
| <b>4</b> + 11                                  | Uniform 3.66SE   | 0.34 fl oz/1000 ft row  | mefenoxam + azoxystrobin   | AP                    | 0                               | N             |
| 28   | Previcur Flex 6F   | 1.2 pt/A in transplant water, drip irrigation, or spray directed to the base of the plants and soil.  | propamocarb hydrochloride  | 2                     | 12                              | N             |
| 49 + <b>4</b>                                  | Orondis Gold 1.67SC <sup>1</sup>   | 28.0 to 55.0 fl oz/A in furrow or by drip   | oxathiapiprolin + mefenoxam  | 5                     | 48                              |               |
| Apply on                                       | e of the following fungicid  | es and tank mix with fixed copper a   | t laheled rates when conditions favo   | r diceaca             | n.                              |               |
| developm                                       | ent (for suppression only)   |   |  | uiscas                |                                 |               |
| <b>developm</b> 49 + 40                        | 2 2  |   | oxathiapiprolin + mandipropamid  | 0                     | 4                               |               |
|  | ent (for suppression only)   | :   |  |                       |                                 |               |
| 49 + 40  | ent (for suppression only) Orondis Ultra 2.33SC  | 5.5 to 8.0 fl oz/A  | oxathiapiprolin + mandipropamid  | 0                     | 4                               |               |
| 49 + 40<br>49+M05                              | ent (for suppression only) Orondis Ultra 2.33SC Orondis Opti   | 5.5 to 8.0 fl oz/A<br>1.75 to 2.5 pt/A<br>2.75 fl oz/A (do not apply with   | oxathiapiprolin + mandipropamid<br>oxathiapiprolin + chlorothalonil  | 0                     | 4 12                            |               |
| 49 + 40<br>49+M05<br>21                        | orondis Ultra 2.33SC Orondis Opti Ranman 400SC   | 5.5 to 8.0 fl oz/A  1.75 to 2.5 pt/A  2.75 fl oz/A (do not apply with copper; see label for details) <sup>2</sup>   | oxathiapiprolin + mandipropamid<br>oxathiapiprolin + chlorothalonil<br>cyazofamid  | 0 0 0                 | 12<br>12                        | <br>L         |
| 49 + 40<br>49+M05<br>21<br>40 + 45             | ent (for suppression only) Orondis Ultra 2.33SC Orondis Opti Ranman 400SC  Zampro 525SC                        | 5.5 to 8.0 fl oz/A<br>1.75 to 2.5 pt/A<br>2.75 fl oz/A ( <b>do not apply with copper</b> ; see label for details) <sup>2</sup><br>14.0 fl oz/A              | oxathiapiprolin + mandipropamid<br>oxathiapiprolin + chlorothalonil<br>cyazofamid<br>dimethomorph + ametoctradin                 | 0 0 0                 | 12<br>12<br>12                  | <br>L         |
| 49 + 40<br>49+M05<br>21<br>40 + 45<br>22       | ent (for suppression only) Orondis Ultra 2.33SC Orondis Opti Ranman 400SC  Zampro 525SC Elumin 4SC             | 5.5 to 8.0 fl oz/A<br>1.75 to 2.5 pt/A<br>2.75 fl oz/A ( <b>do not apply with copper</b> ; see label for details) <sup>2</sup><br>14.0 fl oz/A<br>8 fl oz/A | oxathiapiprolin + mandipropamid oxathiapiprolin + chlorothalonil cyazofamid dimethomorph + ametoctradin ethaboxam                | 0 0 0 0 2             | 12<br>12<br>12<br>12            | <br>L         |
| 49 + 40<br>49+M05<br>21<br>40 + 45<br>22<br>40 | ent (for suppression only) Orondis Ultra 2.33SC Orondis Opti Ranman 400SC  Zampro 525SC Elumin 4SC Revus 2.08F | 5.5 to 8.0 fl oz/A  1.75 to 2.5 pt/A  2.75 fl oz/A (do not apply with copper; see label for details) <sup>2</sup> 14.0 fl oz/A  8 fl oz/A  8.0 fl oz/A      | oxathiapiprolin + mandipropamid oxathiapiprolin + chlorothalonil cyazofamid  dimethomorph + ametoctradin ethaboxam mandipropamid | 0<br>0<br>0<br>0<br>2 | 12<br>12<br>12<br>12<br>12<br>4 | <br>L<br><br> |

<sup>&</sup>lt;sup>1</sup>Do not follow soil applications of Orondis Gold 1.67SC with foliar applications of oxathiapiprolin-containing products. <sup>2</sup>Ranman should be tank mixed with an organosilicone surfactant when disease is severe, or a non-ionic surfactant or blend of organosilicone and non-ionic surfactant disease is moderate or light. <sup>3</sup>Presidio may also be applied through the drip irrigation (see supplemental label). Soil drench followed by drip application has given good results in some trials on crown rot caused by *Phytophthora capsici*.

#### **Plectosporium Blight (Microdochium blight)**

Research has shown that no-till pumpkin production may reduce disease. Rotate with crops other than cucurbits. It is important to achieve maximum foliage coverage with each fungicide application. Scout fields regularly.

| Code     | Product Name<br>(*=Restricted Use)  | Product Rate         | Active Ingredient(s)          | PHI<br>(d) | REI<br>(h) | Bee<br>TR |  |  |  |  |  |
|----------|---|----------------------|-------------------------------|------------|------------|-----------|--|--|--|--|--|
| Once sym | Once symptoms appear on petioles or as fruit begins to form, apply one of the following and repeat every 7-10 days: |                      |                               |            |            |           |  |  |  |  |  |
| M05      | chlorothalonil 6F   | 2.0 to 3.0 pt/A      | chlorothalonil                | 0          | 12         | N         |  |  |  |  |  |
| 3 + 11   | Quadris Top 1.67SC <sup>1</sup>   | 12.0 to 14.0 fl oz/A | difenoconazole + azoxystrobin | 1          | 12         |           |  |  |  |  |  |
| 7 +11    | Pristine 38WG <sup>2</sup>  | 18.5 oz/A            | boscalid + pyraclostrobin     | 0          | 12         |           |  |  |  |  |  |

A spray schedule that alternates Cabrio 20EG or Flint Extra 500SC with chlorothalonil will also provide control. Note: do not apply Flint Extra 500SC near Concord grapes, see label.

<sup>&</sup>lt;sup>1</sup>A mild yellowing on leaf margins is sometimes seen following application of Luna Experience in cucurbits. <sup>2</sup>Tank mixes of additives, adjuvants, and/or other products may result in crop injury.

<sup>&</sup>lt;sup>1</sup>Do not apply near apples, see label. <sup>2</sup>Tank mixes of additives, adjuvants, and/or other products may result in crop injury.

#### F. Pumpkins and Winter Squash

## **Powdery Mildew**

Some varieties have resistance or tolerance to Powdery Mildew and should be used if possible (see table Recommended Varieties above). The fungus that causes cucurbit Powdery Mildew has developed resistance to high-risk fungicides. In the Eastern US, resistance to strobilurin (FRAC code 11) and DMI (FRAC code 3) fungicides has been reported. Proper fungicide resistance management should be followed to help delay the development of resistance and minimize control failures.

Powdery Mildew generally occurs from mid-July until the end of the season. Development on tolerant varieties will vary from year to year. Planting tolerant varieties will help delay the development of Powdery Mildew and improve the performance of fungicides. If Powdery Mildew has become well established in the mid- to late part of the season, only apply protectant fungicides such as chlorothalonil or sulfur. Make first application when Powdery Mildew is observed in the area or is detected by scouting (one lesion on the underside of 45 old leaves per acre)

| Code      | Product Name                                | Product Rate                | Active Ingredient(s)                   | PHI      | REI      | Bee |
|-----------|---|-----------------------------|--|----------|----------|-----|
|           | (*=Restricted Use)                          |                             |  | (d)      | (h)      | TR  |
| TANK M    | IIX one of these products with a prot       | tectant such as chlorotha   | lonil 6F 2.0 to 3.0 pt/A:              |          |          |     |
| 50        | Vivando 2.5SC <sup>1</sup>                  | 15.4 fl oz/A                | metrafenone                            | 0        | 12       |     |
| 3 + 7     | Luna Experience 3.34SC <sup>2</sup>         | 6.0 to 17.0 fl oz/A         | tebuconazole + fluopyram               | 7        | 12       |     |
| 13        | Quintec 2.08SC                              | 4.0 to 6.0 fl oz/A          | quinoxyfen                             | 3        | 12       |     |
| AND AL    | TERNATE with fungicides from diff           | ferent FRAC codes with      | a protectant such as chlorothalonil 6F | 2.0 to 3 | 3.0 pt/A | :   |
| 3         | tebuconazole 3.6F                           | 4.0 to 6.0 fl oz/A          | tebuconazole                           | 7        | 12       | N   |
| 3         | Procure 480SC                               | 4.0 to 8.0 fl oz/A          | triflumizole                           | 0        | 12       | N   |
| 3         | Proline 480SC                               | 5.7 fl oz/A                 | prothioconazole                        | 7        | 12       |     |
| 3         | Rally 40WSP                                 | 2.5 to 5.0 oz/A             | myclobutanil                           | 0        | 24       | N   |
| 3         | Rhyme 2.08SC                                | 5.0 to 7.0 fl oz/A          | flutriafol                             |          | 12       |     |
| 3 + 9     | Inspire Super 2.82EW                        | 16.0 to 20.0 fl oz/A        | difenoconazole + cyprodinil            | 7        | 12       |     |
| 3 + 7     | Aprovia Top 1.62EC                          | 10.5 to 13.5 fl oz/A        | difenoconazole + benzovindiflupyr      |          | 12       |     |
| 7 + 11    | Pristine 38WG <sup>3</sup>                  | 12.5 to 18.5 oz/A           | boscalid + pyraclostrobin              | 0        | 12       |     |
| 39        | Magister 1.6SC <sup>4</sup>                 | 24.0 to 36.0 fl oz/A        | fenazaquin                             | 3        | 12       | Н   |
| 7 + 12    | Miravis Prime                               | 9.2 to 11/4 fl oz/A         | pydiflumetofen + fludioxonil           | 1        | 12       |     |
| P05       | Regalia (OMRI)                              | 4.0 qt/A                    | Extract of Reynoutria sachalinensis    | 0        | 4        |     |
| OR WIT    | H (Note: Sulfur may injure plants, e        | specially at high temperatu | ires.                                  | •        | •        | •   |
| Certain v | arieties can be more sensitive. Consult     | the label for precautions). |  |          |          |     |
| M02       | Micronized Wettable Sulfur 80W <sup>5</sup> | 4.0 lb/A                    | sulfur                                 |          | 24       | N   |
| U06       | Torino 0.85SC                               | 3.4 fl oz/A                 | cyflufenamid                           | 0        | 4        |     |

<sup>&</sup>lt;sup>1</sup>Do not mix Vivando with horticultural oils.

### Scab

Select scab-resistant varieties. The fungus that causes scab typically occurs during periods of cool, wet weather when temperatures are below normal. Rotate away from fields with a history of scab for at least 2 years.

| Code       | Product Name<br>(*=Restricted Use)                             | Product Rate    | Active Ingredient(s) |  | PHI (d) | REI<br>(h) | Bee<br>TR |  |  |  |
|------------|--|-----------------|----------------------|--|---------|------------|-----------|--|--|--|
| Begin spra | Begin sprays as true leaves form and repeat every 5 to 7 days: |                 |                      |  |         |            |           |  |  |  |
| M05        | chlorothalonil 6F  | 2.0 to 3.0 pt/A | chlorothalonil       |  | 0       | 12         | N         |  |  |  |

#### Viruses (WMV, PRSV, ZYMV, and CMV)

The most prevalent virus in the mid-Atlantic region is WMV, followed by PRSV, ZYMV, and CMV. An easy method for mitigating potential losses are to plant varieties with resistance packages to multiple viruses whenever possible. Plant fields as far away from existing cucurbit plantings as possible to help reduce aphid transmission of viruses.

<sup>&</sup>lt;sup>2</sup>A mild yellowing on leaf margins is sometimes seen following application of Luna Experience in cucurbits.

<sup>&</sup>lt;sup>3</sup>Tank mixes of additives, adjuvants, and/or other products may result in crop injury.

<sup>&</sup>lt;sup>4</sup>Do not make more than one application per year of Magister.

<sup>&</sup>lt;sup>5</sup>Do not apply when temperature exceeds 90°F or to varieties susceptible to sulfur injury.

# Radishes, Rutabagas and Turnips

**Radishes** are a quick-growing, cool-season crop, that develops its best quality (small tops and well-shaped roots) when grown at 50-65°F in medium to short day lengths. Crop must be grown rapidly (23-28 days) with adequate soil moisture. When growth is checked, the radish becomes hot, tough, and pithy. Long days (15 hours) and warm temperatures induce seed-stalk formation.

**Rutabagas and Turnips** are cool-season crops that develop their best root growth at 40-60°F. They can be grown in spring or fall. Rutabagas require 90 days to mature so it is not practical to grow a spring crop in Southern New Jersey, Delaware, Maryland, or Virginia. Early maturing turnip varieties can be harvested in 40 days, but late maturing varieties in 75 days. As biennial plants, both rutabagas and turnips with be induced to flower after exposure to cool temperatures in spring planted crops or if fall crops are left to regrow over winter. Seed stalk formation will stop root development rendering them unsalable.

### Recommended Varieties<sup>1</sup>

| itecommended varietie   |  |  |  |  |
|-------------------------|--|--|--|--|
| Radish                  | Cherriette <sup>2</sup>  |  |  |  |
| (Red Globe;             | Crunchy Royale <sup>2</sup>  |  |  |  |
| White Interior)         | Red Satin <sup>2</sup>   |  |  |  |
| vvinte interior)        | Cherry Belle   |  |  |  |
|                         | Fireball <sup>2</sup>  |  |  |  |
|                         | Champion   |  |  |  |
|                         | Red Jewel <sup>2</sup>   |  |  |  |
| Daikon/Specialty Radish | Watermelon (white flesh, red interior, globe)  |  |  |  |
|                         | Shumkyo Semi Long (red flesh, white interior, elongated)   |  |  |  |
|                         | White icicle (white flesh, white interior, elongated)  |  |  |  |
|                         | Eastern Egg (multi-color)  |  |  |  |
|                         | Minowase Summer Cross #3 (Daikon)  |  |  |  |
|                         | Redmoon (red interior)   |  |  |  |
|                         | Bluemoon (blue interior)   |  |  |  |
|                         | French Breakfast (red top, white interior, elongated)  |  |  |  |
|                         | Black Spanish Round (dark flesh, white interior, large globe)  |  |  |  |
|                         | April Cross* (Daikon)  |  |  |  |
| Rutabaga                | Helenor  |  |  |  |
| J J                     | American Purple Top  |  |  |  |
| Turnip White            | Tokyo Cross <sup>2</sup>   |  |  |  |
| <b>F</b>                | White Lady <sup>2</sup>  |  |  |  |
|                         | Tokyo Silky <sup>2</sup>   |  |  |  |
|                         | Hakurei <sup>2</sup>   |  |  |  |
|                         | Polar <sup>2</sup>   |  |  |  |
|                         | Just Right (fall and winter harvest) <sup>2</sup>  |  |  |  |
| Turnip Purple           | Purple Prince <sup>2</sup>   |  |  |  |
| P-0                     | Purple Top White Globe (MR <sup>3</sup> )  |  |  |  |
|                         | Royal Crown <sup>2</sup>   |  |  |  |
| No                      | and the leaders a country of the cou |  |  |  |

<sup>&</sup>lt;sup>1</sup>Varieties within type listed earliest to latest according to vendors: Radish 18-45 days; Daikon/Specialty Radish 24-80 days; Rutabaga 90-100 days; Turnip 35-75 days. <sup>2</sup>F1 hybrid variety. <sup>3</sup>MR = Mosaic Resistant (vendor information).

#### **Recommended Nutrients Based on Soil Tests**

In addition to using the table below, check the suggestions on rate, timing, and placement of nutrients in your soil test report and chapter B Soil and Nutrient Management. Your state's soil test report recommendations and/or your farm's nutrient management plan supersede recommendations found below.

|                            |             | Soi      | l Phospl | norus Le | evel | So  | il Potas         | sium Le | vel  |                            |
|----------------------------|-------------|----------|----------|----------|------|-----|------------------|---------|------|----------------------------|
| Radishes                   |             | Low      | Med      | High     | Very | Low | Med              | High    | Very |                            |
| Dutabagas                  |             | <u> </u> |          | (Opt)    | High |     |                  | (Opt)   | High |                            |
| Rutabagas N (lb/A          |             | 1        | P2O5     | (lb/A)   |      |     | K <sub>2</sub> O | (lb/A)  |      | Nutrient Timing and Method |
| 1 T12                      | - ( (-,0,1) |          |          | (=:=:    |      |     |                  | ( )     |      | 8                          |
| and Turnips <sup>1,2</sup> | 50          | 150      | 100      | 50       | 0    | 150 | 100              | 50      | 0    | Total nutrient recommended |

<sup>&</sup>lt;sup>1</sup>Apply 1-2 lb/A of boron (B) with broadcast fertilizer; see also Table B-7. in chapter B Soil and Nutrient Management.

<sup>&</sup>lt;sup>2</sup>Apply 20-30 lb/A of sulfur (S) for most soils.

#### F. Radishes, Rutabagas and Turnips

#### **Seed Treatment** - See also Disease Control below

Purchase hot water treated seed or request hot water seed treatment, if possible (check with your seed company).

#### **Spacing and Seeding**

**Radishes**: Seed as early in the spring as soil can be worked, then at 8-10 day intervals through September.

Seed 10-15 lb/A in rows 8-15 inches apart with 12-15 plants/ft in the row.

**Rutabagas**: Seed in early spring for the early summer crop and at least 90 days before the fall early freeze date. Seed 1½-2 lb/A, ¼ inch deep, in rows 30-36 inches apart. Thin plants to 4-8 inches apart in the row when plants are 2-3 inches tall.

<u>Turnips</u>: Seed as early in the spring as soil can be worked or at least 70 days before the fall early freeze date. Seed 1-2 lb/A, ½-¼ inch deep, in rows 14-18 inches apart. Plants should be 2-3 inches apart in the row. Seed can also be broadcast at the rate of 2.5 lb/A.

#### **Harvest and Post-Harvest Considerations**

**<u>Radishes</u>**: Bunched with tops or bagged without tops are the two ways radishes are sold. Bunching is most common in this region. Plants are pulled and gathered with rubber bands or twist ties.

Shelf life is 10-14 days. Store at 32°F and 95-100% relative humidity after washing to remove any soil on roots.

**Rutabagas**: Pull and trim tops in the field. Bruised, damaged, or diseased rutabagas will not store well. Wash rutabagas in clean water, spray-rinse with clean water, then dry as rapidly as possible before waxing for shipping. For short term storage the fruit does not need to be waxed. Waxed rutabagas can be stored 4-6 months at 32°F and 95-100% relative humidity.

<u>Turnips</u>: The crop is dug mechanically or by hand and either bunched or topped. Turnips can be stored over 4-5 months at 32°F and at 95% relative humidity.

# **Weed Control**

# THE LABEL IS THE LAW-see the Pesticide Use Disclaimer on the first page of chapter F. Recommended Herbicides

- **1.** Identify the weeds in each field and select recommended herbicides. More information is available in the "Herbicide Effectiveness on Common Weeds in Vegetables" (Table E-3) in chapter E Pest Management.
- 2. Minimize herbicide resistance development. Identify the herbicide mode of action group number and follow recommended good management practices; bolded group numbers in tables below are herbicides at higher risk for selecting resistant weed populations. Include non-chemical weed control whenever possible.

| 1. Soil-Applied (Pre-plant Incorporated or Preemergence) |  |                              |      |                  |    |    |  |  |
|--|--|------------------------------|------|------------------|----|----|--|--|
| Group  | roup   Product Name (*=Restricted Use)   Product Rate   Active Ingredient   Active Ingredient Rate   PHI   REI (d) (h) |                              |      |                  |    |    |  |  |
| 3  | Dacthal 6F<br>Dacthal W-75   | 6 to 14 pt/A<br>6 to 14 lb/A | DCPA | 4.5 to 10.5 lb/A | 25 | 12 |  |  |

<sup>-</sup>For turnips only. Turnips: apply pre-plant incorporated or preemergence in turnips; do not incorporate deeper than 2 inches.

<sup>-</sup>Results have been most consistent when used in fields with coarse-textured soils low in organic matter, and when the application is followed by rainfall or irrigation. Maximum application not addressed on label.

| 2. Poste | 2. Postemergence                   |                                   |                   |                        |           |            |  |  |
|----------|------------------------------------|-----------------------------------|-------------------|------------------------|-----------|------------|--|--|
| Group    | Product Name<br>(*=Restricted Use) | Product Rate                      | Active Ingredient | Active Ingredient Rate | PHI (d)   | REI<br>(h) |  |  |
| 1        | Select 2EC<br>Select Max 0.97EC    | 6 to 8 fl oz/A<br>9 to 16 fl oz/A | clethodim         | 0.07 to 0.125 lb/A     | 15/<br>30 | 24         |  |  |
|          | Poast 1.5EC                        | 1 to 2.5 pt/A                     | sethoxydim        | 0.2 to 0.5 lb/A        | 14        | 12         |  |  |

-Select 2EC: use crop oil concentrate (COC) at 1% v/v (1 gal/100 gal of spray solution). Select Max: use nonionic surfactant (NIS) at 0.25% v/v (1 qt/100 gal of spray solution). Poast: Apply with COC at 1.0% v/v.

<sup>-</sup>Do not apply pre-plant incorporated for radishes. Emerged weeds should be cultivated or weeded prior to application.

<sup>-</sup>Primarily controls annual grasses and a few broadleaf weeds, including common purslane.

<sup>-</sup>The use of COC may increase the risk of crop injury when hot or humid conditions prevail. To reduce the risk of crop injury, omit additives or switch to NIS when grasses are small and soil moisture is adequate.

<sup>2.</sup> Postemergence Select, Select Max, Poast - continued next page

#### 2. Postemergence Select, Select Max, Poast - continued

- -Use lower labeled rates for annual grass control and higher labeled rates for perennial grass control.
- -Yellow nutsedge, wild onion, wild garlic, and broadleaf weeds will not be controlled.
- -Controls many annual and certain perennial grasses, including annual bluegrass, but Poast is preferred for goosegrass control.
- -For best results, treat annual grasses when they are actively growing and before tillers are present. Control may be reduced if grasses are large or under hot or dry weather conditions. Repeated applications may be necessary to control certain perennial grasses. If repeat applications are necessary, allow 14 days between applications. Rainfastness is 1 h.
- **-Do not** tank mix with or apply within 2 to 3 days of any other pesticide, unless labeled, as this may increase the risk of crop injury or reduce the control of grasses.
- **-Do not** apply more than 8 fl oz of Select 2EC in a single application and **do not** exceed 1 pt/A for the season, **do not** apply more than 16 fl oz of Select Max in a single application and **do not** exceed 32 oz/A (radish) or 64 oz/A (rutabagas, turnips) for the season.
- -Do not apply more than 2.5 pt/A Poast in a single application and do not exceed 2.5 pt/A for the season.

-Do not harvest radish within 15 days of application and rutabagas and turnips within 30 days of Select application.

4 Stinger 3A 0.33 to 0.5 pt/A **clopyralid** 0.124 to 0.188 lb/A 15/30 12

- -Turnip roots and tops only. Other clopyralid formulations may not be labeled (read the label).
- -Apply in a single application to control certain annual and perennial broadleaf weeds.
- -Common annuals controlled include galinsoga, ragweed species, common cocklebur, groundsel, pineappleweed, clover, and vetch. Perennials controlled include Canada thistle, goldenrod species, aster species, and mugwort (wild chrysanthemum).
- -Stinger is very effective on small seedling annual and emerging perennial weeds less than 2-4 inches tall but is less effective and takes longer to work when weeds are larger.
- -Use 0.125 to 0.25 pt/A to control annual weeds less than 2 inches tall. Increase the rate to 4 to 8 fl oz/A to control larger annual weeds. Apply the maximum rate of 8 fl oz/A to suppress or control perennial weeds.
- -Spray additives are not needed or required by the label and are not recommended.
- -Rainfastness is 6 h.
- -PHI is 15 d for turnip tops and 30 d for turnip roots.
- Observe follow-crop restrictions, or injury may occur from herbicide carryover.

| 3. Other | 3. Other Labeled Herbicides These products are labeled but limited local data are available; and/or are labeled but not |               |  |  |  |  |  |
|----------|---|---------------|--|--|--|--|--|
| recommen | recommended in our region due to potential crop injury concerns.  |               |  |  |  |  |  |
| Group    | Product Name (*=Restricted Use) Active Ingredient   |               |  |  |  |  |  |
| 3        | Treflan   | trifluralin   |  |  |  |  |  |
| 14       | Aim   | carfentrazone |  |  |  |  |  |

# **Insect Control**

# THE LABEL IS THE LAW-see the Pesticide Use Disclaimer on the first page of chapter F. Recommended Insecticides

#### **Soil Pests**

#### **Cabbage Maggots**

Cabbage maggots overwinter as pupae. Overwintered adults (flies) emerge when yellow rocket (mustard) first blooms, then begin laying eggs on roots or soil near roots. All brassica crops are affected. Eggs hatch within 3-7 days. Young plants may become severely stunted or die. Larvae or tunnels in harvest bulbs may be evident from later infestations. This pest has 3-4 generations per growing season, although the first generation is often the most economically damaging. The last larval generation is in October, particularly in warmer years. Treatments for cabbage maggot must be done preventively, as once damage is evident, loss of plants is unavoidable. Barriers, such as row covers, may be useful in excluding flies from smaller plantings. Prompt and complete destruction of crop residue is helpful. Chemical treatments should be applied pre-plant, or at planting, depending on the product used.

| Apply or | Apply one of the following formulations: |                 |   |     |     |     |  |  |  |
|----------|--|-----------------|---|-----|-----|-----|--|--|--|
| Group    | Product Name                             | Product Rate    | Active Ingredient(s)                            | PHI | REI | Bee |  |  |  |
|          | (*=Restricted Use)                       |                 | and Crop Restrictions                           | (d) | (h) | TR  |  |  |  |
| 1B       | Diazinon AG500*                          | 2.0 to 4.0 qt/A | diazinon - rutabaga only, pre-plant broad-cast, | AP  | 96  | Н   |  |  |  |
|          |  |                 | incorporate immediately to 4" depth             |     |     |     |  |  |  |

#### **Cutworms** See also section E 3.1. Soil Pests - Detection and Control.

Cutworms are moth larvae (caterpillars) that feed on roots and stems. Cutworms chew through stems at or near the soil line, causing young plants to topple over. Cutworms may also feed on the subterranean portion of bulb crops like radish, turnips, and rutabagas. Larvae are typically active at night and spend most of this stage belowground. Cutworms are favored by less disturbed soils and debris covered soil surfaces. Conventional tillage and crop debris

#### F. Radishes, Rutabagas and Turnips

incorporation helps reduce populations. Several species in NJ can injure young plants. There are usually two

generations per season. If cutworm damage is anticipated, it is best to treat preventively with insecticide.

| Apply one | Apply one of the following formulations: |                    |  |              |     |     |  |  |  |
|-----------|--|--------------------|--|--------------|-----|-----|--|--|--|
| Group     | Product Name                             | Product Rate       | Active Ingredient(s)                         | PHI          | REI | Bee |  |  |  |
|           | (*=Restricted Use)                       |                    | and Crop Restrictions                        | ( <b>d</b> ) | (h) | TR  |  |  |  |
| 1A        | Sevin XLR Plus                           | 1.0 to 2.0 qt/A    | carbaryl                                     | 7            | 12  | Н   |  |  |  |
| 3A        | Baythroid XL*                            | 1.6 to 2.8 fl oz/A | beta-cyfluthrin - radish only                | 0            | 12  | Н   |  |  |  |
| 3A        | Tombstone*, others                       | 1.6 to 2.8 fl oz/A | cyfluthrin - radish only                     | 0            | 12  | Н   |  |  |  |
| 3A + 4A   | Leverage 360*                            | 2.4 to 2.8 fl oz/A | imidacloprid + beta-cyfluthrin - radish only | 7            | 12  | Н   |  |  |  |

## **Above-ground Pests**

## **Aphids**

To prevent flare-ups, avoid overuse of synthetic pyrethroid (3A) insecticides for control of other pests.

| Apply or | Apply one of the following formulations: |  |  |            |            |           |  |  |  |  |
|----------|--|--|--|------------|------------|-----------|--|--|--|--|
| Group    | Product Name<br>(*=Restricted Use)       | Product Rate   | Active Ingredient(s) and Crop Restrictions   | PHI<br>(d) | REI<br>(h) | Bee<br>TR |  |  |  |  |
| 1B       | Malathion 57 EC                          | 1.0 to 1.6 pt/A - radish, rutabaga<br>1.0 to 2.0 pt/A – turnip   | malathion                                    | 7          | 12         | Н         |  |  |  |  |
| 3A+4A    | Leverage 360*                            | 2.4 to 2.8 fl oz/A   | imidacloprid + beta-cyfluthrin - radish only | 7          | 12         | Н         |  |  |  |  |
| 4A       | Actara 25WDG                             | 1.5 to 3.0 oz/A  | thiamethoxam                                 | 7          | 12         | Н         |  |  |  |  |
| 4A       | Platinum 75SG                            | 1.70 to 2.17 oz/A- radish<br>1.70 to 4.01 oz/A- rutabaga, turnip | thiamethoxam                                 | AP         | 12         | Н         |  |  |  |  |
| 4A       | Admire Pro                               | 1.2 fl oz/A  | imidacloprid - foliar                        | 7          | 12         | Н         |  |  |  |  |
| 4D       | Sivanto Prime                            | 7.0 to 14.0 fl oz/A  | flupyradifurone - foliar                     | 7          | 4          | M         |  |  |  |  |
| 28       | Exirel                                   | 13.5 to 20.5 fl oz/A   | cyantraniliprole                             | 1          | 12         | Н         |  |  |  |  |

# Caterpillar "Worm" Pests Including Cabbage Loopers, Diamondback Moths, Imported Cabbageworms, Cross-striped Cabbageworms, Cabbage Webworms, and Armyworms

Due to resistance development, pyrethroid insecticides are not recommended for control of Diamondback Moth or Beet Armyworm. Other insecticides may no longer be effective in certain areas due to Diamondback Moth resistance; consult your Extension Office. Rotation of insecticides with different modes of action is recommended to reduce resistance development. Under-leaf spray coverage is essential for effective control particularly with *Bacillus thuringiensis* and contact materials. With boom-type rigs, apply spray with at least 3 nozzles per row, one directed downward, and one directed toward each side. Evaluate effectiveness when considering further treatment.

| Apply one of the following formulations:  Note: not all materials are labeled for all crops, insects or application methods, check the label for directions! |                                    |                     |  |         |            |           |  |  |  |
|--|------------------------------------|---------------------|--|---------|------------|-----------|--|--|--|
| Group  | Product Name<br>(*=Restricted Use) | Product Rate        | Active Ingredient(s) and Crop Restrictions         | PHI (d) | REI<br>(h) | Bee<br>TR |  |  |  |
| 3A   | Asana XL*                          | 5.8 to 9.6 fl oz/A  | esfenvalerate - turnip: imported cabbageworm only; | 7       | 12         | Н         |  |  |  |
| 5  | Entrust SC (OMRI)                  | 3.0 to 6.0 fl oz/A  | spinosad   | 3       | 4          | M         |  |  |  |
| 5  | Radiant SC                         | 6.0 to 8.0 fl oz/A  | spinetoram   | 3       | 4          | M         |  |  |  |
| 11A  | XenTari (OMRI)                     | 0.5 to 2.0 lb/A     | Bacillus thuringiensis aizawai                     | 0       | 4          | N         |  |  |  |
| 18   | Intrepid 2F                        | 4.0 to 10.0 fl oz/A | methoxyfenozide                                    | 1       | 4          | L         |  |  |  |
| 28   | Vantacor                           | 1.2 to 2.5 fl oz/A  | chlorantraniliprole - foliar                       | 1       | 4          | L         |  |  |  |
| 28   | Verimark                           | 5.0 to 10.0 fl oz/A | cyantraniliprole                                   | AP      | 4          | Н         |  |  |  |

#### Flea Beetles

Crop rotation, management of wild hosts (wild mustard, rocket etc.) and prompt destruction of crop residue are helpful in population suppression. Sequential plantings of host crops can result in population build-up.

| Apply one of the following formulations: |                    |                    |  |     |     |     |  |  |  |
|--|--------------------|--------------------|--|-----|-----|-----|--|--|--|
| Group                                    | Product Name       | Product Rate       | Active Ingredient(s)                   | PHI | REI | Bee |  |  |  |
|  | (*=Restricted Use) |                    | and Crop Restrictions                  | (d) | (h) | TR  |  |  |  |
| 1A                                       | Sevin XLR Plus     | 0.5 to 1.0 qt/A    | carbaryl                               | 7   | 12  | Н   |  |  |  |
| 3A                                       | Asana XL*          | 5.8 to 9.6 fl oz/A | esfenvalerate - radish and turnip only | 7   | 12  | Н   |  |  |  |
| 3A                                       | Baythroid XL*      | 1.6 to 2.8 fl oz/A | beta-cyfluthrin                        | 0   | 12  | Н   |  |  |  |
| 3A                                       | Tombstone*, others | 1.6 to 2.8 fl oz/A | cyfluthrin                             | 0   | 12  | Н   |  |  |  |

Flea Beetles - continued next page

Flea Beetles - continued

| 3A + 4A | Leverage 360*     | 2.4 to 2.8 fl oz/A  | imidacloprid + beta-cyfluthrin - radish only | 7  | 12 | Н |
|---------|-------------------|---------------------|--|----|----|---|
| 4A      | Admire Pro        | 4.4 to 10.5 fl oz/A | imidacloprid - soil                          | 21 | 12 | Н |
| 4A      | Admire Pro        | 1.2 fl oz/A         | imidacloprid - foliar                        | 7  | 12 | Н |
| 4A      | Actara 25WDG      | 1.5 to 3.0 oz/A     | thiamethoxam                                 | 7  | 12 | Н |
| 4A      | Platinum 75SG     | 1.7 to 2.17 oz/A    | thiamethoxam - radish                        | AP | 12 | Н |
|         |                   | 1.7 to 4.01 oz/A    | thiamethoxam - rutabaga, turnip              |    |    |   |
| 5       | Entrust SC (OMRI) | 3 to 6 fl oz/A      | spinosad                                     | 3  | 4  | M |

#### Leafminers

| Apply one | Apply one of the following formulations: |                      |                          |              |     |     |  |  |  |  |
|-----------|--|----------------------|--------------------------|--------------|-----|-----|--|--|--|--|
| Group     | Product Name                             | Product Rate         | Active Ingredient(s)     | PHI          | REI | Bee |  |  |  |  |
|           | (*=Restricted Use)                       |                      | and Crop Restrictions    | ( <b>d</b> ) | (h) | TR  |  |  |  |  |
| 1B        | Dimethoate 400                           | 0.5 pt/A             | dimethoate - turnip only | 14           | 48  | Н   |  |  |  |  |
| 5         | Entrust SC (OMRI)                        | 3 to 6 fl oz/A       | spinosad                 | 3            | 4   | M   |  |  |  |  |
| 5         | Radiant SC                               | 6.0 to 8.0 fl oz/A   | spinetoram               | 3            | 4   | M   |  |  |  |  |
| 28        | Exirel                                   | 13.5 to 20.5 fl oz/A | cyantraniliprole         | 1            | 12  | Н   |  |  |  |  |
| 28        | Verimark                                 | 6.75 to 13.5 fl oz/A | cyantraniliprole         | AP           | 4   | Н   |  |  |  |  |

# **Disease Control**

# THE LABEL IS THE LAW-see the Pesticide Use Disclaimer on the first page of chapter F. Recommended Fungicides

#### **Seed Treatment Options**

Heat treatment is a non-chemical alternative to conventional chlorine treatments that only kill pathogens on the surface of the seed coat. Heat treatment has the additional benefit of killing pathogens within the seed coat and is particularly useful for crops that are prone to seed-borne bacterial infections. Seed heat treatment follows a strict time and temperature protocol and is best done with thermostatically controlled water baths. Two baths are required: one for pre-heating, and a second for the effective (pathogen killing) temperature. The initial pre-heating is at 100°F (37°C) for 10 minutes. In the second bath, soak radish seed at 122°F (50°C) for 15 minutes. Immediately after removal from the second bath, rinse seeds with cool water. Dry seeds on a screen or paper. Pelleted seed is not recommended for heat treatment. Only treat seed that will be used during the current production season.

An alternative to hot water is to use 1 part Alcide (sodium chlorite), 1 part lactic acid, and 18 parts water as a seed soak. Treat seed for 1-2 minutes with constant agitation and rinse for 5 minutes in running water. Following either treatment above, dust dried seed with Captan 50WP or Thiram 480DP at 1 level tsp/lb of seed (3 oz/100 lb).

# **Seed Treatment Prior to Seeding**

| Code      | Product Name  | Product Rate                    | Active Ingredient(s) | PHI          | REI | Bee |  |  |  |  |  |
|-----------|---|---------------------------------|----------------------|--------------|-----|-----|--|--|--|--|--|
|           | (*=Restricted Use)  |                                 |                      | ( <b>d</b> ) | (h) | TR  |  |  |  |  |  |
| For Pythi | For Pythium and Phytophthora Root Rot control use a seed treatment such as: |                                 |                      |              |     |     |  |  |  |  |  |
| 4         | Apron XL  | 0.085 to 0.64 fl oz/100 lb seed | mefenoxam            |              |     | N   |  |  |  |  |  |
| For contr | For control of other root rots apply:                                       |                                 |                      |              |     |     |  |  |  |  |  |
| 12        | Maxim 4FS   | 0.08 to 0.16 fl oz/100 lb seed  | fludioxonil          |              |     | L   |  |  |  |  |  |
| Note: Apr | Note: Apron XL and Maxim 4FS can be combined.                               |                                 |                      |              |     |     |  |  |  |  |  |

# Damping-off caused by Pythium and Rhizoctonia

| Product Name  | Product Rate Active Ingredient(s)  |   | PHI   | REI  | Bee  |  |  |  |  |
|---|--|---|---|--|--|--|--|--|--|
| (*=Restricted Use)  |  |   | (d)   | ( <b>h</b> )   | TR   |  |  |  |  |
| For Pythium root rot control apply as banded spray:                 |  |   |   |  |  |  |  |  |  |
| MetaStar 2E AG <sup>1</sup>   | 2.0 to 4.0 pt/A  | metalaxyl   | AP  | 48   | N  |  |  |  |  |
| Ridomil Gold 4SL <sup>1</sup>                                       | 0.5 to 1.0 pt/A  | mefenoxam   | AP  | 48   | N  |  |  |  |  |
| Presidio 4SC <sup>1</sup>   | 3.0 to 4.0 fl oz/A   | fluopicolide  | AP  | 48   | L  |  |  |  |  |
| ctonia root rot control apply                                       | y as in-furrow application:  |   |   |  |  |  |  |  |  |
| azoxystrobin 2.08F  | 0.40 to 0.80 fl oz/A (see label)   | azoxystrobin  | 0   | 4  | N  |  |  |  |  |
| For Pythium and Rhizoctonia root rot control apply as banded spray: |  |   |   |  |  |  |  |  |  |
| Uniform 3.66SE <sup>1</sup>   | 0.34 fl oz/1000 ft. row <sup>2</sup>   | mefenoxam + azoxystrobin  | AP  | 0  | N  |  |  |  |  |
|   | (*=Restricted Use) um root rot control apply as MetaStar 2E AG¹ Ridomil Gold 4SL¹ Presidio 4SC¹ ctonia root rot control apply azoxystrobin 2.08F um and Rhizoctonia root rot | (*=Restricted Use)       um root rot control apply as banded spray:       MetaStar 2E AG¹     2.0 to 4.0 pt/A       Ridomil Gold 4SL¹     0.5 to 1.0 pt/A       Presidio 4SC¹     3.0 to 4.0 fl oz/A       ctonia root rot control apply as in-furrow application:       azoxystrobin 2.08F     0.40 to 0.80 fl oz/A (see label)       um and Rhizoctonia root rot control apply as banded spray: | (*=Restricted Use)     mroot rot control apply as banded spray:       MetaStar 2E AG¹     2.0 to 4.0 pt/A     metalaxyl       Ridomil Gold 4SL¹     0.5 to 1.0 pt/A     mefenoxam       Presidio 4SC¹     3.0 to 4.0 fl oz/A     fluopicolide       ctonia root rot control apply as in-furrow application:       azoxystrobin 2.08F     0.40 to 0.80 fl oz/A (see label)     azoxystrobin       um and Rhizoctonia root rot control apply as banded spray: | (*=Restricted Use)     (d)       um root rot control apply as banded spray:       MetaStar 2E AG¹     2.0 to 4.0 pt/A     metalaxyl     AP       Ridomil Gold 4SL¹     0.5 to 1.0 pt/A     mefenoxam     AP       Presidio 4SC¹     3.0 to 4.0 fl oz/A     fluopicolide     AP       ctonia root rot control apply as in-furrow application:       azoxystrobin 2.08F     0.40 to 0.80 fl oz/A (see label)     azoxystrobin     0       um and Rhizoctonia root rot control apply as banded spray: | (*=Restricted Use)         (d)         (h)           um root rot control apply as banded spray:              MetaStar 2E AG¹             Ridomil Gold 4SL¹             0.5 to 1.0 pt/A             Ridomil Gold 4SL¹             0.5 to 1.0 pt/A             Presidio 4SC¹             3.0 to 4.0 fl oz/A             fluopicolide             AP       48             AP       48             ctonia root rot control apply as in-furrow application: |  |  |  |  |

<sup>&</sup>lt;sup>1</sup>Applications at seeding will also help control Downy Mildew. <sup>2</sup> See label for restrictions

# **Bacterial and Fungal Diseases**

### Alternaria, Blackleg and Black Rot

Alternaria, Blackleg and Black Rot can survive on infested debris and seed. Purchase certified or treated seed. Use hot water seed treatment to help reduce seed-borne infections (see above). Thoroughly disc or plow under plant debris after harvest. Eliminate cruciferous weeds which can act as hosts and rotate with non-cruciferous crops.

### Clubroot

Radishes are susceptible, whereas turnips are resistant. Use of irrigation water containing fungus spores is the principal way of spreading the pathogen. If clubroot occurs, clean and disinfest any equipment to be used in other fields. Adjust soil pH with hydrated lime to as close to 7.0 as possible. Improve drainage and use raised beds.

#### **Downy Mildew**

| Code      | Product Name   | Product Rate                      | Active Ingredient(s) | PHI | REI          | Bee |
|-----------|--|-----------------------------------|----------------------|-----|--------------|-----|
|           | (*=Restricted Use)   |                                   |                      | (d) | ( <b>h</b> ) | TR  |
| Apply the | Apply the following when weather conditions favor disease development and/or disease is first noticed: 1,2 |                                   |                      |     |              |     |
| M01       | M01 copper (OMRI) <sup>1</sup> at labeled rates copper   |                                   |                      |     |              |     |
| 21        | Ranman 400SC   | 2.75 fl oz/A (turnip greens only) | cyazofamid           | 0   | 12           | L   |

<sup>&</sup>lt;sup>1</sup>Some copper-based products are OMRI listed for organic production and may help suppress some fungal pathogens in these crops. <sup>2</sup>Uniform, Presidio, mefenoxam, or metalaxyl applications for root rot control at seeding will also help control Downy Mildew.

# Leaf Spots (caused by Cercospora or Alternaria) and Powdery Mildew

Long periods of wet weather and driving rains which promote soil splashing are conducive for development. Thoroughly disc or plow under plant debris after harvest. Eliminate cruciferous weeds which can act as hosts and rotate with non-cruciferous crops.

| Code  | Product Name                  | Product Rate   | Active Ingredient(s)          | PHI        | REI          | Bee |  |  |
|---|-------------------------------|--|-------------------------------|------------|--------------|-----|--|--|
|   | (*=Restricted Use)            |  | _                             | <b>(d)</b> | ( <b>h</b> ) | TR  |  |  |
| Apply and rotate the following preventatively and/or when conditions favor development: |                               |  |                               |            |              |     |  |  |
| 3   | Tilt 3.6EC <sup>1</sup>       | 3.0 to 4.0 fl oz/A                                     | propiconazole                 | 14         | 12           | N   |  |  |
| 7 + 9   | Luna Tranquility 4.16SC       | 8.0 to 11.2 fl oz/A                                    | fluopyram + pyrimethanil      | 7          | 12           |     |  |  |
| 7 + 11  | Merivon 2.09SC                | 4.0 to 5.5 fl oz/A                                     | fluxapyroxad + pyraclostrobin | 0          | 12           | N   |  |  |
| 7 + 12  | Miravis Prime                 | 6.8 fl oz/A  | pydiflumetofen + fludioxonil  | 7          | 12           |     |  |  |
| Rotate w  | vith one of the following FRA | C code 11 fungicides:                                  |                               |            |              |     |  |  |
| 11  | azoxystrobin 2.08F            | 6.0 to 15.5 fl oz/A plus fixed copper at labeled rates | azoxystrobin                  | 0          | 4            | N   |  |  |
| 11  | Cabrio 20EG                   | 8.0 to 12.0 oz/A plus fixed copper at labeled rates    | pyraclostrobin                | 0          | 12           | N   |  |  |

<sup>&</sup>lt;sup>1</sup>For Cercospora Leaf Spot only.

#### Scab

Scab is more severe under dry soil conditions, high soil pH, and low level of Mg. Heavy irrigation in the first two weeks after emergence and the application of S to reduce soil pH will assist in disease control.

#### White Rust

| Code      | Product Name   | Product Rate                       | Active Ingredient(s) | PHI | REI | Bee |  |  |  |  |
|-----------|--|------------------------------------|----------------------|-----|-----|-----|--|--|--|--|
|           | (*=Restricted Use)   |                                    |                      | (d) | (h) | TR  |  |  |  |  |
| When wea  | When weather conditions favor disease development or at the first sign of disease in field, apply: |                                    |                      |     |     |     |  |  |  |  |
| 4 + M01   | Ridomil Gold Copper  | 2.0 lb/A every 7 days (not for use | mefenoxam + copper   | 7   | 48  | N   |  |  |  |  |
|           | 65WP <sup>1</sup>  | in rutabagas and turnip)           |                      |     |     |     |  |  |  |  |
| Alternate | with one of the following FR   | AC code 11 fungicides:             |                      |     |     |     |  |  |  |  |
| 11        | azoxystrobin 2.08F   | 6.0 to 15.5 fl oz/A                | azoxystrobin         | 0   | 4   | N   |  |  |  |  |
| 11        | Cabrio 20EG  | 8.0 to 16.0 oz/A                   | pyraclostrobin       | 0   | 12  | N   |  |  |  |  |

<sup>&</sup>lt;sup>1</sup>Ridomil Gold Copper applications will also help control Downy Mildew (see labels for restrictions).

# **Spinach**

#### **Recommended Varieties**

| Type                    | Variety <sup>1</sup>   |
|-------------------------|--|
| Fall (Summer Planted)   | Kolibri* (Semi-savoy; DM resistance races 1-9, 12-15, tolerance 10-11) |
|                         | Kookaburra* (Savoy; DM resistance races 1-13)                          |
|                         | Persius* (Smooth, DM resistance races 1, 3, 5, 8, 9, 11, 12, 14, 16)   |
|                         | SV 2146 VB* (Semi-savoy, DM resistance races 1-14, 16, 19)             |
| Summer (Spring Planted) | Corvair* (DM resistance races 1-11)                                    |
|                         | Kookaburra* (Semi-savoy; DM resistance races 1-13)                     |
|                         | Marabu* (Smooth; DM resistance races 1-10, 15)                         |
|                         | SV2146VB* (Semi-savoy, DM resistance races 1-14, 16, 19)               |
|                         | SV2157VB* (Savoy; DM resistance races 1-13)                            |
| "Baby" Leaf Type        | C2-606* (Smooth: slow bolting: DM resistance races 1-9, 11-16, 18, 19) |
| V V X                   | Finwhale RZ* (Smooth: DM resistance races 1-15, 17)                    |
|                         | Marabu* (Smooth; DM resistance races 1-10,15)                          |
|                         | Seaside* (Smooth; DM resistance races 1-11)                            |
|                         | Sunangel RZ* (Semi-savoy; DM resistance races 1-9, 11-19               |

<sup>&</sup>lt;sup>1</sup>Listed alphabetically within type. \*F1 hybrid variety. Downy Mildew (DM) resistance/tolerances (according to vendors) and specialty characters in parentheses. Processors generally specify preferred varieties for contracted plantings.

#### **Recommended Nutrients Based on Soil Tests**

In addition to using the table below, check the suggestions on rate, timing, and placement of nutrients in your soil test report and chapter B Soil and Nutrient Management. Your state's soil test report recommendations and/or your farm's nutrient management plan supersede recommendations found below.

|                      |          |     |                               | horus Le      | evel         | So  | il Potas         | sium Le       | vel          |  |
|----------------------|----------|-----|-------------------------------|---------------|--------------|-----|------------------|---------------|--------------|--|
| Spinach <sup>1</sup> |          | Low | Med                           | High<br>(Opt) | Very<br>High | Low | Med              | High<br>(Opt) | Very<br>High |  |
| _                    | N (lb/A) |     | P <sub>2</sub> O <sub>5</sub> | (lb/A)        | Ingn         |     | K <sub>2</sub> O | (lb/A)        | Iligii       | <b>Nutrient Timing and Method</b>      |
| Spring               | 100-230  | 200 | 150                           | 100           | $0^{2}$      | 200 | 150              | 100           | $0^{2}$      | Total nutrient recommended             |
|                      | 50-75    | 200 | 150                           | 100           | $0^{2}$      | 200 | 150              | 100           | $0^{2}$      | Broadcast and disk-in                  |
| or                   | 25-40    | 0   | 0                             | 0             | 0            | 0   | 0                | 0             | 0            | Sidedress or topdress                  |
| Fall                 | 40-60    | 0   | 0                             | 0             | 0            | 0   | 0                | 0             | 0            | Topdress after each cutting            |
|                      | 100-190  | 200 | 150                           | 100           | $0^{2}$      | 200 | 150              | 100           | $0^{2}$      | Total nutrient recommended             |
|                      | 20-30    | 200 | 150                           | 100           | $0^{2}$      | 200 | 150              | 100           | $0^{2}$      | Broadcast and disk-in at fall planting |
| Overwinter           | 50-80    | 0   | 0                             | 0             | 0            | 0   | 0                | 0             | 0            | Topdress in late February when crop    |
| Overwillter          |          |     |                               |               |              |     |                  |               |              | begins to grow                         |
|                      | 30-40    | 0   | 0                             | 0             | 0            | 0   | 0                | 0             | 0            | Topdress in March                      |
|                      | 40-60    | 0   | 0                             | 0             | 0            | 0   | 0                | 0             | 0            | Topdress for second cutting            |

<sup>&</sup>lt;sup>1</sup>Apply 20-30 lb/A of sulfur (S) for most soils. <sup>2</sup>In VA, crop replacement values of 50 lb/A of P<sub>2</sub>O<sub>5</sub> and 50 lb/A of K<sub>2</sub>O are recommended on soils testing Very High.

**Seed Treatment** Use treated seed. See Disease Control below for more information.

#### Seeding

**Dates:** *Spring*: March 12 to April 20 (harvest May 20 to June 7). *Fall*: August 10-31 (harvest September 25 to October 10). *Overwinter*: October 1-15 (harvest in the spring).

**Rates:** *Not clipped*: 10-14 lb/A. *Clipped*: 18-25 lb/A.

Spacing: Processing: rows on 12-inch centers. Market: rows on 12-inch centers. Planted on 6- and 8-row beds.

#### **Pre-harvest**

FOR FALL HARVEST ONLY. Apply 6.0 to 8.0 g/A (active ingredient) gibberellic acid to improve harvesting efficiency of semi-upright varieties and to increase yield under cool growing conditions. For best response, apply when daytime temperatures are 40-70°F (4-21°C) and when early morning dew is present on the crop. Apply by ground equipment in 20-50 gal of water/A, 12-18 days before each harvest. Wait until some regrowth has occurred before applying gibberellic acid to promote growth of a second or third cutting.

#### **Harvest and Post-Harvest Considerations**

For processing spinach, harvest plants before they are too large (or begin to bolt in spring plantings), usually when 16-17 inches tall. A second cut is made often in summer planted for fall harvest after suitable regrowth. The first cut is made 6-7 inches above the ground to eliminate as much stem, petiole and older leaves as possible for the whole leaf pack. Prior to the second cutting, small disks can be used to cut away yellow or old leaves and to remove some soil away from the crown to facilitate harvest. Depending on temperature and plant density, 3-4 weeks between the first and second cutting are needed to obtain adequate regrowth.

For fresh market spinach, plants should be dry prior to harvest to prevent petiole breakage. When harvesting by hand, cut leaves above the crown or soil line and bunch. Exclude yellow leaves and leaves that are dirty with soil. Bunched spinach must be handled very carefully to avoid breakage of plants or bunches during bunching, washing, and packaging. Spinach for bag mixes is usually hand harvested, but mechanical harvesters for this purpose are now available. Walk-behind harvesters are also available for smaller acreage growers.

Store spinach at 32°F (0°C) and 95-100% relative humidity. Spinach is very perishable and can be stored for only 10-14 days. Crushed ice should be used for rapid cooling and for removing the heat of respiration. Top ice, hydro-cooling and vacuum cooling are other satisfactory cooling methods.

Most spinach for fresh market is prepackaged in perforated plastic bags to reduce moisture loss and physical injury. Controlled atmospheres with 10-40% carbon dioxide and 10% oxygen retard yellowing and extend shelf life. Special guidance for handling cut spinach, particularly for the bagged salad market, has been developed due to elevated food safety concerns.

## **Weed Control**

# THE LABEL IS THE LAW-see the Pesticide Use Disclaimer on the first page of chapter F. Recommended Herbicides

- **1.** Identify the weeds in each field and select recommended herbicides. More information is available in the "Herbicide Effectiveness on Common Weeds in Vegetables" (Table E-3) in chapter E Pest Management.
- 2. Minimize herbicide resistance development. Identify the herbicide mode of action group number and follow recommended good management practices; bolded group numbers in tables below are herbicides at higher risk for selecting resistant weed populations. Include non-chemical weed control whenever possible.

| 1. Soil-Applied |                                    |              |                   |                        |            |            |  |  |  |  |
|-----------------|------------------------------------|--------------|-------------------|------------------------|------------|------------|--|--|--|--|
| Group           | Product Name<br>(*=Restricted Use) | Product Rate | Active Ingredient | Active Ingredient Rate | PHI<br>(d) | REI<br>(h) |  |  |  |  |
| 8               | Ro-Neet 6E                         | 4 pt/A       | cycloate          | 3 lb/A                 |            | 48         |  |  |  |  |
| - ,             |                                    | 1 1 0 11 11  |                   |                        |            |            |  |  |  |  |

-Pre-plant incorporated treatments; apply before seeding and incorporate into soil 2-3 inches, and incorporation should occur within a few hours of application. Delay planting 7-10 days may help reduce potential injury.

-Labeled for only specific states including DE, MD, NJ, PA, and VA (WV not included on label)

-Ro-Neet provides residual control for a short period of time (about 3 weeks). Only 1 application is allowed per crop cycle

15 Dual Magnum 7.62E 0.33 to 0.67 pt/A **s-metolachlor** 0.32 to 0.63 lb/A 50 24

- -A Special Local Needs Label 24(c) has been approved for the use of Dual Magnum 7.62E to control weeds in spinach in DE, NJ, and PA (expires NJ 1/30/2022; PA 4/28/2023). The use of Dual Magnum 7.62E is legal ONLY if a waiver of liability has been completed (see <a href="https://www.syngenta-us.com/labels/indemnified-label-login">www.syngenta-us.com/labels/indemnified-label-login</a>).
- -Apply as a preemergence treatment, **do not** incorporate.
- -Primarily controls annual grasses and certain broadleaf weeds. Dual will not control emerged weeds.
- -Note that the Dual rate labeled for spinach is lower than other crops; Dual will only provide a few weeks of control for select species at this low rate. Ratings in Table E-3 are based on higher use rates.
- -Apply to spinach accurately with a well calibrated sprayer. The margin of crop safety for Dual Magnum on spinach is narrow; rates higher than recommended for the soil type may result in crop injury. -Only 1 application per same season is allowed.

| 2. Postemergence |                                    |                                   |                   |                        |            |            |  |  |  |
|------------------|------------------------------------|-----------------------------------|-------------------|------------------------|------------|------------|--|--|--|
| Group            | Product Name<br>(*=Restricted Use) | Product Rate                      | Active Ingredient | Active Ingredient Rate | PHI<br>(d) | REI<br>(h) |  |  |  |
| 1                | Select 2EC<br>Select Max 0.97EC    | 6 to 8 fl oz/A<br>9 to 16 fl oz/A | clethodim         | 0.07 to 0.125 lb/A     | 14         | 24         |  |  |  |
|                  | Poast 1.5EC                        | 1 to 1.5 pt/A                     | sethoxydim        | 0.2 to 0.3 lb/A        | 15         | 12         |  |  |  |

<sup>2.</sup> Postemergence Select, Select Max, Poast - continued next page

#### 2. Postemergence Select, Select Max, Poast - continued

-Select 2EC: use crop oil concentrate (COC) at 1% v/v (1 gal/100 gal of spray solution).

Select Max: use nonionic surfactant (NIS) at 0.25% v/v (1 qt/100 gal of spray solution). Poast: use COC at 1.0% v/v.

- -The use of COC may increase the risk of crop injury when hot or humid conditions prevail. To reduce the risk of crop injury, omit additives or switch to NIS when grasses are small and soil moisture is adequate.
- -Use lower labeled rates for annual grass control and higher labeled rates for perennial grass control.
- -Yellow nutsedge, wild onion, wild garlic, and broadleaf weeds will not be controlled.
- -Controls many annual and certain perennial grasses, including annual bluegrass, but Poast is preferred for goosegrass control. For best results, treat annual grasses when they are actively growing and before tillers are present. Control may be reduced if grasses are large or under hot or dry weather conditions.
- -Repeated applications may be necessary to control certain perennial grasses. If repeat applications are necessary, allow 14 days between applications.
- -**Do not** tank mix with or apply within 2 to 3 days of any other pesticide, unless labeled, as this may increase the risk of crop injury or reduce the control of grasses. -Rainfastness is 1 h.
- **-Do not** apply more than 8 fl oz of Select 2EC in a single application and **do not** exceed 2 pt/A for the season; **do not** apply more than 16 fl oz of Select Max in a single application and **do not** exceed 4 pt/A for the season.

-Do not apply more than 1.5 pt/A Poast in a single application and do not exceed 3.5 pt/A for the season.

- -Apply to spinach in the 2 to 5-leaf stage
- -Stinger will control common cocklebur, groundsel, jimsonweed, prickly lettuce, pineappleweed, common ragweed, and legumes.
- -Some leaf curling may occur; as well as noticeably more upright leaf development, but does not affect yield or maturity
- -Use 2.0 to 4.0 fl oz/A to control annual weeds less than 2 inches tall; increase the rate to 4.0 to 8.0 fl oz/A to control larger annual weeds.
- -Spray additives are not needed or required by the label and are not recommended.
- -Observe crop rotation restrictions or injury may occur from herbicide carryover.

-Rainfastness is 6 h. Maximum use rate is 0.5 pt/A per season.

| 5 | Spin-Aid 1.3EC* | 3 to 6 pt/A | phenmedipham | 0.5 to 1 lb/A | 21 | 12 |
|---|-----------------|-------------|--------------|---------------|----|----|

#### -Labeled for processing spinach only.

- -Apply to spinach at the 4-true leaf stage or larger; spinach plants less than 4 to 6 true leaf may be injured from Spin-Aid
- -Do not apply if temperatures are over 75 F in order to reduce risk of crop injury.
- **-Do not** spray if dew is present on leaves.
- -For best results spray when weeds are at the 2 true leaf stage. The use of an 8002 flat fan nozzle or a comparable nozzle is suggested.
- -Rainfastness is 6 h. Split applications of Spin-Aid is allowed, but total rate of Spin-Aid rate is 6 pt/A per season.

| 3. Posth | 3. Postharvest                         |                                 |                   |                        |            |            |  |  |  |  |  |
|----------|--|---------------------------------|-------------------|------------------------|------------|------------|--|--|--|--|--|
| Group    | Product Name<br>(*=Restricted Use)     | Product Rate                    | Active Ingredient | Active Ingredient Rate | PHI<br>(d) | REI<br>(h) |  |  |  |  |  |
| 22       | Gramoxone SL 2.0*<br>Gramoxone SL 3.0* | 2.25 to 3 pt/A<br>1.5 to 2 pt/A | paraquat          | 0.56 to 0.75 lb/A      | 1          | 24         |  |  |  |  |  |

- -A Supplemental Label in DE for the use of both Gramoxone formulations for postharvest application to desiccate the crop.
- -Apply after the last harvest. Always include an adjuvant.
- -Spray coverage is essential for optimum effectiveness. See the label for additional information and warnings.
- -Rainfastness 30 min. A maximum of 2 applications for crop desiccation are allowed.
- -Restricted-use pesticide. Only certified applicators, who successfully complete the paraquat-specific training, can mix, load or apply paraquat. Application of paraquat "under the direct supervision" of a certified applicator is no longer allowed. Required training link (http://usparaquattraining.com); certified applicators must repeat training every three years.

# **Insect Control**

# THE LABEL IS THE LAW-see the Pesticide Use Disclaimer on the first page of chapter F. Recommended Insecticides

#### **Aphids**

Green peach aphid is the most common aphid on spinach. Populations can remain on spinach throughout the winter and their presence can be a contamination concern for leafy crops. Females fly to plants and produce numerous pale yellow or pink-colored young (nymphs). Large numbers of aphids can build up on the undersides of leaves, often following pyrethroid insecticide applications. Aphids are sucking insects and excrete a sugary, sticky substance (honeydew). Preserve natural enemies by using selective insecticides whenever possible. Spray coverage to the underside of the leaf is important; add a spreader-sticker to foliar sprays. (continued next page)

# F. Spinach

Aphids - continued

| Apply one of | of the following formulations      | :                             |  |         |            |           |
|--------------|------------------------------------|-------------------------------|--|---------|------------|-----------|
| Group        | Product Name<br>(*=Restricted Use) | Product Rate                  | Active Ingredient(s)                   | PHI (d) | REI<br>(h) | Bee<br>TR |
| 4A           | Neonicotinoid insecticides         | s registered for use on Spina | ch: see table at the end of Insect Cor | itrol.  | -          |           |
| 4C           | Closer SC                          | 1.5 to 2.0 fl oz/A            | sulfoxaflor                            | 3       | 12         | Н         |
| 4D           | Sivanto Prime or 200SL             | 21 to 28 fl oz/A              | flupyradifurone - soil                 | 21      | 4          | M         |
| 4D           | Sivanto Prime or 200SL             | 7 to 14 fl oz/A               | flupyradifurone - foliar               | 1       | 4          | M         |
| 9B           | Fulfill 50WDG                      | 2.75 oz/A                     | pymetrozine                            | 7       | 12         | L         |
| 9B           | PQZ                                | 2.4 to 3.2 fl oz/A            | pyrifluquinazon                        | 1       | 12         | L         |
| 9D           | Versys                             | 1.5 fl oz/A                   | afidopyropen                           | 0       | 12         | L         |
| 21A          | Torac                              | 17.0 to 21.0 fl oz/A          | tolfenpyrad                            | 1       | 12         | Н         |
| 23           | Movento                            | 4.0 to 5.0 fl oz/A            | spirotetramat                          | 3       | 24         | L         |
| 23 + 7C      | Senstar                            | 8.0 to 10.0 fl oz/A           | spirotetramat + pyriproxyfen           | 14      | 24         | L         |
| 28           | Exirel                             | 13.5 to 20.5 fl oz/A          | cyantraniliprole                       | 1       | 12         | Н         |
| 28           | Verimark                           | 6.75 to 13.5 fl oz/A          | cyantraniliprole                       | n/a     | 4          | Н         |
| 28           | Harvanta 50SL                      | 10.9 to 16.4 fl oz/A          | cyclaniliprole                         | 1       | 4          | Н         |
| 29           | Beleaf 50SG                        | 2.0 to 2.8 oz/A               | flonicamid                             | 0       | 12         | L         |

# **Cutworms** See also section E 3.1. Soil Pests - Detection and Control.

| Apply on | Apply one of the following formulations: |                      |                      |            |            |           |  |  |
|----------|--|----------------------|----------------------|------------|------------|-----------|--|--|
| Group    | Product Name<br>(*=Restricted Use)       | Product Rate         | Active Ingredient(s) | PHI<br>(d) | REI<br>(h) | Bee<br>TR |  |  |
| 1A       | Lannate LV*                              | 1.5 pt/A             | methomyl             | 7          | 48         | Н         |  |  |
| 1B       | Diazinon AG500*                          | 2.0 to 4.0 qt/A      | diazinon             | AP         | 72         | Н         |  |  |
| 3A       | Baythroid XL*                            | 0.8 to 1.6 fl oz/A   | beta-cyfluthrin      | 0          | 12         | Н         |  |  |
| 3A       | Mustang Maxx*                            | 2.24 to 4.00 fl oz/A | zeta-cypermethrin    | 1          | 12         | Н         |  |  |
| 3A       | Tombstone*, others                       | 0.8 to 1.6 fl oz/A   | cyfluthrin           | 0          | 12         | Н         |  |  |

**Leafminers** Serpentine leafminers can cause direct damage to spinach leaves affecting marketability.

| Apply o | ne of the following formul  | lations:             |                                       |     |              |     |  |
|---------|---|----------------------|---------------------------------------|-----|--------------|-----|--|
| Group   | Product Name  | Product Rate         | Active Ingredient(s)                  | PHI | REI          | Bee |  |
|         | (*=Restricted Use)  |                      |                                       | (d) | ( <b>h</b> ) | TR  |  |
| 4A      | A Neonicotinoid insecticides registered for use on Spinach: see table at the end of Insect Control. |                      |                                       |     |              |     |  |
| 5       | Entrust SC (OMRI)   | 6.0 to 10.0 fl oz/A  | spinosad                              | 1   | 4            | M   |  |
| 5       | Radiant SC  | 6.0 to 10.0 fl oz/A  | spinetoram                            | 1   | 4            | M   |  |
| 6       | Agri-Mek SC*  | 1.75 to 3.5 fl oz/A  | abamectin                             | 7   | 12           | Н   |  |
| 17      | Trigard 75WSP   | 2.66 oz/A            | cyromazine                            | 7   | 12           | Н   |  |
| 28      | Coragen 1.67SC  | 5.0 to 7.5 fl oz/A   | chlorantraniliprole - soil and foliar | 1   | 4            | L   |  |
| 28      | Exirel  | 13.5 to 20.5 fl oz/A | cyantraniliprole                      | 1   | 12           | Н   |  |
| 28      | Verimark  | 6.75 to 13.5 fl oz/A | cyantraniliprole                      | n/a | 4            | Н   |  |
| 28      | Harvanta 50SL   | 10.9 to 16.4 fl oz/A | cyclaniliprole                        | 1   | 4            | Н   |  |

Non-Lepidopteran Chewing Pests Including: Flea Beetles and Grasshoppers

| Apply one | e of the following formulation  | s:                   |                                |              |     |     |
|-----------|---|----------------------|--------------------------------|--------------|-----|-----|
| Group     | Product Name  | Product Rate         | Active Ingredient(s)           | PHI          | REI | Bee |
|           | (*=Restricted Use)  |                      |                                | ( <b>d</b> ) | (h) | TR  |
| 1A        | Sevin XLR Plus  | 0.5 to 1.0 qt/A      | carbaryl                       | 21           | 12  | Н   |
| 3A        | Baythroid XL*   | 1.6 to 2.4 fl oz/A   | beta-cyfluthrin                | 0            | 12  | Н   |
| 3A        | Mustang Maxx*   | 2.2 to 4.0 fl oz/A   | zeta-cypermethrin              | 1            | 12  | Н   |
| 3A        | Tombstone*, others  | 1.6 to 2.4 fl oz/A   | cyfluthrin                     | 0            | 12  | Н   |
| 3A + 4A   | Leverage 360*   | 3.0 fl oz/A          | imidacloprid + beta-cyfluthrin | 7            | 12  | Н   |
| 4A        | Neonicotinoid insecticides registered for use on Spinach: see table at the end of Insect Control. |                      |                                |              |     |     |
| 28        | Harvanta 50SL (FB only)   | 10.9 to 16.4 fl oz/A | cyclaniliprole                 | 1            | 4   | Н   |

**Spider Mites** 

| Apply o | Apply one of the following formulations:                         |  |  |     |     |    |  |  |
|---------|--|--|--|-----|-----|----|--|--|
| Group   | Group Product Name Product Rate Active Ingredient(s) PHI REI Bee |  |  |     |     |    |  |  |
|         | (*=Restricted Use)   |  |  | (d) | (h) | TR |  |  |
| 6       | 6 Agri-Mek SC* 1.75 to 3.5 fl oz/A abamectin 7 12 H              |  |  |     |     |    |  |  |

# "Worm Pests" Including: Beet Armyworms (BAW), Cabbage Loopers (CL), and Webworm Caterpillars can cause direct feeding damage thus there is low tolerance for their presence. Note: pyrethroid insecticides (Group 3A, in bold-face type) are not recommended for control of BAW due to resistance issues.

| Apply o | ne of the following formulation    | s:                   |   |         |            |           |
|---------|------------------------------------|----------------------|---|---------|------------|-----------|
| Group   | Product Name<br>(*=Restricted Use) | Product Rate         | Active Ingredient(s)                      | PHI (d) | REI<br>(h) | Bee<br>TR |
| 1A      | Lannate LV*                        | 1.5 to 3 pt/A        | methomyl - see label for PHI              | label   | 48         | Н         |
| 3A      | Baythroid XL*<br>(CL only)         | 1.6 to 2.4 fl oz/A   | beta-cyfluthrin - not recommended for BAW | 0       | 12         | Н         |
| 3A      | Tombstone*, others<br>(CL only)    | 1.6 to 2.4 fl oz/A   | cyfluthrin - not recommended for BAW      | 0       | 12         | Н         |
| 5       | Entrust SC (OMRI)                  | 4.0 to 8.0 fl oz/A   | spinosad                                  | 1       | 4          | M         |
| 5       | Radiant SC                         | 5.0 to 10.0 fl oz/A  | spinetoram                                | 1       | 4          | M         |
| 6       | Proclaim 5SG*                      | 3.2 to 4.8 oz/A      | emamectin benzoate                        | 7       | 12         | Н         |
| 11A     | Dipel DF, others (OMRI)            | 0.5 to 2.0 lb/A      | Bacillus thuringiensis kurstaki           | 0       | 4          | N         |
| 11A     | XenTari (OMRI)                     | 0.5 to 1.5 lb/A      | Bacillus thuringiensis aizawai            | 0       | 4          | N         |
| 18      | Intrepid 2F                        | 4.0 to 10.0 fl oz/A  | methoxyfenozide                           | 1       | 4          | L         |
| 22      | Avaunt 30WDG, Avaunt eVo           | 3.5 oz/A             | indoxacarb                                | 3       | 12         | Н         |
| 28      | Coragen 1.67SC                     | 3.5 to 7.5 fl oz/A   | chlorantraniliprole                       | 1       | 4          | L         |
| 28      | Exirel                             | 10.0 to 17.0 fl oz/A | cyantraniliprole                          | 1       | 12         | Н         |
| 28      | Verimark                           | 6.75 to 13.5 fl oz/A | cyantraniliprole                          | n/a     | 4          | Н         |
| 28      | Harvanta 50SL                      | 10.9 to 16.4 fl oz/A | cyclaniliprole                            | 1       | 4          | Н         |
| 28+4A   | Voliam Flexi                       | 4.0 to 7.0 oz/A      | chlorantraniliprole + thiamethoxam        | 7       | 12         | Н         |

| Group 4A Neon  | Group 4A Neonicotinoid Insecticides Registered for Use on Spinach |  |     |     |     |  |  |  |  |
|--|---|--|-----|-----|-----|--|--|--|--|
| Apply one of the following formulations (check if the product label lists the insect you intend to spray; the label is the law): |   |  |     |     |     |  |  |  |  |
| Product Name   | Product Rate  | Active Ingredient(s)                                 | PHI | REI | Bee |  |  |  |  |
| (*=Restricted Use)   |   |  | (d) | (h) | TR  |  |  |  |  |
| Admire Pro   | 1.3 fl oz/A   | imidacloprid - foliar                                | 7   | 12  | Н   |  |  |  |  |
| Admire Pro   | 4.4 to 12.5 fl oz/A   | imidacloprid - soil                                  | 21  | 12  | Н   |  |  |  |  |
| Assail 30SG  | 2.0 to 4.0 oz/A   | acetamiprid  | 7   | 12  | M   |  |  |  |  |
| Belay 2.13SC   | 9.0 to 12.0 fl oz/A   | clothianidin - soil                                  | 21  | 12  | Н   |  |  |  |  |
| Belay 2.13SC   | 3.0 to 4.0 fl oz/A  | clothianidin - foliar                                | 7   | 12  | Н   |  |  |  |  |
| Scorpion 35SL  | 9.0 to 10.5 fl oz/A   | dinotefuran - soil                                   | 21  | 12  | Н   |  |  |  |  |
| Scorpion 35SL  | 2.00 to 5.25 fl oz/A  | dinotefuran - foliar                                 | 7   | 12  | Н   |  |  |  |  |
| Venom 70SG   | 5.0 to 7.5 oz/A   | dinotefuran - soil                                   | 21  | 12  | Н   |  |  |  |  |
| Venom 70SG   | 1.0 to 3.0 oz/A   | dinotefuran - foliar                                 | 7   | 12  | Н   |  |  |  |  |
| Actara 25WDG   | 1.5 to 3.0 oz/A   | thiamethoxam   | 7   | 12  | Н   |  |  |  |  |
| Platinum 75SG  | 1.66 to 3.67 oz/A   | thiamethoxam   | 30  | 12  | Н   |  |  |  |  |
| Combo products conta   | Combo products containing a neonicotinoid                         |  |     |     |     |  |  |  |  |
| Durivo   | 10.0 to 13.0 fl oz/A  | thiamethoxam + chlorantraniliprole (Group 28) - soil | 30  | 12  | Н   |  |  |  |  |
| Voliam Flexi   | 4.0 to 7.0 oz/A   | thiamethoxam + chlorantraniliprole (Group 28)        | 7   | 12  | Н   |  |  |  |  |

# **Disease Control**

# THE LABEL IS THE LAW-see the Pesticide Use Disclaimer on the first page of chapter F. Recommended Fungicides

# **Seed Treatment**

| Code      | Product Name<br>(*=Restricted Use) | Product Rate                   | Active Ingredient(s) | PHI<br>(d) | REI<br>(h) | Bee<br>TR |
|-----------|------------------------------------|--------------------------------|----------------------|------------|------------|-----------|
| For Rhizo | ctonia and Fusarium Contro         | ol:                            |                      |            |            |           |
| 12        | Maxim 4FS                          | 0.08 to 0.16 fl oz/100 lb seed | fludioxonil          | n/a        | n/a        | L         |
| For Pythi | For Pythium Control:               |                                |                      |            |            |           |
| 4         | Apron XL                           | 0.16 to 0.64 fl oz/100 lb seed | mefenoxam            | n/a        | n/a        | N         |

### Damping-off caused Pythium and Rhizoctonia

| Code        | Product Name   | Product Rate                | Active Ingredient(s)                          | PHI       | REI  | Bee |  |  |
|-------------|--|-----------------------------|---|-----------|------|-----|--|--|
|             | (*=Restricted Use)   |                             |   | (d)       | (h)  | TR  |  |  |
| Apply one   | Apply one of the following pre-plant incorporated or as a soil surface spray after planting: |                             |   |           |      |     |  |  |
| For Pythi   | um root rot control  |                             |   |           |      |     |  |  |
| 4           | Ridomil Gold 4SL   | 1.0 to 2.0 pt/A             | mefenoxam                                     | 21        | 48   | N   |  |  |
| 4           | Ultra Flourish 2E  | 2.0 to 4.0 pt/A             | mefenoxam                                     | 21        | 48   | N   |  |  |
| 4           | MetaStar 2E AG   | 4.0 to 8.0 pt/A             | metalaxyl                                     | 21        | 48   | N   |  |  |
| 49 + 4      | Orondis Gold 1.67SC  | 4.8 to 9.6 fl oz/A          | oxathiapiprolin + mefenoxam                   | 1         | 4    |     |  |  |
| For Pythi   | For Pythium and Rhizoctonia root rot control   |                             |   |           |      |     |  |  |
| 4 + 11      | Uniform 3.66SE   | 0.34 fl oz/1000 ft row      | mefenoxam + azoxystrobin                      |           | 0    | N   |  |  |
| Application | on of mefenoxam or metalax   | yl at planting will also ho | elp control early-season White Rust infection | s in spin | ach. |     |  |  |

# **Bacterial and Fungal Diseases**

# Downy Mildew (Blue Mold) and White Rust

**Use resistant varieties** (see Recommended Varieties Table). Rotate away from spinach for at least 2 years. Do not plant spring crop near overwintered fields. The use of mefenoxam or metalaxyl at planting for damping-off control will provide early season control. Fungicides containing copper may cause phytotoxicity.

**Shank application:** mefenoxam (0.25 pt/A Ridomil Gold 4SL or 0.5 pt/A Ultra Flourish 2E) or metalaxyl (1.0 pt/A MetaStar 2E AG) may be shanked in 21 days after planting or after first cutting. A second shanked application may be made 21 days later or after the second cutting.

**Foliage Application**: Beginning 2-3 weeks after emergence (or prior to symptom development), rotate one of the following fungicides on a 7 to 10-day schedule (do not apply if temperature is 90°F/32°C or above):

| Code       | Product Name   | Product Rate            | Active Ingredient(s)                        | PHI     | REI      | Bee    |  |
|------------|--|-------------------------|---|---------|----------|--------|--|
|            | (*=Restricted Use)   |                         |   | (d)     | (h)      | TR     |  |
| Beginning  | 2-3 weeks after emergence (or p                                  | rior to symptom develop | ment), rotate the following fungicides on a | 7 to 10 | -day scl | nedule |  |
| as long as | weather conditions favor diseas                                  | e development:          |   |         |          |        |  |
| 4 + M01    | Ridomil Gold Copper 65WP   | 2.5 lb/A                | mefenoxam + copper                          | 21      | 48       | N      |  |
| With one   | With one of the following FRAC code 11 fungicides <sup>1</sup> : |                         |   |         |          |        |  |
| 11         | Reason 500SC   | 5.5 to 8.2 fl oz/A      | fenamidone                                  | 2       | 12       |        |  |
| 11 + 27    | Tanos 50DF   | 8.0 to 10.0 oz/A        | famoxadone + cymoxanil                      | 1       | 12       |        |  |
| Or with o  | ne of the following fungicides:                                  |                         |   |         |          |        |  |
| 21         | Ranman 400SC   | 2.75 fl oz/A            | cyazofamid                                  | 0       | 12       | L      |  |
| 40         | Revus 2.08F  | 8.0 fl oz/A             | mandipropamid                               | 1       | 4        |        |  |
| 43         | Presidio 4SC   | 4.0 fl oz/A             | fluopicolide                                | 2       | 12       | L      |  |
| 45 + 40    | Zampro 525SC   | 14.0 fl oz/A            | ametoctradin + dimethomorph                 | 0       | 12       |        |  |
| P07        | Aliette 80WDG  | 3.0 lb/A                | fosetyl-Al                                  | 3       | 12       | N      |  |

<sup>&</sup>lt;sup>1</sup>FRAC code 11 fungicides such as Reason and Tanos should not be applied more than twice before switching to a fungicide with a different mode of action.

# **Leaf Spots and Anthracnose**

These diseases can be prevalent in overwintered spinach and during periods between second and third cuttings. Apply one of the following as soon as symptoms appear in the spring or shortly after cutting and repeat every 7 to 10 days as long as conditions favor disease development.

| Recomn  | nended Fungicides            |                     |                               |     |     |     |  |
|---|------------------------------|---------------------|-------------------------------|-----|-----|-----|--|
| Code  | Product Name                 | Product Rate        | Active Ingredient(s)          | PHI | REI | Bee |  |
|   | (*=Restricted Use)           |                     |                               | (d) | (h) | TR  |  |
| Alternate one of the following fungicides if more than one application is needed: |                              |                     |                               |     |     |     |  |
| 7   | Fontelis 1.67SC              | 24.0 fl oz/A        | penthiopyrad                  | 3   | 12  | L   |  |
| 11  | Cabrio 20EG                  | 12.0 to 16.0 oz/A   | pyraclostrobin                | 0   | 12  | N   |  |
| Apply th  | ne following if only one app | lication is needed: | ·                             |     |     |     |  |
| 7 + 11  | Merivon 2.09SC               | 4.0 to 11.0 fl oz/A | fluxapyroxad + pyraclostrobin | 1   | 12  | N   |  |
| 7 + 12  | Miravis Prime                | 9.2 to 13.4 fl oz/A | pydiflumetofen + fludioxonil  | 0   | 12  |     |  |
| 9 + 12  | Switch 62.5WG                | 11.0 to 14.0 oz/A   | cyprodinil + fludioxonil      | 0   | 12  | L   |  |

#### **Viruses**

#### **Cucumber Mosaic Virus**

Use resistant varieties. See Recommended Varieties Table above.

# **Strawberries**

Note: "The Mid-Atlantic Berry Guide for Commercial Growers", a cooperative publication for PA, MD, NJ, DE, WV, and VA, provides additional information.

# **Annual Production System on Plastic Mulch ("Plasticulture")**

This system is recommended for DE, MD, NJ, VA, southeastern PA, and for trial in other areas of PA.

#### Recommended Varieties<sup>1</sup>

Each variety has susceptibilities and resistance to different diseases, and none are completely resistant to any disease. Be aware that AC Wendy and Flavorfest are especially susceptible to angular leaf spot, a bacterial disease. Galletta and Flavorfest are fairly resistant to Anthracnose Fruit Rot, while Camarosa, Chandler, and Ruby June are especially susceptible. Sweet Charlie and Flavorfest are very susceptible to Phytophthora diseases. Day-neutral varieties are susceptible to Anthracnose Fruit Rot and Powdery Mildew.

| Short Day<br>Early         | Short Day<br>Midseason                | Short Day<br>Late | Day-Neutral                 |
|----------------------------|---------------------------------------|-------------------|-----------------------------|
| AC Wendy                   | Benicia (coastal VA, shipping only)   | AC Valley Sunset  | Albion <sup>5</sup>         |
| Galletta                   | Camarosa <sup>3</sup> (shipping only) |                   | San Andreas <sup>5</sup>    |
| Ruby June (trial)          | Camino Real <sup>4</sup> (VA and DE)  |                   | Seascape                    |
| Sweet Charlie <sup>2</sup> | Chandler                              |                   | Sweet Ann <sup>6</sup> (VA) |
|                            | Flavorfest                            |                   |                             |
|                            | Rutgers Scarlet (trial)               |                   |                             |

<sup>&</sup>lt;sup>1</sup>Listed alphabetically within type. <sup>2</sup>Matures 7-10 days earlier than Chandler; recommended for trial in southern regions of MD. Plant only in areas with low risk of frost; may require overhead sprinkler for additional frost protection during bloom. <sup>3</sup>Must be fully red-ripe for flavor development. <sup>4</sup>Camino Real fruit tolerates high rainfall events well during harvest season over other varieties. <sup>5</sup>Produces light yields throughout the spring summer and fall resulting in moderate total yields for the season. <sup>6</sup>Suitable only for tunnel production as the fruit does not take rain conditions well during harvest season. Has produced low yields in PA.

#### **Recommended Nutrients Based on Soil Tests**

In addition to using the table below, check the suggestions on rate, timing, and placement of nutrients in your soil test report and chapter B Soil and Nutrient Management. Your state's soil test report recommendations supersede recommendations found below.

|                         |           | Soi                                  | l Phospl | norus Le | evel                    | So  | il Potas | sium Le | vel                        |   |
|-------------------------|-----------|--------------------------------------|----------|----------|-------------------------|-----|----------|---------|----------------------------|---|
|                         |           | Low                                  | Med      | High     | Very                    | Low | Med      | High    | Very                       |   |
|                         |           |                                      |          | (Opt)    | High                    |     |          | (Opt)   | High                       |   |
| Annual                  | N (lb/A)  | P <sub>2</sub> O <sub>5</sub> (lb/A) |          |          | K <sub>2</sub> O (lb/A) |     |          |         | Nutrient Timing and Method |   |
| System                  | 90-120    | 100                                  | 70       | 40       | $0-30^3$                | 165 | 115      | 65      | 0                          | Total nutrient recommended                |
| Strawberry <sup>1</sup> | 60-75     | 100                                  | 70       | 40       | $0-30^3$                | 165 | 115      | 65      | 0                          | Broadcast and disk-in                     |
| Strawberry              | $15-25^2$ | 0                                    | 0        | 0        | 0                       | 0   | 0        | 0       | 0                          | Inject through drip at first flowering    |
|                         |           |                                      |          |          |                         |     |          |         |                            | in spring                                 |
|                         | $15-25^2$ | 0                                    | 0        | 0        | 0                       | 0   | 0        | 0       | 0                          | Inject through drip at fruit enlargement, |
|                         |           |                                      |          |          |                         |     |          |         |                            | about 2 weeks after first flowering       |

For plasticulture, fertility rates are based on 5-ft row spacing. <sup>1</sup>Apply 1-2 lb/A of boron with broadcast fertilizer; see also Table B-7. in chapter B Soil and Nutrient Management. <sup>2</sup>If day-neutrals are being grown, see information under "Irrigation" instead of making applications at these timings. <sup>3</sup>Replacement value of 30 lb/A of P<sub>2</sub>O<sub>5</sub> is recommended in MD, DE, and VA on Very High P soils.

# **Background**

The annual plasticulture system has the potential for a higher profit than the conventional matted-row system. Establishment costs are higher, but production is earlier (when crop value is highest) and more efficient, commonly promoting larger berries. Start with small acreage and increase acreage as knowledge and experience with the system is gained. This is an integrated system, and all of the following components are important for maximizing production and efficiency.

#### **Site Selection**

Select fields with good surface and internal drainage, a southern exposure, and protection from westerly winds. If you are planning a pick-your-own operation, take into consideration that customers prefer plasticulture over matted

#### F. Strawberries

rows. In the case of new areas selected for strawberry production, it is advisable to learn about the history of the location, past crops, potential insects, disease, and weed pressure. The location must have enough available water for plant maintenance, and in some cases freeze protection.

### Plant Bed Preparation, Fumigation and Fertilization

Use soil test results to determine specific nutritional needs. It is unlikely that the soil will have enough nutrients to sustain a full production season. Apply 50-75 lb/A actual N, and  $P_2O_5$  and  $K_2O$  as indicated by soil test results. Apply 1-2 lb/A of boron unless soil test results indicate above-normal levels, and work into beds. Base additional  $P_2O_5$ ,  $K_2O$  and B application rates on soil test results. It is particularly important to adjust the soil pH to the 6-6.5 range, see section B 2. Liming Soils.

Prepare raised beds: 30 to 40 inches wide and 6 to 8 inches high on 5- to 6-ft row centers. Beds should be center-crowned and firm. Avoid using beds with flat tops. Planting beds with a trapezoidal shape would help the rainwater move to the aisles and away from the plants and fruits, reducing potential disease incidence. Depending on soil type, plant vigor, and plant tissue test results, inject an additional 30-50 lb/A of N through the drip system in the spring.

Many fumigants will provide weed control early in the season. This is especially important, as the plant canopy is still underdeveloped and there is little competition for light between the crop and the weeds. There are fewer options for late season weed control. For additional control of weeds that grow around plant holes, and for banded treatments between the mulched beds, see Weed Control below.

#### Choose from the following options for bed preparation, fumigation, and fertilization:

- **1.** Prepare soil, apply fertilizer, then apply fumigant. See section E 1.5. Soil Fumigation for fumigant choices, materials, rates, and precautions. Wait 20 days to allow the fumigant to act and disperse before transplanting.
- 2. Prepare raised beds as described above and apply 4.0 to 6.0 lb/A of Devrinol DF-XT to the surface of the bed and the area between beds. Lay drip irrigation and plastic mulch. Wait a few days before transplanting strawberry into the beds as Devrinol has potential to injure the strawberry plants.
- **3.** Apply fertilizer, prepare raised beds, and inject metam-sodium (Vapam HL) at 56.0 to 75.0 gal/A or 37.0 gal/mulched A. Immediately reshape beds (to form a firm, crowned bed) and apply 4.0 to 6.0 lb/A of Devrinol DF-XT to the surface of the bed and the area between beds, and lay drip irrigation and plastic mulch. Wait 20 days between fumigation and planting to allow the fumigant to act and to disperse.
- **4.** Apply fertilizer and prepare raised beds as described above. Apply 4.0 to 6.0 lb/A of Devrinol DF-XT to the surface of the bed. Apply drip irrigation and plastic mulch. Inject metam-sodium (Vapam HL) through the drip system at 37 gal/mulched A. Wait 20 days between fumigation and planting to allow the fumigant to act and to disperse.

#### **Plants and Planting**

Use plug transplants propagated from actively growing runner tips and produced in certified nurseries. Plugs can be purchased or produced if the selected cultivar does not have intellectual property protection. To produce plugs from runner tips, use a well-drained artificial mix containing 50% peatmoss and 50% horticultural vermiculite or perlite. A poorly drained growing medium promotes root diseases. Select runners with two to three fully functional leaves. Runner tips can be grown in 50-cell trails, with cylindrical or conical shape. Maintain adequate moisture on the growing media and leaves for the first two to three days. Fungal diseases are a common challenge with plug production, maintain a frequent scouting program for foliar and root diseases. Consult your Extension office for a list of nurseries that supply plugs and runner tips and/or directions for propagating from tips. The list of nurseries can be found at the Virginia Cooperative Extension publication titled "Shoppers Guide for Berry Plants in the Mid-Atlantic and the Carolinas" accessed the following link: https://resources.ext.vt.edu/contentdetail?contentid=1305

Plugs can be planted mechanically with a waterwheel-type planter; however, be careful to plant the crown of the transplant at soil level, as deep planting can promote decay and shallow planting can cause desiccation of the plant. Space plants 12 to 16 inches apart in each of the double rows in a staggered pattern. More space between plants will promote better wind flow between plants and near the fruits, promoting an environment with lower disease pressure. However, it will decrease overall production per area. If using double rows, space rows 12-18 inches apart; this requires a 36- to 40-inch wide bed. The 18-inch between-row spacing has produced high yields. In northern NJ and most of PA, plant in mid to late August. In southeastern PA, southern NJ, DE, MD and northern VA, plant in late August to mid-September for highest first-year yields. In southern and coastal VA, plant in late September.

Alternatively, dormant plants may be planted directly in the field with a tool that allows the roots to be inserted into the soil without digging a hole. Planting time varies from mid-June to mid-July. The roots of dormant plants may also be trimmed to allow planting in 32-cell trays, followed by growing the plants in the trays until planting at the usual time for plug plants.

#### **Irrigation**

At planting, overhead irrigation can be used to set the plants, and where conditions are warm, to cool plants and plastic and improve establishment. However, overhead irrigation will promote weeds in the aisles and increase potential for disease and should be avoided late in the day. Cooling from sprinkler irrigation occurs because of evaporation of the water from plant tissue and plastic mulch, absorbing approximately 15,309 calories per oz, as long as the air vapor pressure is lower than the saturated vapor pressure. For more information about strawberry transplant establishment, visit: Methods for strawberry transplant establishment in Florida, available for download at: https://edis.ifas.ufl.edu/publication/HS1376.

In cooler locations, plug transplants require little to no overhead irrigation for establishment. In the fall, irrigation through the drip system may promote plant growth before row covers are applied. In the spring, overhead mist irrigation may be required for frost and freeze protection. Farmers must be aware of the potential damage caused by overhead water as a freeze protection method. For each ounce of water turning from liquid to solid, approximately 80 calories are released, providing energy to maintain the plant tissues near or above 32°F. This is the reason why plants can survive these events as long as there is enough water reaching the foliage, and ice is formed. However, as the ice on top of the plants starts to melt next morning, evaporative cooling starts (same phenomenon as during plant establishment). The transition of the water from ice to liquid and then gas will absorb energy from the air and surrounding tissue, lowering the temperature below 32°F and potentially damaging the plants. Farmers must maintain the overhead system functioning until there is no more ice present on top of the plants.

Maintain adequate soil moisture in raised beds using frequent drip irrigation during the growing season. This is effective in increasing fruit size without wetting the fruit and increasing rots. Soil moisture sensors are a good option to maintain adequate moisture in the system without promoting deep water percolation and nutrient leaching.

When day-neutral varieties are being grown, apply 1 to 2 lb/A of N per week through the drip system if 60-75 lb of N were incorporated pre-plant. Nitrogen requirements will differ with variety and soil type. On heavier soils, 'Seascape' performs well with 1 to 2 lb/A of N per week while 'Albion' has shown a higher requirement, requiring 2 to 5 lb/A of N per week. Verify the planting's nutritional status through foliar analysis.

#### **Row Covers**

Floating row covers (FRC) are an essential part of plasticulture systems in the Mid-Atlantic to reduce the desiccating effects of winter winds, for frost and freeze protection during winter and early spring. A few studies have also found use of row covers in the late fall enhanced degree-day accumulation and produced an increase in yield. Ultraviolet light resistant covers, 1-1.4 oz/sq yd and 60-70% light transmission have been effective. If row covers are used for freeze protection, install FRC between October 15 and November 15, depending on location and planting date, if fall FRC deployment is desired. The use of row covers in the spring advances bloom and harvest; row covers can be kept on or removed depending on how early you want fruit, but be aware the earlier the plants bloom, the more likely it is that frost protection will be needed. Leaving the covers on too long in the spring may interfere with pollination, increase disease risk, and increase potential mite damage. Leave the covers at the edge of the field so plants can quickly be covered if there is a frost warning.

#### **Pest Control**

Use an effective disease control program. If there is a known risk for Phytophthora Crown Rot caused by *Phytophthora cactorum* on the newly set transplants, apply Ridomil Gold SL 1.0 pt/A through the trickle irrigation system 10 days after transplanting. **Do not exceed 3.0 pt/A per year**. During late summer and fall, insecticides and miticides should be applied to prevent aphids and mites from reaching damaging levels in the spring. After plants are established and just before covering plants with the floating row in the fall, apply a fungicide to control Leaf Spots. After covers are removed in the spring, maintain a good pest control program. Bloom sprays are important for control of both Botrytis Gray Mold and Anthracnose Fruit Rot (AFR). See the "Disease Control" and "Insect Control" sections below for materials and rates.

#### F. Strawberries

#### **Harvesting**

The harvest season lasts between 3 to 4 weeks. For local markets, harvest when fruit tips are red. Harvest with the plasticulture system begins earlier than harvest in the matted row system.

#### Renovation

Strawberries grown on plasticulture can be renovated in July and carried over for a second harvest year in cooler locations. This is not recommended in warmer locations such as Virginia, and regardless of location, winter injury is more likely to occur during the second winter. Disease and insect pressure is also likely to increase substantially. If renovation is to be undertaken, as may be desired in northern locations where fall growth was insufficient and first-year yields were low, mow tops with a rotary mower, leaving several leaves on the plant. For vigorous varieties and plantings that have thick foliage and numerous crowns (*e.g.*, Sonata), mowing, followed by crown thinning using an asparagus knife to cut away part of the plant or "breaking out" half of the plant by hand may be the most effective technique. After renovation, maintain adequate soil moisture, and insect and disease control. In early September, apply 60 lb/mulched A of N, P<sub>2</sub>O<sub>5</sub>, and K<sub>2</sub>O via drip irrigation and follow the same cultural practices as for a new planting.

Berry size is usually smaller than in the first harvest season. With careful management, marketable yields of renovated beds can be equal to or greater than yields in the first harvest season. Renovation is especially useful if the planting will be harvested as a Pick-Your-Own.

# **Matted Row Culture**

#### Recommended Varieties<sup>1</sup>

| Early                        | Mids                             | eason                | Late             |
|------------------------------|----------------------------------|----------------------|------------------|
| AC Wendy                     | Allstar (VR, RSR) <sup>2,3</sup> | Flavorfest           | AC Valley Sunset |
| Earliglow (RSR) <sup>2</sup> | Darselect <sup>4</sup>           | Honeoye <sup>5</sup> | Jewel            |

<sup>&</sup>lt;sup>1</sup>Listed alphabetically within type; <sup>2</sup>RSR=red stele resistant; VR=Verticillium Wilt resistant. <sup>3</sup>Susceptible to Angular Leaf Spot. <sup>4</sup>Susceptible to Anthracnose Fruit Rot and attractive to tarnished plant bug. <sup>5</sup>Becomes dark and soft under hot conditions and is not recommended for warmer locations.

#### **Recommended Nutrients Based on Soil Tests**

In addition to using the table below, check the suggestions on rate, timing, and placement of nutrients in your soil test report and chapter B Soil and Nutrient Management. Your state's soil test report recommendations and/or your farm's nutrient management plan supersede recommendations found below.

| Marin S number              |             |     |                               | horus Le      |              |     |                  | sium Le       |              |                                       |
|-----------------------------|-------------|-----|-------------------------------|---------------|--------------|-----|------------------|---------------|--------------|---------------------------------------|
| Matted<br>Row<br>Strawberry |             | Low | Med                           | High<br>(Opt) | Very<br>High | Low | Med              | High<br>(Opt) | Very<br>High |                                       |
| Strawberry                  | N (lb/A)    |     | P <sub>2</sub> O <sub>5</sub> | (lb/A)        |              |     | K <sub>2</sub> O | (lb/A)        |              | Nutrient Timing and Method            |
|                             | $110-150^2$ | 100 | 70                            | 40            |              | 165 | 115              | 65            | 0            | Total amount of nutrients recommended |
|                             | 30          | 100 | 70                            | 40            |              | 165 | 115              | 65            | 0            | Broadcast and disk-in deep            |
| New                         | 20-30       | 0   | 0                             | 0             |              | 0   | 0                | 0             | 0            | Sidedress 2 weeks after planting      |
| Plantings <sup>1</sup>      | 20-30       | 0   | 0                             | 0             |              | 0   | 0                | 0             | 0            | Sidedress when first runners start    |
| Tiantings                   | 30-40       | 0   | 0                             | 0             |              | 0   | 0                | 0             | 0            | Topdress in mid-August                |
|                             | $10-20^3$   | 0   | 0                             | 0             |              | 0   | 0                | 0             | 0            | Topdress in spring when plants begin  |
|                             |             |     |                               |               |              |     |                  |               |              | to grow                               |
|                             | 30          | 100 | 70                            | 40            |              | 165 | 115              | 65            | 0            | Topdress at renovation                |
| Established                 | 20-30       | 100 | 70                            | 40            |              | 165 | 115              | 65            | 0            | Topdress in Mid-August                |
| Plantings                   | 20-30       | 0   | 0                             | 0             |              | 0   | 0                | 0             | 0            | Topdress in spring when plants begin  |
|                             |             |     |                               |               |              |     |                  |               |              | to grow                               |

<sup>1</sup>For new plantings, apply 1-2 lb/A of boron (B) with broadcast fertilizer; see Table B-7. for more specific recommendations. Apply 20-30 lb/A of sulfur (S) for most soils. <sup>2</sup>Rates are appropriate for lighter soils and should be reduced by about 25% for heavier soils in northern locations. <sup>3</sup>On heavier soils in northern locations, omit this application unless rainfall has been excessive.

#### **Plants and Spacing**

Use certified dormant plants packed dry in polyliners. Plant virus-free plants as early in the spring as possible. Plant in rows approximately 4 ft apart with plants 18-30 inches apart in the row. Distance will depend on variety and soil type. The approximate number of plants needed at these spacings is between 4,400 and 7,300/A.

#### Renovation

Strawberry plantings must be renovated annually (immediately after harvest) to thin the plants, retain vigor, and maintain berry size in subsequent years. Follow the steps below:

- 1. Apply 2,4-D herbicide or another selective herbicide for broadleaf weed control. Wait 7-8 days for weeds to absorb the herbicide.
- 2. Mow off the leaves as close to the ground as possible without damaging the crowns.
- 3. Narrow row widths to 12 inches using a cultivator or rototiller. Allow ½-1 inch of soil to cover the crown.
- 4. Apply topdressing with N, P and K (preferably based on soil test results, or as indicated in the Recommended Nutrients table above).
- 5. Apply preemergent herbicides and irrigate to incorporate fertilizer and herbicide (see Weed Control).

# **Alternative Strawberry Production Systems**

#### **Low Tunnel Production**

Low tunnels are a relatively low-cost means for providing protection to plants and fruit. Specific keys to success include using thin plastic (1 to 1.5-mil) designed for low tunnel use so that the plastic can be pulled taut to avoid slippage and water collection on top of the plastic and attaching plastic securely. In general, yields are increased, and the percentage of marketable fruit increases as long as cover over the crop is maintained. Labor needs are increased per area, but not necessarily per unit of fruit obtained. This system probably has its greatest value for organic or low-spray growers and may be used with June-bearing or day-neutral cultivars. Additional information can be found in the "Low Tunnel Strawberry Production Guide" published by the University of New Hampshire and available for download online.

#### **High Tunnel Production: In-ground and Containerized**

High tunnel production is feasible within the region, particularly in cooler areas. Production is more likely to be profitable when day-neutral varieties are grown, as they can be grown as an annual crop, and harvested for five months or longer during the planting year. June-bearers may be grown in a plasticulture system within a tunnel; however, growers often find that there are more profitable uses for the space. Plants may be grown in-ground in a plasticulture system similarly to how the plants would be grown in the field. Be aware that strawberries are very salt-sensitive, so if salts have accumulated over time, or a crop that uses relatively high fertilizer rates such as tomatoes precedes the strawberries, the subsequent strawberry crop can be damaged. In these cases, salt levels can be decreased greatly by keeping the plastic off the tunnel over the winter in years when it is being replaced.

Strawberries may be grown in containers. In containerized production, growers are experiencing some success with day-neutral varieties, particularly 'Albion'. Keys to success include using containers that are at least 6 inches deep; using a media that has a good combination of water-holding capacity and drainage, such as a 2:1 peat:coarse perlite mix or another media with similar drainage characteristics; planting as early as possible to encourage early fruiting, and fertigating with an appropriate complete fertilizer constant-feed for your water type at 100 ppm N if growing 'Albion'. Other cultivars, particularly 'San Andreas' and 'Sweet Ann', appear to have a lower N requirement. Resist the urge to crowd plants and leave at least 1' between plants within the row, 2' between rows, and space to walk as plants should grow quite large. Powdery Mildew and two-spotted spider mites are two main issues to expect, though not everyone experiences difficulties with them. Be prepared to treat and/or release predatory mites.

#### **Greenhouse Production**

Recommendations for greenhouse strawberry production in the mid-Atlantic have not yet been developed; it is uncertain whether greenhouse strawberries can be grown profitably in this region at this time.

#### **Use of "Stackers" for Production**

Use of vertical potted systems for fruit production outdoors or in high tunnels in this region has been fraught with difficulty, in part because this type of production, which uses only natural sunlight, is better suited to lower latitudes of the country where the sun angle is higher, and more sunlight reaches the lower portions of the canopy. In our region, poor growth in lower levels of the stack often occurs due to excessive shading from nearby rows, which results in a decreased need for water in lower sections of the stack. This unevenness in watering requirements is

#### F. Strawberries

difficult to manage unless an extremely porous media is used, which then has its own set of challenges due to low water-holding capacity. This is a different situation from vertical production systems used in greenhouse production.

#### **Pollination** (see also section A12. Pollination).

Honey bees and wild bees are important for proper pollination and fruit set. Avoid applying insecticides to flowers or weeds in bloom, as pollinators may be adversely affected. If an insecticide must be applied during bloom, observe the precautions for use. Bee toxicity ratings for pesticides are available in the pesticide tables below.

# **Weed Control**

# THE LABEL IS THE LAW-see the Pesticide Use Disclaimer on the first page of chapter F. Recommended Herbicides

- 1. Identify the weeds in each field and select recommended herbicides. More information is available in the "Herbicide Effectiveness on Common Weeds in Vegetables" (Table E-3) in chapter E Pest Management.
- 2. Minimize herbicide resistance development. Identify the herbicide mode of action group number and follow recommended good management practices; **bolded group numbers in tables below are herbicides at higher risk for selecting resistant weed populations.** Include non-chemical weed control whenever possible.

| Group   | Product Name<br>(*=Restricted Use)   | Product Rate  | Active Ingredient   | Active Ingredient Rate   | PHI<br>(d)   | REI<br>(h)        |
|---|--|---|---|--|--|-------------------|
| 3   | Dacthal 6F<br>Dacthal W-75   | 8 to 12 pt/A<br>6.0 to 14 lb/A  | DCPA  | 6 to 9 lb/A  |  | 12                |
| -Dacthal includir   | will not control emerged w   | eeds; apply to weed-free so<br>s have been most consisten   | ils. Primarily controls annuate when used in fields with controls.  | ne after transplanting to weed-<br>al grasses and a few broadleaf vo<br>parse-textured soils low in organ<br>dressed on label.   | weeds,   |                   |
| 5   | Sinbar 80WDG   | 2 to 3 oz/A   | terbacil  | 0.1 to 0.15 lb/A   | 110  | 12                |
| applicat<br>may res<br>low in c<br>less that<br>unless t<br>-Data hat<br>3-week | tion, the spray must be folloultControls many annual organic matter and higher rain 0.5% organic matter. <b>Do r</b> the mixture is approved on the shown that more consisted intervals. Begin application | wed immediately by 0.5-1.0 broadleaf weeds but may be tess on fine-textured soils an test and surfactant, oil concerne Sinbar label. The test weed control and less cress 3-6 weeks after transplants | O" of irrigation or rainfall to be weak on pigweed species. It does not | rinse the foliage, or unaccepta<br>Use the lower rate on coarse-te<br>matter. <b>Do not</b> apply Sinbar the<br>dditive, or tank mix with any of<br>lb/A terbacil (1.0 oz/A Sinbar)<br>have 3 new full size trifoliate lower | ble crop<br>extured<br>o soils w<br>ther pest<br>is appli<br>eaves, bu | soils vith cicide |
| 15  | Devrinol 2-XT 2EC Devrinol DF-XT 50DF  | 8 qt/A<br>8 lb/A  | napropamide   | anless otherwise directed on the 4 lb/A  |  | 24                |

| -Labeled for pre-plant incorporated application with plastic mulch production; apply and uniformly incorporate to a depth of 2 inches. |
|--|
| -Bareground production: apply to weed-free soil immediately after transplanting. Activate with ½ inch sprinkler irrigation within 24 h |
| after application. Irrigation moves the herbicide into the soil and prevents breakdown of Devrinol by the sun.                         |
| Do not apply from bloom through harvest. Drimarily controls applyed grasses and suppresses or controls cartain applied broadless weeds |

 <sup>-</sup>Do not apply from bloom through harvest. Primarily controls annual grasses and suppresses or controls certain annual broadleaf weeds.
 -Maximum for Devrinol 2-XT 2EC: 8 qt/A per season. Maximum Devrinol DF-XT 50DF: 8 lb/A per season.

| 1.B. Ne | 1.B. New Planting: Postemergence   |                                   |                   |                        |         |            |  |  |  |  |  |
|---------|------------------------------------|-----------------------------------|-------------------|------------------------|---------|------------|--|--|--|--|--|
| Group   | Product Name<br>(*=Restricted Use) | Product Rate                      | Active Ingredient | Active Ingredient Rate | PHI (d) | REI<br>(h) |  |  |  |  |  |
| 1       | Select 2EC<br>Select Max 0.97EC    | 6 to 8 fl oz/A<br>9 to 16 fl oz/A | clethodim         | 0.07 to 0.125 lb/A     | 4       | 24         |  |  |  |  |  |
|         | Fusilade DX 2EC                    | 8 to 12 fl oz/A                   | fluazifop         | 0.125 to 0.188 lb/A    | 14      | 12         |  |  |  |  |  |
|         | Poast 1.5EC                        | 1 to 2 pt/A                       | sethoxydim        | 0.19 to 0.38 lb/A      | 7       | 12         |  |  |  |  |  |

-Select 2EC: use crop oil concentrate (COC) at 1% v/v (1 gal/100 gal of spray solution). Select Max: use nonionic surfactant (NIS) at 0.25% v/v (1 qt/100 gal of spray solution). Fusilade DX: use COC at 1.0% v/v or NIS at 0.25% v/v. Poast: use COC at 1.0% v/v.

<sup>-</sup>The use of COC may increase the risk of crop injury when hot or humid conditions prevail. To reduce the risk of crop injury, omit additives or switch to nonionic surfactant when grasses are small and soil moisture is adequate.

<sup>-</sup>Use lower labeled rates for annual grass control and higher labeled rates for perennial grass control.

<sup>-</sup>Yellow nutsedge, wild onion, wild garlic, and broadleaf weeds will not be controlled. Controls many annual and certain perennial

<sup>1.</sup>B. New Planting: Postemergence Select, Select Max, Fusilade, Poast - continued next page

110

#### 1.B. New Planting: Postemergence Select, Select Max, Fusilade, Poast - continued

Sinbar 80WDG

Devrinol 2-XT 2EC

Devrinol DF-XT 50DF

15

grasses, including annual bluegrass, but Poast is preferred for goosegrass control. For best results treat annual grasses when they are actively growing and before tillers are present. Control may be reduced if grasses are large or under hot or dry weather conditions.

-Repeated applications may be necessary to control certain perennial grasses. If repeat applications are necessary, allow 14 days between applications. Rainfastness is 1 h.

- **-Do not** tank mix with or apply within 2 to 3 days of any other pesticide, unless labeled, as this may increase the risk of crop injury or reduce the control of grasses.
- -Do not apply more than 8 fl oz of Select 2EC in a single application and do not exceed 32 fl oz/A for the season; do not apply more than 16 fl oz of Select Max in a single application and do not exceed 64 fl oz/A for the season.
- -Do not apply more than 16 fl oz/A of Fusilade DX in a single application and do not exceed 1 pt/A per year.
- -Do not apply more than 2.5 pt/A Poast in a single application and do not exceed 2.5 pt/A for the season.

2 to 6 oz/A

-Apply in late summer or early fall to control winter annual broadleaf weeds. If the crop is not dormant at the time of application, the spray must be followed immediately by 0.5-1.0 inches of irrigation or rainfall to rinse the strawberry foliage, or unacceptable crop injury may result. Controls many annual broadleaf weeds but may be weak on pigweed species.

**Terbacil** 

0.1 to 0.3 lb/A

4 lb/A

-Use the lower rate on coarse-textured soils low in organic matter and higher rates on fine-textured soils and on soils with high organic matter. **Do not** apply Sinbar to soils with less than 0.5% organic matter.

**-Do not** add surfactant, oil concentrate, or any other spray additive, or tank mix with any other pesticide unless the mixture is approved on the Sinbar label. Maximum Sinbar application per season: 8.0 oz/A, unless otherwise directed on the label.

| 1.C. Ne   | w Planting: Late Fall                   | Dormant  |                              |                               |           |            |
|-----------|---|--|------------------------------|-------------------------------|-----------|------------|
| Group     | Product Name<br>(*=Restricted Use)      | Product Rate   | Active Ingredient            | Active Ingredient Rate        | PHI (d)   | REI<br>(h) |
| 1         | Select 2EC                              | 6 to 8 fl oz/A   | clethodim                    | 0.07 to 0.13 lb/A             | 4         | 24         |
|           | Select Max 0.97EC                       | 9 to 16 fl oz/A  |                              |                               |           |            |
|           | Fusilade DX 2EC                         | 8 to 12 fl oz/A  | fluazifop                    | 0.125 to 0.188 lb/A           | 14        | 12         |
|           | Poast 1.5EC                             | 1 to 2 pt/A  | sethoxydim                   | 0.19 to 0.38 lb/A             | 7         | 12         |
| -See Sele | ct 2EC / Select Max 0.97EC              | / Fusilade 1.5EC / Poast 1.5                                   | EC in listing under "New P   | lanting-Postemergence"        |           |            |
| 3         | Dacthal 6F                              | 8 to 12 pt/A   | DCPA                         | 6 to 9 lb/A                   |           | 12         |
|           | Dacthal W-75                            | 6.0 to 14 lb/A   |                              |                               |           |            |
| Primaril  | y controls annual grasses and           | d repeat in early spring. Dac<br>d a few broadleaf weeds, incl | uding common purslane.       |                               |           |            |
|           |   | hen used in fields with coars                                  |                              | nic matter, and when the app  | lication  | 1S         |
|           | + · · · · · · · · · · · · · · · · · · · | aximum applications per sea                                    |                              | T 0.1 + 0.2 H /A              | 110       | 10         |
| 5         | Sinbar 80WDG                            | 2 to 4 oz/A  | Terbacil                     | 0.1 to 0.2 lb/A               | 110       | 12         |
|           |   | all to extend weed control th                                  |                              |                               |           |            |
|           | •                                       | species. Use the lower rate of                                 |                              | 2                             | rates or  | ı fine-    |
|           |   | organic matter. <b>Do not</b> apply                            |                              |                               |           |            |
| -Do not a | dd surfactant, oil concentrat           | e, or any other spray additive                                 | e, or tank mix with any othe | r pesticide unless the mixtur | e is appı | oved       |
| on the S  | inbar label. Maximum Sinba              | r application per season: 8.0                                  | oz/A, unless otherwise dire  | cted on the label.            |           |            |

| -Apply in late fall through early winter (not on frozen ground) or in early spring. Activate with ½ inch sprinkler irrigation within 24 h |
|---|
| after application. Irrigation moves the herbicide into the soil and prevents breakdown of Devrinol by the sun.                            |

napropamide

8 qt/A

8 lb/A

-Maximum for Devrinol 2-XT 2EC: 8 qt/A per season. Maximum Devrinol DF-XT 50DF: 8 fl oz/A per season.

| 2.A. Be   | aring Year: Late Win               | ter or Early Spring               |                             |                        |         |            |
|-----------|------------------------------------|-----------------------------------|-----------------------------|------------------------|---------|------------|
| Group     | Product Name<br>(*=Restricted Use) | Product Rate                      | Active Ingredient           | Active Ingredient Rate | PHI (d) | REI<br>(h) |
| 1         | Select 2EC<br>Select Max 0.97EC    | 6 to 8 fl oz/A<br>9 to 16 fl oz/A | clethodim                   | 0.07 to 0.125 lb/A     | 4       | 24         |
|           | Fusilade DX 2EC                    | 8 to 12 fl oz/A                   | fluazifop                   | 0.125 to 0.188 lb/A    | 14      | 12         |
|           | Poast 1.5EC                        | 1 to 2 pt/A                       | sethoxydim                  | 0.2 to 0.4 lb/A        | 7       | 12         |
| -See Sele | ct 2EC / Select Max 0.97EC         | 7 / Fusilade 1.5EC / Poast 1.5    | EC in listing under "New Pl | anting-Postemergence"  |         |            |
| 3         | Dacthal 6F<br>Dacthal W-75         | 8 to 12 pt/A<br>6.0 to 14 lb/A    | DCPA                        | 6 to 9 lb/A            |         | 12         |

<sup>-</sup>Apply anytime to weed-free soil in the early spring. **-Do not** apply after first bloom through harvest. Dacthal will not control emerged weeds; apply to weed-free soils. Primarily controls annual grasses and a few broadleaf weeds, including common purslane.

24

<sup>-</sup>Primarily controls annual grasses and suppresses or controls certain annual broadleaf weeds.

<sup>-</sup>Results have been most consistent when used in fields with coarse-textured soils low in organic matter, and when the application are followed by rainfall or irrigation. Maximum application per season not specified on label.

<sup>2.</sup>A. Bearing Year: Late Winter or Early Spring - continued next page

2.A. Bearing Year: Late Winter or Early Spring - continued

|  |  |  | 5 Team Bare miner of Bart   |            |
|--|--|--|---|------------|
| 1 to 1.5 lb/A 48   | 2,4-D amine  | 1 to 1.5 qt/A  | Weedar 64   | 4          |
| ormant.  | strawberries are dormant.  | nter or early spring when th   | established stands in late wi   | -Apply to  |
| er bud formation, resulting in distorted berries.  | s it may affect flower bud for   | gust and winter dormancy, a  | pply 2,4-D between mid-Au   | -Do not ap |
| if weeds.  | trols many broadleaf weeds.  | the crop is acceptable. Cor  | pply unless possible injury t   | -Do not ap |
| exceed 1.5 qt/A per application.   | ear is 1 and do not exceed 1.  | number of applications per y   | ness is 6 to 8 hMaximum   | -Rainfastn |
| 0.047 to 0.25 lb/A 30 12   | clopyralid   | 2 to 10.5 fl oz/A  | Stinger 3A  | 4          |
| er bud formation, resulting in distorted berries.<br>of weeds.<br>exceed 1.5 qt/A per application. | s it may affect flower bud for<br>trols many broadleaf weeds.<br>ear is 1 and <b>do not</b> exceed 1 | gust and winter dormancy, a<br>the crop is acceptable. Con<br>number of applications per y | pply 2,4-D between mid-Au<br>pply unless possible injury t<br>less is 6 to 8 hMaximum | -Do not ap |

- -A Special Local Needs Label 24(c) has been approved for the use of Stinger 3A to control broadleaf weeds in strawberries in NJ, MD, PA, and VA.
- -Apply in 1 or 2 applications. When 2 applications are used to control susceptible hard-to-kill perennial weeds, spray the first application at least 30 days before harvest and the second application at renovation, after harvest
- -Controls weeds in the Composite and Legume families, including annuals (galinsoga, ragweed species, common cocklebur, groundsel, pineappleweed, clover, and vetch) and perennials (Canada thistle, goldenrod species, aster species, and mugwort).
- -Use 2 to 4 fl oz/A to control annual weeds less than 2 inches tall. Increase the rate to 4 to 8 fl oz/A to control larger annual weeds. Apply the maximum rate of 10.5 fl oz/A (in 1 or split into 2 applications) to suppress or control perennial weeds.
- -Do not tank mix Stinger with other herbicides registered for use in strawberries. Do not use Stinger with surfactants.
- -Stinger is a postemergence herbicide with residual soil activity. Observe crop restrictions or injury may occur from carryover.

-Rainfastness is 6 h. Maximum Stinger application per year: 10.5 fl oz/A.

| 14 | Chateau 51WDG                | 3 oz/A                       | flumioxazin                    | 0.096 lb/A                   |         | 12   |
|----|------------------------------|------------------------------|--------------------------------|------------------------------|---------|------|
|    | established stands of matted | row strawberries in late wir | iter or early spring when stra | awberries are dormant, or as | a hoode | d or |

- -Apply to established stands of matted row strawberries in late winter or early spring when strawberries are dormant, or as a hooded or shielded spray between the rows of strawberries on plastic mulch before fruit set.
- -Controls many annual broadleaf weeds and suppresses or controls wild pansy.
- -Tank mix with 2,4-D to improve the spectrum of weeds controlled when treating dormant matted row strawberries, or tank mix with Gramoxone when applying a hooded or shielded spray between the rows of strawberries grown on plastic mulch. Crop oil concentrate at 1% v/v or nonionic surfactant at 0.25% v/v may be added to improve the control of emerged weeds but may also increase the risk of crop injury. Maximum for Chateau: 3 oz/A per application, 3 oz/A per season.

-Apply in late fall through early winter (not on frozen ground) or in early spring. **Do not** apply from bloom through harvest Activate with ½ inch sprinkler irrigation within 24 h after application. Irrigation moves the herbicide into the soil and prevents breakdown of Devrinol by the sun. Primarily controls annual grasses and suppresses or controls certain annual broadleaf weeds; will not control emerged weeds. Maximum for Devrinol 2-XT 2EC: 8 qt/A per season. Maximum Devrinol DF-XT 50DF: 8 fl oz/A per season.

| 2.B. Bea   | 2.B. Bearing Year: Renovation-Summer |                                   |                              |                        |         |            |  |  |  |  |  |
|------------|--------------------------------------|-----------------------------------|------------------------------|------------------------|---------|------------|--|--|--|--|--|
| Group      | Product Name<br>(*=Restricted Use)   | Product Rate                      | Active Ingredient            | Active Ingredient Rate | PHI (d) | REI<br>(h) |  |  |  |  |  |
| 1          | Select 2EC<br>Select Max 0.97EC      | 6 to 8 fl oz/A<br>9 to 16 fl oz/A | clethodim                    | 0.07 to 0.125 lb/A     | 4       | 24         |  |  |  |  |  |
|            | Fusilade DX 2EC                      | 8 to 12 fl oz/A                   | fluazifop                    | 0.125 to 0.188 lb/A    | 14      | 12         |  |  |  |  |  |
|            | Poast 1.5EC                          | 1 to 2 pt/A                       | sethoxydim                   | 0.2 to 0.4 lb/A        | 7       | 12         |  |  |  |  |  |
| -See Selec | t 2EC / Select Max 0.97EC            | / Fusilade 2EC / Poast 1.5E0      | C in listing under "New Plan | ting - Postemergence"  |         |            |  |  |  |  |  |
| 3          | Dacthal 6F<br>Dacthal W-75           | 8 to 12 pt/A<br>6.0 to 14 lb/A    | DCPA                         | 6 to 9 lb/A            |         | 12         |  |  |  |  |  |

- -Apply any time after harvest to weed-free soil. Dacthal will not control emerged weeds; apply to weed-free soils. Primarily controls annual grasses and a few broadleaf weeds, including common purslane.
- -Results have been most consistent when used in fields with coarse -textured soils low in organic matter, and when the application are followed by rainfall or irrigation. Maximum application not addressed on label

4 Weedar 64 1 to 1.5 qt/A **2,4-D amine** 1.0 to 1.5 lb/A -- 4

-**Do not** apply 2,4-D between mid-August and winter dormancy, as it may affect flower bud formation, resulting in distorted berries.

**-Do not** apply unless possible injury to the crop is acceptable. Controls many broadleaf weeds. Rainfastness is 6 to 8 h.

-Maximum number of applications per year is 1 and **do not** exceed 1.5 qt/A per application.

4 Stinger 3A 2 to 10.5 fl oz/A **clopyralid** 0.047 to 0.25 lb/A 30 12

- -A Special Local Needs Label 24(c) has been approved for the use of Stinger 3A to control broadleaf weeds in strawberries in NJ, MD, PA and VA. Apply in 1 or 2 applications. When 2 applications are used to control susceptible hard-to-kill perennial weeds, spray the first application at least 30 days before harvest and the second application at renovation, after harvest
- -Controls weeds in the Composite and Legume families, including annuals (galinsoga, ragweed species, common cocklebur, groundsel, pineappleweed, clover, and vetch) and perennials (Canada thistle, goldenrod species, aster species, and mugwort).
- -Use 2 to 4 fl oz/A to control annual weeds less than 2 inches tall. Increase the rate to 4 to 8 fl oz/A to control larger annual weeds. Apply the maximum rate of 10.5 fl oz/A (in 1 or split into 2 applications) to suppress or control perennial weeds.
- -Do not tank mix Stinger with other herbicides registered for use in strawberries. Do not use Stinger with surfactants.
- -Stinger is a postemergence herbicide with residual soil activity. Observe crop restrictions or injury may occur from carryover. -Rainfastness is 6 h. Maximum Stinger application per year: 10.5 fl oz/A.
- 2.B. Bearing Year: Renovation-Summer continued next page

2.B. Bearing Year: Renovation-Summer - continued

| 5  | Sinbar 80WDG  | 4 to 8 oz/A                    | terbacil                     | 0.2 to 0.4 lb/A              | 110       | 12   |  |  |  |
|--|---|--------------------------------|------------------------------|------------------------------|-----------|------|--|--|--|
| -Apply at postharvest renovation after old leaves have been removed but before new growth beginsControls many annual broadleaf |   |                                |                              |                              |           |      |  |  |  |
|  | weeds but may be weak on pigweed species. Use the lower rate on coarse-textured soils low in organic matter and higher rates on fine- |                                |                              |                              |           |      |  |  |  |
|  |   | organic matter. Do not apply   |                              |                              |           |      |  |  |  |
| -Do not ac   | ld surfactant, oil concentrate  | e, or any other spray additive | , or tank mix with any other | pesticide unless the mixture | e is appr | oved |  |  |  |
| on the Si  | ıbar label. Maximum Sinbaı  | application per season: 8.0    | oz/A, unless otherwise direc | cted on the label.           |           |      |  |  |  |
| 22   | Gramoxone SL 2.0*   | 2 pt/A                         | paraquat                     | 0.5 lb/A                     | 21        | 24   |  |  |  |
|  | Gramoxone SL 3.0*   | 1.3 pt/A                       |                              |                              |           |      |  |  |  |

<sup>-</sup>Apply as a directed shielded spray to control emerged weeds between the rows after crop establishment. Add nonionic surfactant to be 0.25% of the spray solution (1.0 qt/100 gal of spray solution). **Do not** allow spray or spray drift to contact the crop (use shields) or injury may result. **Do not** exceed a spray pressure of 30 psi. See the label for additional information and warnings.

-Rainfastness 30 min. A maximum of 3 application per year are allowed.

-Restricted-use pesticide. Only certified applicators, who successfully complete the paraquat-specific training, can mix, load or apply paraquat. Application of paraquat "under the direct supervision" of a certified applicator is no longer allowed. Required training link (http://usparaquattraining.com); certified applicators must repeat training every three years.

| Group   | Product Name<br>(*=Restricted Use)   | Product Rate   | Active Ingredient  | Active Ingredient Rate   | PHI<br>(d)                  | REI                           |
|---|--|--|--|--|-----------------------------|-------------------------------|
| 1   | Select 2EC   | 6 to 8 fl oz/A   | clethodim  | 0.07 to 0.125 lb/A   | 4                           | 24                            |
|   | Select Max 0.97EC  | 9 to 16 fl oz/A  |  |  |                             |                               |
|   | Fusilade DX 2EC  | 8 to 12 fl oz/A  | fluazifop  | 0.125 to 0.188 lb/A  | 14                          | 12                            |
|   | Poast 1.5EC  | 1 to 2 pt/A  | sethoxydim   | 0.2 to 0.4 lb/A  | 7                           | 12                            |
| -See Sele   | ect 2EC / Select Max 0.97EC  | C / Fusilade 1.5EC / Poast 1.  | 5EC in listing under "New  | Planting - Postemergence"  |                             |                               |
| 3   | Dacthal 6F   | 8 to 12 pt/A   | DCPA   | 6 to 9 lb/A  |                             | 12                            |
|   | Dacthal W-75   | 6.0 to 14 lb/A   |  |  |                             |                               |
| -Dacthal  |  | eds; apply to weed-free soil   | s. Primarily controls annua  | n through harvest.<br>Il grasses and a few broadleaf p<br>parse -textured soils low in org   |                             | tter,                         |
| -Dacthal including  | will not control emerged we  | eds; apply to weed-free soil<br>have been most consistent  | s. Primarily controls annu-<br>when used in fields with c  | al grasses and a few broadleaf operse -textured soils low in org   |                             | tter,                         |
| -Dacthal including and whee 5 -Apply ju                               | will not control emerged we ag common purslane. Results en the application are followed Sinbar 80WDG ust prior to mulching in late:  | eds; apply to weed-free soil have been most consistent ed by rainfall or irrigation. N 4 to 8 oz/A fall to extend weed control t   | s. Primarily controls annually when used in fields with containing the Maximum application not a terbacil   | al grasses and a few broadleaf or brase -textured soils low in org ddressed on label.  0.2 to 0.4 lb/A ng spring. Controls many annu   | anic ma 110 tal broad       | 12<br>lleaf                   |
| -Daethal<br>including<br>and whee<br>5<br>-Apply ju<br>weeds b        | will not control emerged we ag common purslane. Results en the application are followed.  Sinbar 80WDG  ust prior to mulching in late to but may be weak on pigweed.   | eds; apply to weed-free soils have been most consistent ed by rainfall or irrigation. Market 4 to 8 oz/A fall to extend weed control to species. Use the lower rate  | s. Primarily controls annually when used in fields with control and a second sec   | al grasses and a few broadleaf or brase -textured soils low in orgun ddressed on label.  0.2 to 0.4 lb/A  ng spring. Controls many annuw in organic matter and higher  | anic ma                     | 12<br>lleaf                   |
| -Dacthal including and whee 5 -Apply just weeds be textured -Do not a | will not control emerged we ag common purslane. Results en the application are followed.  Sinbar 80WDG aust prior to mulching in late out may be weak on pigweed al soils and on soils with high add surfactant, oil concentra   | eds; apply to weed-free soils have been most consistent ed by rainfall or irrigation. Note to 8 oz/A fall to extend weed control to species. Use the lower rate organic matter. <b>Do not</b> apple, or any other spray addition             | s. Primarily controls annument when used in fields with containing the second s | al grasses and a few broadleaf or barse -textured soils low in orgodoressed on label.  0.2 to 0.4 lb/A ng spring. Controls many annuw in organic matter and higher than 0.5% organic matter. her pesticide unless the mixtur | 110<br>al broad<br>rates or | 12<br>lleaf<br>in fine-       |
| -Dacthal including and whee 5 -Apply juweeds by textured on the S     | will not control emerged we ag common purslane. Results en the application are followed Sinbar 80WDG ust prior to mulching in late but may be weak on pigweed a soils and on soils with high add surfactant, oil concentration in the surfactant of th | eds; apply to weed-free soils have been most consistent ed by rainfall or irrigation. May be a very large of the species. We the lower rate organic matter. <b>Do not</b> applie, or any other spray additional rapplication per season: 8.6 | s. Primarily controls annument when used in fields with containing the second s | al grasses and a few broadleaf or barse -textured soils low in orgodoressed on label.  0.2 to 0.4 lb/A ng spring. Controls many annuw in organic matter and higher than 0.5% organic matter. her pesticide unless the mixtur | 110<br>al broad<br>rates or | 12<br>lleaf<br>fine-<br>roved |
| -Dacthal including and whee 5 -Apply just weeds be textured -Do not a | will not control emerged we ag common purslane. Results en the application are followed.  Sinbar 80WDG aust prior to mulching in late out may be weak on pigweed al soils and on soils with high add surfactant, oil concentra   | eds; apply to weed-free soils have been most consistent ed by rainfall or irrigation. Note to 8 oz/A fall to extend weed control to species. Use the lower rate organic matter. <b>Do not</b> apple, or any other spray addition             | s. Primarily controls annument when used in fields with containing the second s | al grasses and a few broadleaf or barse -textured soils low in orgodoressed on label.  0.2 to 0.4 lb/A ng spring. Controls many annuw in organic matter and higher than 0.5% organic matter. her pesticide unless the mixtur | 110<br>al broad<br>rates or | 12<br>lleaf<br>infine-        |

|   | -            | ut limited local data are available; and/or are labeled but not |  |  |  |  |  |  |  |
|---|--------------|---|--|--|--|--|--|--|--|
| recommended in our region due to potential crop injury concerns.  Group Product Name (*=Restricted Use) Active Ingredient |              |   |  |  |  |  |  |  |  |
| 3   | Prowl H2O    | pendimethalin   |  |  |  |  |  |  |  |
| 14  | Ultra Blazer | acifluorfen   |  |  |  |  |  |  |  |
| 14  | Aim          | carfentrazone   |  |  |  |  |  |  |  |
| 1/1   | Spartan      |   |  |  |  |  |  |  |  |

-Maximum for Devrinol 2-XT 2EC: 8 qt/A per season. Maximum Devrinol DF-XT 50DF: 8 fl oz/A per season.

# **Insect Control**

# THE LABEL IS THE LAW-see the Pesticide Use Disclaimer on the first page of chapter F. Recommended Insecticides

**Aphids, Spittlebugs** Aphids can vector viruses into a planting, thus tolerance for this pest is low. Spittlebugs are primarily a nuisance for harvesters and are more common in weedy fields; thus, controlling weeds in the planting can help with minimizing this pest. (*continued next page*)

#### F. Strawberries

Aphids, Spittlebugs - continued

| Apply one | of the following formulations 10                    | days after new growt                 | h begins:                      |                       |         |            |           |
|-----------|---|--------------------------------------|--------------------------------|-----------------------|---------|------------|-----------|
| Group     | Product Name (*=Restricted Use)                     | Product Rate                         | Active Ingredient(s)           | Efficacy <sup>1</sup> | PHI (d) | REI<br>(h) | Bee<br>TR |
| 1B        | Malathion 57EC                                      | 1.5 to 3.0 pt/A                      | malathion                      | +++                   | 3       | 12         | Н         |
| 3A        | Brigade WSB*  | 6.4 to 32 oz/A                       | bifenthrin                     | +++                   | 0       | 12         | Н         |
| 3A        | Danitol 2.4EC* (spittlebugs)                        | 10.67 fl oz/A                        | fenpropathrin                  | ++                    | 2       | 24         | Н         |
| 3A        | PyGanic EC 5.0 II (OMRI)                            | 4.5 to 15.6 fl oz/A                  | pyrethrins                     | ++                    | 0       | 12         | Н         |
| 4A        | Assail 30SG   | 1.9 to 4.0 oz/A                      | acetamiprid                    | ++                    | 1       | 12         | M         |
| 4D        | Sivanto Prime (aphids)                              | 7.0 to 14.0 fl oz/A                  | flupyradifurone                | ?                     | 0       | 4          | M         |
| 15 + 4A   | Cormoran  | 9.0 to 12.0 fl oz/A                  | novaluron + acetamiprid        | ++                    | 1       | 12         | M         |
| 21A       | Apta (aphids)                                       | 27 fl oz/A                           | tolfenpyrad                    | ?                     | 1       | 12         | Н         |
| 29        | Beleaf 50SG (aphids)                                | 2.8 oz/A                             | flonicamid                     | ?                     | 0       | 12         | L         |
| UN        | M-Pede (OMRI)                                       | 1 - 2% v/v                           | potassium salts of fatty acids | +                     | 0       | 12         | L         |
| UN        | Azatin O, Aza-Direct,<br>Ecozin Plus, Neemix (OMRI) | Refer to individual labels for rates | azadirachtin                   | +, LD                 | 0       | 4          | L         |

 $<sup>1 + + + = \</sup>text{very good}$ ; + + = good; + = fair; + + = log; + = fair; + = log; + = log

### Cyclamen Mites see below, after Two-Spotted Spider Mites.

**Leafrollers** Leafrollers are a sporadic pest in most of the region. Treatment is usually not required.

| The follow | ving formulations are available.   | Apply one spray 10 d | lays after full bloom:    |                       |         |            |           |
|------------|------------------------------------|----------------------|---------------------------|-----------------------|---------|------------|-----------|
| Group      | Product Name<br>(*=Restricted Use) | Product Rate         | Active Ingredient(s)      | Efficacy <sup>1</sup> | PHI (d) | REI<br>(h) | Bee<br>TR |
| 3A         | Brigade WSB*                       | 6.4 to 32.0 oz/A     | bifenthrin                | ++                    | 0       | 12         | Н         |
| 3A         | PyGanic EC 5.0 II (OMRI)           | 4.5 to 15.6 fl oz/A  | pyrethrins                | ?                     | 0       | 12         | Н         |
| 4A         | Assail 30SG                        | 4.0 to 6.9 oz/A      | acetamiprid               | +                     | 1       | 12         | M         |
| 5          | Radiant SC                         | 6.0 to 10.0 fl oz/A  | spinetoram                | +++                   | 1       | 4          | M         |
| 21A        | Apta                               | 27 fl oz/A           | tolfenpyrad               | ?                     | 1       | 12         | Н         |
| 5          | Entrust SC (OMRI)                  | 4.0 to 6.0 fl oz/A   | spinosad                  | +++                   | 1       | 4          | M         |
| 11A        | Dipel DF (OMRI)                    | 0.5 to 2.0 lb/A      | B.t. var. kurstaki        | ++                    | 0       | 4          | N         |
| UN         | Azatin O, Aza-Direct, Ecozin       | Refer to individual  | azadirachtin              | +, LD                 | 0       | 4          | L         |
|            | Plus, Neemix (OMRI)                | labels for rates     |                           |                       |         |            | ļ         |
| UN+3A      | Azera (OMRI)                       | 2.0 to 3.0 pt/A      | azadirachtin + pyrethrins | +, LD                 | 0       | 12         | Н         |

 $<sup>1 + + + = \</sup>text{very good}; + + = \text{good}; + = \text{fair}; LD = \text{rating is based on limited data or results have not been consistent}; ? = \text{unknown}.$ 

# **Potato Leafhoppers**

Potato leafhoppers cause leaf yellowing and distortion. There are no effective cultural controls, though damage may be worse after neighboring fields or weedy patches are mowed as leafhoppers will move to strawberry plants.

| Apply on | e of the following formulations:                    |                                      |                                    |                       |         |            |           |
|----------|---|--------------------------------------|------------------------------------|-----------------------|---------|------------|-----------|
| Group    | Product Name<br>(*=Restricted Use)                  | Product Rate                         | Active Ingredient(s)               | Efficacy <sup>1</sup> | PHI (d) | REI<br>(h) | Bee<br>TR |
| 1B       | Malathion 57EC                                      | 1.5 to 3.0 pt/A                      | malathion                          | ++                    | 3       | 12         | Н         |
| 3A       | Danitol 2.4EC*                                      | 16.0 to 21.3 fl oz/A                 | fenpropathrin                      | ++                    | 2       | 24         | Н         |
| 3A       | PyGanic EC 5.0 II (OMRI)                            | 4.5 to 15.6 fl oz/A                  | pyrethrins                         | +                     | 0       | 12         | Н         |
| 4A       | Actara 25WDG  | 1.5 to 3.0 oz/A                      | thiamethoxam                       | +++                   | 3       | 12         | Н         |
| 4A       | Assail 30SG   | 1.9 to 4.0 oz/A                      | acetamiprid                        | +++                   | 1       | 12         | M         |
| 4A + 28  | Voliam Flexi  | 2.0 to 4.0 oz/A                      | thiamethoxam + chlorantraniliprole | +++                   | 3       | 12         | Н         |
| 15 + 4A  | Cormoran  | 9.0 to 12.0 fl oz/A                  | novaluron + acetamiprid            | ++                    | 1       | 12         | M         |
| UN       | Azatin O, Aza-Direct, Ecozin<br>Plus, Neemix (OMRI) | Refer to individual labels for rates | azadirachtin                       | +, LD                 | 0       | 4          | L         |
| UN+3A    | Azera (OMRI)  | 2.0 to 3.0 pt/A                      | azadirachtin + pyrethrins          | +                     | 0       | 12         | Н         |

 $<sup>1 + + + = \</sup>text{very good}; + + = \text{good}; + = \text{fair}; LD = \text{rating is based on limited data or results have not been consistent}$ 

#### **Root Weevils**

Several species can damage strawberry plants; damage is often worst near wooded field edges. Generally, only problematic in matted-row plantings. Watch for characteristic leaf notching as a sign of active adults. Larvae should be targeted with a soil application in mid-summer. (*continued next page*)

Root Weevils - continued

| Apply on | e of the following formulations (no     | ote: foliar sprays targ | et adults, soil applications targe | t larvae):            |            |            |           |
|----------|---|-------------------------|------------------------------------|-----------------------|------------|------------|-----------|
| Group    | Product Name (*=Restricted Use)         | Product Rate            | Active Ingredient(s)               | Efficacy <sup>1</sup> | PHI<br>(d) | REI<br>(h) | Bee<br>TR |
| /        | /                                       | 644-                    |                                    | . 10                  | (u)        | (11)       | 11        |
| n/a      | Entomopathogenic nematodes <sup>2</sup> | see footnote            | see footnote                       | +, LD                 |            |            |           |
| 1B       | Malathion 57EC (adults)                 | 1.5 to 3.0 pt/A         | malathion                          | ?                     | 3          | 12         | H         |
| 3A       | Brigade WSB* (adults)                   | 8.0 to 32.0 oz/A        | bifenthrin                         | ++                    | 0          | 12         | Н         |
| 4A       | Actara 25WDG (adults, foliar)           | 4.0 oz/A                | thiamethoxam                       | ++                    | 3          | 12         | Н         |
| 4A       | Platinum 75SG (larvae, soil)            | 1.70 to 4.01 oz/A       | thiamethoxam                       | ++                    | 75         | 12         | Н         |

<sup>1+++ =</sup> very good; ++ = good; + = fair; LD = rating is based on limited data or results have not been consistent; ? = unknown.

**Sap Beetles** Sap beetles are attracted to ripe, decaying fruit and bore into berries. They are a nuisance, especially in Pick-Your- Own fields with rotting, over-ripe berries abound. Preventing the accumulation of decaying fruit on or between beds is one way of avoiding beetle buildup. Sprays may not reach adults which are protected under the berries. Sprays that target larvae should be applied when adults are first noticed. Low ratings are due to limitations in pest exposure to sprays and timing.

| Apply one | of the following formulations:                      |                                      |                         |                       |            |            |           |
|-----------|---|--------------------------------------|-------------------------|-----------------------|------------|------------|-----------|
| Group     | Product Name<br>(*=Restricted Use)                  | Product Rate                         | Active Ingredient(s)    | Efficacy <sup>1</sup> | PHI<br>(d) | REI<br>(h) | Bee<br>TR |
| 3A        | Brigade WSB* (adults)                               | 6.4 to 32.0 oz/A                     | bifenthrin              | +++                   | 0          | 12         | Н         |
| 3A        | Danitol 2.4EC* (adults)                             | 16.0 to 21.3 fl oz/A                 | fenpropathrin           | ++                    | 2          | 24         | Н         |
| 4A        | Assail 30SG (adults)                                | 4.0 to 6.9 oz/A                      | acetamiprid             | +                     | 1          | 12         | M         |
| 15 + 4A   | Cormoran (adults and larvae)                        | 12.0 fl oz/A                         | novaluron + acetamiprid | +                     | 1          | 12         | M         |
| 15        | Rimon 0.83EC (only affects larvae)                  | 6 to 12.0 fl oz/A                    | novaluron               | +                     | 1          | 12         | M         |
| UN        | Azatin O, Aza-Direct, Ecozin Plus,<br>Neemix (OMRI) | Refer to individual labels for rates | azadirachtin            | 0 to +                | 0          | 4          | L         |

 $<sup>1 + + + = \</sup>text{very good}$ ; + + = good; + = fair; LD = rating is based on limited data or results have not been consistent

**Slugs** Slugs prefer a cool, wet, dark environment, and mulch, weeds, and other plant trash in beds during a wet spring provide the perfect setting. Mulch removal and adequate weed control help reduce the slug population.

| Apply one | Apply one of the following formulations: |                   |                      |                       |         |            |           |  |
|-----------|--|-------------------|----------------------|-----------------------|---------|------------|-----------|--|
| Group     | Product Name<br>(*=Restricted Use)       | Product Rate      | Active Ingredient(s) | Efficacy <sup>1</sup> | PHI (d) | REI<br>(h) | Bee<br>TR |  |
| n/a       | Deadline Bullets                         | up to 25 lb/A     | metaldehyde          | +++                   | 0       | 12         | N         |  |
| n/a       | Sluggo (OMRI)                            | 20.0 to 44.0 lb/A | iron phosphate       | +++                   | 0       | 0          | N         |  |

 $<sup>\</sup>overline{\phantom{a}}$  +++ = very good; ++ = good; + = fair; LD = rating is based on limited data or results have not been consistent

**Spittlebugs** See Aphids, Spittlebugs above.

**Spotted Wing Drosophila** Mainly problematic on day-neutral strawberries during late summer and fall but can be an issue for very late cultivars of June-bearers. Choosing varieties and production methods that result in an early season harvest can help with avoiding this pest especially in cooler locations. Harvesting cleanly and frequently, and refrigerating the fruit right after harvest, can help with minimizing damage.

| ~       | of the following formulation       |                      | A 41 T 11 4()  | 1                     | DIII       | DET        | ъ.        |
|---------|------------------------------------|----------------------|--|-----------------------|------------|------------|-----------|
| Group   | Product Name<br>(*=Restricted Use) | Product Rate         | Active Ingredient(s)   | Efficacy <sup>1</sup> | PHI<br>(d) | REI<br>(h) | Bee<br>TR |
| 3A      | Danitol 2.4EC*                     | 16.0 fl oz/A         | fenpropathrin  | +++                   | 3          | 24         | Н         |
| 3A      | PyGanic EC 5.0 II<br>(OMRI)        | 4.5 to 15.6 fl oz/A  | pyrethrins   | +                     | 0          | 12         | Н         |
| 5       | Radiant SC                         | 6 to 10 fl oz/A      | spinetoram   | +++                   | 1          | 4          | M         |
| 15 + 4A | Cormoran                           | 12 fl oz/A           | novaluron + acetamiprid  | +++, LD               | 1          | 12         | M         |
| 28      | Exirel                             | 13.5 to 20.5 fl oz/A | cyantraniliprole   | +++                   | 1          | 12         | Н         |
| 28      | Verdepryn 100SL                    | 8.2 to 11.0 fl oz/A  | cyclaniliprole   | +++                   | 1          | 4          | Н         |
|         | Grandevo WDG (OMRI)                | 2 to 3 lb/A          | Chromobacterium subtsugae<br>strain PRAA4-1T and spent<br>fermentation media | +                     | 0          | 4          | Н         |

<sup>1+++ =</sup> very good; ++ = good; += fair; LD = rating is based on limited data or results have not been consistent

<sup>&</sup>lt;sup>2</sup>Entomopathogenic nematodes (use *Heterorhabditis bacteriophora*). Apply 1-2 billion/A during evening or early morning when soil temperatures are at or above 60°F (16°C), then irrigate them into the soil.

#### F. Strawberries

**Strawberry Rootworms** Adults are small brown beetles that hide quickly and feed at night. Watch for circular or oval holes in leaves and weak growth, which may indicate a high population. Insecticides applied in summer when new damage appears will assist in preventing egg-laying and subsequent root feeding by larvae. Broad-spectrum foliar insecticides are effective against adults.

# **Strawberry Bud Weevils (Strawberry Clippers)**

Generally, only problematic in older matted-row plantings near wooded areas where populations build over time.

| Apply on | e of the following formulations a                   | fter new growth starts               | and before fruit buds are v | risible. Repeat       | l0 days l | ater:      |           |
|----------|---|--------------------------------------|-----------------------------|-----------------------|-----------|------------|-----------|
| Group    | Product Name (*=Restricted Use)                     | Product Rate                         | Active Ingredient(s)        | Efficacy <sup>1</sup> | PHI (d)   | REI<br>(h) | Bee<br>TR |
| 3A       | Brigade WSB*  | 6.4 to 32 oz/A                       | bifenthrin                  | +++                   | 0         | 12         | Н         |
| 3A       | Danitol 2.4EC*                                      | 16.0 to 21.3 fl oz/A                 | fenpropathrin               | +++                   | 2         | 24         | Н         |
| 3A       | PyGanic EC 5.0 II (OMRI)                            | 4.5 to 15.6 fl oz/A                  | pyrethrins                  | ++                    | 0         | 12         | Н         |
| UN       | Azatin O, Aza-Direct, Ecozin<br>Plus, Neemix (OMRI) | Refer to individual labels for rates | azadirachtin                | +, LD                 | 0         | 4          | L         |

 $<sup>\</sup>overline{\phantom{a}}$  +++ = very good; ++ = good; + = fair; LD = rating is based on limited data or results have not been consistent

# **Tarnished Plant Bugs**

Damage from feeding causes a condition known as "button-berry" where the tip of the berry fails to expand, and seeds are concentrated. Damage is worse on mid to late season June-bearers, as a second generation emerges as these berries are forming and also on day-neutral varieties in summer and fall. Attracted to weeds and certain cultivars of strawberries. Populations may increase rapidly in strawberry fields if nearby vegetation is mowed. Keep nearby weeds under control and avoid mowing neareby vegetation during bloom and harvest.

| Apply one | of the following formulations:                      |                                      |                           |                       |         |            |           |
|-----------|---|--------------------------------------|---------------------------|-----------------------|---------|------------|-----------|
| Group     | Product Name<br>(*=Restricted Use)                  | Product Rate                         | Active Ingredient(s)      | Efficacy <sup>1</sup> | PHI (d) | REI<br>(h) | Bee<br>TR |
| 1B        | Malathion 57EC                                      | 1.5 to 3.0 pt/A                      | malathion                 | ++                    | 3       | 12         | Н         |
| 3A        | Brigade WSB*  | 6.4 to 32.0 oz/A                     | bifenthrin                | +++                   | 0       | 12         | Н         |
| 3A        | Danitol 2.4EC*                                      | 10.67 fl oz/A                        | fenpropathrin             | +++                   | 2       | 24         | Н         |
| 3A        | PyGanic EC 5.0 II (OMRI)                            | 4.5 to 15.6 fl oz/A                  | pyrethrins                | ++                    | 0       | 12         | Н         |
| 4A        | Assail 30SG   | 4.0 to 6.9 oz/A                      | acetamiprid               | ++                    | 1       | 12         | M         |
| 4C        | Transform WG  | 1.5 to 2.25 oz/A                     | sulfoxaflor               | ?                     | 1       | 24         | Н         |
| 4C        | Closer SC   | 2.75 to 4.5 oz/A                     | sulfoxaflor               | ?                     | 1       | 12         | Н         |
| 15 + 4A   | Cormoran  | 12.0 fl oz/A                         | novaluron + acetamiprid   | ++                    | 1       | 12         | M         |
| 21A       | Apta  | 27 fl oz/A                           | tolfenpyrad               | ?                     | 1       | 12         | Н         |
| 29        | Beleaf 50SG   | 2.8 oz/A                             | flonicamid                | ?                     | 0       | 12         | L         |
| UN        | Azatin O, Aza-Direct, Ecozin<br>Plus, Neemix (OMRI) | Refer to individual labels for rates | azadirachtin              | +                     | 0       | 4          | L         |
| UN+3A     | Azera (OMRI)  | 2.0 to 3.0 pt/A                      | azadirachtin + pyrethrins | +                     | 0       | 12         | Н         |

 $<sup>^{1}</sup>$ +++ = very good; ++ = good; += fair; LD = rating is based on limited data or results have not been consistent; ? = unknown.

**Thrips** cause bronzing of berries due to surface scarring of the fruit. May cause seeds to appear raised if the berry surface is sufficiently scarred. Avoid growing strawberries near greenhouses and flowering weeds where populations of thrips may be high.

| Apply one | of the following formulations:                      | •                                    |                           |                       |            |            |           |
|-----------|---|--------------------------------------|---------------------------|-----------------------|------------|------------|-----------|
| Group     | Product Name<br>(*=Restricted Use)                  | Product Rate                         | Active Ingredient(s)      | Efficacy <sup>1</sup> | PHI<br>(d) | REI<br>(h) | Bee<br>TR |
| 4A        | Assail 30SG   | 4.0 to 6.9 oz/A                      | acetamiprid               | ++                    | 1          | 12         | M         |
| 5         | Radiant SC  | 6.0 to 10.0 fl oz/A                  | spinetoram                | ++                    | 1          | 4          | M         |
| 15 + 4A   | Cormoran  | 12.0 fl oz/A                         | novaluron + acetamiprid   | ?                     | 1          | 12         | M         |
| 21A       | Apta  | 27 fl oz/A                           | tolfenpyrad               | ?                     | 1          | 12         | Н         |
| 5         | Entrust SC (OMRI)                                   | 4.0 to 6.0 fl oz/A                   | spinosad                  | ++                    | 1          | 4          | M         |
| UN        | Azatin O, Aza-Direct, Ecozin<br>Plus, Neemix (OMRI) | Refer to individual labels for rates | azadirachtin              | +, LD                 | 0          | 4          | L         |
| UN + 3A   | Azera (OMRI)  | 2.0 to 3.0 pt/A                      | azadirachtin + pyrethrins | +, LD                 | 0          | 12         | Н         |
| n/a       | Trilogy (OMRI)                                      | 1.0 to 2.0% solution                 | neem oil extract          | +, LD                 | 0          | 4          | M         |

<sup>&</sup>lt;sup>1</sup> +++ = very good; ++ = good; += fair; LD = rating is based on limited data or results have not been consistent; ? = unknown.

## **Two-Spotted Spider Mites (TSSM)**

Scout and especially watch for leaf stippling which is an indication of a high population. Populations can build under row covers over the winter, so a treatment before row covers are applied may be warranted if mites are present. Thorough under leaf spray coverage is necessary. For resistance management, alternate materials with different modes of action. Use of broad-spectrum insecticides can kill off natural predators resulting in flare-ups of pest mites. In situations where pesticides are only minimally used or avoided, releases of predatory mites can be effective if used before populations get out of hand.

| Apply or | ne of the following formulation        | s:                    |  |                       |         |            |           |
|----------|--|-----------------------|--|-----------------------|---------|------------|-----------|
| Group    | Product Name<br>(*=Restricted Use)     | Product Rate          | Active Ingredient(s)                     | Efficacy <sup>1</sup> | PHI (d) | REI<br>(h) | Bee<br>TR |
| 6        | Agri-Mek SC*                           | 3.5 fl oz/A           | abamectin                                | ++                    | 3       | 12         | Н         |
| 10A      | Savey 50DF (immatures)                 | 6.0 oz/A              | hexythiazox                              | +++2                  | 3       | 12         | L         |
| 10B      | Zeal Miticide <sup>1</sup> (immatures) | 2.0 to 3.0 oz/A       | etoxazole                                | +++2                  | 1       | 12         | L         |
| 20B      | Kanemite 15SC                          | 21.0 to 31.0 fl oz/A  | acequinocyl                              | ++                    | 1       | 12         | L         |
| 20D      | Acramite 50WS                          | 0.75 to 1.0 lb/A      | bifenazate                               | +++                   | 1       | 12         | M         |
| 21A      | Nexter                                 | 4.4 to 10.67 oz/A     | pyridaben                                | ?                     | 1       | 12         | Н         |
| 21A      | Portal                                 | 2.0 pt/A              | fenpyroximate                            | ++                    | 1       | 12         | L         |
| 23       | Oberon 2SC                             | 12.0 to 16.0 fl oz/A  | spiromesifen                             | ++                    | 3       | 12         | M         |
| 25       | Nealta                                 | 13.7 fl oz/A          | cyflumetofen                             | ?                     | 1       | 12         | L         |
| UN-E     | Organic JMS Stylet Oil<br>(OMRI)       | 3 qt/100 gal          | paraffinic oil                           | +                     | 0       | 4          | L         |
| UN       | M-Pede (OMRI)                          | 1 - 2% v/v            | potassium salts of fatty acids           | +                     | 0       | 12         | L         |
| n/a      | Ecotec Plus (OMRI)                     | 1.0 to 4.0 pt/100 gal | rosemary oil + geraniol + peppermint oil | +, LD                 | 0       | 0          | L         |

 $<sup>\</sup>overline{1}$  +++ = very good; ++ = good; + = fair; LD = rating is based on limited data or results have not been consistent; ? = unknown.

## **Cyclamen Mites**

Thorough coverage in the crown area is necessary. Sprays are best applied when foliage is minimal (early spring or renovation), and in high volumes of water. Predatory mites are effective if released when cyclamen mite populations are still low and confined to "hot spots", and before cool temperatures occur in Fall.

| Apply one | Apply one of the following formulations: |              |                      |                       |            |            |           |  |  |
|-----------|--|--------------|----------------------|-----------------------|------------|------------|-----------|--|--|
| Group     | Product Name<br>(*=Restricted Use)       | Product Rate | Active Ingredient(s) | Efficacy <sup>1</sup> | PHI<br>(d) | REI<br>(h) | Bee<br>TR |  |  |
| 6         | Agri-Mek SC*                             | 3.5 fl oz/A  | abamectin            | ++                    | 3          | 12         | Н         |  |  |
| 21A       | Portal                                   | 2.0 pt/A     | fenpyroximate        | ++                    | 1          | 12         | L         |  |  |

 $<sup>^{1}+++=</sup>$  very good; ++= good; += fair; LD= rating is based on limited data or results have not been consistent

# **Disease Control**

# THE LABEL IS THE LAW-see the Pesticide Use Disclaimer on the first page of chapter F. Recommended Fungicides

#### **Nematodes**

See sections E 1.5. Soil Fumigation and E 1.6. Nematode Control.

## **Dip Treatments for New Plantings**

Only use products registered as plant dips to control diseases just prior to planting. Root dip waste needs to be disposed of properly.

<u>For Phytophthora Crown and Root Rot management.</u> Treatment is most likely to be needed if planting Phytophthora-susceptible cultivars (Sweet Charlie or Flavorfest), especially if the field history includes strawberries. Avoid poorly-drained sites. Use one of the following and dip plants for 15 to 30 minutes, then plant as quickly as possible (within 24 hours). See individual diseases below for additional treatments that may be applied after planting and through harvest. (*continued next page*)

<sup>&</sup>lt;sup>2</sup> Effective on eggs and immature stages but has little effect on adults

#### F. Strawberries

For Phytophthora Crown and Root Rot management - continued

| FRAC | Product Name               | Rate (pre-plant dip) | Active Ingredient(s) | PHI | REI | Bee |
|------|----------------------------|----------------------|----------------------|-----|-----|-----|
| Code | (*=Restricted Use)         |                      |                      | (d) | (h) | TR  |
| P07  | Aliette 80WDG <sup>1</sup> | 2.5 lb/100 gal water | fosetyl-Al           | 0.5 | 24  | N   |
| P07  | ProPhyt                    | 2.0 pt/100 gal water | potassium phosphite  | 0   | 4   | N   |
| P07  | Phostrol                   | 2.5 pt/100 gal water | phosphite salts      | n/a | 4   | N   |

<sup>&</sup>lt;sup>1</sup>Not all products with this formulation are labeled for use on strawberries.

For Anthracnose Crown Rot (ACR) management. If planting susceptible cultivars (Chandler, Camarosa, others) that are known or strongly suspected to be infected, use one of the following as a dip and see sections below for additional treatments that may be used. Use these dip treatments only if necessary, as resistance is a concern, and yield reductions have been reported in some studies. Dip plants for 2 to 5 minutes, then plant as quickly as possible. Abound has been effective in the past, but about 40% of isolates of the Anthracnose-causing fungus exhibit resistance to category 11 fungicides. The dip treatment with Abound or Switch may also reduce the inoculum amount available to cause Anthracnose Fruit Rot (AFR) during fruit ripening. See individual diseases below for additional treatments that may be applied after planting and through harvest.

| FRAC   | Product Name       | Rate (pre-plant dip)        | Active Ingredient(s)     | PHI | REI | Bee |
|--------|--------------------|-----------------------------|--------------------------|-----|-----|-----|
| Code   | (*=Restricted Use) |                             |                          | (d) | (h) | TR  |
| 9 + 12 | Switch 62.5WG      | 5.0 to 8.0 oz/100 gal water | cyprodinil + fludioxonil | 0   | 12  | L   |
| 11     | Abound 2.08F       | 5.0 to 8.0 oz/100 gal water | azoxystrobin             | 0   | 4   | N   |

# **Bacterial and Fungal Diseases**

Diseases are categorized below by the location where symptoms are most commonly found and first noticed. However, many diseases affect more than one part of the plant; instances where this occurs are mentioned under individual diseases below.

#### Fruit Rots

#### **Anthracnose Fruit Rot** (*Colletotrichum acutatum*)

Anthracnose Fruit Rot, caused by *C. acutatum* mostly, has become a major disease in strawberries. Nursery transplants latently infected with *C. acutatum* are thought to be the primary source of inoculum. The pathogen is mainly dispersed by rain or water-splash. Any production systems such as tunnels that can keep the rain off the plants will certainly reduce disease incidence.

If plants are diagnosed with Anthracnose, fungicides need to be applied immediately. Keep in mind that FRAC 11 fungicides offer better efficacy for Anthracnose control in general than fungicides in other categories, however, resistance is a concern (frequency of resistance is about 30 to 50%). Note that control efficacy can be substantially reduced even when 5% of the isolates obtained from any given field are resistant. Captan and products containing fludioxonil (Switch or Miravis Prime) have good efficacy for use when resistance is suspected against FRAC 11 products. Thiram also offers some efficacy and may be useful early in the season. Certain FRAC code 3 fungicides containing difenoconazole (*e.g.*, Inspire) and propiconazole (*e.g.*, Tilt) are also effective. Be mindful that both Captan and Thiram are protectants and thus do not have any curative activities. Except for Captan or Thiram, do not apply the same fungicides more than 2 times in a row or in a season. Maintain continuous coverage of Captan or Thiram, and tank mix with a site-specific fungicide (such as Switch or Tilt) when disease pressure is high.

High risk can be estimated with weather-based models as recommended by the Strawberry Advisory System (http://agroclimate.org/tools/strawberry/) and NEWA (https://newa.cornell.edu/strawberry-diseases/): Note that any disease forecasting system requires on-site weather data to be most accurate and effective.

| Fungicide app  | Fungicide applications should be made in the spring from bloom through harvest at 7- to 10-day intervals. |                         |  |              |         |     |  |  |  |  |
|----------------|---|-------------------------|--|--------------|---------|-----|--|--|--|--|
| FRAC Code      | Product Name  | Product Rate            | Active Ingredient(s)                       | PHI          | REI     | Bee |  |  |  |  |
|                | (*=Restricted Use)  |                         |  | ( <b>d</b> ) | (h)     | TR  |  |  |  |  |
| Maintain con   | Maintain continuous coverage of Captan from bloom to harvest when disease pressure is moderate or high.   |                         |  |              |         |     |  |  |  |  |
| M04            | Captan 50W  | 6.0 lb/A                | captan                                     | 0            | 24      | N   |  |  |  |  |
| M04            | Captan 80WDG  | 3.7 lb/A                | captan                                     | 0            | 24      | N   |  |  |  |  |
| M04            | Captan Gold 4L  | 3.0 qt/A                | captan                                     | 0            | 24      | N   |  |  |  |  |
| M04+17         | Captevate 68WDG <sup>1</sup>  | 3.5 to 5.25 lb/A        | captan + fenhexamid                        | 0            | 24      | N   |  |  |  |  |
| M03            | Thiram SC   | 2.6 qt/A                | thiram                                     | 1            | 24      |     |  |  |  |  |
| Use the follow | ving fungicides when disease pre  | essure is high. Applica | tion with a tank-mix partner (captan or th | iram) r      | nay hel | p   |  |  |  |  |

Anthracnose Fruit Rot - continued next page

| with resistar | nce management. Do not apply t | he same FRAC code m  | ore than twice in a row or in a season | (e.g., Cabr | io and |   |
|---------------|--------------------------------|----------------------|--|-------------|--------|---|
| Pristine con  | tain the same FRAC code).      |                      |  |             |        |   |
| 3             | Tilt 3.6EC                     | 4.0 fl oz/A          | propiconazole                          | 0           | 24     | N |
| 3             | Inspire 2.08EC                 | 7.0 fl oz/A          | difenoconazole                         | 0           | 12     |   |
| 3 + 9         | Inspire Super 2.82EW           | 16.0 to 20.0 fl oz/A | difenoconazole + cyprodinil            | 0           | 12     |   |
| 3 + 11        | Quadris Top 1.67SC             | 12.0 to 14 fl oz/A   | difenoconazole + azoxystrobin          | 0           | 12     |   |
| 3 + 11        | Quilt Xcel 2.2SE               | 14.0 fl oz/A         | propiconazole + azoxystrobin           | 0           | 12     | N |
| 7 + 11        | Luna Sensation 4.25SC          | 4.0 to 7.6 fl oz/A   | fluopyram + trifloxystrobin            | 0           | 12     |   |
| 7 + 11        | Merivon Xemium                 | 5.5 to 8 fl oz/A     | fluxapyroxad + pyraclostrobin          | 0           | 12     | N |
| 7 + 11        | Pristine 38WG                  | 18.5 to 23.0 oz/A    | boscalid + pyraclostrobin              | 0           | 12     |   |
| 7 + 12        | Miravis Prime                  | 11.4 to 13.4 fl oz/A | pydiflumetofen + fludioxinil           | 0           | 12     |   |
| 9 + 12        | Switch 62.5WG                  | 11 to 14 oz/A        | cyprodinil + fludioxonil               | 0           | 12     | L |
| 11            | Abound 2.08F (and others)      | 6.0 to 15.5 fl oz/A  | azoxystrobin                           | 0           | 4      | N |
| 11            | Cabrio 20EG                    | 12 to 14 oz/A        | pyraclostrobin                         | 0           | 12     | N |
| 11            | Aftershock (and others)        | 2.0 to 5.7 fl oz/A   | fluoxastrobin                          | 1           | 12     |   |

<sup>&</sup>lt;sup>1</sup>Do not tank mix Captevate with Elevate. Captevate is no longer manufactured so supplies are limited.

## **Gray Mold (Botrytis Fruit Rot)**

Start spraying at 5-10% bloom, because most fruit infections occur through the flower. Repeat every 7-10 days. Spray less frequently during prolonged dry periods but spray every 5-7 days during very wet periods. Base resistance management on protectants captan and thiram and add in a site-specific fungicide (*e.g.*, Elevate or Switch) to the protectants when weather conditions turn favorable for disease. Except for Captan and Thiram, **do not** use the same FRAC code more than twice per season. FRAC 2 products (*e.g.*, Rovral) need to be applied before first fruiting flower and can only be applied once per season. Risk of resistance to FRAC 17 (Elevate) and 2 (*e.g.*, Rovral) is high. The active ingredient boscalid in Pristine fungicide has the least intrinsic activity compared with other fungicides within the FRAC 7 code. If a product like Pristine is used for Anthracnose Fruit Rot control, this can also reduce Gray Mold due to the presence of boscalid in it. High risk of Botrytis infection is estimated with weather-based models recommended by the Strawberry Advisory System

(http://agroclimate.org/tools/strawberry/) and NEWA (https://newa.cornell.edu/strawberry-diseases/).

| FRAC       | Product Name                           | Product Rate            | Active Ingredient(s)               | PHI          | REI          | Bee          |
|------------|--|-------------------------|------------------------------------|--------------|--------------|--------------|
| Code       | (*=Restricted Use)                     |                         | _                                  | ( <b>d</b> ) | ( <b>h</b> ) | TR           |
| Apply Ca   | ptan or Thiram solely when disease p   | ressure is low to mode  | rate. Captan is a better choice if | Anthra       | acnose       | is a concern |
| or is pres | ent.                                   |                         |                                    |              |              |              |
| M03        | Thiram SC                              | 2.5 qt/A                | thiram                             | 1            | 24           |              |
| M03        | Thiram Granuflo                        | 4.4 lb/A                | thiram                             | 3            | 24           |              |
| M04        | Captan 50W                             | 6.0 lb/A                | captan                             | 0            | 24           | N            |
| M04        | Captan 80WDG                           | 3.7 lb/A                | captan                             | 0            | 24           | N            |
| M04        | Captan 4L                              | 3.0 qt/A                | captan                             | 0            | 24           | N            |
| M04+17     | Captevate 68WDG <sup>1</sup>           | 3.5 to 5.25 lb/A        | captan + fenhexamid                | 0            | 24           | N            |
| Use the fo | ollowing fungicides when disease press | ure is high. Apply them | with a tank-mix partner (captan    | or thir      | am) m        | ay help with |
|            | e management. Do not apply the sam     | e FRAC code more tha    | nn twice in a row or in a season   | (e.g., C     | abrio a      | and Pristine |
| contain tl | ne same FRAC code).                    |                         |                                    |              |              |              |
| 2          | Meteor <sup>2</sup>                    | 1.5 to 2.0 pt/A         | iprodione                          | n/a          | 24           | N            |
| 2          | Nevado 4F <sup>2</sup>                 | 1.5 to 2.0 pt/A         | iprodione                          | n/a          | 24           | N            |
| 2          | Rovral 4F <sup>2</sup>                 | 1.5 to 2.0 pt/A         | iprodione                          | n/a          | 24           | N            |
| 7          | Fontelis 1.67SC                        | 16 to 24 fl oz/A        | penthiopyrad                       | 0            | 12           | L            |
| 7          | Kenja 400SC <sup>3</sup>               | 13.5 to 15.5 fl oz/A    | isofetamid                         | 0            | 12           |              |
| 7 + 9      | Luna Tranquility 4.16SC                | 16 to 27 fl oz/A        | fluopyram + pyrimethanil           | 1            | 12           |              |
| 7 + 11     | Luna Sensation 4.25SC                  | 6 to 7.6 fl oz/A        | fluopyram + trifloxystrobin        | 0            | 12           |              |
| 7 + 11     | Pristine 38WG                          | 18.5 to 23 fl oz/A      | boscalid + pyraclostrobin          | 0            | 12           | M            |
| 7 + 11     | Merivon Xemium                         | 8 to 11 fl oz/A         | fluxapyroxad + pyraclostrobin      | 0            | 12           | N            |
| 7 +12      | Miravis Prime                          | 9.1 to 13.4 fl oz/A     | pydiflumetofen + fludioxinil       | 0            | 12           |              |
| 9          | Scala 5SC                              | 18 fl oz/A, if alone    | pyrimethanil                       | 1            | 12           |              |
| 9 + 12     | Switch 62.5WG                          | 11 to 14 oz/A           | cyprodinil + fludioxonil           | 0            | 12           | L            |
| 17         | Elevate 50 WDG                         | 1.5 lb/A                | fenhexamid                         | 0            | 12           | N            |

<sup>&</sup>lt;sup>1</sup>Do not tank mix Captevate with Elevate. Captevate is no longer manufactured so supplies are limited. <sup>2</sup>Do not make more than 1 application/season. Do not apply these products after first fruiting flower. <sup>3</sup>Except for the varieties Clancy, Jewel, and L'Amour.

#### Root and Crown Rots

### **Anthracnose Crown Rot**

This disease is primarily caused by *C. gloeosporioides*, but the Fruit Rot pathogen *C. acutatum* can also cause the root and crown rot. This issue is problematic mainly in plasticulture plantings. *C. gloeosporioides* is sensitive to Topsin M (thiophanate methyl, FRAC 1), whereas *C. acutatum* is naturally insensitive to Topsin M. While Topsin M has some efficacy against Anthracnose Crown Rot, resistance has been found in *C. gloeosporioides* from strawberries. Upon the confirmation of the disease, plants may need to be treated every 7 to 10 days during fall and spring through foliar or drip application according to the label. Materials effective for Anthracnose Crown Rot, except for Topsin M, are largely the same as Anthracnose Fruit Rot, thus the foliar application made in spring for this disease will also cover the fruit rot. In general, pyraclostrobin containing products are more effective for Anthracnose Fruit Rot control than for Anthracnose Crown Rot. Do not apply the same FRAC code, except for captan and thiram, more than 2 times in a season for resistance management purposes. Removal of infected and dying plants in the field can also help.

| FRAC Code  | Product Name  | Product Rate   | Active Ingredient(s)  | PHI              | REI                        | Bee            |
|--|---|--|---|------------------|----------------------------|----------------|
|  | (*=Restricted Use)  |  |   | (d)              | (h)                        | TR             |
| Maintain continu                                 | ous coverage of Captan.   |  |   |                  |                            |                |
| M04  | Captan 50W  | 6.0 lb/A   | captan  | 0                | 24                         | N              |
| M04  | Captan 80WDG  | 3.7 lb/A   | captan  | 0                | 24                         | N              |
| M04  | Captan Gold 4L  | 3.0 qt/A   | captan  | 0                | 24                         | N              |
| M04+17   | Captevate 68WDG <sup>1</sup>  | 3.5 to 5.25 lb/A   | captan + fenhexamid   | 0                | 24                         | N              |
| Use the following                                | fungicides when disease pr  | essure is high. Applica  | tion with a tank-mix partner (captan o  | r thiram) r      | nay hel                    | p              |
|  |   |  |   |                  |                            |                |
| with resistance n                                | nanagement. Do not apply th   | ne same FRAC code me   | ore than twice in a row or in a season (  | e.g., Cabric     | o and                      |                |
|  | nanagement. Do not apply the same FRAC code).   | ne same FRAC code mo   | ore than twice in a row or in a season (  | e.g., Cabrid     | and                        |                |
|  |   | ne same FRAC code mo   | thiophanate-methyl  | (e.g., Cabric    | and 24                     | N              |
|  | the same FRAC code).  |  |   | 1<br>0           | ı                          | N<br>          |
| Pristine contain                                 | the same FRAC code).  Topsin M WSB <sup>2</sup>   | 1.0 lb/A   | thiophanate-methyl  | 1                | 24                         | - '            |
| Pristine contain to 1 3 + 11                     | the same FRAC code).  Topsin M WSB <sup>2</sup> Quadris Top 1.67SC  | 1.0 lb/A<br>12 to 14 fl oz/A   | thiophanate-methyl<br>difenoconazole + azoxystrobin   | 1 0              | 24<br>12                   |                |
| Pristine contain to 1                            | the same FRAC code).  Topsin M WSB <sup>2</sup> Quadris Top 1.67SC  Quilt Xcel 2.2SE  | 1.0 lb/A<br>12 to 14 fl oz/A<br>14 fl oz/A   | thiophanate-methyl<br>difenoconazole + azoxystrobin<br>propiconazole + azoxystrobin   | 1<br>0<br>0      | 24<br>12<br>12             | <br>N          |
| Pristine contain (1) 3 + 11 3 + 11 7 + 11        | the same FRAC code).  Topsin M WSB <sup>2</sup> Quadris Top 1.67SC  Quilt Xcel 2.2SE  Luna Sensation 4.25SC                 | 1.0 lb/A<br>12 to 14 fl oz/A<br>14 fl oz/A<br>4.0 to 7.6 fl oz/A                     | thiophanate-methyl difenoconazole + azoxystrobin propiconazole + azoxystrobin fluopyram + trifloxystrobin                               | 1<br>0<br>0      | 24<br>12<br>12<br>12       | <br>N          |
| Pristine contain (1) 3 + 11 3 + 11 7 + 11 7 + 11 | the same FRAC code).  Topsin M WSB <sup>2</sup> Quadris Top 1.67SC  Quilt Xcel 2.2SE  Luna Sensation 4.25SC  Merivon Xemium | 1.0 lb/A<br>12 to 14 fl oz/A<br>14 fl oz/A<br>4.0 to 7.6 fl oz/A<br>5.5 to 8 fl oz/A | thiophanate-methyl difenoconazole + azoxystrobin propiconazole + azoxystrobin fluopyram + trifloxystrobin fluxapyroxad + pyraclostrobin | 1<br>0<br>0<br>0 | 24<br>12<br>12<br>12<br>12 | <br>N<br><br>N |

azoxystrobin

pyraclostrobin

0

N

6.0 to 15.5 fl oz/A

12 to 14 oz/A

### **Black Root Rot Complex**

This is a disease complex caused by cultural stresses (*e.g.*, compaction of soil) coupled with many different fungi and by nematode feeding injury and is the main reason for pre-plant fumigation of strawberry. Winter injury is also a factor that facilitates the black root rot complex (BRRC). The most prevalent fungi associated with the disease are *Rhizoctonia* and *Pythium*. Rotating a field out of strawberries for 4-5 years will reduce the incidence of BRRC. In fields with a high water table, the use of raised beds and/or pre-plant fumigation will provide some control. If rotation is not an option, pre-plant fumigation may be helpful. Fumigants are listed in section E 1.5. Soil Fumigation. Applying azoxystrobin as a soil-directed or drip application may help suppress Rhizoctonia root rot. Also see Red Stele and Phytophthora Crown Rot.

# Red Stele and Phytophthora Crown Rot

Abound 2.08F

Cabrio 20EG

Prevent spread of the red stele pathogen via cultivation equipment and/or surface runoff water. Selecting fields with well-drained soils and planting on high, raised beds will help reduce disease. Crop rotation may be of little value, as the red stele pathogen persists in soil for many years, and persistence of the crown rot pathogen is unknown. However, disease is very unlikely when clean plants are introduced to soil with no history of strawberry production. If red stele is present in the soil, consider using varieties that are resistant to several races such as 'Allstar' or 'Earliglow'. For crown rot, resistant cultivars are not available.

The following fungicides can be applied as pre-plant dips as discussed above, and depending on the product, as foliar sprays or with ground application equipment or by drip irrigation for additional control. See labels for how application rates should be determined for each product. (*continued next page*)

<sup>&</sup>lt;sup>1</sup>Do not tank mix Captevate with Elevate. Captevate is no longer manufactured so supplies are limited.

<sup>&</sup>lt;sup>2</sup>For Colletotrichum gloeosporioides only (accurate species identification is needed to ensure effective control).

| NEW PI  | LANTINGS                           |                            |  |              |           |        |  |  |
|---|------------------------------------|----------------------------|--|--------------|-----------|--------|--|--|
| FRAC  | Product Name                       | Product Rate               | Active Ingredient(s)                                 | PHI          | REI       | Bee    |  |  |
| Code  | (*=Restricted Use)                 |                            | _  | ( <b>d</b> ) | (h)       | TR     |  |  |
|   |                                    |                            | r planting and continue on a 30 to 60                | day inter    | rval as l | ong as |  |  |
| favorable   | disease conditions occur. These pr | roducts include:           |  |              |           |        |  |  |
| P07   | Aliette 80WDG <sup>1</sup>         | 2.5 to 5.0 lb/A            | fosetyl-Al   | 0.5          | 24        | N      |  |  |
| P07   | ProPhyt                            | 2 to 4 pt/A                | potassium phosphite                                  | 0            | 4         | N      |  |  |
| P07   | Phostrol                           | 2.5 to 5.0 pt/A            | phosphites   | n/a          | 4         | N      |  |  |
| Fungicides may be applied after transplanting as a banded spray with ground application equipment and/or through drip |                                    |                            |  |              |           |        |  |  |
| irrigation  | depending on the product. See in   | dividual labels for detail | s.   |              |           |        |  |  |
| 4   | MetaStar 2E AG                     | 2.0 qt/treated A           | metalaxyl  | n/a          | 48        | N      |  |  |
| 4   | Ridomil Gold 4SL                   | 1.0 pt/treated A           | mefenoxam  | 0            | 48        | N      |  |  |
| 4   | Ultra Flourish 2E                  | 2.0 pt/treated A           | mefenoxam  | 0            | 48        | N      |  |  |
| 49 + 4  | Orondis Gold 1.67SC                | 20 to 62 fl oz/A           | oxathiapiprolin + mefenoxam                          | 28           | 48        |        |  |  |
| ESTABL  | LISHED PLANTINGS                   |                            |  |              |           |        |  |  |
| FRAC  | Product Name                       | Product Rate               | Active Ingredient(s)                                 | PHI          | REI       | Bee    |  |  |
| Code  | (*=Restricted Use)                 |                            |  | (d)          | (h)       | TR     |  |  |
|   |                                    |                            | l before 1 <sup>st</sup> bloom. Foliar sprays of pho |              | roducts   | should |  |  |
| be repeat   |                                    | eather conditions favor    | disease development. These products i                | nclude:      | _         |        |  |  |
| P07   | Aliette 80WDG <sup>1</sup>         | 2.5 to 5.0 lb/A            | fosetyl Al   | 0.5          | 24        | N      |  |  |
| P07   | ProPhyt                            | 2 to 4 pt/A                | potassium phosphite                                  | 0            | 4         | N      |  |  |
| P07   | Phostrol                           | 2.5 to 5.0 pt/A            | phosphites   | n/a          | 4         | N      |  |  |
|   |                                    |                            | tion equipment and/or through drip i                 |              |           |        |  |  |
|   |                                    |                            | pplications may be made in the sprin                 |              |           |        |  |  |
|   |                                    |                            | perennial systems, one of the three allo             |              |           |        |  |  |
|   | •                                  | e fall. See individual la  | bels for details. These fungicides in                | clude (ap    | ply one   | of the |  |  |
| following   | ,                                  |                            |  |              |           |        |  |  |
| 4   | MetaStar 2E AG                     | 2.0 qt/treated A           | metalaxyl  | n/a          | 48        | N      |  |  |
| 4   | Ridomil Gold 4SL                   | 1.0 pt /treated A          | mefenoxam  | 0            | 48        | N      |  |  |
| 4   | Ultra Flourish 2E                  | 2.0 pt /treated A          | mefenoxam  | 0            | 48        | N      |  |  |
|   |                                    |                            |  |              |           |        |  |  |

<sup>&</sup>lt;sup>1</sup>Not all products with this formulation are labeled for use on strawberries

#### Leaf and Calyx (Cap) Diseases

### **Angular Leaf Spot**

Angular (bacterial) leaf spot, caused by bacterium *Xanthomonas fragariae* is characterized by water-soaked, translucent spots on lower leaf surfaces. During the fruiting stage, the sepals of the caps turn brown or black resulting in unmarketable fruit. Planting disease-free plants is critical. If symptoms appear on established plants, applying fixed copper products can help, but not if weather conditions are highly favorable to the disease. Repeat applications at 7- to 10-day intervals. Discontinue fixed copper applications if plant injury occurs, usually after 4-5 sprays. Overhead irrigation for frost protection will make angular leaf spot worse. Applying Actigard (FRAC P01) early in the season may also help, but there is no solid data.

#### Fungal (Phomopsis and Gnomonia) Leaf Blight, Leaf Scorch and/or Common Leaf Spot

In the fall or early spring, leaf diseases are not usually problematic in strawberries, but prolonged warm, wet weather favors the disease in the late spring and summer. Incidence may be associated with plant source.

| FRAC      | Product Name                     | Product Rate              | Active Ingredient(s) | PHI | REI | Bee |
|-----------|----------------------------------|---------------------------|----------------------|-----|-----|-----|
| Code      | (*=Restricted Use)               |                           |                      | (d) | (h) | TR  |
| M04       | Captan 50W                       | 6.0 lb/A                  | captan               | 0   | 24  | N   |
| M04       | Captan 80WDG                     | 3.7 lb/A                  | captan               | 0   | 24  | N   |
| M04       | Captan 4L                        | 3.0 qt/A                  | captan               | 0   | 24  | N   |
| M04+17    | Captevate 68WDG <sup>1</sup>     | 3.5 to 5.25 lb/A          | captan + fenhexamid  | 0   | 24  | N   |
| Do not ap | ply the same FRAC code more than | twice in a row or in a se | ason.                |     |     |     |
| 1         | Topsin M WSB <sup>3</sup>        | 1.0 lb/A                  | thiophanate-methyl   | 1   | 24  | N   |
| 2         | Meteor <sup>2</sup>              | 1.5 to 2.0 pt/A           | iprodione            | n/a | 24  | N   |
| 2         | Nevado 4F <sup>2</sup>           | 1.5 to 2.0 pt/A           | iprodione            | n/a | 24  | N   |
| 2         | Rovral 4F <sup>2</sup>           | 1.5 to 2.0 pt/A           | iprodione            | n/a | 24  | N   |

 $Fungal\ Leaf\ Blight,\ Leaf\ Scorch\ and/or\ Common\ Leaf\ Spot\ -\ continued\ next\ page$ 

#### F. Strawberries

Fungal Leaf Blight, Leaf Scorch and/or Common Leaf Spot - continued

| 3      | Rally 40WSP        | 2.5 to 5.0 oz/A   | myclobutanil                  | 0 | 24 | N |
|--------|--------------------|-------------------|-------------------------------|---|----|---|
| 11     | Cabrio 20EG        | 12 to 14 oz/A     | pyraclostrobin                | 0 | 12 | N |
| 3 + 11 | Quadris Top 1.67SC | 12 to 14 fl oz/A  | difenoconazole + azoxystrobin | 0 | 12 |   |
| 3 + 11 | Quilt Xcel 2.2SE   | 14 fl oz/A        | propiconazole + azoxystrobin  | 0 | 12 | N |
| 7 + 11 | Merivon Xemium     | 4 to 7 fl oz/A    | fluxapyroxad + pyraclostrobin | 0 | 12 | N |
| 7 + 11 | Pristine 38WG      | 18.5 to 23.0 oz/A | boscalid + pyraclostrobin     | 0 | 12 |   |

<sup>&</sup>lt;sup>1</sup>Do not tank mix Captevate with Elevate. Captevate is no longer manufactured so supplies are limited.

#### Neopestalotiopsis (Pestalotia)

Neopestalotiopsis was found on strawberry plug plants distributed to several states in the Mid-Atlantic region in 2020 and 2021, resulting in some infected plantings. Foliar symptoms consist of tan leaf lesions that progress rapidly under moist conditions and collapsed plants if the fungus invades the crown area. Fruit lesions start out tan but develop black pycnidia (sporulation) in the center and could be mistaken for Anthracnose Fruit Rot. Infected fruit may be seen in 2022 along with a progression of foliar and crown symptoms.

Fungicides are only partially effective so multiple applications are likely to be needed. Apply fungicides at 7- to 10-day intervals starting when symptoms appear. Removal of infected leaves may help but work in less severely infected areas of the field first to avoid transferring inoculum to other plants. Be sure to remove foliage from the field completely.

| FRAC  | Product Name  | Product Rate | Active Ingredient(s)     | PHI          | REI        | Bee |  |  |  |  |
|---|---------------|--------------|--------------------------|--------------|------------|-----|--|--|--|--|
| Code (*=Restricted Use)   |               |              |                          | ( <b>d</b> ) | <b>(h)</b> | TR  |  |  |  |  |
| Rotate between the following fungicides with different modes of action (FRAC code): |               |              |                          |              |            |     |  |  |  |  |
| M03   | Thiram SC     | 2.5 qt/A     | thiram                   | 1            | 24         |     |  |  |  |  |
| 9 + 12  | Switch 62.5WG | 14 oz/A      | cyprodinil + fludioxonil | 0            | 12         | L   |  |  |  |  |

#### **Powdery Mildew**

Unless symptoms are severe, crop losses are rare in the fall and the disease may not reappear in the spring. Check both sides of leaves in the spring for disease pressure. Severe disease during spring may justify fungicide application on a 14-21 day interval. Do not apply any fungicides in the table below more than twice in a row. Switch to another product to reduce the chance of fungicide resistance development.

| FRAC     | Product Name                         | Product Rate              | Active Ingredient(s)   | PHI | REI          | Bee |
|----------|--------------------------------------|---------------------------|--|-----|--------------|-----|
| Code     | (*=Restricted Use)                   |                           |  | (d) | ( <b>h</b> ) | TR  |
| Rotate b | etween the following fungicides with | different modes of action | n (FRAC code):   |     |              |     |
| U06      | Torino 0.85SC                        | 3.4 fl oz/A               | cyflufenamid   | 0   | 4            |     |
| 3        | Mettle 125ME                         | 3.0 to 5.0 fl oz/A        | tetraconazole  | 0   | 12           |     |
| 3        | Procure 480SC                        | 4.0 to 8.0 oz/A           | triflumizole   | 1   | 12           | N   |
| 3        | Rally 40WSP                          | 2.5 to 5.0 oz/A           | myclobutanil   | 0   | 24           | N   |
| 3 + 9    | Inspire Super 2.82EW                 | 16.0 to 20.0 fl oz/A      | difenoconazole + cyprodinil  | 0   | 12           |     |
| 7        | Fontelis 1.67SC <sup>1</sup>         | 16 to 24 fl oz/A          | penthiopyrad   | 0   | 12           | L   |
| 7        | Kenja 400SC                          | 13.5 to 15.5 fl oz/A      | isofetamid   | 0   | 12           |     |
| 7 + 9    | Luna Tranquility 4.16SC              | 16 to 27 fl oz/A          | fluopyram + pyrimethanil   | 1   | 12           |     |
| 7 + 11   | Luna Sensation 4.25SC                | 4 to 7.6 fl oz/A          | fluopyram + trifloxystrobin  | 0   | 12           |     |
| 7 + 11   | Merivon Xemium                       | 4 to 7 fl oz/A            | fluxapyroxad + pyraclostrobin  | 0   | 12           | N   |
| 7 + 11   | Pristine 38WG                        | 18.5 to 23.0 oz/A         | boscalid + pyraclostrobin  | 0   | 12           |     |
| 7 +12    | Miravis Prime                        | 9.1 to 13.4 fl oz/A       | pydiflumetofen + fludioxinil   | 0   | 12           |     |
| 11       | Cabrio 20EG                          | 12 to 14 oz/A             | pyraclostrobin   | 0   | 12           | N   |
| 11       | Flint Extra 500SC                    | 2.5 to 3.0 fl oz/A        | trifloxystrobin ( <b>Do not apply near Concord grapes</b> , see label) | 0   | 12           | N   |
| 13       | Quintec 2.08SC                       | 4.0 to 6.0 fl oz/A        | quinoxyfen   | 1   | 12           |     |

<sup>&</sup>lt;sup>1</sup>Except for the varieties Clancy, Jewel, and L'Amour

#### Viruses

Use certified, virus-free plants.

<sup>&</sup>lt;sup>2</sup>Do not make more than 1 application/season. Do not apply these products after first fruiting flower.

<sup>&</sup>lt;sup>3</sup>For Colletotrichum gloeosporioides only (accurate species identification is needed to ensure effective control).

# **Summer Squash**

#### **Recommended Varieties**

| Type         | Variety <sup>1</sup> |     | Reported 1 | Disease Re | esistance <sup>2</sup> | ,  | Comments                                  |
|--------------|----------------------|-----|------------|------------|------------------------|----|---|
|              | (all hybrids)        | CMV | WMV2       | ZYMV       | PRSV                   | PM |   |
| Scallop      | Flying Saucer        |     |            |            |                        |    | Yellow and Green Fruit                    |
| _            | Peter Pan            |     |            |            |                        |    | Light Green Fruit                         |
|              | Starship             |     |            |            |                        |    | Dark Green Fruit                          |
|              | Sunburst             |     |            |            |                        |    | Golden Yellow Fruit                       |
| Specialty    | Eight Ball           |     |            |            |                        |    | Round Green fruit                         |
| -            | One Ball             |     |            |            |                        |    | Golden Yellow Round Zucchini Fruit        |
|              | Summer Ball          |     |            |            |                        |    | Golden Yellow Round Zucchini Fruit        |
| Yellow       | Conqueror III        | R   | R          | R          | I                      | I  | Green Stem                                |
| Straightneck | Cougar               | I   | I          | I          |                        | I  | Precocious Yellow <sup>3</sup>            |
| <u> </u>     | Enterprise           |     |            |            |                        |    | Green Stem (pale yellow fruit)            |
|              | Fortune              |     |            |            |                        |    | Precocious Yellow                         |
|              | Grandprize           |     | I          | I          |                        |    | Green Stem                                |
|              | Liberator            | I   | I          | I          |                        |    | Precocious Yellow                         |
|              | Lioness              |     | I          | I          |                        |    | Green Stem                                |
|              | Multipik             |     |            |            |                        |    | Precocious Yellow                         |
|              | Smooth Criminal      |     |            |            |                        |    | Green Stem                                |
|              | Superpik             |     |            |            |                        |    | Precocious Yellow                         |
|              | Supersonic           |     |            |            |                        |    | Precocious Yellow                         |
|              | XPT 1832 III         | I   | I          | I          |                        |    | Transgenic Resistance                     |
| Yellow       | Gentry               |     |            |            |                        |    | Tolerant to High Temperatures             |
| Crookneck    | Gold Star            | I   |            |            |                        | I  | Green Stem                                |
|              | Prelude II           | I   | I          | I          |                        | I  | Green Stem                                |
|              | Superset             | I   | I          |            |                        |    | Precocious Yellow                         |
| Green        | Cashflow             |     |            | I          |                        |    | Medium Green Fruit                        |
| Zucchini     | Green Machine        | I   | I          | I          |                        | I  | Medium Green Fruit                        |
|              | Independence II      |     | R          | I          |                        |    | Medium Green Fruit, Transgenic Resistance |
|              | Judgement III        | R   | R          | R          |                        |    | Medium Green Fruit, Transgenic Resistance |
|              | Justice III          |     | R          |            |                        |    | Medium Green Fruit, Transgenic Resistance |
|              | Paycheck             | I   | I          | I          |                        | I  | Medium Green Fruit                        |
|              | Payload              | I   | I          | I          |                        | I  | Medium Green Fruit                        |
|              | Payroll              |     | I          | I          |                        | I  | Medium Green Fruit                        |
|              | Quirinal             |     | I          | I          |                        | I  | Medium Green Fruit                        |
|              | Reward               | I   | I          | I          |                        | I  | Medium-Dark Green Fruit                   |
|              | Spineless Beauty     |     |            |            |                        |    | Medium Green fruit, Not for late season   |
|              | Spineless Perfection |     | I          | I          |                        | I  | Medium Green Fruit                        |
|              | Spineless Supreme    | I   | I          | I          | I                      | I  | Medium-Dark Green Fruit                   |
|              | SV0914YG             | I   | I          | I          |                        |    | Medium-Dark Green Fruit                   |
|              | Tigress              |     | I          | I          | I                      |    | Medium Green Fruit                        |
|              | Zucchini Elite       |     |            |            |                        |    | Medium Green Fruit, Not for late season   |
| Golden       | Golden Dawn III      |     |            |            |                        |    |   |
| Zucchini     | Golden Delight       |     | I          | I          |                        |    |   |
|              | Golden Glory         |     | I          | I          |                        | I  |   |
|              | Golden Rod           | I   | I          |            |                        |    |   |
|              | Gold Rush            |     |            |            |                        |    |   |

<sup>&</sup>lt;sup>1</sup>Listed alphabetically within type; recommended for DE, MD, NJ, PA, VA, and WV. Additional information is based on seed manufacturer and/or seed distributor claims; consult seed vendor for maturity/days to harvest.

<sup>&</sup>lt;sup>2</sup>CMV=Cucumber Mosaic Virus, WMV2=Watermelon Mosaic Virus 2, ZYMV=Zucchini Yellow Mosaic Virus, PRSV=Papaya Ring Spot Virus, PM=Powdery Mildew. I=Intermediate and R=High Resistance. Transgenic resistance of specific varieties can be found by consulting the seed manufacturer or distributor. <sup>3</sup>In yellow-fruited summer squash the precocious yellow gene confers tolerance to CMV and WMV2 as compared to the green stem counterpart. Varieties expressing the precocious yellowing gene will mask the greening of fruit caused by WMV and CMV but will become bumpy and/or distorted when infected with either PRSV or ZYMV. All 4 viruses may be detected at some level in squash fields in our region in any given year, therefore it is best to plant varieties with resistance to more than one virus, especially in later plantings when virus transmission by aphids increases. In some years aphids transmitting viruses may also be a factor in spring plantings. Virus resistance and PM resistance is recommended for fall/late planted varieties.

#### **Recommended Nutrients Based on Soil Tests**

In addition to using the table below, check the suggestions on rate, timing, and placement of nutrients in your soil test report and chapter B Soil and Nutrient Management. Your state's soil test report recommendations and/or your farm's nutrient management plan supersede recommendations found below.

|                  |          | Soi                                  | Soil Phosphorus Level |       |                         | So  | il Potass | sium Le | vel                        |   |
|------------------|----------|--------------------------------------|-----------------------|-------|-------------------------|-----|-----------|---------|----------------------------|---|
|                  |          | Low                                  | Med                   | High  | Very                    | Low | Med       | High    | Very                       |   |
| Common           |          |                                      |                       | (Opt) | High                    |     |           | (Opt)   | High                       |   |
| Summer<br>Squash | N (lb/A) | P <sub>2</sub> O <sub>5</sub> (lb/A) |                       |       | K <sub>2</sub> O (lb/A) |     |           |         | Nutrient Timing and Method |   |
| 1,2              | 75-100   | 150                                  | 100                   | 50    | $0^{3}$                 | 200 | 150       | 100     | $0^{3}$                    | Total nutrient recommended                      |
|                  | 25-50    | 150                                  | 100                   | 50    | $0^{3}$                 | 200 | 150       | 100     | $0^{3}$                    | Broadcast and disk-in                           |
|                  | 50       | 0                                    | 0                     | 0     | 0                       | 0   | 0         | 0       | 0                          | Sidedress and fertigate when vines start to run |
|                  | 25-30    | 0                                    | 0                     | 0     | 0                       | 0   | 0         | 0       | 0                          | Apply through irrigation system                 |

<sup>&</sup>lt;sup>1</sup>Apply 1-2 lb/A of boron (B) with broadcast fertilizer.; see also Table B-7. in chapter B Soil and Nutrient Management.

#### **Seed Treatment**

Check the seed container label or consult with the seed manufacturer to confirm if seed has been treated with insecticide and/or fungicide; see also Disease Control below.

# Seeding, Transplanting, and Spacing

Seed April 15 through August 15 in warmer, southern regions of the Mid-Atlantic, May 1 to August 10 and May 10 to August 1 in PA, Northern NJ and other cool areas. Use 4-6 lb/A of seed, or 3,500-4,500 seed/A.

Container-grown plants are planted through the plastic when daily mean temperatures have reached 60°F (16°C). Planting dates vary from April 15 in southern regions to June 1 in northern areas. Early plantings should be protected from winds with hot caps, tents, or row covers. Space rows 5-6 ft apart with plants 2-3 ft apart in the row.

## **Field Preparation**

Plastic mulch and fumigant should be applied to well-prepared, moist soil 30 days before field planting. Plastic mulch conserves soil moisture, increases soil temperature, and may increase early and total yields. Various widths of plastic are available to accommodate different production systems and equipment.

Fumigation may be necessary when there is a history of soil-borne diseases. The type of fumigant depends on the predominant pest. Several fumigants can be used on summer squash. Fumigation also aids in the control of weeds, though fumigation alone may not be adequate for weed control under plastic mulch (black plastic or paper may be used without additional herbicides, however, may not control yellow nutsedge). Foil mulches can be used to repel aphids that transmit Mosaic Virus in fall planted squash (after July 1). Direct seeding through reflective mulch is recommended for maximum virus protection.

Fertilizer must be applied during bed preparation. At least 50% of the N should be in the nitrate (NO<sub>3</sub><sup>-1</sup>) form. Consider drip irrigation (more information in chapter C. Irrigation Management).

#### **Pollination** (see also section A 12. Pollination).

Honey bees, squash bees, bumble bees and other wild bees are important for pollination and fruit set. Populations of pollinating insects may be adversely affected by insecticides applied to flowers or weeds in bloom. Apply insecticides only in the evening hours or wait until blooms are closed before application. Read the pesticide label for specific directions to protect pollinators. Check the pesticide tables below for toxicity to bees.

#### Harvest and Post-Harvest Considerations

Zucchini and summer squash are harvested after fruit reach the desired size but before they form hard seeds or hard rinds. Size is highly dependent on market demands. Crook-neck and straight-neck squash and zucchini should be 1.25-2 inches in diameter. Straight-neck squash and zucchini should be 7-8 inches long. Scallop squash should be 3-4 inches in diameter. For USDA Agricultural Marketing Service grading standards see:

https://www.ams.usda.gov/grades-standards/summer-squash-grades-and-standards

Summer squash and zucchini are delicate and prone to bruising and scratching. Handle with care when harvesting, grading, and packing. Squash should be stored at 41-50°F (5-10°C) and 95% relative humidity. The typical shelf life is 7-14 days. Summer squash is highly sensitive to freezing injury and will show pitting on the skin if exposed to temperatures below 41°F (5°C). Do not store or transport with ethylene producing crops.

<sup>&</sup>lt;sup>2</sup>Apply 20-30 lb/A of sulfur (S) for most soils.

<sup>&</sup>lt;sup>3</sup>In VA, crop replacement values of 25 lb/A of P<sub>2</sub>O<sub>5</sub> and 50 lb/A of K<sub>2</sub>O are recommended on soils testing Very High.

# **Weed Control**

# THE LABEL IS THE LAW-see the Pesticide Use Disclaimer on the first page of chapter F. Recommended Herbicides

- **1.** Identify the weeds in each field and select recommended herbicides. More information is available in the "Herbicide Effectiveness on Common Weeds in Vegetables" (Table E-3) in chapter E Pest Management.
- 2. Minimize herbicide resistance development. Identify the herbicide mode of action group number and follow recommended good management practices; bolded group numbers in tables below are herbicides at higher risk for selecting resistant weed populations. Include non-chemical weed control whenever possible.

| Labeled Application Sites for Summer Squash |        |                          |                |                 |                |                  |                  |             |                  |
|---|--------|--------------------------|----------------|-----------------|----------------|------------------|------------------|-------------|------------------|
| Herbicide                                   | HRAC   | Plastic mulch production |                |                 |                |                  | Baregrou         | ınd product | ion              |
| (*=Restricted Use)                          | group  | Soil-Appl                | ied            | Postemer        | gence          |                  |                  |             |                  |
|   | number | Under<br>Plastic         | Row<br>Middles | Over<br>Plastic | Row<br>Middles | Post-<br>Harvest | Soil-<br>applied | POST        | Post-<br>harvest |
| Sandea                                      | 2      |                          | YES            |                 | YES            |                  |                  |             |                  |
| Curbit                                      | 3      |                          | YES            |                 |                |                  | YES              |             |                  |
| Prefar                                      | 8      | YES                      | YES            |                 |                |                  | YES              |             |                  |
| Command                                     | 13     |                          | YES            |                 |                |                  | YES              |             |                  |
| Strategy                                    | 3 + 13 |                          | YES            |                 |                |                  | YES              |             |                  |
| Reflex <sup>1</sup>                         | 14     | YES                      | YES            |                 | YES            |                  | YES              |             |                  |
| Select                                      | 1      |                          |                | YES             |                |                  |                  | YES         |                  |
| Select Max                                  | 1      |                          |                | YES             |                |                  |                  | YES         |                  |
| Poast                                       | 1      |                          |                | YES             |                |                  |                  | YES         |                  |
| Gramoxone*1                                 | 22     |                          |                |                 | YES            |                  | YES <sup>2</sup> |             | YES              |

<sup>&</sup>lt;sup>1</sup> Special Local Needs Label 24(c), be sure it is registered for the specific state and for the intended use.

<sup>&</sup>lt;sup>2</sup> Apply pre-plant or after seeding but prior to crop emergence

| 1. Soil-Applied |                                    |               |                   |                        |            |            |  |  |  |
|-----------------|------------------------------------|---------------|-------------------|------------------------|------------|------------|--|--|--|
| Group           | Product Name<br>(*=Restricted Use) | Product Rate  | Active Ingredient | Active Ingredient Rate | PHI<br>(d) | REI<br>(h) |  |  |  |
| 2               | Sandea 75DF                        | 0.5 to 1 oz/A | halosulfuron      | 0.023 to 0.047 lb/A    | 30         | 12         |  |  |  |

**<sup>-</sup>Plasticulture**: can be applied in a band under the plastic, immediately before laying the mulch; delay seeding or transplanting for 7 days after application. Row middles: apply before or after weed emergence; apply as a shielded application to avoid contact with the crop. If weeds have emerged, use a non-ionic surfactant at 0.25% v/v or include a non-selective herbicide.

- -Bareground: apply broadcast after seeding but before crop emergence or no sooner than 7 days before transplanting.
- -Suppresses or controls yellow nutsedge and certain broadleaf weeds. Sandea provides both residual and postemergence control of susceptible weed species. Effective postemergence control requires an adjuvant.
- -Sandea is an ALS inhibiting herbicide and resistant weed populations are common in the region. **Do not** use Group 2 herbicides repeatedly in the same field. -**Do not** apply Sandea to crops treated with a soil applied organophosphate insecticide or use a foliar applied organophosphate insecticide within 21 days before or 7 days after a Sandea application.

-Maximum number of Sandea applications per year is 2 and do not exceed 2 oz/A during the crop season.

- -Plasticulture: row middles only: apply as a banded spray after crop emergence or transplanting. Do not soil incorporate.
- -Bareground: apply broadcast after direct-seeding but prior to crop emergence; do not use on transplanted crop.
- -Controls annual grasses and certain annual broadleaf weeds, including carpetweed and pigweed sp.
- -Use lower rate for coarse-textured soils or soils with low organic matter.
- -Where overhead irrigation is available, activate Curbit with 0.5 inch of irrigation within 2 days after application; if no irrigation or rainfall occurs within 5 days of application, activity of Curbit can be reduced.
- -Available as a pre-mix herbicide Strategy. Strategy at 3 pt/A= Curbit at 26 fl oz (0.6 lb ai) and Command at 8 fl oz (0.188 lb ai)

-Maximum applications per season: not specified

| 8   Prefar 4E   5 to 6 qt/A   <b>bensulide</b>   5 to 6 lb/A | 12 |
|--|----|
|--|----|

- -Plasticulture under plastic: apply in a band under the plastic, immediately before laying the mulch. Allow 7 day before making transplant holes to allow condensation to incorporate the herbicide. Plasticulture: row middles application is labeled.
- **-Bareground**: apply preemergence or pre-plant incorporated.
- -Preemergence applications should be followed by irrigation within 36 h (apply enough water to wet the soil at least 2 to 4 inches deep). Pre-plant incorporated applications should be incorporated 1 to 2 inches deep (deeper than 2 inches will result in reduced weed control). -Provides control/suppression of some annual grass weeds and some broadleaves including pigweeds, purslane, and lambsquarters. -**Do not** apply more than 6 lb ai/A per season.

#### F. Summer Squash

1. Soil-Applied - continued

| 13 | Command 3ME | 0.67 to 1.33 p | ot/A | clomazone | 0.25 to 0.5 lb/A | 45 | 12 |
|----|-------------|----------------|------|-----------|------------------|----|----|

-Plasticulture: row middles application only.

-Bareground: apply broadcast just before planting but before crop emergence, or just before transplanting.

-Use the lower rate when used on coarse-textured soils low in organic matter, when weed pressure is light, or to minimize herbicide carryover that could affect subsequent crops. -Controls annual grasses and many broadleaf weeds including common lambsquarters, velvetleaf, spurred anoda, and jimsonweed. Carpetweed, morningglory sp., pigweed sp., and yellow nutsedge will not be controlled. Higher rates will improve control (or expand number of species controlled) such as common cocklebur, common ragweed, or jimsonweed (refer to label for specific weeds and rates).

**-WARNINGS**: Command spray *or* vapor drift may injure sensitive crops and other vegetation up to several hundred yards from the point of application. **Do not** apply adjacent to sensitive crops (see label) or vegetation, or under unfavorable wind or weather conditions. Command may limit subsequent cropping options, see the label.

-Available as a pre-mix herbicide Strategy: Strategy at 3 pt/A= Command at 8 fl oz (0.188 lb ai) and Curbit at 26 fl oz (0.6 lb ai)

-Maximum number of Command applications per year: 1

| The state of the s |        |                |               |                           |                   |    |     |  |
|--|--------|----------------|---------------|---------------------------|-------------------|----|-----|--|
|  | 3 + 13 | Strategy 2.1SC | 1.5 to 4 pt/A | ethalfluralin <i>plus</i> | 0.39 to 1.05 lb/A | 45 | 24  |  |
|  |        |                |               | clomazone                 |                   |    | l ' |  |

-Plasticulture: row middles application only.

-Bareground: apply broadcast just before planting or after planting but before crop emergence.

-Strategy is a prepackage mixture of Curbit 3EC and Command 3ME.

-Clomazone spray or vapor drift may injure susceptible crops and other vegetation, refer to Command 3ME for comments.

-Do not apply prior to planting crop. Do not soil incorporate. Refer to individual products for comments.

-Certain crop varieties may have the potential for injury or loss with this product. Consult qualified crop advisors for information pertaining to varieties in your area. -Maximum applications per season: not specified.

 14
 Reflex 2SL
 8 fl oz/A
 fomesafen
 0.13 lb/A
 32
 24

A Special Local Needs Label 24(c) has been approved for the use of Reflex 2SL in DE, PA, and NJ (expires 12/31/2025 in DE, and 12/31/2022 in NJ). The use of this product is legal ONLY if a waiver of liability has been completed (see https://www.syngenta-us.com/labels/indemnified-label-search).

-Labeled for straight neck yellow, crooked neck yellow, and zucchini types only!

-Plasticulture under plastic: apply in a band under the plastic, immediately before laying the mulch. pre-transplant applications over the plastic mulch is labeled; row middles application is labeled.

**-Bareground**: apply broadcast within 24 h after direct-seeding and follow with 0.2 to 0.5 inches of overhead irrigation at least 36 h before the crop begins to crack through the soil. For transplants, apply Reflex and then irrigate with 0.2 to 0.5 inches of water and then transplant. **Do not** prepare transplant holes until after Reflex application and irrigation.

-Foliar application of Reflex will severely damage or kill squash. The potential of crop injury is greater on lighter textured soils combined with intensive irrigation programs or high amounts of rainfall, therefore, adjust rates accordingly.

-Reflex provides both residual and postemergence control of susceptible weed species. Effective postemergence control requires an adjuvant. Summer squash varieties may vary in their response to Reflex; therefore, treat small acreages first to determine crop tolerance, especially when applying to a new variety.

-Reflex rates lower than 16 fl oz/A may not provide full-season control and should be used with other herbicides and/or other methods of weed control. The rate for squash is only 8 fl oz/A and will only provide a few weeks of control.

-Consider rotational crops when applying fomesafen. If crop is replanted, **do not** re-apply Reflex. Refer to 24(c) label for specifics on rotational restrictions. Maximum for Reflex application in DE, MD, and NJ: 24 fl oz/A **IN ALTERNATE YEARS.** 

| 2. Postemergence |                                    |                                   |                   |                        |         |            |  |
|------------------|------------------------------------|-----------------------------------|-------------------|------------------------|---------|------------|--|
| Group            | Product Name<br>(*=Restricted Use) | Product Rate                      | Active Ingredient | Active Ingredient Rate | PHI (d) | REI<br>(h) |  |
| 1                | Select 2EC<br>Select Max 0.97EC    | 6 to 8 fl oz/A<br>9 to 16 fl oz/A | clethodim         | 0.07 to 0.13 lb/A      | 14      | 24         |  |
|                  | Poast 1.5EC                        | 1 to 1.5 pt/A                     | sethoxydim        | 0.19 to 0.28 lb/A      | 14      | 12         |  |

-Select 2EC: use crop oil concentrate (COC) at 1% v/v (1 gal/100 gal of spray solution). Select Max: use nonionic surfactant (NIS) at 0.25% v/v (1 qt/100 gal of spray solution). Poast: use COC at 1.0% v/v.

-The use of COC may increase the risk of crop injury when hot or humid conditions prevail. To reduce the risk of crop injury, omit additives or switch to NIS when grasses are small and soil moisture is adequate.

-Use lower labeled rates for annual grass control and higher labeled rates for perennial grass control.

-Yellow nutsedge, wild onion, wild garlic, and broadleaf weeds will not be controlled.

-Controls many annual and certain perennial grasses, including annual bluegrass, but Poast is preferred for goosegrass control. For best results, treat annual grasses when they are actively growing and before tillers are present. Control may be reduced if grasses are large or under hot or dry weather conditions. -Repeated applications may be necessary to control certain perennial grasses. If repeat applications are necessary, allow 14 days between applications. Rainfastness is 1 h.

**-Do not** tank mix with or apply within 2 to 3 days of any other pesticide, unless labeled, as this may increase the risk of crop injury or reduce the control of grasses. **Do not** apply more than 8 fl oz of Select 2EC in a single application and **do not** exceed 32 fl oz/A for the season; **do not** apply more than 16 fl oz of Select Max in a single application and **do not** exceed 64 fl oz/A for the season.

-Do not apply more than 1.5 pt/A Poast in a single application and do not exceed 3 pt/A for the season.

<sup>2.</sup> Postemergence - continued next page

2. Postemergence - continued

| 2 | Sandea 75DF | 0.5 to 1 oz/A | halosulfuron | 0.023 to 0.047 lb/A | 30 | 12 |
|---|-------------|---------------|--------------|---------------------|----|----|

-Plasticulture: row middles application only.

-Bareground: broadcast for bareground. Apply Sandea after the crop has at least 3 to 5 true leaves but before first female flowers appear and no sooner than 14 days after transplanting. If weeds have emerged, use a non-ionic surfactant at 0.25% v/v 1qt/100 gal). -Suppresses or controls yellow nutsedge and certain broadleaf; control of weeds taller than 3 inches may not be adequate. Sandea will not control common lambsquarters or eastern black nightshade if applied postemergence; for row middle application, tank mix with a non-selective herbicide to increase spectrum of control. Sandea provides both residual and postemergence control of susceptible weed species. Effective postemergence control requires an adjuvant.

-Sandea is an ALS inhibiting herbicide and resistant weed populations are common in the region. **Do not** use Group 2 herbicides repeatedly in the same field.

**-Do not** apply Sandea to crops treated with a soil applied organophosphate insecticide, or use a foliar applied organophosphate insecticide within 21 days before or 7 days after a Sandea application.

-Rainfastness is 4 h. Maximum number of Sandea applications per year is 2 and **do not** exceed 2 oz/A during the crop season

| 22 | Gramoxone SL 2.0* | 1.95 pt/A | paraquat | 0.49 lb/A | 14 | 24 |
|----|-------------------|-----------|----------|-----------|----|----|
|    | Gramoxone SL 3.0* | 1.3 pt/A  |          |           |    |    |

- -A Supplemental Label has been approved for the use of Gramoxone 2SL or 3SL for postemergence weed control in DE, MD, NJ, PA, and VA. Row middles as a shielded application. Apply as a directed spray in a minimum of 20 gal spray mix/A to control emerged weeds between the rows after crop establishment. Include a nonionic surfactant at 0.25% v/v.
- -Use shields or hoods to prevent spray contact with the crop and low spray pressure (maximum of 30 psi) to reduce small droplets that are prone to drift. See the label for additional information and warnings.
- -Rainfastness is 30 min.
- -A maximum of 3 applications per year are allowed.
- -Restricted-use pesticide. Only certified applicators, who successfully complete the paraquat-specific training, can mix, load or apply paraquat. Application of paraquat "under the direct supervision" of a certified applicator is no longer allowed. Required training link (http://usparaquattraining.com); certified applicators must repeat training every three years.

| 3. Other   | r Labeled Herbicides These products are labeled but limited local data are available; and/or are labeled but not |               |  |  |  |  |
|--|--|---------------|--|--|--|--|
| recommended in our region due to potential crop injury concerns. |  |               |  |  |  |  |
| Group  | p Product Name (*=Restricted Use) Active Ingredient  |               |  |  |  |  |
| 14   | Aim  | carfentrazone |  |  |  |  |
| 14   | Vida <b>pyraflufen</b>   |               |  |  |  |  |

# **Insect Control**

# THE LABEL IS THE LAW-see the Pesticide Use Disclaimer on the first page of chapter F. Recommended Insecticides

#### **Seed and At-Plant Treatments for Seedcorn Maggot**

Farmore DI-400 as a commercially applied seed treatment which contains thiamethoxam (Group 4A).

Athena\* (bifenthrin + avermectin B1, Group 3A + 6) at planting at 8.5 to 17 fl oz/A.

Verimark (cyantraniprole, Group 28) applied no earlier than 72 hours prior to planting, at 10-13.5 oz/A using infurrow spray, transplant tray drench, transplant water treatment, hill drench, or surface band.

**Note**: The use of neonicotinoid insecticides (Group 4A) at planting may help reduce seedcorn maggot populations. See also Maggots in section E 3.1. Soil Pests - Detection and Control.

#### **Aphids**

Aphids transmit multiple viruses. Cultivars resistant to multiple aphid-transmitted viruses are available.

| Apply of | Apply one of the following formulations:  |                      |                             |              |     |   |  |  |
|----------|---|----------------------|-----------------------------|--------------|-----|---|--|--|
| Group    | Product Name Product Rate Active Ingredient(s)  |                      | PHI                         | REI          | Bee |   |  |  |
|          | (*=Restricted Use)  |                      | (d)                         | ( <b>h</b> ) | TR  |   |  |  |
| 1A       | Lannate LV*   | 1.5 to 3.0 pt/A      | methomyl - melon aphid only | 1-3          | 48  | Н |  |  |
| 4A       | Neonicotinoid insecticides registered for use on Summer Squash: see table at the end of Insect Control. |                      |                             |              |     |   |  |  |
| 4D       | Sivanto Prime or 200SL  | 21.0 to 28.0 fl oz/A | flupyradifurone - soil/drip | 21           | 4   | M |  |  |
| 4D       | Sivanto Prime or 200SL  | 7.0 to 14.0 fl oz/A  | flupyradifurone - foliar    | 1            | 4   | M |  |  |
| 9B       | Fulfill 50WDG   | 2.75 oz/A            | pymetrozine                 | 0            | 12  | L |  |  |
| 9B       | PQZ   | 2.4 to 3.2 fl oz/A   | pyrifluquinazon             | 1            | 12  | L |  |  |
| 9D       | Sefina  | 3.0 fl oz/A          | afidopyropen                | 0            | 12  | L |  |  |

Aphids - continued next page

#### F. Summer Squash

Aphids - continued

| 21A    | Torac  | 17.0 to 21.0 fl oz/A                              | tolfenpyrad                  | 1 | 12 | Н |
|--------|--|---|------------------------------|---|----|---|
| 28     | Exirel   | 13.5 to 20.5 fl oz/A                              | cyantraniliprole             | 1 | 12 | Н |
| 28     | Verimark Soil, at planting: 10 to 13.5 fl oz/A of Drip chemigation: 10 fl oz/A |   | cyantraniliprole             | 1 | 4  | Н |
| 28     | Harvanta 50SL  | 10.9 to 16.4 fl oz/A                              | cyclaniliprole               | 1 | 4  | Н |
| 28 + 6 | Minecto Pro*   | 10.0 fl oz/A                                      | cyantraniliprole + abamectin | 7 | 12 | Н |
| 29     | Beleaf 50SG  | Foliar: 2.0 to 2.8 oz/A<br>Drip: 2.8 to 4.28 oz/A | flonicamid                   | 0 | 12 | L |

Armyworms (AW) and Cabbage Loopers (CL)

| Apply on | Apply one of the following formulations: |                        |  |         |            |           |  |  |  |
|----------|--|------------------------|--|---------|------------|-----------|--|--|--|
| Group    | Product Name<br>(*=Restricted Use)       | Product Rate           | Active Ingredient(s)                           | PHI (d) | REI<br>(h) | Bee<br>TR |  |  |  |
| 1A       | Lannate LV*                              | 1.5 to 3.0 pt/A        | methomyl                                       | 1-3     | 48         | Н         |  |  |  |
| 3A       | Pyrethroid insecticides registere        | ed for use on Summer S | quash: see table at the end of Insect Control. |         |            |           |  |  |  |
| 5        | Entrust SC (OMRI)                        | 4.0 to 8.0 fl oz/A     | spinosad                                       | 3       | 4          | M         |  |  |  |
| 5        | Radiant SC                               | 5.0 to 10.0 fl oz/A    | spinetoram                                     | 3       | 4          | M         |  |  |  |
| 6        | Proclaim 5SG*                            | 3.0 to 4.8 oz/A        | emamectin benzoate                             | 7       | 12         | Н         |  |  |  |
| 11A      | Dipel DF, others (OMRI)                  | 0.5 to 2.0 lb/A        | Bacillus thuringiensis kurstaki                | 0       | 4          | N         |  |  |  |
| 11A      | XenTari (OMRI) (AW)                      | 0.5 to 2.0 lb/A        | Bacillus thuringiensis aizawai                 | 0       | 4          | N         |  |  |  |
| 11A      | XenTari (OMRI) (CL)                      | 0.5 to 1.0 lb/A        | Bacillus thuringiensis aizawai                 | 0       | 4          | N         |  |  |  |
| 18       | Intrepid 2F                              | 4.0 to 10.0 fl oz/A    | methoxyfenozide                                | 3       | 4          | L         |  |  |  |
| 22       | Avaunt 30WDG, Avaunt eVo                 | 2.5 to 6.0 oz/A        | indoxacarb                                     | 3       | 12         | Н         |  |  |  |
| 28       | Coragen 1.67SC                           | 3.5 to 7.5 fl oz/A     | chlorantraniliprole - soil and foliar          | 1       | 4          | L         |  |  |  |
| 28       | Exirel (AW)                              | 7.0 to 13.5 fl oz/A    | cyantraniliprole                               | 1       | 12         | Н         |  |  |  |
| 28       | Exirel (CL)                              | 10.0 to 17.0 fl oz/A   | cyantraniliprole                               | 1       | 12         | Н         |  |  |  |
| 28       | Verimark                                 | 6.75 to 13.5 fl oz/A   | cyantraniliprole                               | 1       | 4          | Н         |  |  |  |
| 28       | Harvanta 50SL                            | 10.9 to 16.4 fl oz/A   | cyclaniliprole                                 | 1       | 4          | Н         |  |  |  |
| 28 + 4A  | Voliam Flexi (CL only)                   | 4.0 to 7.0 oz/A        | thiamethoxam + chlorantraniliprole             | 1       | 12         | Н         |  |  |  |
| 28 + 6   | Minecto Pro*                             | 7.5 to 10.0 fl oz/A    | cyantraniliprole + abamectin                   | 7       | 12         | Н         |  |  |  |

#### **Cucumber Beetles**

Cucumber beetles can transmit bacterial wilt, though losses from this disease vary greatly between fields and varieties. Young plants need to be protected to manage bacterial wilt. Also, adult beetles can cause direct feeding injury to young plants. If adult beetles are abundant and there is a disease history, insecticides should be applied before beetles feed extensively on the cotyledons and first true leaves. If foliar insecticides are used, begin spraying shortly after plant emergence and repeat applications at weekly intervals if new beetles continue to invade fields.

| Apply on | Apply one of the following formulations:  |   |                  |     |     |     |  |  |  |
|----------|---|---|------------------|-----|-----|-----|--|--|--|
| Group    | Product Name Product Rate Active Ingredient(s)  |   |                  |     |     | Bee |  |  |  |
|          | (*=Restricted Use)  |   |                  | (d) | (h) | TR  |  |  |  |
| 1A       | Lannate LV*   | 1.5 to 3.0 pt/A   | methomyl         | 1-3 | 48  | Н   |  |  |  |
| 1A       | Sevin XLR Plus  | 1.0 qt/A  | carbaryl         | 3   | 12  | Н   |  |  |  |
| 3A       | Pyrethroid insecticides registered for use on Summer Squash: see table at the end of Insect Control.    |   |                  |     |     |     |  |  |  |
| 4A       | Neonicotinoid insecticides registered for use on Summer Squash: see table at the end of Insect Control. |   |                  |     |     |     |  |  |  |
| 28       | Exirel  | 20.5 fl oz/A  | cyantraniliprole | 1   | 12  | Н   |  |  |  |
| 28       | Verimark  | Soil, at planting: 13.5 fl oz/A<br>Drip chemigation: 10 fl oz/A | cyantraniliprole | 1   | 4   | Н   |  |  |  |
| 28       | Harvanta 50SL   | 10.9 to 16.4 fl oz/A  | cyclaniliprole   | 1   | 4   | Н   |  |  |  |

#### **Cutworms**

See also section E 3.1. Soil Pests - Detection and Control.

| Apply one of the following formulations: |   |          |                      |     |              |     |  |
|--|---|----------|----------------------|-----|--------------|-----|--|
| Group                                    | oup Product Name Product Rate Active Ingredient(s)  |          | Active Ingredient(s) | PHI | REI          | Bee |  |
| _  | (*=Restricted Use)  |          |                      | (d) | ( <b>h</b> ) | TR  |  |
| 1A                                       | Lannate LV* (granulate cutworm)   | methomyl | 1-3                  | 48  | Н            |     |  |
| 3A                                       | Pyrethroid insecticides registered for use on Summer Squash: see table at the end of Insect Control.    |          |                      |     |              |     |  |
| 4A                                       | Neonicotinoid insecticides registered for use on Summer Squash: see table at the end of Insect Control. |          |                      |     |              |     |  |

## Leafminers

| Apply or | e of the following formulatio   | ns:                     |   |         |            |           |  |
|----------|---|-------------------------|---|---------|------------|-----------|--|
| Group    | Product Name<br>(*=Restricted Use)  | Product Rate            | Active Ingredient(s)                            | PHI (d) | REI<br>(h) | Bee<br>TR |  |
| 3A       | Pyrethroid insecticides regis   | tered for use on Summer | Squash: see table at the end of Insect Control. |         |            |           |  |
| 4A       | Neonicotinoid insecticides registered for use on Summer Squash: see table at the end of Insect Control. |                         |   |         |            |           |  |
| 5        | Entrust SC (OMRI)   | 6.0 to 8.0 fl oz/A      | spinosad  | 3       | 4          | M         |  |
| 5        | Radiant SC  | 6.0 to 10.0 fl oz/A     | spinetoram                                      | 3       | 4          | M         |  |
| 6        | Agri-Mek SC*  | 1.75 to 3.5 fl oz/A     | abamectin                                       | 7       | 12         | Н         |  |
| 17       | Trigard 75WSP   | 2.66 oz/A               | cyromazine                                      | 0       | 12         | Н         |  |
| 28       | Coragen 1.67SC  | 5.0 to 7.5 fl oz/A      | chlorantraniliprole - soil and foliar           | 1       | 4          | L         |  |
| 28       | Exirel  | 13.5 to 20.5 fl oz/A    | cyantraniliprole                                | 1       | 12         | Н         |  |
| 28       | Verimark  | 6.75 to 13.5 fl oz/A    | cyantraniliprole                                | 1       | 4          | Н         |  |
| 28       | Harvanta 50SL   | 10.9 to 16.4 fl oz/A    | cyclaniliprole                                  | 1       | 4          | Н         |  |
| 28 + 6   | Minecto Pro*  | 5.5 to 10.0 fl oz/A     | cyantraniliprole + abamectin                    | 7       | 12         | Н         |  |

## **Mites**

Mite infestations generally begin around field margins and grassy areas. CAUTION: DO NOT mow or maintain these areas after midsummer to prevent mites from moving into the crop. Localized infestations can be spot treated. Begin treatment when 10 to 15% of the crown leaves are infested early in the season.

| Apply on | e of the following formula         | ntions:              |                              |            |            |           |
|----------|------------------------------------|----------------------|------------------------------|------------|------------|-----------|
| Group    | Product Name<br>(*=Restricted Use) | Product Rate         | Active Ingredient(s)         | PHI<br>(d) | REI<br>(h) | Bee<br>TR |
| 6        | Agri-Mek SC*                       | 1.75 to 3.5 fl oz/A  | abamectin                    | 7          | 12         | Н         |
| 6 + 3A   | Athena*                            | 13.5 to 17 fl oz/A   | avermectin B1 + bifenthrin   | 7          | 12         | Н         |
| 10B      | Zeal Miticide                      | 2.0 to 3.0 oz/A      | etoxazole                    | 7          | 12         | L         |
| 20B      | Kanemite 15SC                      | 31.0 fl oz/A         | acequinocyl                  | 1          | 12         | L         |
| 21A      | Magister SC                        | 24.0 to 36.0 fl oz/A | fenazaquin                   | 3          | 12         | Н         |
| 23       | Oberon 2SC                         | 7.0 to 8.5 fl oz/A   | spiromesifen                 | 7          | 12         | M         |
| 28 + 6   | Minecto Pro*                       | 5.5 to 10.0 fl oz/A  | cyantraniliprole + abamectin | 7          | 12         | Н         |
| 20D      | Acramite 50WS                      | 0.75 to 1.0 lb/A     | bifenazate                   | 3          | 12         | M         |

## Melonworms, Pickleworms

|         | Apply one of the following formulations. If foliar materials are used, make one treatment prior to fruit set, and then treat weekly. If soil or drip applications are used, check the label for instructions on application frequency. |                      |                                       |     |     |     |  |  |
|---------|--|----------------------|---------------------------------------|-----|-----|-----|--|--|
| Group   | Product Name   | Product Rate         | Active Ingredient(s)                  | PHI | REI | Bee |  |  |
|         | (*=Restricted Use)   |                      |                                       | (d) | (h) | TR  |  |  |
| 1A      | Lannate LV*  | 1.5 to 3.0 pt/A      | methomyl                              | 1-3 | 48  | Н   |  |  |
| 1A      | Sevin XLR Plus   | 0.5 to 1.0 qt/A      | carbaryl                              | 3   | 12  | Н   |  |  |
| 3A      | Pyrethroid insecticides registered for use on Summer Squash: see table at the end of Insect Control.   |                      |                                       |     |     |     |  |  |
| 5       | Entrust SC (OMRI)  | 4.0 to 8.0 fl oz/A   | spinosad                              | 3   | 4   | M   |  |  |
| 5       | Radiant SC   | 5.0 to 10.0 fl oz/A  | spinetoram                            | 3   | 4   | M   |  |  |
| 6       | Proclaim 5SG*  | 3.0 to 4.8 oz/A      | emamectin benzoate                    | 7   | 12  | Н   |  |  |
| 18      | Intrepid 2F  | 4.0 to 10.0 fl oz/A  | methoxyfenozide                       | 3   | 4   | L   |  |  |
| 22      | Avaunt 30WDG, Avaunt eVo   | 2.5 to 6.0 oz/A      | indoxacarb                            | 3   | 12  | Н   |  |  |
| 28      | Coragen 1.67SC   | 2.0 to 7.5 fl oz/A   | chlorantraniliprole - soil and foliar | 1   | 4   | L   |  |  |
| 28      | Exirel   | 7.0 to 13.5 fl oz/A  | cyantraniliprole                      | 1   | 12  | Н   |  |  |
| 28      | Verimark   | 5.0 to 10.0 fl oz/A  | cyantraniliprole                      | 1   | 4   | Н   |  |  |
| 28      | Harvanta 50SL  | 10.9 to 16.4 fl oz/A | cyclaniliprole                        | 1   | 4   | Н   |  |  |
| 28 + 4A | Durivo   | 10.0 to 13.0 fl oz/A | thiamethoxam + chlorantraniliprole    | 30  | 12  | Н   |  |  |
| 28 + 4A | Voliam Flexi   | 4.0 to 7.0 oz/A      | thiamethoxam + chlorantraniliprole    | 1   | 12  | Н   |  |  |
| 28 + 6  | Minecto Pro*   | 5.5 to 10.0 fl oz/A  | cyantraniliprole + abamectin          | 7   | 12  | Н   |  |  |

#### Rindworms

| For Lepid | For Lepidopteran Rindworms, apply one of the following formulations: |   |   |              |              |     |  |  |  |
|-----------|--|---|---|--------------|--------------|-----|--|--|--|
| Group     | Product Name   | Product Rate  | Active Ingredient(s)                            | PHI          | REI          | Bee |  |  |  |
|           | (*=Restricted Use)   |   |   | ( <b>d</b> ) | ( <b>h</b> ) | TR  |  |  |  |
| 3A        | Pyrethroid insecticides regis  | tered for use on Summer S   | Squash: see table at the end of Insect Control. |              |              |     |  |  |  |
| 4A        | Neonicotinoid insecticides re  | onicotinoid insecticides registered for use on Summer Squash: see table at the end of Insect Control. |   |              |              |     |  |  |  |

 ${\it Rindworms-continued\ next\ page}$ 

#### F. Summer Squash

Rindworms - continued

| 5  | Entrust SC (OMRI) | 4.0 to 8.0 fl oz/A  | spinosad           | 3 | 4  | M |
|----|-------------------|---------------------|--------------------|---|----|---|
| 5  | Radiant SC        | 5.0 to 10.0 fl oz/A | spinetoram         | 3 | 4  | M |
| 6  | Proclaim 5SG*     | 3.0 to 4.8 oz/A     | emamectin benzoate | 7 | 12 | Н |
| 18 | Intrepid 2F       | 4.0 to 10.0 fl oz/A | methoxyfenozide    | 3 | 4  | L |

## **Squash Bugs**

Treat if more than 1 egg mass per plant is present. Target nymphal stages. Under leaf spray coverage is essential.

| Apply on | Apply one of the following formulations:  |                         |  |     |     |     |  |  |
|----------|---|-------------------------|--|-----|-----|-----|--|--|
| Group    | Product Name  | Product Rate            | Active Ingredient(s)                         | PHI | REI | Bee |  |  |
|          | (*=Restricted Use)  |                         |  | (d) | (h) | TR  |  |  |
| 1A       | Sevin XLR Plus  | 1.0 qt/A                | carbaryl                                     | 3   | 12  | Н   |  |  |
| 3A       | Pyrethroid insecticides registered  | d for use on Summer Squ | ash: see table at the end of Insect Control. |     |     |     |  |  |
| 4A       | Neonicotinoid insecticides registered for use on Summer Squash: see table at the end of Insect Control. |                         |  |     |     |     |  |  |
| 4D       | Sivanto Prime or 200SL  | 10.5 to 14.0 fl oz/A    | flupyradifurone - foliar                     | 1   | 4   | M   |  |  |

## **Squash Vine Borers**

When vines begin to run, apply one of the following formulations to bases of plants 4 times at 7-day intervals. Pheromone traps for squash vine borer are commercially available. These traps can be used to indicate when moth activity begins. **Note**: Use of spinosad or spinetoram for looper control will reduce squash vine borer populations.

| Apply one | Apply one of the following formulations: |  |                      |     |     |     |  |
|-----------|--|--|----------------------|-----|-----|-----|--|
| Group     | Product Name                             | Product Rate   | Active Ingredient(s) | PHI | REI | Bee |  |
|           | (*=Restricted Use)                       |  |                      | (d) | (h) | TR  |  |
| 3A        | Pyrethroid insecticides regis            | rethroid insecticides registered for use on Summer Squash: see table at the end of Insect Control. |                      |     |     |     |  |

## **Thrips**

| Apply or        | e of the following formulat   | ions:                   |                      |              |              |     |  |  |
|-----------------|---|-------------------------|----------------------|--------------|--------------|-----|--|--|
| Group           | Product Name  | Product Rate            | Active Ingredient(s) | PHI          | REI          | Bee |  |  |
|                 | (*=Restricted Use)  |                         |                      | ( <b>d</b> ) | ( <b>h</b> ) | TR  |  |  |
| 3A <sup>1</sup> | Pyrethroid insecticides registered for use on Summer Squash: see table at the end of Insect Control.    |                         |                      |              |              |     |  |  |
| 4A <sup>2</sup> | Neonicotinoid insecticides registered for use on Summer Squash: see table at the end of Insect Control. |                         |                      |              |              |     |  |  |
| 5               | Entrust SC (OMRI)   | 6.0 to 8.0 fl oz/A      | spinosad             | 3            | 4            | M   |  |  |
| 5               | Radiant SC  | 6.0 to 10.0 fl oz/A     | spinetoram           | 3            | 4            | M   |  |  |
| 21A             | Torac   | 21.0 fl oz/A            | tolfenpyrad          | 1            | 12           | Н   |  |  |
| 28              | Harvanta 50SL   | 10.9 to 16.4 fl oz/A    | cyclaniliprole       | 1            | 4            | Н   |  |  |
| 29              | Beleaf 50SG   | Foliar: 2.0 to 2.8 oz/A | flonicamid           | 0            | 12           | L   |  |  |
|                 |   | Drip: 2.8 to 4.28 oz/A  |                      |              |              |     |  |  |

<sup>&</sup>lt;sup>1</sup>Resistance concerns with western flower thrips <sup>2</sup>Resistance concerns with tobacco thrips

| <b>Group 3A Pyrethro</b>       | Group 3A Pyrethroid Insecticides Registered for Use on Summer Squash |   |              |              |     |  |  |  |  |
|--------------------------------|--|---|--------------|--------------|-----|--|--|--|--|
| Apply one of the following for | ormulations (check if the  | product label lists the insect you intend to spray; the | label is t   | he law):     | :   |  |  |  |  |
| Product Name                   | Product Rate   | Active Ingredient(s)                                    | PHI          | REI          | Bee |  |  |  |  |
| (*=Restricted Use)             |  |   | ( <b>d</b> ) | ( <b>h</b> ) | TR  |  |  |  |  |
| Asana XL*                      | 5.8 to 9.6 fl oz/A   | esfenvalerate   | 3            | 12           | Н   |  |  |  |  |
| Baythroid XL*                  | 0.8 to 2.8 fl oz/A   | beta-cyfluthrin   | 0            | 12           | Н   |  |  |  |  |
| Brigade 2EC*, others           | 2.6 to 6.4 fl oz/A   | bifenthrin  | 3            | 12           | Н   |  |  |  |  |
| Danitol 2.4EC*                 | 10.67 to 16.0 fl oz/A  | fenpropathrin   | 7            | 24           | Н   |  |  |  |  |
| Declare*                       | 1.02 to 1.54 fl oz/A   | gamma-cyhalothrin                                       | 1            | 24           | Н   |  |  |  |  |
| Hero EW*                       | 4.0 to 10.3 fl oz/A  | zeta-cypermethrin + bifenthrin                          | 3            | 12           | Н   |  |  |  |  |
| Lambda-Cy 1EC*, others         | 2.56 to 3.84 fl oz/A   | lambda-cyhalothrin                                      | 1            | 24           | Н   |  |  |  |  |
| Mustang Maxx*                  | 1.28 to 4.0 fl oz/A  | zeta-cypermethrin                                       | 1            | 12           | Н   |  |  |  |  |
| Permethrin 3.2EC*, others      | 4.0 to 8.0 fl oz/A   | permethrin  | 0            | 12           | Н   |  |  |  |  |
| Tombstone*, others             | 0.8 to 2.8 fl oz/A   | cyfluthrin  | 0            | 12           | Н   |  |  |  |  |
| Warrior II*                    | 1.28 to 1.92 fl oz/A   | lambda-cyhalothrin                                      | 1            | 24           | Н   |  |  |  |  |
| Combo products containing      | a pyrethroid   |   |              |              |     |  |  |  |  |
| Athena*                        | 7.0 to 17.0 fl oz/A  | bifenthrin + avermectin B1 (Group 6)                    | 7            | 12           | Н   |  |  |  |  |
| Besiege*                       | 6.0 to 9.0 fl oz/A   | lambda-cyhalothrin + chlorantraniliprole (Group 28)     | 1            | 24           | Н   |  |  |  |  |
| Endigo ZC*                     | 4.0 to 4.5 fl oz/A   | lambda-cyhalothrin + thiamethoxam (Group 4A)            | 1            | 24           | Н   |  |  |  |  |
| Gladiator*                     | 19.0 fl oz/A   | zeta-cypermethrin + abamectin (Group 6)                 | 7            | 12           | Н   |  |  |  |  |
| Savoy EC*                      | 6.0 to 12.9 fl oz/A  | bifenthrin + acetamiprid                                | 7            | 12           | Н   |  |  |  |  |

| Group 4A Neoni                     | cotinoid Insectici   | des Registered for Use on Summer S   | quash    |            |           |  |  |  |  |
|------------------------------------|--|--|----------|------------|-----------|--|--|--|--|
| Apply one of the following         | Apply one of the following formulations (check if the product label lists the insect you intend to spray; the label is the law): |  |          |            |           |  |  |  |  |
| Product Name<br>(*=Restricted Use) | Product Rate   | Active Ingredient(s)   | PHI (d)  | REI<br>(h) | Bee<br>TR |  |  |  |  |
| Admire Pro                         | 7.0 to 10.5 fl oz/A  | imidacloprid - soil  | 21       | 12         | Н         |  |  |  |  |
| Assail 30SG                        | 2.5 to 5.3 oz/A  | acetamiprid  | 0        | 12         | M         |  |  |  |  |
| Belay 2.13SC                       | 9.0 to 12.0 fl oz/A  | clothianidin - soil/drip   | 21       | 12         | Н         |  |  |  |  |
| Belay 2.13SC                       | 3.0 to 4.0 fl oz/A   | clothianidin - <b>foliar</b> (note: phi: do not make application after 4 <sup>th</sup> true leaf has unfolded) | see note | 12         | Н         |  |  |  |  |
| Actara 25WDG                       | 1.5 to 5.5 oz/A  | thiamethoxam   | 0        | 12         | Н         |  |  |  |  |
| Platinum 75SG                      | 1.7 to 3.7 oz/A  | thiamethoxam   | 30       | 12         | Н         |  |  |  |  |
| Scorpion 35SL                      | 9.0 to 10.5 fl oz/A  | dinotefuran - soil/drip  | 21       | 12         | Н         |  |  |  |  |
| Scorpion 35SL                      | 2.0 to 7.0 fl oz/A   | dinotefuran - foliar   | 1        | 12         | Н         |  |  |  |  |
| Venom 70SG                         | 5.0 to 7.5 oz/A  | dinotefuran - soil/drip  | 21       | 12         | Н         |  |  |  |  |
| Venom 70SG                         | 1.0 to 4.0 oz/A  | dinotefuran - foliar   | 1        | 12         | Н         |  |  |  |  |
| Combo products contai              | ning a neonicotinoid   |  |          |            |           |  |  |  |  |
| Durivo                             | 10.0 to 13.0 fl oz/A   | thiamethoxam + chlorantraniliprole (Group 28)  | 30       | 12         | Н         |  |  |  |  |
| Endigo ZC*                         | 4.0 to 4.5 fl oz/A   | thiamethoxam + lambda-cyhalothrin (Group 3A)   | 1        | 24         | Н         |  |  |  |  |
| Savoy EC*                          | 6.0 to 12.9 fl oz/A  | acetamiprid + bifenthrin (Group 3A)  | 7        | 12         | Н         |  |  |  |  |
| Voliam Flexi                       | 4.0 to 7.0 oz/A  | thiamethoxam + chlorantraniliprole (Group 28)  | 1        | 12         | Н         |  |  |  |  |

## **Disease Control**

# THE LABEL IS THE LAW-see the Pesticide Use Disclaimer on the first page of chapter F. Recommended Fungicides

## **Nematodes**

See also sections E 1.5. Soil Fumigation and E 1.6. Nematode Control. Use fumigants listed in section E 1.5., or nematicides listed below. Consult the label.

| Code | Product Name       | Product Rate   | Active        | PHI | REI | Bee |
|------|--------------------|--|---------------|-----|-----|-----|
|      | (*=Restricted Use) |  | Ingredient(s) | (d) | (h) | TR  |
| 1A   | Vydate L*          | 1.0 to 2.0 gal/A Incorporate into top 2-4 inches of soil, OR     | oxamyl        | 1   | 48  | Н   |
|      |                    | 2.0 to 4.0 pt/A apply 2 w after planting and repeat 2-3 w later. |               |     |     |     |
| 7    | Velum Prime 4.16SC | 6.5 to 6.84 fl oz/A  | fluopyram     | 0   | 12  |     |
|      | Nimitz 4EC         | 3.5 to 5.0 pt/A incorporate or drip-apply 7 d before planting    | fluensulfone  | n/a | 12  | N   |

## **Seed Treatment**

Check with your seed company if seed has been treated with an insecticide and fungicide. For untreated seed, use a mixture of Thiram 480DP (4.5 fl oz /100 lb seed) and an approved commercially available insecticide.

## Damping-off caused by Phytophthora, Pythium, and Rhizoctonia

| Code     | Product Name                   | Product Rate   | Active Ingredient(s)         | PHI          | REI | Bee |
|----------|--------------------------------|--|------------------------------|--------------|-----|-----|
|          | (*=Restricted Use)             |  |                              | ( <b>d</b> ) | (h) | TR  |
| Apply or | ne of the following at-pla     | nting (see label for application timing, methods,  | , and restrictions):         |              |     |     |
| Phytoph  | thora and Pythium Root         | Rot  |                              |              |     |     |
| 4        | Ridomil Gold 4SL <sup>1</sup>  | 1.0 to 2.0 pt/A  | mefenoxam                    | 5            | 48  | N   |
| 4        | Ultra Flourish 2E <sup>1</sup> | 2.0 to 4.0 pt/A  | mefenoxam                    | 5            | 48  | N   |
| 4        | MetaStar 2E AG <sup>1</sup>    | 4.0 to 8.0 pt/A  | metalaxyl                    | AP           | 48  | N   |
| Phytoph  | thora, Pythium, and Rhi        | zoctonia Root Rot  |                              |              |     |     |
| 4 + 11   | Uniform 3.66SE                 | 0.34 fl oz/1000 ft row. Avoid direct seed  | mefenoxam +                  | AP           | 0   | N   |
|          |                                | contact, which may cause delayed emergence.  | azoxystrobin                 |              |     |     |
| Rhizocto | onia root rot                  |  |                              |              |     |     |
| 11       | azoxystrobin 2.08F             | 0.40 to 0.80 fl oz/1000 ft row   | azoxystrobin                 | 1            | 4   | N   |
| Pythium  | root rot only                  |  |                              |              | •   | •   |
| 28       | Previcur Flex 6F               | 1.2 pt/A in transplant water, drip irrigation, or direct spray at base of plant and soil | propamocarb<br>hydrochloride | 2            | 12  | N   |

To determine the amount of Ridomil Gold, Ultra Flourish or MetaStar needed per acre, use the following calibration formula for changing from broadcast to band application: [Band width (ft) / row spacing (ft)] x broadcast rate (lb/A) = Amount needed lb/A.

## **Bacterial and Fungal Diseases**

#### **Bacterial Wilt**

Controlling striped and spotted cucumber beetles is essential for preventing bacterial wilt. See preceding "Cucumber Beetle" section under Insect Control for specific recommendations. Insecticide applications made at seeding may not prevent beetle damage season long, therefore, additional foliar insecticide applications may be necessary.

## **Choanophora Fruit Rot**

This disease occurs during warm wet weather and develops predominantly on flowers or fruit near the ground. Management is difficult because disease development is rapid, and weather dependent. Fungicide sprays are not effective because flowers, which open daily, must be protected immediately. Practices that reduce soil moisture or reduce soil contact, such as raised beds and plastic mulch, may be beneficial.

### **Downy Mildew**

Scout fields early in the growing season. Begin sprays when plants meet in the row or if disease occurrence is predicted for the region (check the Cucurbit Downy Mildew Forecasting website at <a href="https://cdm.ipmpipe.org">https://cdm.ipmpipe.org</a>). Strains of the Downy Mildew pathogen that infect one cucurbit crop may not affect summer squash. Unnecessary fungicide application can be avoided by not spraying until disease is predicted in the region on watermelon. Preventative applications are much more effective than applications made after detection.

## Materials with different FRAC codes should be alternated to reduce the chances for fungicide resistance development.

| Code      | Product Name               | Product Rate  | Active Ingredient(s)             | PHI | REI | Bee |
|-----------|----------------------------|---|----------------------------------|-----|-----|-----|
|           | (*=Restricted Use)         |   |                                  | (d) | (h) | TR  |
| Sprays sh | ould be applied on a 7-o   | day schedule when disease is forecast or p          | resent in the region.            |     |     |     |
| Under sev | vere disease conditions s  | spray interval may be reduced IF the labe           | l allows.                        |     |     |     |
| TANK-M    | IX one of the following    | products with a protectant such as chlore           | othalonil 6F 1.5 to 2.0 pt/A:    |     |     |     |
| 49 + 40   | Orondis Ultra 2.33SC       | 5.5 to 8.0 fl oz/A                                  | oxathiapiprolin + mandipropamid  | 0   | 4   |     |
| 49+M05    | Orondis Opti               | 1.75 to 2.5 pt/A contains protectant                | oxathiapiprolin + chlorothalonil | 0   | 12  |     |
| 21        | Ranman 400SC               | 2.10 to 2.75 fl oz/A (do not apply with             | cyazofamid                       | 0   | 12  | L   |
|           |                            | <b>copper</b> ; see label for details) <sup>1</sup> |                                  |     |     |     |
| Other ma  | terials for use in rotatio | on as tank mix partners with a protectant           | 1                                |     |     |     |
| 28        | Previcur Flex 6F           | 1.2 pt/A  | propamocarb hydrochloride        | 2   | 12  | N   |
| 43        | Presidio 4SC               | 4.0 fl oz/A ( <b>caution</b> : pathogen is now      | fluopicolide                     | 2   | 12  | L   |
|           |                            | less sensitive to Presidio)                         |                                  |     |     |     |
| 40 + 45   | Zampro 525SC               | 14.0 fl oz/A  | dimethomorph + ametoctradin      | 0   | 12  |     |
| 22        | Elumin 4SC                 | 8.0 fl oz/A   | ethaboxam                        | 2   | 12  |     |
| M03+22    | Gavel 75DF                 | 1.5 to 2.0 lb/A contains protectant                 | mancozeb + zoxamide              | 5   | 48  |     |
| M05+22    | Zing! 4.9SC                | 36 fl oz/A contains protectant                      | chlorothalonil + zoxamide        | 0   | 12  | N   |
| M05+27    | Ariston 42SC               | 1.9 to 3.0 pt/A contains protectant                 | chlorothalonil + cymoxanil       | 3   | 12  |     |
| 11 + 27   | Tanos 50DF                 | 8.0 oz/A  | famoxadone + cymoxanil           | 3   | 12  |     |
| 27        | Curzate 60DF               | 3.2 to 5.0 oz/A                                     | cymoxanil                        | 3   | 12  | N   |
| 29        | Omega 500F                 | 12.0 to 24.0 fl oz/A                                | fluazinam                        | 7   | 12  | N   |
| 40        | Forum 4.17SC               | 6.0 fl oz/A   | dimethomorph                     | 0   | 12  | N   |

<sup>&</sup>lt;sup>1</sup>Ranman should be tank mixed with an organosilicone surfactant when disease is severe, or a non-ionic surfactant or blend of organosilicone and non-ionic surfactant disease is moderate or light.

## **Phytophthora Crown and Fruit Rot**

Multiple practices should be used to minimize the occurrence of this disease. Rotate away from susceptible crops (such as peppers, eggplants, tomatoes, lima and snap beans, and other cucurbits) for as long as possible. Pre-plant fumigants will also suppress disease. Fields should be adequately drained to ensure that water does not accumulate around the base of the plant. Once the canopy closes, subsoil between the rows to allow for faster drainage following rainfall.

Materials with different modes of action (FRAC codes) should always be alternated to reduce the chances for fungicide resistance development. Apply fungicides when conditions are favorable for disease development. Fruit are susceptible at all growth stages and must be protected season-long. (continued next page)

Phytophthora Crown and Fruit Rot - continued

| Code          | Product Name                     | Product Rate   | Active Ingredient(s)  | PHI   | REI          | Bee |
|---------------|----------------------------------|--|---|-------|--------------|-----|
|               | (*=Restricted Use)               |  |   | (d)   | ( <b>h</b> ) | TR  |
| Apply on      | of the following formulation     | ns pre-plant for early season contr  | ol:   |       |              |     |
| 4             | MetaStar 2E AG                   | 4.0 to 8.0 pt/A  | metalaxyl   | AP    | 48           | N   |
| 4             | Ridomil Gold 4SL                 | 1.0 to 2.0 pt/A  | mefenoxam   | 5     | 48           | N   |
| 4             | Ultra Flourish 2E                | 2.0 to 4.0 pt/A  | mefenoxam   | 5     | 48           | N   |
| <b>4</b> + 11 | Uniform 3.66SE                   | 0.34 fl oz/1000 ft row   | mefenoxam + azoxystrobin                                      | AP    | 0            | N   |
| 28            | Previcur Flex 6F                 | 1.2 pt/A in transplant water, drip irrigation, or spray directed to the base of the plants and soil. | rigation, or spray directed to e base of the plants and soil. |       | 12           | N   |
| 49 + <b>4</b> | Orondis Gold 1.67SC <sup>1</sup> | 28.0 to 55.0 fl oz/A in furrow or by drip  | oxathiapiprolin + mefenoxam                                   | 5     | 48           |     |
| When cor      | ditions favor disease develo     | pment, apply one of the following '  | WITH FIXED COPPER at labeled                                  | rates |              |     |
| (for supp     | ression only):                   |  |   |       |              |     |
| 49 + 40       | Orondis Ultra 2.33SC             | 5.5 to 8.0 fl oz/A   | oxathiapiprolin + mandipropamid                               | 0     | 4            |     |
| 49+M05        | Orondis Opti                     | 1.75 to 2.5 pt/A   | oxathiapiprolin + chlorothalonil                              | 0     | 12           |     |
| 40            | Revus 2.08F                      | 8.0 fl oz/A  | mandipropamid   | 0     | 4            |     |
| 40 + 45       | Zampro 525SC                     | 14.0 fl oz/A   | dimethomorph + ametoctradin                                   | 0     | 12           |     |
| 22            | Elumin 4SC                       | 8 fl oz/A  | ethaboxam   | 2     | 12           |     |
| 43            | Presidio 4SC <sup>2</sup>        | 4.0 fl oz/A  | fluopicolide  | 2     | 12           | L   |
| M03+22        | Gavel 75DF                       | 1.5 to 2.0 lb/A  | mancozeb + zoxamide   | 5     | 48           |     |
| 21            | Ranman 400SC                     | 2.75 fl oz/A ( <b>do not apply with copper</b> ; see label for details) <sup>3</sup>                 | cyazofamid  | 0     | 12           | L   |
| 40            | Forum 4.17SC                     | 6.0 fl oz/A  | dimethomorph  | 0     | 12           | N   |
| M05+22        | Zing! 4.9SC                      | 36 fl oz/A   | chlorothalonil + zoxamide                                     | 0     | 12           | N   |

<sup>&</sup>lt;sup>1</sup>Do not follow soil applications of Orondis Gold 1.67SC with foliar applications of oxathiapiprolin-containing products.

## Plectosporium Blight (Microdochium blight)

A 3-year rotation with crops other than cucurbits is advised. It is important to achieve maximum foliage coverage with the fungicide application.

| Code   | Product Name                     | Product Rate               | Active Ingredient(s)                             | PHI        | REI          | Bee     |  |  |  |  |
|--|----------------------------------|----------------------------|--|------------|--------------|---------|--|--|--|--|
|  | (*=Restricted Use)               |                            |  | <b>(d)</b> | ( <b>h</b> ) | TR      |  |  |  |  |
| Once sym   | ptoms appear on petioles or      | after fruit form, apply or | ne of the following and repeat every 7 to 10 d ( | a spray    | schedu       | le that |  |  |  |  |
| rotates Cabrio 20EG or Flint Extra 500SC with chlorothalonil will also provide control (note: do not apply Flint Extra 500SC |                                  |                            |  |            |              |         |  |  |  |  |
| near Con   | near Concord grapes, see label): |                            |  |            |              |         |  |  |  |  |
| M03  | mancozeb 75DF                    | 2.0 to 3.0 lb/A            | mancozeb   | 5          | 24           | N       |  |  |  |  |
| M05  | chlorothalonil 6F                | 2.0 to 3.0 pt/A            | chlorothalonil                                   | 0          | 12           | N       |  |  |  |  |
| 3 + 11   | Quadris Top 1.67SC <sup>1</sup>  | 12.0 to 14.0 fl oz/A       | difenoconazole + azoxystrobin                    | 1          | 12           |         |  |  |  |  |
| 7 + 11   | Pristine 38WG <sup>2</sup>       | 18.5 oz/A                  | boscalid + pyraclostrobin                        | 0          | 12           |         |  |  |  |  |
| 7 + 11   | Merivon 2.09SC <sup>2</sup>      | 5.5 fl oz/A                | fluxapyroxad + pyraclostrobin                    | 0          | 12           | N       |  |  |  |  |

<sup>&</sup>lt;sup>1</sup>Do not apply near apples, see label. <sup>2</sup>Tank mixes of additives, adjuvants, and/or other products may result in crop injury.

#### **Powderv Mildew**

Some varieties have intermediate resistance; they should be used if possible (see Recommended Varieties above). The fungus that causes cucurbit Powdery mildew has developed resistance to high-risk fungicides. Resistance to strobilurin (FRAC code 11) and DMI (FRAC code 3) fungicides have been reported in the Eastern U.S. Proper fungicide management should be followed to help delay the development of resistance and minimize control failures. Powdery Mildew generally occurs from mid-July until the end of the season. Once observed in the area or detected by scouting (1 lesion on the underside of 45 old leaves per acre), begin the following fungicide program:

| Code   | Product Name  | Product Rate        | Active Ingredient(s)     | PHI          | REI | Bee |  |  |  |  |  |
|--------|---|---------------------|--------------------------|--------------|-----|-----|--|--|--|--|--|
|        | (*=Restricted Use)  |                     |                          | ( <b>d</b> ) | (h) | TR  |  |  |  |  |  |
| TANK-M | TANK-MIX one of these products with a protectant such as chlorothalonil 6F 2.0 to 3.0 pt/A: |                     |                          |              |     |     |  |  |  |  |  |
| 50     | Vivando 2.5SC <sup>1</sup>  | 15.4 fl oz/A        | metrafenone              | 0            | 12  |     |  |  |  |  |  |
| 3 + 7  | Luna Experience 3.34SC <sup>2</sup>   | 6.0 to 17.0 fl oz/A | tebuconazole + fluopyram | 7            | 12  |     |  |  |  |  |  |

Powdery Mildew - continued next page

<sup>&</sup>lt;sup>2</sup>Presidio may also be applied through the drip irrigation (see label). Soil drench followed by drip application has given good results in some trials on crown rot caused by *Phytophthora capsici*.

<sup>&</sup>lt;sup>3</sup>Ranman should be tank mixed with an organosilicone surfactant when disease is severe, or a non-ionic surfactant or blend of organosilicone and non-ionic surfactant disease is moderate or light.

#### F. Summer Squash

Powdery Mildew - continued

| AND AL  | TERNATE with a TANK-        | MIX of one of the following an | d a protectant such as chlorothalonil 6F 2.0 | ) to 3.0 | pt/A: |   |
|---------|-----------------------------|--------------------------------|--|----------|-------|---|
| 3       | Procure 480SC               | 4.0 to 8.0 fl oz/A             | triflumizole                                 | 0        | 12    | N |
| 3       | Proline 480SC               | 5.7 fl oz/A                    | prothioconazole                              | 7        | 12    |   |
| 3       | Rally 40WSP                 | 2.5 to 5.0 oz/A                | myclobutanil                                 | 0        | 24    | N |
| 3       | tebuconazole 3.6F           | 4.0 to 6.0 fl oz/A             | 4.0 to 6.0 fl oz/A tebuconazole              |          | 12    | N |
| 3       | Rhyme 2.08SC                | 5.0 to 7.0 fl oz/A             | flutriafol                                   | 0        | 12    |   |
| 3 + 7   | Aprovia Top 1.62EC          | 10.5 to 13.5 fl oz/A           | difenoconazole + benzovindiflupyr            | 0        | 12    |   |
| 39      | Magister 1.6SC <sup>3</sup> | 24.0 to 36.0 fl oz/A           | 24.0 to 36.0 fl oz/A fenazaquin              |          | 12    | Н |
| 7 + 12  | Miravis Prime               | 9.2 to 11.4 fl oz/A            | 11.4 fl oz/A pydiflumetofen + fludioxonil    |          | 12    |   |
| U13     | Gatten 5EC                  | 6.0 to 8.0 fl oz/A             | flutianil                                    | 0        | 12    |   |
| OR with | one of the following:       |                                |  |          |       |   |
| 3 + 9   | Inspire Super 2.82EW        | 16.0 to 20.0 fl oz/A           | difenoconazole + cyprodinil                  | 7        | 12    |   |
| 7       | Fontelis 1.67SC             | 12.0 to 16.0 fl oz/A           | penthiopyrad                                 | 1        | 12    | L |
| 7 + 11  | Pristine 38WG <sup>4</sup>  | 12.5 to 18.5 oz/A              | boscalid + pyraclostrobin                    | 0        | 12    |   |
| P05     | Regalia (OMRI)              | 4.0 qt/A                       | Extract of Reynoutria sachalinensis          | 0        | 4     |   |
| U06     | Torino 0.85SC               | 3.4 fl oz/A                    | 3.4 fl oz/A cyflufenamid                     |          | 4     |   |

<sup>&</sup>lt;sup>1</sup>Do not mix Vivando with horticultural oils.

## Scab

Select scab-resistant varieties. The fungus that causes scab typically occurs during periods of cool, wet weather when temperatures are below normal. Rotate away from fields with a history of scab for at least 2 years.

| Code      | Product Name<br>(*=Restricted Use)                             | Product Rate    | Active Ingredient(s) | PHI (d) | REI<br>(h) | Bee<br>TR |  |  |  |  |  |
|-----------|--|-----------------|----------------------|---------|------------|-----------|--|--|--|--|--|
| Begin spr | Begin sprays as true leaves form and repeat every 5 to 7 days: |                 |                      |         |            |           |  |  |  |  |  |
| M05       | chlorothalonil 6F  | 2.0 to 3.0 pt/A | chlorothalonil       | 0       | 12         | N         |  |  |  |  |  |

## Viruses (WMV, PRSV, ZYMV, and CMV)

The most prevalent virus in the mid-Atlantic region is WMV, followed by PRSV, ZYMV, and CMV. Varieties with multiple resistance packages are available (see table Recommended Varieties). Varieties expressing the precocious yellowing gene such as "Multipik" will mask the greening of fruit caused by WMV and CMV but will become distorted when infected with either PRSV or ZYMV. All 4 viruses may be detected at some level in squash fields in the region in any given year, therefore plant varieties with resistance to more than one virus. The following control measures should also be used. Plant fields as far apart as possible from existing cucurbit plantings to reduce the chances for aphid transmission. Using reflective mulch may help to prevent aphid transmission of viruses.

<sup>&</sup>lt;sup>2</sup>A mild yellowing on leaf margins is sometimes seen following application of Luna Experience in cucurbits.

<sup>&</sup>lt;sup>3</sup>Do not make more than one application per year of Magister.

<sup>&</sup>lt;sup>4</sup>Tank mixes of additives, adjuvants, and/or other products may result in crop injury.

## **Sweet Corn**

## **Recommended Varieties**

| Typo                | Variety <sup>1</sup> | Relative | Kernel   |    | Dis | ease Re | sistance <sup>3</sup> |    | Bt Insect               |
|---------------------|----------------------|----------|--|----|-----|---------|-----------------------|----|-------------------------|
| Type                | ·                    | Maturity | Type <sup>2</sup>  | Et | Pst | Ps      | MDMV                  | Bm | Resistance <sup>4</sup> |
| Fresh               | Temptation           | 72       | Sugary Enhanced  |    |     |         |                       |    |                         |
| Market              | Temptation II (GMO)  | 72       | Sugary Enhanced  |    |     |         |                       |    | Performance             |
| Bicolor             | Xtra Tender 2472 XR  | 72       | Augmented Shrunken   |    |     | R       |                       |    |                         |
|                     | Awesome              | 74       | Synergistic  |    | I   |         |                       |    |                         |
|                     | Nirvana              | 74       | Augmented Shrunken   |    |     |         |                       |    |                         |
|                     | Affection            | 78       | Supersweet   |    | I   |         |                       |    |                         |
|                     | BSS0977(GMO)         | 78       | Supersweet   | I  | I   | R       |                       |    | Attribute               |
|                     | Xtra-Tender 278A     | 78       | Augmented Shrunken   | I  | I   |         |                       | I  |                         |
|                     | Montauk              | 79       | Synergistic  | I  | I   |         |                       |    |                         |
|                     | Obsession            | 79       | Augmented Shrunken   | I  | I   | R       |                       |    |                         |
|                     | Obsession II (GMO)   | 79       | Augmented Shrunken   | I  | I   | R       |                       |    | Performanc              |
|                     | Summer Sweet 7902R   | 79       | Supersweet   | R  | I   | R       |                       | I  |                         |
|                     | BC0805 (GMO)         | 82       | Synergistic  |    |     | I       |                       | I  | Attribute               |
|                     | Providence           | 82       | Synergistic  |    |     | R       |                       | I  |                         |
|                     | Serendipity          | 82       | Synergistic  |    |     |         |                       | I  |                         |
|                     | Delectable           | 84       | Sugary Enhanced  | I  | I   | R       | R                     |    |                         |
| Fresh               | Natalie              | 72       | Supersweet   |    |     | R       |                       |    |                         |
| Market              | Nicole               | 72       | Supersweet   |    |     | R       | R                     |    |                         |
| White               | Xtra-Tender 372      | 72       | Augmented Shrunken   |    | I   |         |                       | I  |                         |
|                     | Sweet Ice            | 74       | Synergistic  |    | I   |         |                       |    |                         |
|                     | Whiteout             | 74       | Sugary Enhanced  | I  | I   |         |                       |    |                         |
|                     | Eden                 | 76       | Augmented Shrunken   |    |     |         |                       |    |                         |
|                     | XTH 3174             | 76       | Augmented Shrunken   | I  |     |         |                       |    |                         |
|                     | Coronado             | 77       | Supersweet   |    |     | R       |                       |    |                         |
|                     | Xtra-Tender 378A     | 78       | Augmented Shrunken   |    | I   |         |                       | I  |                         |
|                     | Summer Sweet 8909MRW | 79       | Supersweet   | I  |     | R       |                       | I  |                         |
|                     | SV1580SC             | 80       | Supersweet   | I  |     | R       |                       |    |                         |
|                     | Mattapoisett         | 80       | Synergistic  | I  | I   | I       |                       |    |                         |
|                     | Devotion             | 82       | Augmented Shrunken   |    | I   |         |                       |    |                         |
|                     | Silver King          | 82       | Sugary Enhanced  | I  | I   | I       |                       | I  |                         |
|                     | Argent               | 83       | Sugary Enhanced  | I  | R   | I       |                       |    |                         |
| Fresh               | Vision               | 73       | Augmented Shrunken   |    | I   |         |                       | I  |                         |
| Market              | Incredible           | 82       | Sugary Enhanced  |    | Ī   | R       | R                     |    |                         |
| Yellow              |                      |          | , and the second |    | _   |         |                       |    |                         |
| Processing          | Protégé              | 77       | Supersweet   | R  | I   | R       |                       | R  |                         |
| Yellow <sup>5</sup> | GH 6462              | 83       | Sugary Normal  | I  | I   | R       | I                     | I  | 1                       |
|                     | GH 9597              | 83       | Sugary Normal  | I  | R   | R       | R                     |    | 1                       |
|                     | SS Jubilee Plus      | 83       | Supersweet   |    |     | R       |                       | I  | 1                       |
|                     | GSS 1453             | 84       | Supersweet   | R  |     | R       |                       |    | 1                       |
|                     | Overland             | 84       | Supersweet   | R  | R   | R       |                       | I  |                         |

#### <sup>1</sup>Listed by relative maturity.

<sup>&</sup>lt;sup>2</sup>See also: "Sweet Corn Genetics and Isolation Requirements" below.

<sup>&</sup>lt;sup>3</sup>R=resistance; I=intermediate/partial resistance. Et=Northern Corn Leaf Blight caused by *Exserohilum turcicum*, Pst=Stewart's Wilt caused by *Pantoea stewartii*, Ps=Common Rust caused by *Puccinia sorghi*, MDMV=Maize Dwarf Mosaic Virus, Bm=Southern Corn Leaf Blight caused by *Bipolaris maydis*.

<sup>&</sup>lt;sup>4</sup>Insect resistance from *Bacillus thuringiensis* transgenes is available in some varieties. Attribute varieties have the Cry1Ab gene for corn earworm and European corn borer resistance. Performance Series varieties have the Cry1A.105 and Cry2AB genes for corn earworm, European corn borer and fall armyworm resistance, as well as the transgenes conferring glyphosate resistance.

<sup>&</sup>lt;sup>5</sup>Processors requirements must be considered. Consult the DE Extension Vegetable and Small Fruits Program for variety trial results at: http://extension.udel.edu/ag/vegetable-fruit-resources/vegetable-small-fruits-program/variety-trial-results/.

#### **Recommended Nutrients Based on Soil Tests**

In addition to using the table below, check the suggestions on rate, timing, and placement of nutrients in your soil test report and chapter B Soil and Nutrient Management. Your state's soil test report recommendations and/or your farm's nutrient management plan supersede recommendations found below.

|                     |                    | Soi                                  | l Phospl | horus Le | evel      | So                      | il Potas | sium Le | vel       |                                       |
|---------------------|--------------------|--------------------------------------|----------|----------|-----------|-------------------------|----------|---------|-----------|---------------------------------------|
| Sweet               |                    | Low                                  | Med      | High     | Very      | Low                     | Med      | High    | Very      |                                       |
| Corn <sup>1,2</sup> |                    |                                      |          | (Opt)    | High      |                         |          | (Opt)   | High      |                                       |
|                     | N (lb/A)           | P <sub>2</sub> O <sub>5</sub> (lb/A) |          |          |           | K <sub>2</sub> O (lb/A) |          |         |           | Nutrient Timing and Method            |
|                     | 125-175            | 160                                  | 120      | 80       | $0^{3,4}$ | 160                     | 120      | 80      | $0^{3,4}$ | Total nutrient recommended            |
| Fresh               | 40-60 <sup>5</sup> | 120                                  | 100      | 60       | $0^{3}$   | 120                     | 100      | 60      | $0^{3}$   | Broadcast and disk-in                 |
| Market              | 20                 | 40                                   | 20       | 20       | $0^{3,4}$ | 40                      | 20       | 20      | $0^{3,4}$ | Band-place with planter               |
|                     | $50-100^5$         | 0                                    | 0        | 0        | 0         | 0                       | 0        | 0       | 0         | Sidedress when corn is 12 inches tall |
|                     | 150-200            | 160                                  | 120      | 80       | $0^{3,4}$ | 160                     | 120      | 80      | $0^{3,4}$ | Total nutrient recommended            |
| Processing          | 55-80              | 120                                  | 100      | 60       | $0^{3}$   | 120                     | 100      | 60      | $0^{3}$   | Broadcast and disk-in                 |
| Frocessing          | 20                 | 40                                   | 20       | 20       | $0^{3,4}$ | 40                      | 20       | 20      | $0^{3,4}$ | Band-place with planter               |
|                     | 50-100             | 0                                    | 0        | 0        | 0         | 0                       | 0        | 0       | 0         | Sidedress 2 weeks after emergence     |

<sup>&</sup>lt;sup>1</sup>Apply 1 to 2 lb/A of boron (B) with broadcast fertilizer; see also Table B-7. in chapter B Soil and Nutrient Management. <sup>2</sup>Apply 20-30 lb/A of sulfur (S) for most soils. <sup>3</sup>In VA, crop replacement values of 40 lb/A of P<sub>2</sub>O<sub>5</sub> and 40 lb/A of K<sub>2</sub>O are recommended on soils testing Very High. <sup>4</sup>For early planting when soil temperatures are low, band 20 lb/A P<sub>2</sub>O<sub>5</sub> and 20 lb/A K<sub>2</sub>O when soil tests are Very High to facilitate early growth. <sup>5</sup>On very sandy soils, reduce the amount of N applied via broadcast application and disked-in. Instead, split N applications to include an additional split when corn is 6 in. tall of 40 lb/A of N. So, N is applied with the broadcast fertilizer, at-planting in a band, when corn is 6 in. tall, and again when corn is 12 in. tall. In NJ, consult your Extension Agent for information on the approved pre-sidedress nitrate test.

## **Plant Tissue Testing**

Plant tissue testing can be a valuable tool to assess crop nutrient status during the growing season to aid with inseason fertility programs or to evaluate potential deficiencies or toxicities. Critical sweet corn tissue test values for most recently matured leaves at the 30-inch growth stage are: N 2.5-4 %, P 0.2-0.4 %, K 2.5-4 %, 0.5-0.8 %, Mg 0.2-0.4 % and S 0.2-0.4 %. For additional nutrients and other growth stages consult with a tissue testing laboratory or this web link at the University of Florida: <a href="https://edis.ifas.ufl.edu/publication/ep081">https://edis.ifas.ufl.edu/publication/ep081</a>.

## Pre-sidedress Soil Nitrogen Test (PSNT)

The PSNT was developed to determine the need for sidedress nitrogen (N) on corn. The PSNT is effective for soils with loamy-texture and high organic matter or where manure has been applied. Sandy soils with low organic matter are already known to have low N availability. Contact your county Extension Agent/Educator for information on sampling and using the PSNT (NJ and PA only).

## **Sweet Corn Genetics and Isolation Requirements**

Tenderness of corn kernels is determined by the silk parent. However, kernel sweetness is determined by both tassel and silk parents. Therefore, pollen from varieties and types other than the one planted in the field may interfere with sweetness, and isolation through distance or different silking dates may be necessary. For example, all sweet corn must be isolated from field and popcorn varieties by at least 500 ft. Certain sweet corn varieties must be isolated from each other by at least 500 ft or a difference in silking date of at least 12 days. The table below may be used to determine which varieties must be isolated from each other during pollination.

| Variety                                 | Genes             | Variety                              | Kernel               | Grow Apart                  |
|---|-------------------|--------------------------------------|----------------------|-----------------------------|
| Class                                   | Present           | Examples                             | Properties           | from Class(es) <sup>1</sup> |
| Normal                                  | su                | Silver Queen,                        | 100% normal          | Supersweet                  |
|   |                   | Stowells Evergreen                   |                      | Augmented Shrunken          |
| Sugary Enhanced                         | su, se (1 copy)   | Silverado,                           | 75% normal           | Supersweet                  |
| (heterozygous)                          |                   | Argent                               | 25% sugary enhanced  | Augmented Shrunken          |
| Sugary Enhanced                         | su, se (2 copies) | Table Sweet <sup>TM</sup> varieties, | 100% sugary enhanced | Supersweet                  |
| (homozygous)                            |                   | Silver King, Sugar Snow II,          |                      | Augmented Shrunken          |
|   |                   | Imaculata, Brilliance                |                      |                             |
| Supersweet                              | sh <sub>2</sub>   | Snow White,                          | 100% supersweet      | Normal                      |
|   |                   | Boreal, Millenium                    |                      | Sugary Enhanced (all)       |
|   |                   |                                      |                      | Synergistic (all)           |
| Synergistic                             | su, se (1 copy)   | Sweet Breed <sup>TM</sup> varieties  | 56% normal           | Supersweet                  |
| (Heterozygous se with sh <sub>2</sub> ) | $sh_2 (1 copy)$   |                                      | 19% sugary enhanced  | Augmented Shrunken          |
|   |                   |                                      | 25% supersweet       |                             |

Sweet Corn Genetics and Isolation Requirements - continued next page

Sweet Corn Genetics and Isolation Requirements - continued

| Variety                               | Genes                      | Variety                                | Kernel                 | Grow Apart                  |
|---------------------------------------|----------------------------|--|------------------------|-----------------------------|
| Class                                 | Present                    | Examples                               | Properties             | from Class(es) <sup>1</sup> |
| Synergistic                           | su, se (2 copies)          | TripleSweet™ varieties,                | 75% sugary enhanced    | Supersweet                  |
| (Homozygous se with sh <sub>2</sub> ) | $sh_2 (1 copy)$            | Cinderella                             | 25% tender supersweet  | Augmented Shrunken          |
| Synergistic                           | su, se (2 copies)          | Misquamicut,                           | 75% sugary enhanced    | Supersweet                  |
| (Homozygous se with bt <sub>2</sub> ) | bt <sub>2</sub> (1 copy)   | Avalon                                 | 25% tender supersweet  | Augmented Shrunken          |
| Augmented Shrunken                    | se (2 copies)              | Gourmet Sweet <sup>TM</sup> varieties, | 100% tender supersweet | Normal                      |
|                                       | sh <sub>2</sub> (2 copies) | Multisweet <sup>TM</sup> varieties,    |                        | Sugary Enhanced (all)       |
|                                       |                            | Xtra-Tender <sup>TM</sup> varieties    |                        | Synergistic (all)           |
| Mirai <sup>TM</sup>                   | su, se (2 copies)          | Mirai 002                              | 100% tender supersweet | None necessary              |
|                                       | sh <sub>2</sub> (2 copies) |  |                        | •                           |

<sup>&</sup>lt;sup>1</sup>To avoid starchy kernels, isolate by  $\geq 500$  ft or  $\geq 12$  days in silking.

#### **Seed Treatment**

Request that seed be treated with fungicides, see Disease Control below. For seed corn maggot and wireworm control, see Insect Control below. Super sweet (sh<sub>2</sub>) varieties are more difficult to establish than other types. Handle seed gently and use plateless planters to prevent seed damage. Soil temperature and soil moisture should be optimal to reduce seed decay and obtain good stands.

## **Seeding and Spacing**

Sow in rows 30-36 inches apart and at a depth of 1-1.5 inches. First sowing is as early as late March for warmer regions of the mid-Atlantic, and on sandy soils, and as late as early May in cooler regions. Fresh market growers often plant successively through July to ensure continuity of supply. Use varieties that are resistant to frost and chilling injury for early plantings.

<u>Fresh Market</u>: Small-eared early varieties are sown at an in-row spacing of 8-10 inches. Larger-eared mid- and late-season varieties are planted at an in-row spacing of 10-12 inches. This equates to planting densities ranging from 14,500-22,000/A.

**Processing**: The recommended planting density is usually 22,000-24,000/A, though some varieties may be planted at densities of up to 30,000/A. Consult the seed company for the target density that best maximizes crop yield and quality.

#### **Mulching**

Using clear plastic mulch as a row cover can improve stands, conserve moisture, and result in earlier maturity. Corn is seeded in the usual manner except 10-20 days earlier in double rows 14 inches apart and on 5-6 ft centers. Apply herbicide and then cover with clear plastic. Using ridges between double rows or wire hoops to allow space for corn seedlings to grow vertically. Allow plastic to remain over plants for 30 days after emergence, then cut and remove plastic from the field. Plants can then be grown out in the usual manner. Before using this system, it is recommended that the soil is tested for nematodes. If present, control measures are necessary before the above procedure can be used. Clear plastic will allow weeds to germinate and grow quickly, and preemergence herbicides should be used under the plastic. Otherwise, weeds become too large to be effectively controlled with herbicides after the plastic is removed. Use a cold-tolerant variety to avoid uneven stand and uneven vigor. Sweet corn can also be grown by planting as seed or transplants through black plastic or IRT mulch in early plantings using plastic mulch planters.

## **Harvest and Handling**

<u>Fresh Market</u>: Harvesting sweet corn at the proper stage is critical for its sweetness and tenderness. In the field, sweet corn stays in prime condition for only 1-2 days. As the ear reaches prime condition the silks begin to dry down, the husk fills out with plump kernels, and the kernels exude a milky liquid when punctured with the thumbnail. Ear tips should be filled. Sweet corn approaches maturity 18-22 days after silking and should be picked daily, preferably early in the morning at low field heat. After prime harvest time, sugars in the kernel convert to starch and the hull becomes tough. Supersweet varieties maintain sweetness longer than other varieties and extra tender varieties maintain eating quality for a longer period.

Sweet corn may be harvested by hand or mechanically. Handpicking is done by grasping the ear near the base and sharply twisting it downward. Mechanical harvesters are more efficient; however, the entire crop is picked when primary ears are ready, and any secondary ears will not be marketable.

#### F. Sweet Corn

Corn is normally piled on a wagon in the field or is put in baskets or bins and then graded/packed at a nearby packing area. Sweet corn should be trimmed uniformly to eliminate flag leaves and long shanks. If left on the ear, they will cause packaging problems and induce further moisture loss. Objectionable kernel denting may occur from a moisture loss of 2% or less. Only first-quality sweet corn devoid of defects and of uniform maturity, color, shape, and size should be selected and packed. Any ears exhibiting signs of disease or mechanical or insect damage should be discarded along with any ears that lack adequate shuck coverage.

For optimum sweetness and tenderness, sweet corn should be cooled immediately after harvest and kept near 32°F (0°C). Hydrocooling is the most efficient and effective cooling method. Corn is immersed in ice cold water, which quickly removes all field heat. Hydrocooling is recommended for sweet corn that is shipped long distance. For smaller growers and short distance shippers, ice can be added to the crate (or burlap bags) during packing; 1 lb ice/5 lb corn is usually sufficient. Ice can also be blown on top of the crates when placed in a cooler or refrigerated truck. Sweet corn placed in cold storage before being pre-cooled will not retain freshness for nearly as long as hydrocooled or iced sweet corn.

Sweet corn for shipping is most commonly packaged in wire bound crates or perforated wax boxes. Pallet or bin boxes are sometimes used, however, corn packed in this manner will be hard to cool completely and ears will heat up in the center of the bin from respiration. Burlap bags may be used for local shipments.

<u>Processing Sweet Corn</u>: Harvest of standard sugary (su) and sugary-extender (se) varieties begins when kernels reach 70-75% moisture. Supersweet (sh<sub>2</sub>) varieties have a much higher sugar content than su or se varieties and maintain their sugar content longer after harvest. They are usually harvested at 77-78% moisture. Harvest timing will be determined by the processing companies.

## **Weed Control**

## THE LABEL IS THE LAW-see the Pesticide Use Disclaimer on the first page of chapter F. Recommended Herbicides

- **1.** Identify the weeds in each field and select recommended herbicides. More information is available in the "Herbicide Effectiveness on Common Weeds in Vegetables" (Table E-3) in chapter E Pest Management.
- 2. Minimize herbicide resistance development. Identify the herbicide mode of action group number and follow recommended good management practices; bolded group numbers in tables below are herbicides at higher risk for selecting resistant weed populations. Include non-chemical weed control whenever possible.

| 1. Non- | 1. Non-Selective or Burndown                     |                                      |                   |                                      |            |            |  |  |  |  |  |  |
|---------|--|--------------------------------------|-------------------|--------------------------------------|------------|------------|--|--|--|--|--|--|
| Group   | Product Name<br>(*=Restricted Use)               | Product Rate                         | Active Ingredient | Active Ingredient Rate               | PHI<br>(d) | REI<br>(h) |  |  |  |  |  |  |
| 9       | Roundup PowerMax 4.5L<br>"Generic" glyphosate 3L | 16 to 32 fl oz/A<br>24 to 48 fl oz/A | glyphosate        | 0.75 to 1.13 lb<br>acid equivalent/A |            | 4          |  |  |  |  |  |  |

- -Apply before or after seeding but before crop emergence. (Ensure planter slits are fully closed if applying after planting.)
- -Tank mix with other herbicides (see table below) for enhanced burndown and/or residual weed control.
- -Glyphosate controls many perennial weeds as well as annuals if applied when the weed is actively growing and has reached the stage of growth listed on the label.
- -Glyphosate may be applied in clear liquid nitrogen fertilizers and clear liquid complete-analysis fertilizers, but it may be less effective on certain annual grasses and perennials. **Do not** use glyphosate with suspension-type liquid fertilizers.

-Repeat applications are allowed, with maximum application of 5.3 qt/A per year.

| 22 | Gramoxone SL 2.0* | 2.5 to 4 pt/A   | paraquat | 0.6 to 1 lb/A | <br>24 |
|----|-------------------|-----------------|----------|---------------|--------|
|    | Gramoxone SL 3.0* | 1.7 to 2.7 pt/A |          |               |        |

- -Apply before or after seeding but before crop emergence. (Ensure planter slits are fully closed if applying after planting.). Tank mix with other herbicides (see table below) for enhanced burndown and/or residual weed control. Paraquat may not control established grasses.
- -Apply in 20 to 60 gal/A for control of emerged annual weeds. Spray coverage is essential for optimum control.
- -Add 16 to 32 oz non-ionic surfactant/100 gal of spray.
- -Phosphate-containing liquid fertilizer solutions diminish paraquat activity if used as a carrier.
- -Use appropriate precautions when handling paraquat to minimize exposure to the herbicide. **Do not** use flood jet tips larger than size 20 or spacing greater than 40 inches.
- -Rainfastness 30 min. A maximum of 3 applications per year are allowed.
- -Restricted-use pesticide. Only certified applicators, who successfully complete the paraquat-specific training, can mix, load or apply paraquat. Application of paraquat "under the direct supervision" of a certified applicator is no longer allowed. Required training link (http://usparaquattraining.com); certified applicators must repeat training every three years.

| 2a. Soil | 2a. Soil-Applied (Pre-plant Incorporated or Preemergence) |                              |                   |                                       |            |            |  |  |
|----------|---|------------------------------|-------------------|---------------------------------------|------------|------------|--|--|
| Group    | Product Name<br>(*=Restricted Use)                        | Product Rate                 | Active Ingredient | Active Ingredient Rate                | PHI<br>(d) | REI<br>(h) |  |  |
| 3        | Prowl 3.3EC<br>Prowl H2O 3.8CS                            | 1.8 to 4 pt/A<br>2 to 4 pt/A | pendimethalin     | 0.75 to 1.65 lb/A<br>0.95 to 1.9 lb/A |            | 24         |  |  |

- -Controls several common annual grasses and broadleaves but does not control yellow nutsedge and ragweed. -Plant corn at least 1.5 inches deep to avoid Prowl injury; however most sweet corn seeds need to be seeded less than 1 inch for optimum emergence.
- -Do not incorporate. Must be applied after planting up until corn reaches 30 inches tall.
- -Preemergence applications can injure corn. Delaying application until spike stage helps maximize crop safety.
- -Prowl H2O and Satellite HydroCap are water-based capsule suspension formulation that provides similar weed control as the older 3.3EC product but causes less staining and odor. Other generic pendimethalin products are available.

5 Atrazine 4L\* 1.0 to 1.5 qt/A **atrazine** 1.0 to 1.5 lb/A -- 12

-Primarily controls broadleaf weeds and provides some suppression of annual grasses. Mostly used in combination with other herbicides especially acetamides. Some prepackaged mixture examples include Bicep II Magnum\*, Harness Xtra\*, and Keystone NXT\*.

#### **Atrazine Use Restrictions**

- -Pre-plant or Preemergence: On highly erodible soils (as defined by the U.S. Natural Resources Conservation Service):
- -Fields where **more** than 30% of the soil surface is covered with plant residue at planting, apply a maximum of 2 lb/A of active ingredient as a broadcast spray. Fields where **less** than 30% of the soil surface is covered with plant residue at planting, apply a maximum of 1.6 lb/A of active ingredient as a broadcast spray.
- **-Postemergence:** If no atrazine was applied prior to crop emergence, use a maximum rate of 2 lb/A of active ingredient. If a soil-applied application was made in the same calendar year, the combined pre-plant or preemergence and postemergence applications may not exceed 2.5 lb/A of active ingredient.

#### **Safety Precautions for Using Atrazine**

- **-Do not** mix, load, or apply within 50 ft of drinking water wells, livestock wells, agricultural drainage wells, irrigation wells, abandoned wells, or sinkholes. **Do not** mix or load within 50 ft of intermittent streams, perennial streams, rivers, lakes, or reservoirs.
- -**Do not** apply within 200 ft of lakes or reservoirs. **Do not** apply within 66 ft of the points where surface water runoff enters intermittent streams, perennial streams, or rivers. The 66-ft buffers should be planted to a crop or seeded with grass on highly erodible land.

15 Dual II Magnum 7.64E 1.0 to 2.0 pt/A **s-metolachlor** 0.96 to 1.91 lb/A 30 24

- -Dual II Magnum are similar in activity to Harness, Outlook, and Surpass NXT. Dual II Magnum contains a crop-safening agent. Primarily controls annual grasses, controls, or suppresses yellow nutsedge, and suppresses certain broadleaf weeds.
- -Use pre-plant incorporated to improve yellow nutsedge control. Combine with atrazine to improve control of most broadleaf weeds.
- -Also commonly sold as prepackaged mixture with atrazine:
- Bicep II Magnum  $5.5L^*$  at 2.1 qt/A = 1.3 pt Dual II Magnum 7.64E + 1.6 qt atrazine 4L
- Bicep Lite II Magnum 6L\* at 1.3 qt/A= 1.13 pt Dual II Magnum 7.64E + 0.9 qt atrazine 4L
- -Other generic versions of metolachlor and s-metolachlor may be available, and may or may not be labeled for use in the crop and may or may not include the safener for corn

| L | of may no | of include the salener for cor | .11               |            |                  |        |
|---|-----------|--------------------------------|-------------------|------------|------------------|--------|
| ĺ | 15        | Harness 7E                     | 1.25 to 2.75 pt/A | acetochlor | 1 to 2.4 lb/A    | <br>12 |
| ı |           | Surpass NXT 7E                 | 1.5 to 3 pt/A     |            | 1.09 to 2.6 lb/A |        |

- -Acetochlor products can be applied pre-plant incorporated or preemergence but prior to weed emergence, and before corn height exceeds 11 inches. Control many annual grasses and yellow nutsedge as well as certain small-seeded broadleaves.
- -Check label for specific rate depending on soil type and organic matter. Also commonly sold as prepackaged mixture with atrazine: Harness Xtra\* 5.6L at 2.5 qt/A= 2.2 pt Harness 7E + 1.6 qt atrazine 4L

Degree Xtra\* 4.04ME at 3 qt/A= 4.3 pt Degree 3.8ME + 1 qt atrazine 4L

Keystone NXT\* 5.6SE at 2.5 qt/A= 2.2 pt Surpass NXT 7E + 3 pt atrazine 4L

-Other products and formulations may be available.

|  | 15 | Outlook 6E | 10 to 21 fl oz/A | dimethenamid | 0.47 to 0.98 lb/A | 50 | 12 |
|--|----|------------|------------------|--------------|-------------------|----|----|
|--|----|------------|------------------|--------------|-------------------|----|----|

-Outlook is similar in activity to Dual, and Harness. -Primarily controls annual grasses, controls, or suppresses yellow nutsedge, and suppresses certain broadleaf weeds. Local data has shown sweet corn injury with Outlook applied preemergence on coarse-textured soils. Outlook may be applied preemergence on up to 12-inch-tall corn prior to weed emergence.

-Incorporation improves control of yellow nutsedge.

-Prepackaged mixture with saflufenacil (Sharpen): Verdict 5.57EC at 10 fl oz = 8.5 fl oz Outlook 6E + 2 fl oz Sharpen 2.85L

| 15 | Zidua 85WG        | 1.5 to 4oz/A        | pyroxasulfone (± | 0.06 to 0.21 lb/A | 37 | 12 |
|----|-------------------|---------------------|------------------|-------------------|----|----|
|    | Zidua SC 4.17L    | 1.75 to 6.5 fl oz/A | carfentrazone or | 0.06 to 0.21 lb/A |    |    |
|    | Anthem Flex       | 3.5 to 6 fl oz/A    | fluthiacet)      | 0.1 to 0.17       |    |    |
|    | Anthem Maxx 4.3SE | 3 to 6 fl z/A       |                  | 0.1 to 0.2 lb/A   |    |    |
|    |                   |                     |                  |                   |    |    |

-Zidua contains the single active ingredient pyroxasulfone. Anthem Flex contains carfentrazone (Aim) and Anthem Maxx contains fluthiacet (Cadet). However, carfentrazone or fluthiacet do not provide any residual weed control. Pyroxasulfone has annual grass activity similar to Dual, Harness, Outlook, Surpass, etc., but also provides good control of several annual broadleaves. These herbicides can be applied pre-plant (surface or incorporated) up to 45 d before planting or preemergence. Rates can be adjusted for soil type or 2-pass application programs. Corn must be planted at least 1 inch deep.

- -These herbicides can be tank mixed with atrazine or other corn herbicides to broaden weed control spectrum.
- -Do not apply Anthem Flex or Anthem Maxx on coarse-textured soils, or medium-textured soils with less than 2% organic matter.

-Stunting has been observed with pyroxasulfone on coarse-textured soils.

2a. Soil-Applied (Pre-plant Incorporated or Preemergence) - continued)

| 27  | Callisto 4SC   | 5.3 to 7.7 fl oz/A          | mesotrione                   | 0.166 to 0.24 lb/A           | 45        | 12 |  |  |
|---|--|-----------------------------|------------------------------|------------------------------|-----------|----|--|--|
|   | -Primarily controls common lambsquarters and many other annual broadleaf weeds, including triazine resistant biotypes, but Callisto is |                             |                              |                              |           |    |  |  |
| weak on i   | ragweed and morningglory s   | species. Typically combined | with other herbicides to imp | prove control of grasses and | broaden   | ı  |  |  |
| broadleaf   | spectrum. (See comments u  | ınder Lumax, Lexar, Zemax   | , and Acuron for more detail | s about these prepackaged n  | nixtures. | .) |  |  |
| -Cold weather that slows corn growth will also retard recovery from injury following preemergence treatments. |  |                             |                              |                              |           |    |  |  |
| -Sweet corn varieties differ in sensitivity to mesotrione.  |  |                             |                              |                              |           |    |  |  |
| -Severe cro   | -Severe crop injury may occur if an organophosphate or carbamate insecticide is applied within 7 days of Callisto.                     |                             |                              |                              |           |    |  |  |
| -See the sv   | See the sweet corn section of the Callisto label for additional use precautions.   |                             |                              |                              |           |    |  |  |

|                          |                     |                  | 1                 |                   |    |    |
|--------------------------|---------------------|------------------|-------------------|-------------------|----|----|
| <b>27</b> , 15, <b>5</b> | Lexar EZ 3.7SC*     | 3 to 3.5 qt/A    | mesotrione +      | 2.78 to 3.24 lb/A | 45 | 24 |
|                          | Lumax EZ 3.67SC*    | 2.7 to 3.25 qt/A | s-metolachlor +   | 2.48 to 2.98 lb/A |    |    |
|                          | Acuron 3.44SC*      | 2.5 to 3 qt/A    | atrazine          | 2.15 to 2.58 lb/A |    |    |
|                          | Acuron Flexi 3.26SC | 2 to 2.25 qt/A   | (± bicyclopyrone) | 1.63 to 1.83 lb/A |    |    |
|                          | Zemax 3.67SC        | 2 to 2.4 qt/A    |                   | 1.8 to 2.2 lb/A   |    |    |

- -Lexar EZ and Lumax EZ are mixtures of s-metolachlor (Dual II Magnum), mesotrione (Callisto), and atrazine.
- -Acuron contains the same active ingredients as Lumax/Lexar with the addition of another Group 27 herbicide, bicyclopyrone. In general, it controls a broader weed spectrum and is better on ragweed, cocklebur, and annual morningglory, and effective on many annual broadleaves and some grasses compared to Lumax/Lexar.
- -The typical use rates in all tillage systems are 3 qt/A Lexar EZ, 2.7 qt/A Lumax EZ, and 2.5 qt/A Acuron. These products may be applied broadcast on up to 12-inch-tall corn, but prior to annual grass emergence.
- -Do not apply more than 3.5 qt/A Lexar EZ, 3.25 qt/A Lumax EZ, or 3 qt/A Acuron per growing season.
- -Sweet corn varieties differ in sensitivity to mesotrione.
- -Do not apply Lexar, Lumax, or Acuron early POST if the corn was treated with Counter insecticide.
- -Do not tank mix Lexar, Lumax, or Acuron with organophosphate (OP) or carbamate insecticides and apply as a foliar POST application. Do not make a foliar POST application of any OP or carbamate insecticide within 7 days before or 7 days after a Lexar EZ, Lumax EZ, or Acuron application, or severe corn injury may occur. Corn, soybeans, small grains, and sorghum may be planted the spring following Lexar EZ, Lumax EZ, or Acuron application. Zemax is similar to Lumax EZ but contains no atrazine. The typical use rate is 2 qt/A. -Do not apply any of these herbicides postemergence in sweet corn.

| 2b. Application Timing for Use of Soil-Applied Herbicides on Emergence Corn |                              |  |                    |                 |  |  |  |
|---|------------------------------|--|--------------------|-----------------|--|--|--|
| Herbicide   | Timing                       |  | Premix Herbicides  | Timing          |  |  |  |
| (*=Restricted Use)  |                              |  | (*=Restricted Use) |                 |  |  |  |
| Prowl 3.3 E / Prowl H20   | up to 24 inches or V8*       |  | Bicep*             | up to 12 inches |  |  |  |
| Atrazine*   | before corn is 12 inches     |  | Harness Xtra*      | not allowed     |  |  |  |
| Dual II Magnum  | up to 40 inches              |  | Keystone NXT*      | not allowed     |  |  |  |
| Harness 7E  | before corn is 12 inches     |  | Acuron*            | not allowed     |  |  |  |
| Surpass NXT   | not allowed                  |  | Acuron Flexi       | not allowed     |  |  |  |
| Outlook   | before corn is 12 inches     |  | Lexar*             | not allowed     |  |  |  |
| Zidua   | up to V4 stage               |  | Lumax*             | not allowed     |  |  |  |
| Anthem Flex / Anthem Max  | through the V4 stage         |  |                    |                 |  |  |  |
| Callisto  | up to 30 inches or 8 leaves* |  |                    |                 |  |  |  |

<sup>\*</sup>Use whichever criteria is more restrictive

| 3a. Postemergence |                                 |              |                   |                        |            |            |
|-------------------|---------------------------------|--------------|-------------------|------------------------|------------|------------|
| Group             | Product Name (*=Restricted Use) | Product Rate | Active Ingredient | Active Ingredient Rate | PHI<br>(d) | REI<br>(h) |
|                   | ( - Restricted Use)             |              |                   |                        | (u)        | (11)       |
| 2                 | Accent Q 54.5WG                 | 0.9 oz/A     | nicosulfuron      | 0.031 lb/A             |            | 4          |

<sup>-</sup>Apply as a broadcast or with drop nozzles as a directed spray as an early postemergence rescue treatment to control emerged annual grasses. Treat sweet corn with a broadcast spray or with drop nozzles as a directed spray up to 18 inches tall or up to and including 6 leaf collars (V6).

- -Do not treat sweet corn more than 18 inches tall to control many annual grasses and certain annual broadleaf weeds.
- -Tank mix with atrazine to increase the spectrum of weeds controlled.
- -Add nonionic surfactant to be 0.25% of the spray solution (1 qt/100 gal of spray solution).
- -Accent Q is safe to apply to certain varieties but injures or kills others. Contact your DuPont Crop Protection Sales Representative for information on local sweet corn varieties that have been evaluated for tolerance to Accent Q.
- -**Do not** use if organophosphate (OP) insecticides have been applied to the crop or tank mix with bentazon (Basagran) or the risk of crop injury may increase. -**Do not** tank mix with 2,4-D otherwise grass control will be reduced.
- -Accent Q is an ALS inhibitor, Group 2 herbicide, and there is widespread resistance in the region to this family of herbicides.
- -Do not make more than one application of Accent Q per year. The following prepackaged mixture also contains nicosulfuron: Revulin Q 51.2WG at 4 oz/A = 1.1 oz Accent Q 54.5WG + 3 fl oz Callisto 4SC

-Rainfastness is 4 h.

<sup>3</sup>a. Postemergence - continued next page

3a. Postemergence - continued 0.5 to 0.66 oz/A halosulfuron 0.023 to 0.031 lb/A Sandea 75DF 30 12 Permit 75DF -Apply to control yellow nutsedge and broadleaf weeds, including common cocklebur, redroot pigweed, smooth pigweed, ragweed species, and velvetleaf. Sandea/Permit applied postemergence will not control common lambsquarters or eastern black nightshade and will only suppress morningglory species. -Spray before corn reaches 8" in height or use drop nozzles when corn is over 8" tall to avoid spraying the foliage and into the whorl. -Always add nonionic surfactant to be 0.25% of the spray solution (1 qt/100 gal). -Corn varieties may vary in sensitivity to Sandea. Use caution when treating new varieties. Do not apply to "Jubilee". -Do not use if organophosphate (OP) insecticides have been applied to the crop, or the risk of crop injury may increase. -Sandea is an ALS inhibitor, Group 2 herbicide, and there is widespread resistance in the region to this family of herbicides. -Rainfastness is 4 h. 2,4-D amine 2,4-D amine 4L 0.5 to 1.0 pt/A 0.25 to 0.5 lb/A 48 -Apply after corn and weeds emerge. Use drop nozzles when corn is over 8" tall to avoid spraying the foliage or into the whorl. -Warm, wet weather at application may increase the possibility of crop injury. Use the lower recommended rate under these conditions. -Delay cultivation for 8-10 days after treatment to avoid damaging corn due to temporary brittleness sometimes caused by 2,4-D. -Sweet corn varieties differ in 2,4-D tolerance. Super sweet varieties may be more sensitive than other varieties. Injury will be less when the minimum recommended rate is used. Use with caution on new varieties. At high rates, 2,4-D may cause temporary injury to corn. -Do not apply from tasseling to dough stage. Ester formulations, although labeled, are more subject to volatilization and movement to sensitive crops and are not recommended. Rainfastness is 6 to 8 h. Starane Ultra 2.8L 0.4 pt/A fluroxypyr 0.14 lb/A 12 -Apply in 1 or 2 applications to control certain annual and perennial broadleaf weeds when sweet corn is less than V5 growth stage. -Starane Ultra has a limited control spectrum but the label lists weeds such as chickweed, cocklebur, ragweed, purslane, bindweed, dogbane, morningglory, and velvetleaf. Starane can cause poor development of brace roots. Rainfastness is 1 h. -Maximum Starane Ultra application per year: 0.7 pt/A and no more than 2 applications per crop season. clopyralid Stinger 3A 2.0 to 10.5 fl oz/A 0.047 to 0.25 lb/A -Apply in 1 or 2 applications to control certain annual and perennial broadleaf weeds when sweet corn is less than 18 inches tall. -Stinger controls weeds in the Composite and Legume plant families. Common annuals controlled include galinsoga, ragweed species, common cocklebur, groundsel, pineappleweed, clover, and vetch. Perennials controlled include Canada thistle, goldenrod species, aster species, and mugwort (wild chrysanthemum). Stinger is very effective on small seedling annual and emerging perennial weeds less than 2-4 inches tall but is less effective and takes longer to work when weeds are larger. -Use 2.0 to 4.0 fl oz/A to control annual weeds less than 2 inches tall. Increase the rate to 4.0 to 8.0 fl oz/A to control larger annual weeds. Apply the maximum rate of 10.5 fl oz/A, in 1 or split into 2 applications to suppress or control perennial weeds. -Spray additives are not needed or required by the label and are not recommended. Observe follow-crop restrictions, or injury may occur from herbicide carryover. Rainfastness is 6 h. Maximum Stinger application per year: 10.5 fl oz/A. Atrazine 4L\* 1.0 to 2.0 qt/A atrazine 1.0 to 2.0 lb/A -Primarily controls broadleaf weeds. Apply postemergence when weeds are less than 2 inches tall. Add oil concentrate to be 1% of the spray solution. Do not apply if corn is greater than 12" tall -Do not exceed the maximum rate per acre per year listed on the label for your soil's erodibility class. -ATRAZINE RESTRICTIONS: Refer to "Atrazine Use Restrictions" in the Soil-applied section above. -When this and other atrazine treatments are used, **do not** double-crop during this season. Cover crops after corn are satisfactory providing the recommended rate of atrazine is not exceeded. Mold-board plowing before planting grain or vegetables the following spring will minimize the risk of atrazine residue injury. See label for specific crop rotation restrictions. Rainfastness is 1 to 2 h. 1.5 to 2.0 pt/A Basagran 4L bentazon 0.75 to 1.0 lb/A -See label for susceptible broadleaf weeds; results are better when weeds are young. Basagran will provide partial control of yellow nutsedge. Basagran will not control grasses or pigweeds. Cultivation within 10-14 days will increase control. Rainfastness is 8 h. Aim 2EC 0.5 fl oz/A 0.008 lb/A 12 carfentrazone -Apply before corn reaches 8 inches in height to control seedling broadleaf weeds including pigweeds, common lambsquarters, morningglory species, eastern black nightshade, and velvetleaf. Aim will not control ragweed species nor Palmer amarnath. -Tank mix with atrazine at reduced rates or another broadleaf weed herbicide to increase the spectrum of weeds controlled. Do not tank mix with Basagran due to concerns for crop safety. Always add nonionic surfactant to be 0.25% of the spray solution (1.0 qt/100 gal of spray solution). Expect to see speckling on the crop foliage after application. Initially the injury may appear to be substantial, but it is not systemic, and corn outgrows the injury rapidly. -Variety sensitivity to Aim may vary. Use caution when treating new varieties. Weather conditions may affect the degree of injury observed. Injury may be more severe during periods of warm, cloudy weather with high humidity and plentiful soil moisture when corn growth is rapid and "soft." To reduce the risk of crop injury, use drop nozzles when corn is over 8 inches tall to avoid spraying the foliage and into the whorl. Rainfastness is 1 h. fluthiacet 0.004 to 0.006 lb/A Cadet 0.91EC 0.6 to 0.9 fl oz/A -Apply before corn is 48 inches tall or prior to tasseling. While Cadet has a wide application window, it will only control weeds less than 2 inches tall, except velvetleaf which is very sensitive to Cadet. Cadet should not be tank mixed with Basagran due to concerns of crop safety. See comments for carfentrazone above. Rainfastness is 1 h. Callisto 4SC 3.0 fl oz/A mesotrione -Primarily controls common lambsquarters and many other annual broadleaf weeds, including triazine resistant biotypes, but Callisto is weak on ragweed and morningglory species.

<sup>3</sup>a. Postemergence Callisto - continued next page

#### 3a. Postemergence Callisto - continued

- -Always add nonionic surfactant to be 0.25% of the spray solution (1 qt/100 gal of spray solution), but **do not** add oil concentrate, liquid fertilizer, or ammonium sulfate (AMS), or tank mix Callisto and bentazon (Basagran), or severe crop injury may be observed. Temporary minor injury, appearing as whitening of the new foliage, may occur. The crop will quickly outgrow minor injury with no effect on yield or earliness.
- -Tank mix with 0.25 to 1.0 lb ai/A of atrazine for improved control and to broaden the spectrum of weed control. Research results support the use of at least 0.5 lb ai/A of atrazine. **Do not** apply tank mixes of Callisto and atrazine to corn greater than 12 inches tall.
- -Sweet corn varieties differ in sensitivity to mesotrione. Most varieties may exhibit slight injury symptoms. Certain varieties are tolerant while others exhibit more noticeable injury. No variety was severely injured by the recommended rates applied with nonionic surfactant.
- **-Do not** tank mix Callisto with organophosphate or carbamate insecticides or apply if the crop was treated with Counter, or severe crop injury may occur. See the sweet corn section of the Callisto label for additional use precautions.
- -Prepackaged mixture that also contain mesotrione for postemergence use:

Revulin Q 51.2WG at 4 oz/A = 1.1 oz Accent Q 54.5WG + 3 fl oz Callisto 4SC

-Rainfastness is 1 h.

| 27 | Shieldex 400SC | 1.0 to 1.35 fl oz | tolpyralate | 0.026 to 0.035 lb/A | 35 | 12 |
|----|----------------|-------------------|-------------|---------------------|----|----|
|    | (3.33SC)       |                   |             |                     |    |    |

- -Primarily controls common lambsquarters and many other annual broadleaf weeds, including triazine resistant biotypes, but Shieldex is weak on morningglory species.
- -Label recommends methylated seed oil over nonionic surfactant or crop oil concentrate. Use MSO at 0.5 to 1% of the spray solution (0.5 to 1 gal/100 gal of spray solution); NIS at 0.25 to 0.5% (1 to 2 qt/100 gal of spray solution); COC at 1% (1 gal/100 gal of spray solution). Use 2.5 gal/100 gal of liquid fertilizer or ammonium sulfate (AMS) at 8.5 lb/100 gal.
- -Tank mix with 0.25 to 1.0 lb ai/A of atrazine for improved control and to broaden the spectrum of weed control. Research results support the use of at least 0.5 lb ai/A of atrazine. **Do not** apply tank mixes of Shieldex and atrazine to corn greater than 12 inches tall. -Shieldex rotation to snap beans, peas, cucurbits and other vegetables is 9 to 12 months, refer to label.
- **-Do not** apply more than two applications during the growing season; applications should be separated by 14 days; maximum rate of 2.7 fl oz/yr. Rainfastness is 1 h.

| 27 | Impact/Armezon 2.8SC | 0.75 to 1.0 fl oz/A | topramezone | 0.016 to 0.022 lb/A | 45 | 12 |
|----|----------------------|---------------------|-------------|---------------------|----|----|
|----|----------------------|---------------------|-------------|---------------------|----|----|

- -Apply postemergence to control many annual broadleaf weeds, including common lambsquarters and triazine-resistant broadleaf weed biotypes, and annual grasses. Impact/Armezon will control/suppress crabgrass and most other annual grass species, but may not control certain grass species or grasses larger than the maximum recommended size when treated. Most broadleaf weeds should be treated before they are 6 inches tall and grass weeds should be treated before 2 inches in height. Use the higher recommended rate to suppress or control panicum species or in rescue applications where the target weeds have grown beyond the size indicated on the label.
- -Add oil concentrate (COC) to be 1% of the spray solution (1 gal/100 gal of spray solution). In addition, the label requires N fertilizer, liquid or ammonium sulfate (AMS).
- -Tank mix with 0.25 to 1.0 lb ai/A of atrazine for improved control and to broaden the spectrum of weed control. Research results support the use of at least 0.5 lb ai/A of atrazine. **Do not** apply tank mixes of Impact/Armezon and atrazine to corn greater than 12 inches tall.
- -Local research has not seen issues with postemergence application if mesotrione (*e.g.*, Callisto, Lumax, Lexar, Acuron) was used preemergence; however not all sweet corn hybrids have been tested. **-Do not** tank mix with Callisto. -Impact/Armezon has an 18-month replant restriction for most vegetables. **-Do not** apply more than 1 fl oz/A during the growing season. Rainfastness is 1 h. -Prepackaged mixture that also contains topramezone:

Armezon PRO 5.35EC at 24 fl oz/A= 0.76 fl oz Armezon 2.85SC (or Impact) + 18 fl oz Outlook 6E

| 27        | Laudis  | 3.0 fl oz/A | tembotrione | 0.082 lb/A | 12 |  |  |  |  |
|-----------|---|-------------|-------------|------------|----|--|--|--|--|
| -Apply po | -Apply postemergence to control many annual broadleaf weeds, including common lambsquarters and triazine-resistant broadleaf weed |             |             |            |    |  |  |  |  |
|           |   | 111 . 1/    |             |            | •  |  |  |  |  |

- -Apply postemergence to control many annual broadleaf weeds, including common lambsquarters and triazine-resistant broadleaf weed biotypes, and many annual grasses. Laudis will control/suppress most annual grass species, but may not control certain grass species or grasses larger than the maximum recommended size when treated. Fall panicum is not controlled. Most broadleaf weeds should be treated before they are 6 inches tall and grass weeds should be treated before 2 inches in height and before V7 sweet corn growth stage.
- -Add methylated seed oil (MSO) or concentrate (COC) to be 1% of the spray solution (1.0 gal/100 gal of spray solution). In addition, the label requires the addition of N liquid fertilizer (1.5 qt/A) or ammonium sulfate (AMS) (1.5 lb/A).
- -Tank mix with 0.25 to 1.0 lb ai/A of atrazine for improved control and to broaden the spectrum of weed control. Research supports the use of at least 0.5 lb ai/A of atrazine. **Do not** apply tank mixes of Laudis and atrazine to corn greater than 12 inches tall.
- -Local research has not seen issues with postemergence application if mesotrione (e.g., Callisto, Lumax, Lexar, Acuron) was used preemergence; however not all sweet corn hybrids have been tested.
- -Do not tank mix with Callisto. -Laudis has up to an 18-month replant restriction for many vegetables.
- -Rainfastness is 1 h. **Do not** apply more than 1 application per growing season

| 3.b. Pos | 3.b. Postemergence for Herbicide Resistant Sweet Corn Varieties ONLY! |                      |                   |                        |     |            |  |
|----------|---|----------------------|-------------------|------------------------|-----|------------|--|
| Group    | Product Name  | Product Rate         | Active Ingredient | Active Ingredient Rate | PHI | REI        |  |
|          | (*=Restricted Use)  |                      |                   |                        | (d) | <b>(h)</b> |  |
| 1        | Poast 1.5EC   | 0.75 to 1.5 pt/A     | sethoxydim        | 0.15 to 0.3 lb/A       | 30  | 12         |  |
| TICE ON  | TALON (DO LOT DE OTEL   | TERRA CHIERE CORNI O |                   | 1.1 1 1 1 1 1 111      | 1   |            |  |

-USE ONLY ON "POAST PROTECTED" SWEET CORN! Other sweet corn varieties will be severely injured or killed. -Use 1% crop oil concentrate (COC) at 1% v/v (1 gal/100 gal of spray solution).

<sup>3.</sup>b. Postemergence for Herbicide Resistant Sweet Corn Varieties ONLY! - Poast continued next page

3.b. Postemergence for Herbicide Resistant Sweet Corn Varieties ONLY! - Poast continued

- -The use of COC may increase the risk of crop injury when hot or humid conditions prevail. To reduce the risk of crop injury, omit additives or switch to nonionic surfactant (NIS) when grasses are small and soil moisture is adequate.
- -Use lower labeled rates for annual grass control and higher labeled rates for perennial grass control.
- -Yellow nutsedge, wild onion, wild garlic, and broadleaf weeds will not be controlled.
- -Controls many annual and certain perennial grasses. For best results, treat annual grasses when they are actively growing at before tillers are present. Control may be reduced if grasses are large or under hot dry weather conditions.
- -Repeated applications may be necessary to control certain perennial grasses. If repeat applications are necessary, allow 14 days between applications.
- -**Do not** tank mix with or apply within 2 to 3 days of any other pesticide, unless labeled, as this may increase the risk of crop injury or reduce the control of grasses. Rainfastness is 1 h.

-Do not exceed more than 3pt/A Poast per season. -Refer to Poast label for additional application guidelines.

| 9 | Roundup PowerMax 4.5L (or          | 16 to 44 fl oz/A | glyphosate | 0.75 to 1.5 lb    | 30 | 4 |
|---|------------------------------------|------------------|------------|-------------------|----|---|
|   | other labeled generic formulation) |                  |            | acid equivalent/A |    |   |

- -USE ONLY ON "ROUNDUP READY" SWEET CORN! Other sweet corn varieties will be severely injured or killed.
- -Apply before weeds exceed 2 inches in height or have 4 true leaves. Larger weeds can be killed but yield may be reduced before the weeds are killed. Treat 3-4 weeks after planting when growing conditions are favorable. Perennial weeds must be treated at the proper growth stage to obtain effective control (see label for application time and rate).
- -Tank mix glyphosate with Dual II Magnum for residual annual grass control and atrazine for residual annual broadleaf control.
- -Rainfastness is 6 h. Observe all rate restrictions and Pre-harvest Intervals for all products. **Do not** apply more than 44 fl oz/A in a single application and before 48" tall corn and more than 4.1 qt/A total of all in-crop applications.

| 10 | Liberty 280 2.34L | 22 fl oz/A | glufosinate | 0.4 lb/A | 50 | 4 |
|----|-------------------|------------|-------------|----------|----|---|
|    | Scout 2.34L       |            |             |          |    |   |
|    | Interline 2.34L   |            |             |          |    |   |

- **-USE ONLY ON "LIBERTY LINK" (ATTRIBUTE OR ATTRIBUTE II) SWEET CORN!** Other sweet corn varieties will be severely injured or killed. Control many annual broadleaves and grasses. Apply before weeds exceed 3 inches tall and corn reaches V6 growth stage. Include ammonium sulfate (AMS) at 1.5-3 lb/A in the spray mixture.
- -Sinate is a prepackaged mixture of Impact 2.8SC plus Liberty 2.34L
- -Use at least 15 gal/A spray volume and medium to coarse spray nozzles.
- -Tank mix with other labeled sweet corn herbicides to broaden control spectrum and for residual control.
- -Rainfastness is 4 h. **Do not** apply more than 22 fl oz/A in a single application and 44 fl oz/A per year.

| 4. Other      | 4. Other Labeled Herbicides These products are labeled but limited local data are available; and/or are labeled but not |                             |  |  |  |  |  |
|---------------|---|-----------------------------|--|--|--|--|--|
| recommen      | recommended in our region due to potential crop injury concerns.  |                             |  |  |  |  |  |
| Group         | up Product Name (*=Restricted Use) Active Ingredient  |                             |  |  |  |  |  |
| 14            | 14 Sharpen saflufenacil   |                             |  |  |  |  |  |
| <b>14</b> .15 | Verdict   | saflufenacil + dimethenamid |  |  |  |  |  |

## **Insect Control**

## THE LABEL IS THE LAW-see the Pesticide Use Disclaimer on the first page of chapter F.

## **Insect pest management in sweet corn typically occurs in four separate phases:**

1) preventive measures at the time of seed purchase such as selecting a transgenic *Bt* hybrid and/or pretreated a commercially applied insecticide seed treatment; 2) at-planting insecticide applications for soil pests; 3) managing whorl stage corn for lepidopteran pests; and 4) ear protection.

#### 1) Preventive Control

## **Bt Transgenic Sweet Corn**

Bacillus thuringiensis (Bt) sweet corn hybrids are available that express single or pyramided insecticidal proteins for protection against lepidopteran "worm" pests. Attribute® hybrids (Syngenta Seeds) expressing the cry1Ab protein (YieldGard trait) have been available since 1998, and growers can purchase 80K or 25K seed units of white, yellow, and bicolor SE and Sh2 hybrids for local, shipping, and processing markets. These hybrids now express the Liberty Link herbicide tolerance trait. Performance Series<sup>TM</sup> hybrids (Seminis Seeds) expressing two Bt proteins (cry1A.105 and cy2Ab2) are also available in 80K or 25k seed units. These pyramided traits provide additional protection, particularly for corn earworm and fall armyworm, and also are Roundup Ready. In addition, Attribute® II hybrids (Syngenta Seeds) with pyramided genes expressing YieldGard and Viptera traits (Vip3A protein) and stacked with the Liberty Link trait are now available. This Bt pyramided gene technology currently provides nearly 100% control of all lepidopteran pests of sweet corn.

#### F. Sweet Corn

All Bt sweet corn hybrids, regardless of whether single or pyramided traits, provide 100% protection against European corn borers, thus no insecticides are needed during the whorl or tasseling stages, or even during silking if this pest is the only concern. However, corn earworm and fall armyworm are more tolerant to the cry proteins, and sweet corn is also exposed to sap beetles, stink bugs, and silk feeding by corn rootworm adults which can reduce pollination. Because of this pest complex, insecticide sprays may be needed to ensure fresh market quality of Bt hybrids. Furthermore, control efficacy of the YieldGard trait against corn earworm has significantly declined in the Attribute hybrids, and there is recent evidence that the Performance Series hybrids are also showing reduced efficacy due to corn earworm resistance development to the cry proteins. Thus, fields planted in these Bt hybrids will need insecticide applications, depending on the insect pressure and level of resistance in the population. In addition, under moderate to high moth activity (early August-early September), many eggs are laid later in ear development after the expressed Bt protein has degraded in dead silk tissue. This loss of protein activity also is accelerated by hot, dry conditions, which cause rapid desiccation of the silk tissue. As a result, earworms and fall armyworms have a greater chance of surviving and invading the ear. Under high moth activity, up to 50% or more of the Attribute ears can become infested with larvae. In this situation, spray schedules of 3 or 4 applications starting 3-4 days after the first onset of silking and repeated 3-4 days apart may be required. The pyramided Bt hybrids (Performance Series<sup>TM</sup>, Attribute® II) are more effective than the single protein Attribute hybrids and should require much fewer applications, depending on the ear quality requirements. For these hybrids under high corn earworm pressure, a single application of insecticide applied when 100% of the ears have silked (about 5-6 days after the first onset of silking) has been sufficient to ensure fresh market quality. This timing compared to an earlier silk application conserves beneficial insects that provide an important ecological service by feeding on eggs and small larvae during the fresh silking period.

#### **Insecticidal Seed Treatments**

| Commercia | Commercially Applied Seed Treatments Only |                                |  |  |  |  |  |
|-----------|---|--------------------------------|--|--|--|--|--|
| Group     | Product Name (*=Restricted Use)           | Active Ingredient(s)           |  |  |  |  |  |
| 4A        | Cruiser 5FS                               | thiamethoxam                   |  |  |  |  |  |
| 4A        | Gaucho 600                                | imidacloprid                   |  |  |  |  |  |
| 4A        | Poncho 600                                | clothianidin                   |  |  |  |  |  |
| 4A + 6    | Avicta Complete Corn*                     | abamectin + thiamethoxam       |  |  |  |  |  |
| 4A + 11B  | Poncho/Votivo                             | clothianidin + Bacillus firmus |  |  |  |  |  |
| 28        | Lumivia                                   | chlorantraniliprole            |  |  |  |  |  |

## 2) At-Planting Insecticide Applications for Soil Pests

## Seedcorn Maggots (SCM), Wireworms (WW), and White Grubs (WG)

These insects can attack germinating corn seeds and the early developing roots. Early season control can be achieved with either commercially treated seed, or in-furrow insecticide treatments. Larger white grubs may not be completely controlled with most seed treatments. Rescue treatments applied post-planting are not effective.

| At plant | At planting soil-applied treatment. Apply one of the following formulations: |                           |               |              |              |    |  |  |  |
|----------|--|---------------------------|---------------|--------------|--------------|----|--|--|--|
| Group    | Product Name Product Rate Active PHI REI Bee                                 |                           |               |              |              |    |  |  |  |
|          | (*=Restricted Use)   |                           | Ingredient(s) | ( <b>d</b> ) | ( <b>h</b> ) | TR |  |  |  |
| 1B       | Counter 20G SmartBox® system*  | 4.5 to 6.0 oz/1000 row ft | terbufos      | see label    | see label    | Н  |  |  |  |
| 3A       | Force 3G, Force 3G SmartBox® system*   | 4.0 to 5.0 oz/1000 row ft | tefluthrin    | n/a          | 48           | Н  |  |  |  |

#### **Corn Flea Beetles**

Corn flea beetles transmit bacterial wilt disease (also known as Stewart's wilt) and are numerous after mild winters. If possible, use varieties resistant to bacterial wilt disease. Plants are most vulnerable to the disease in the seedling stage. Treat susceptible varieties at spike stage when > 5% of the plants are infested with beetles.

Note: Commercially applied neonicotinoid seed treatments (Cruiser, Gaucho, or Poncho) provide early-season protection from corn flea beetle injury.

| Apply or | Apply one of the following formulations:  |                              |                       |              |     |    |  |  |  |
|----------|---|------------------------------|-----------------------|--------------|-----|----|--|--|--|
| Group    | Product Name Product Rate Active Ingredient(s) PHI REI Bee  |                              |                       |              |     |    |  |  |  |
|          | (*=Restricted Use)  |                              |                       | ( <b>d</b> ) | (h) | TR |  |  |  |
| 1A       | Sevin XLR Plus <sup>1</sup>   | 1.0 to 2.0 qt/A <sup>1</sup> | carbaryl <sup>1</sup> | 2            | 24  | Н  |  |  |  |
| 3A       | Pyrethroid insecticides registered for use on Sweet Corn: see table at the end of Insect Control. |                              |                       |              |     |    |  |  |  |
| 4A       | Assail 30SG   | 4.0 to 5.3 oz/A              | acetamiprid           | see label    | 12  | M  |  |  |  |

<sup>&</sup>lt;sup>1</sup>Use of carbaryl prohibited on hand harvested corn.

#### Corn Rootworm Larvae

Western corn rootworm can be a serious pest of corn planted continuously year after year in the same field. Eggs are laid in cornfields the previous summer and hatch the following spring. Rootworm larvae can only survive on corn. Larvae prune back and tunnel into roots. Crop rotation is the most effective control for corn rootworm. Avoid planting corn after corn, cucumbers, pumpkins, or squash; rotation distance of even 3 ft is effective. Soil insecticides applied at planting aim to protect the root zone for about 6-8 weeks after application. When allowed on the label, T-band tends to be more effective than in-furrow application.

#### **Cutworms** See also section E 3.1. Soil Pests - Detection and Control.

Black cutworm is a sporadic pest that can be particularly problematic in no-till situations. Cutworms can clip corn seedlings killing entire plants as they craw down a row. Use of a soil-applied insecticide for other pests such as white grubs and rootworms will provide some control of cutworms.

| For rescu | For rescue treatment, apply one of the following formulations: |                            |  |           |           |   |  |  |  |  |
|-----------|--|----------------------------|--|-----------|-----------|---|--|--|--|--|
| Group     | Product Name   |                            |  |           |           |   |  |  |  |  |
|           | (*=Restricted Use)   | Restricted Use) (d) (h) TR |  |           |           |   |  |  |  |  |
| 1A        | Sevin XLR Plus <sup>1</sup>                                    | 2.0 qt/A <sup>1</sup>      | carbaryl <sup>1</sup>                      | see label | see label | Н |  |  |  |  |
| 3A        | Pyrethroid insecticides regis                                  | stered for use on Sweet Co | orn: see table at the end of Insect Contro | ol.       |           |   |  |  |  |  |

<sup>&</sup>lt;sup>1</sup>Use of carbaryl prohibited on hand harvested corn

#### **True Armyworms**

Armyworms are a sporadic pest that chew jagged holes in the edges of leaves. They are primarily a concern of seedling to early-whorl stage corn. They are active at night.

| For resc | For rescue treatment, apply one of the following formulations: |                               |   |           |     |     |  |  |  |
|----------|--|-------------------------------|---|-----------|-----|-----|--|--|--|
| Group    | Product Name   | Product Rate                  | Active Ingredient(s)                          | PHI       | REI | Bee |  |  |  |
| _        | (*=Restricted Use)   |                               | _   | (d)       | (h) | TR  |  |  |  |
| 1A       | Lannate LV*1   | 0.75 to 1.5 pt/A <sup>1</sup> | methomyl <sup>1</sup>                         | see label | 48  | Н   |  |  |  |
| 3A       | Pyrethroid insecticides re                                     | gistered for use on Sweet     | Corn: see table at the end of Insect Control. |           |     |     |  |  |  |
| 5        | Blackhawk 36WG   | 2.2 to 3.3 oz/A               | spinosad                                      | 1         | 4   | M   |  |  |  |
| 5        | Radiant SC   | 3.0 to 6.0 fl oz/A            | spinetoram                                    | 1         | 4   | M   |  |  |  |
| 18       | Intrepid 2F  | 4.0 to 16.0 fl oz/A           | methoxyfenozide                               | 3         | 4   | L   |  |  |  |
| 18 + 5   | Intrepid Edge  | 4.0 to 12.0 fl oz/A           | methoxyfenozide + spinetoram                  | 3         | 4   | M   |  |  |  |
| 28       | Vantacor   | 1.7 to 2.5 fl oz/A            | chlorantraniliprole - soil                    | 1         | 4   | L   |  |  |  |
| 28       | Vantacor   | 1.2 to 2.5 fl oz/A            | chlorantraniliprole - foliar                  | 1         | 4   | L   |  |  |  |

<sup>&</sup>lt;sup>1</sup>Read new methomyl label restrictions regarding use on seedling stage corn and before tassel push!

#### 3) Managing Whorl Stage Corn for Lepidopteran Pests

## Whorl/Tassel Infestation by European Corn Borer (ECB) and Fall Armyworm (FAW)

In general, insect larval feeding (ECB and FAW) during the whorl stage of development has a greater impact on early planted, short-season varieties. For ECB on early plantings, apply first spray when 15% of the plants show fresh feeding signs. Additional applications may be necessary if infestation remains above 15%. An early tassel treatment is usually more effective than a whorl treatment because larvae are more exposed to the chemicals.

For mid- and late-season plantings, the impact of infestation depends on the growth stage of the plants. Treat for FAW during the early whorl stage when more than 15% of the plants are infested. During mid- to late-whorl stages, treatment for both FAW and ECB may be necessary if more than 30% of the plants are infested. Treat fields in early tassel stage if more than 15% of the emerging tassels are infested with ECB, FAW, or young CEW larvae. Thorough spray coverage in whorls and on plants is essential; direct spray over the plants so that it penetrates leaf whorls. For foliar spray applications, 50-75 gal/A is necessary for effective control. Group 3A pyrethroids may not provide complete control of FAW.

| Apply or | Apply one of the following formulations: |                               |   |           |            |           |  |  |  |  |
|----------|--|-------------------------------|---|-----------|------------|-----------|--|--|--|--|
| Group    | Product Name<br>(*=Restricted Use)       | Product Rate                  | Active Ingredient(s)                        | PHI (d)   | REI<br>(h) | Bee<br>TR |  |  |  |  |
| 1A       | Lannate LV*1                             | 0.75 to 1.5 pt/A <sup>1</sup> | methomyl <sup>1</sup>                       | see label | 48         | Н         |  |  |  |  |
| 3A       | Pyrethroid insecticides registered       | d for use on Sweet Co         | rn: see table at the end of Insect Control. |           |            |           |  |  |  |  |
| 5        | Blackhawk 36WG                           | 2.2 to 3.3 oz/A               | spinosad                                    | 1         | 4          | M         |  |  |  |  |
| 5        | Radiant SC                               | 3.0 to 6.0 fl oz/A            | spinetoram                                  | 1         | 4          | M         |  |  |  |  |
| 18       | Intrepid 2F                              | 4.0 to 16.0 fl oz/A           | methoxyfenozide                             | 3         | 4          | L         |  |  |  |  |

<sup>3)</sup> Managing Whorl Stage Corn for Lepidopteran Pests - continued next page

3) Managing Whorl Stage Corn for Lepidopteran Pests - continued

| 18 + 5 | Intrepid Edge            | 4.0 to 12.0 fl oz/A | methoxyfenozide + spinetoram        | 3 | 4         | M |
|--------|--------------------------|---------------------|-------------------------------------|---|-----------|---|
| 22     | Avaunt 30WDG, Avaunt eVo | 2.5 to 3.5 oz/A     | indoxacarb-through tassel push only | 3 | see label | Н |
| 28     | Vantacor                 | 1.2 to 2.5 fl oz/A  | chlorantraniliprole – <b>foliar</b> | 1 | 4         | L |

<sup>&</sup>lt;sup>1</sup>Read new methomyl label restrictions regarding use on seedling stage corn and before tassel push!

## 4) Ear Protection

## Corn Earworms (CEW) and Other "Worm" Pests Including European Corn Borers (ECB), Fall Armyworms (FAW), and Western Bean Cutworms (WBC)

CEW is the major pest attacking corn ears in the mid-Atlantic U.S. Moth activity increases after mid-July and continues into September. One female can deposit an egg on hundreds of ears. Direct sampling for CEW, FAW, and ECB during silking is not practical. Begin treatment when the ear shanks emerge or the very first silks appear. Silk sprays should continue on a schedule based on area blacklight or pheromone trap counts, geographical location, and time of year. Before mid-July, silk sprays may be required on a 3-6-d schedule. When CEW populations are heavy (> 10 moths per night), and/or later in the summer, it may be necessary to treat on a 2-3 day schedule.

Note that some localized CEW populations have developed resistance to pyrethroids (Group 3A), and that these insecticides should be used with caution and rotated to other insecticide classes within a season.

Applications during the low populations can be terminated up to 5 d before last harvest. During heavy populations and high temperatures, treatments will need to be made according to the legal "days to harvest" of the chemical. For best control during heavy infestations, maximize the gallonage of water per acre, use a wetting agent, and make applications during the early morning if possible. If irrigation or rains wash off the spray within 24 h after an application, repeat treatment as soon as the foliage dries. For more precise timing of silk sprays, use blacklight and pheromone traps to determine the actual moth activity on your farm. Contact your county Extension agent or consult your state pest management newsletter for more information on these techniques.

| Apply on | Apply one of the following formulations: |                           |   |           |            |           |  |  |  |  |
|----------|--|---------------------------|---|-----------|------------|-----------|--|--|--|--|
| Group    | Product Name<br>(*=Restricted Use)       | Product Rate              | Active Ingredient(s)                          | PHI (d)   | REI<br>(h) | Bee<br>TR |  |  |  |  |
| 1A       | Lannate LV*                              | 1.0 to 1.5 pt/A           | methomyl                                      | see label | 48         | Н         |  |  |  |  |
| 3A       | Pyrethroid insecticides regis            | stered for use on Sweet ( | Corn: see table at the end of Insect Control. |           |            |           |  |  |  |  |
| 5        | Blackhawk 36WG                           | 2.2 to 3.3 oz/A           | spinosad                                      | 1         | 4          | M         |  |  |  |  |
| 5        | Radiant SC                               | 3.0 to 6.0 fl oz/A        | spinetoram                                    | 1         | 4          | M         |  |  |  |  |
| 18 + 5   | Intrepid Edge                            | 4.0 to 12.0 fl oz/A       | methoxyfenozide + spinetoram                  | 3         | 4          | M         |  |  |  |  |
| 28       | Vantacor                                 | 1.2 to 2.5 fl oz/A        | chlorantraniliprole - foliar                  | 1         | 4          | L         |  |  |  |  |

## **Corn Leaf Aphids**

Corn leaf aphids are contamination concerns for sweet corn as their densities can reach extremely high numbers on corn husks leading to sticky honey dew build up and concomitant sooty mold growth on the husks. This hurts the marketability. Aphid outbreaks are typically caused by frequent applications of pyrethroid insecticides, which **do not** control the aphids, but rather eliminate natural enemies that consume the aphids under normal conditions.

| Apply on | Apply one of the following formulations:  |                     |                      |            |              |     |  |  |  |
|----------|---|---------------------|----------------------|------------|--------------|-----|--|--|--|
| Group    | Product Name  | Product Rate        | Active Ingredient(s) | PHI        | REI          | Bee |  |  |  |
|          | (*=Restricted Use)  |                     |                      | <b>(d)</b> | ( <b>h</b> ) | TR  |  |  |  |
| 1A       | Lannate LV*   | 0.75 to 1.5 pt/A    | methomyl             | see label  | 48           | Н   |  |  |  |
| 4A       | Neonicotinoids registered for us on Peas: see table at the end of Insect Control. |                     |                      |            |              |     |  |  |  |
| 4D       | Sivanto Prime   | 7.0 to 14.0 fl oz/A | flupyradifurone      | 7          | 4            | M   |  |  |  |

## **Corn Rootworm Adults and Japanese Beetles - Silk Clipping Beetles**

High rates of silk feeding by corn rootworm beetles, Japanese beetles, and other silk-feeders can affect pollination and cause ear quality problems. **Note: Sweet corn varieties with the** *Bacillus thuringiensis* **genes will NOT control any of these insects.** For silk feeding insects, when more than 50% of ears have fresh silks cut back and the plants are still pollinating, an insecticide spray also is recommended.

| Apply on | Apply one of the following formulations:  |                  |             |              |     |    |  |  |  |
|----------|---|------------------|-------------|--------------|-----|----|--|--|--|
| Group    | Product Name  | 8 \              |             |              |     |    |  |  |  |
|          | (*=Restricted Use)  |                  |             | ( <b>d</b> ) | (h) | TR |  |  |  |
| 1A       | Lannate LV*   | 0.75 to 1.5 pt/A | methomyl    | see label    | 48  | Н  |  |  |  |
| 3A       | Pyrethroid insecticides registered for use on Sweet Corn: see table at the end of Insect Control. |                  |             |              |     |    |  |  |  |
| 4A       | Assail 30SG   | 4.0 to 5.3 oz/A  | acetamiprid | 7            | 12  | M  |  |  |  |

## Grasshoppers

Grasshoppers may be quite conspicuous on corn feeding on leaves, but they are seldom of economic concern because they often move into corn later in the season after other grasses and plants have dried down or been harvested. Unless they are seedlings, corn plants typically can tolerate their feeding injury. Grasshoppers also are more abundant on field edges giving the impression that their pest densities are higher than they actually are across the field. Most insecticides (Group 1A, 1B, 3, or 4A) applied for other insects will also control grasshoppers.

#### **Mites**

Mites feed by removing fluids from plant tissue leading to lighter colored or white areas described as stippling. Extensive feeding may lead to reduced photosynthesis and reduced vigor plants.

| Apply one | Apply one of the following formulations: |                     |                      |              |            |     |  |  |  |  |
|-----------|--|---------------------|----------------------|--------------|------------|-----|--|--|--|--|
| Group     | Product Name                             | Product Rate        | Active Ingredient(s) | PHI          | REI        | Bee |  |  |  |  |
|           | (*=Restricted Use)                       |                     |                      | ( <b>d</b> ) | <b>(h)</b> | TR  |  |  |  |  |
| 10B       | Zeal SC                                  | 2.0 to 6.0 fl oz/A  | etoxazole            | 21           | 12         | L   |  |  |  |  |
| 23        | Oberon 2SC                               | 5.7 to 16.0 fl oz/A | spiromesifen         | 5            | 12         | M   |  |  |  |  |
| 23        | Oberon 4SC                               | 2.85 to 8.0 fl oz/A | spiromesifen         | 5            | 12         | M   |  |  |  |  |

## Sap (Picnic, Dusky) Beetles

Most sap beetle infestations follow behind "worm" infestations, which create entry holes for the beetles to reach kernels to deposit their eggs. Nevertheless, on farms with a known history of sap beetle problems, an insecticide application 5-6 days after the first onset of silking is the best timing for maximum protection against these pests, which are attracted to the ear zone to lay eggs as silk tissue degrades. Varieties with long, tight silk tubes can reduce sap beetle damage. Begin sampling at pollen shed and treat when 5% of the ears have adults and/or eggs. Most insecticides used for "worm" control at silking will control these beetles. **Note: Sweet corn varieties with the** *Bacillus thuringiensis* genes will **NOT control sap beetles.** 

| Apply on | Apply one of the following formulations:   |                              |                       |           |              |     |  |  |  |  |
|----------|--|------------------------------|-----------------------|-----------|--------------|-----|--|--|--|--|
| Group    | Product Name   | Product Rate                 | Active Ingredient(s)  | PHI       | REI          | Bee |  |  |  |  |
|          | (*=Restricted Use)   |                              |                       | (d)       | ( <b>h</b> ) | TR  |  |  |  |  |
| 1A       | Lannate LV*  | 0.75 to 1.5 pt/A             | methomyl              | see label | 48           | Н   |  |  |  |  |
| 1A       | Sevin XLR Plus <sup>1</sup>  | 1.0 to 2.0 qt/A <sup>1</sup> | carbaryl <sup>1</sup> | see label | see label    | Н   |  |  |  |  |
| 3A       | Pyrethroid insecticides registered for use on Sweet Corn: see table at the end of Insect Control |                              |                       |           |              |     |  |  |  |  |
| 4A       | Assail 30SG  | 4.0 to 5.3 oz/A              | acetamiprid           | 7         | 12           | M   |  |  |  |  |

<sup>&</sup>lt;sup>1</sup>Use of carbaryl prohibited on hand harvested corn

#### **Stink Bugs**

Stink bugs including the invasive brown marmorated stink bug can feed on developing ears resulting in misshapen ears, unfilled kernels, collapsed kernels, and kernels that turn dark after corn is cooked. **Note: Sweet corn varieties** with the *Bacillus thuringiensis* genes will **NOT** control any of these insects.

|       | Apply one of the following formulations: |   |  |  |  |  |  |  |  |  |  |
|-------|--|---|--|--|--|--|--|--|--|--|--|
| Group | Product Name                             | oduct Name Product Rate Active Ingredient(s) PHI REI Bee                  |  |  |  |  |  |  |  |  |  |
|       | (*=Restricted Use)                       | (*=Restricted Use) (d) (h) TR   |  |  |  |  |  |  |  |  |  |
| 3A    | Pyrethroid insecticides regis            | yrethroid insecticides registered for use on Sweet Corn: see table below. |  |  |  |  |  |  |  |  |  |

| Group 3A Pyrethro          | Group 3A Pyrethroid Insecticides Registered for Use on Sweet Corn  |   |     |              |     |  |  |  |  |  |  |
|----------------------------|--|---|-----|--------------|-----|--|--|--|--|--|--|
| Apply one of the following | Apply one of the following formulations (check if the product label lists the insect you intend to spray; the label is the law): |   |     |              |     |  |  |  |  |  |  |
| Product Name               | Product Rate   | Active Ingredient(s)                            | PHI | REI          | Bee |  |  |  |  |  |  |
| (*=Restricted Use)         |  |   | (d) | ( <b>h</b> ) | TR  |  |  |  |  |  |  |
| Asana XL*                  | 5.8 to 9.6 fl oz/A   | esfenvalerate                                   | 1   | 12           | Н   |  |  |  |  |  |  |
| Baythroid XL*              | 0.8 to 2.8 fl oz/A   | beta-cyfluthrin                                 | 0   | 12           | Н   |  |  |  |  |  |  |
| Brigade 2EC*, others       | 2.1 to 6.4 fl oz/A   | bifenthrin                                      | 1   | 12           | Н   |  |  |  |  |  |  |
| Hero EW*                   | 4.0 to 10.3 fl oz/A  | zeta-cypermethrin + bifenthrin                  | 3   | 12           | Н   |  |  |  |  |  |  |
| Lambda-Cy 1EC*, others     | 2.56 to 3.84 fl oz/A   | lambda-cyhalothrin                              | 1   | 24           | Н   |  |  |  |  |  |  |
| Mustang Maxx*              | 2.24 to 4.0 fl oz/A  | zeta-cypermethrin                               | 1   | 12           | Н   |  |  |  |  |  |  |
| Permethrin 3.2EC*, others  | 4.0 to 8.0 fl oz/A   | permethrin                                      | 1   | 12           | Н   |  |  |  |  |  |  |
| Tombstone*, others         | 0.8 to 2.8 fl oz/A   | cyfluthrin                                      | 0   | 12           | Н   |  |  |  |  |  |  |
| Warrior II*                | 1.28 to 1.92 fl oz/A   | lambda-cyhalothrin (see label for cutworm rate) | 1   | 24           | Н   |  |  |  |  |  |  |

Group 3A Pyrethroid Insecticides Registered for Use on Sweet Corn - continued next page

Group 3A Pyrethroid Insecticides Registered for Use on Sweet Corn - continued

| Combo products containing a pyrethroid |                     |   |     |    |   |  |  |  |  |  |
|--|---------------------|---|-----|----|---|--|--|--|--|--|
| Besiege*                               | 6.0 to 10.0 fl oz/A | lambda-cyhalothrin + chlorantraniliprole (Group 28) | 1   | 24 | Н |  |  |  |  |  |
| Ethos XB*                              | 6.8 to 17.0 fl oz/A | bifenthrin + Bacillus amyloliquefaciens - soil      | n/a | 12 | Н |  |  |  |  |  |
| Ethos XB*                              | 2.8 to 8.5 fl oz/A  | bifenthrin + Bacillus amyloliquefaciens - foliar    | 1   | 12 | Н |  |  |  |  |  |
| Savoy EC*                              | 6.0 to 12.9 fl oz/A | bifenthrin + acetamiprid Group 4A)                  | 7   | 12 | Н |  |  |  |  |  |

## **Disease Control**

## THE LABEL IS THE LAW-see the Pesticide Use Disclaimer on the first page of chapter F. Recommended Fungicides

## **Nematodes**

Control is very important to the production of sweet corn. See also sections E 1.5. Soil Fumigation and E 1.6. Nematode Control. Use fumigants listed in section E 1.5., or one of the following:

| Code | Product Name       | Product Rate   | Active Ingredient(s) | PHI          | REI          | Bee |
|------|--------------------|--|----------------------|--------------|--------------|-----|
|      | (*=Restricted Use) |  |                      | ( <b>d</b> ) | ( <b>h</b> ) | TR  |
| 1B   | Counter 20G*       | see label for use directions ( <b>not for use in</b> | terbufos             | AP           | 48           | Н   |
|      |                    | PA, MD, VA, and WV)                                  |                      |              |              |     |
| 1B   | Mocap 15G*         | see label for use directions                         | ethoprop             | AP           | 48           | Н   |

### **Seed Treatment**

Request that seed be treated with one or more of the following fungicides for seedling diseases and damping-off: Allegiance, Apron XL, Dynasty, Captan, Thiram, Vitavex or Maxim XL. Seed treatment with these fungicides is especially important for early seedings of Super Sweet (sh) varieties.

## **Bacterial and Fungal Diseases**

## Leaf Blights (Northern, Southern, and Anthracnose Leaf Blights), and Leaf Spots (Gray Leaf Spot, Northern Corn Leaf Spot)

These diseases originate in corn residue and progress up the plant with persistent rain or overhead irrigation. Avoid planting continuous corn and bury residue with deep tillage. For optimal control, begin sprays before symptoms appear or very early stage of symptom appearance if favorable weather for disease development persists. Regular

scouting and protectant fungicides late in the season may be necessary.

| Code                | Product Name (*=Restricted Use) | <b>Product Rate</b>                             | Active Ingredient(s)                      | PHI (d)      | REI<br>(h) | Bee<br>TR |
|---------------------|---------------------------------|---|---|--------------|------------|-----------|
| Apply on            | e of the following protectant   | fungicides:                                     |   |              |            |           |
| M03                 | mancozeb 75DF                   | 1.5 lb/A  | mancozeb                                  | 7            | 24         | N         |
| M05                 | chlorothalonil 6F (7-day        | 0.75 to 2.0 pt/A                                | chlorothalonil                            | 12           | 12         | N         |
|                     | schedule, do not apply          |   |   |              |            |           |
|                     | to corn to be processed)        |   |   |              |            |           |
| AND rota            | nte on a 7-14 day schedule wi   | th one of the following (                       | do not apply the same fungicide more than | n twice in a | row;       |           |
| switch to           | fungicides with different FR    | AC codes):                                      |   |              |            |           |
| 3                   | Tilt 3.6EC (not registered      | 2.0 to 4.0 fl oz/A                              | propiconazole                             | 12           | 12         | N         |
|                     | for Anthracnose)                |   |   |              |            |           |
| 3 + 3 Prosaro 421SC |                                 | 6.5 fl. oz/A (5-14                              | tebuconazole + prothioconazole            | 7            | 12         | N         |
|                     |                                 | day schedule)                                   |   |              |            |           |
| 3+7+11              | Trivapro 2.21SE                 | 14.5 fl oz/A propiconazole + benzovindiflupyr + |   | 7            | 12         | N         |
|                     |                                 |   | azoxystrobin                              |              |            |           |
| 3+7+11              | Miravis Neo                     | 13.7 fl oz/A                                    | propiconazole + pydiflumetofen            | 14           | 12         | N         |
|                     |                                 |   | + azoxystrobin                            |              |            |           |
| 3 + 11              | Headline AMP 1.68SC             | 10.0 to 14.4 fl oz/A                            | metconazole + pyraclostrobin              | 20           | 12         | N         |
| 3 + 11              | Quilt Xcel 2.2SE                | 10.5 to 14 fl oz/A                              | propiconazole + azoxystrobin              | 14           | 12         | N         |
| 3 + 11              | Stratego 2.08EC                 | 10.0 fl oz /A                                   | propiconazole + trifloxystrobin           | 14           | 12         | N         |
|                     | (Anthracnose, GLS)              |   |   |              |            |           |
| 3 + 11              | Stratego YLD 4.18EC             | 4.0 to 5.0 fl oz/A                              | fl oz/A prothioconazole + trifloxystrobin |              |            | N         |
|                     | (Anthracnose, GLS)              | (5-14 d. schedule)                              |   |              |            |           |
| 3 + 11              | Veltyma 3.34SC                  | 7.0 to 10.0 fl oz/A                             | mefentrifluconazole + pyraclostrobin 21   |              |            | N         |

Leaf Blights and Leaf Spots - continued next page

Leaf Blights and Leaf Spots - continued

| 7 + 11 | Priaxor 4.17SC             | 4.0 to 8.0 fl oz/A               | fluxapyroxad + pyraclostrobin | 7 | 12 | N |
|--------|----------------------------|----------------------------------|-------------------------------|---|----|---|
| M03+11 | Dexter Max (not registered | 1.6 lb/A mancozeb + azoxystrobin |                               | 7 | 24 |   |
|        | for Anthracnose)           |                                  | ·                             |   |    |   |
| 11     | Aproach 2.08SC             | 6.0 to 12.0 fl oz/A              | picoxystrobin                 | 7 | 12 | N |
| 11     | azoxystrobin 2.08F         | 9.2 to 15.5 fl oz/A              | azoxystrobin                  | 7 | 4  | N |
| 11     | Headline 2.09EC            | 9.0 to 12.0 fl oz/A              | pyraclostrobin                | 7 | 12 | N |

#### **Root and Stalk Rots**

Root and stalk rots are caused by several species of fungi, including *Fusarium*, *Diplodia*, and *Macrophomina*, as well as species of the oomycete *Pythium*. Some of these fungi enter through the roots and move up into the stalk, while others enter the stalk directly at the nodes. Insects can increase infection by enabling fungi to enter the plant in damaged areas. Use fungicide-treated seed and plant in well-drained areas. Do not exceed recommended plant densities. Keep soil fertility balanced based on soil tests. Manage insects throughout the growing season.

## **Rust (Common and Southern)**

Rust is caused by a pathogen that blows into our region from Southern areas. In most years chemical control measures are not necessary but rust occasionally becomes troublesome on susceptible hybrids planted later in the growing season. Corn warrants spraying if infection occurs prior to the whorl stage, particularly if Southern rust is detected. Scout fields on a regular basis.

| Code       | Product Name                              | Product Rate  | Active Ingredient(s)                               | PHI          | REI          | Bee     |
|------------|---|---|--|--------------|--------------|---------|
|            | (*=Restricted Use)                        |   |  | ( <b>d</b> ) | ( <b>h</b> ) | TR      |
| If pustule | s are observed prior to the whorl st      | age, apply one of the follow                            | ring on a 7-14 day schedule (do not ap             | ply the s    | ame fui      | ngicide |
| more tha   | n twice in a row; switch to fungicio      | les with different FRAC co                              | odes):   |              |              |         |
| 3 + 3      | Prosaro 421SC                             | 6.5 fl. oz/A<br>(5-14 day schedule)                     | tebuconazole + prothioconazole                     | 7            | 12           | N       |
| 3+7+11     | Trivapro 2.21SE                           | 14.5 fl oz/A  | propiconazole + benzovindiflupyr<br>+ azoxystrobin | 7            | 12           | N       |
| 3+7+11     | Miravis Neo                               | 13.7 fl oz/A propiconazole + pydiflumetofe azoxystrobin |  | 14           | 12           | N       |
| 3 + 11     | Headline AMP 1.68SC                       | 10.0 to 14.4 fl oz/A                                    | metconazole + pyraclostrobin                       | 20           | 12           | N       |
| 3 + 11     | Quilt Xcel 2.2SE                          | 10.5 to 14 fl oz/A                                      | propiconazole + azoxystrobin                       | 14           | 12           | N       |
| 3 + 11     | Stratego 2.08EC                           | 10.0 fl oz /A   | propiconazole + trifloxystrobin                    | 14           | 12           | N       |
| 3 + 11     | Stratego YLD 4.18EC                       | 4.0 to 5.0 fl oz/A<br>(5-14 day schedule)               | prothioconazole + trifloxystrobin                  | 0            | 12           | N       |
| 7 + 11     | Priaxor 4.17SC                            | 4.0 to 8.0 fl oz/A                                      | fluxapyroxad + pyraclostrobin                      | 7            | 12           | N       |
| M03+11     | Dexter Max <sup>1</sup> (for common rust) | 1.6 lb/A  | mancozeb + azoxystrobin                            | 7            | 24           |         |

<sup>&</sup>lt;sup>1</sup>Dexter Max is extremely toxic to some apple varieties. See label.

#### Smut

There is no true genetic resistance to smut in sweet corn. Later maturing, larger varieties tend to be more tolerant to smut than early, smaller varieties. Since damaged tissue is more prone to infection, control corn borers, stink bugs, and other problematic insect pests as the first tassel appears.

#### **Stewart's Bacterial Wilt**

Use varieties resistant to Stewart's wilt listed in the sweet corn varieties table at the front of this section in areas with a history of bacterial wilt. More variety information relative to Stewart's Bacterial Wilt is available at: <a href="http://sweetcorn.illinois.edu/index.html">http://sweetcorn.illinois.edu/index.html</a>. Control of flea beetles is essential for effective disease management. Flea beetles transmit Stewart's wilt and are prevalent after mild winters. Use insecticide-treated seed or a recommended insecticide at seedling emergence. Treat susceptible varieties at spike stage when 5% of the plants are infested. See Insect Control Section for flea beetle control recommendations.

#### Viruses

#### **Maize Dwarf Mosaic Virus (MDMV)**

MDMV is most likely to occur on corn planted after July 1. The virus is transmitted by aphids to sweet corn from infected weeds, especially Johnsongrass. Less frequently, the disease may be transmitted in/on seed. For control, manage weeds and aphids and plant healthy (disease free) seeds of resistant varieties for fall harvest.

## **Sweet Potatoes**

#### **Recommended Varieties**

| Variety <sup>1</sup>            | Skin       | Flesh  | SB <sup>2</sup> | SR <sup>2</sup> | RK <sup>2</sup> | FW <sup>2</sup> | $\mathbf{R}\mathbf{Z}^2$ | BSR <sup>2</sup> | FRR <sup>2</sup> |
|---------------------------------|------------|--------|-----------------|-----------------|-----------------|-----------------|--------------------------|------------------|------------------|
| Beauregard B-14 (compact)       | Light Rose | Orange | I               | I               | S               | R               | R                        | S                | R                |
| Beauregard B-63 (extended vine) | Light Rose | Orange | I               | I               | S               | R               | R                        | S                | R                |
| Bellevue                        | Copper     | Orange |                 | I               | R               | R               | R                        | S                |                  |
| Bonita                          | Light Tan  | White  |                 | I               | R               | I               | S                        |                  | S                |
| Burgundy                        | Red        | Orange |                 | I               | R               | R               | S                        | I                |                  |
| Covington                       | Rose       | Orange |                 | R               | R               |                 |                          |                  | R                |
| Evangeline                      | Light Rose | Orange | R               | I               | R               | R               | R                        |                  | R                |
| Jewel                           | Copper     | Orange | I               | S               | R               | R               | I                        | I                | I                |
| O'Henry                         | Cream      | White  | I               | I               | S               | R               | R                        | S                | R                |
| Orleans                         | Light Rose | Orange |                 | I               | S               | R               | R                        | S                | R                |

<sup>&</sup>lt;sup>1</sup>Listed alphabetically. <sup>2</sup>S Susceptible, I Intermediate Resistant; R Resistant; SB = Sclerotinia Blight; SR = Soil Rot (Pox); RK = Root Knot Nematode; FW = Fusarium Wilt; RZ = Rhizopus Rot; BSR = Bacterial Soft Rot; FRR = Fusarium Root Rot.

#### **Recommended Nutrients Based on Soil Tests**

In addition to using the table below, check the suggestions on rate, timing, and placement of nutrients in your soil test report and chapter B Soil and Nutrient Management. Your state's soil test report recommendations and/or your farm's nutrient management plan supersede recommendations found below.

|                       |          | Soi<br>Low                           | l Phospl<br>Med | norus Le<br>High | evel<br>Very |                         |     |       |         |                                    |
|-----------------------|----------|--------------------------------------|-----------------|------------------|--------------|-------------------------|-----|-------|---------|------------------------------------|
| Sweet                 |          |                                      |                 | (Opt)            | High         |                         |     | (Opt) | High    |                                    |
| Potatoes <sup>1</sup> | N (lb/A) | P <sub>2</sub> O <sub>5</sub> (lb/A) |                 |                  |              | K <sub>2</sub> O (lb/A) |     |       |         | <b>Nutrient Timing and Method</b>  |
| Potatoes              | 50-75    | 200                                  | 100             | 50               | $0^{2}$      | 300                     | 200 | 100   | $0^{2}$ | Total nutrient recommended.        |
|                       | 25       | 200                                  | 100             | 50               | $0^{2}$      | 300                     | 200 | 100   | $0^{2}$ | Broadcast and disk-in              |
|                       | 25-50    | 0                                    | 0               | 0                | 0            | 0                       | 0   | 0     | 0       | Sidedress when vines start to run. |

<sup>&</sup>lt;sup>1</sup>Apply 20-30 lb/A of sulfur (S) for most soils. <sup>2</sup>In VA, crop replacement values of 25 lb/A of P<sub>2</sub>O<sub>5</sub> and 50 lb/A of K<sub>2</sub>O are recommended on soils testing Very High.

## **Variety Selection**

Select variety according to market preferences, local adaptation, and specific soil problems. Current varieties require 100 to 140 days to achieve maximum yield, depending on cultural practices, irrigation, and environmental conditions. Use certified G1 or G2 (generations), virus tested, disease-free "seeds" (storage root used for transplant/slip production) or cuttings (sprouts or slips for field planting) to maximize yield and quality.

## Site Selection, Soil and Fertilization

Well-drained sandy to sandy loam soils are best for sweet potato, either bedding or production. Avoid heavy soils and soils that will stand water for more than 24 hr. Avoid excessive amount of organic matter (such as fields just broken from hay or pastures). Soils with high levels of organic matter may promote scurf. Use long rotations with grains and soybean to decrease the incidence of soil-borne diseases. Avoid fields with high nematode populations and those that had sweet potato in the past two years. Test the soil for nematodes and fertility. Optimum soil pH is 5.8-6.2. If lime is needed, apply it several months before planting. All P and K can be applied before planting. Apply half of the recommended N before planting (broadcast or band) and apply the rest at layby when vines start to run.

#### **Irrigation**

Although sweet potatoes are traditionally known as drought tolerant, they still require adequate moisture to produce good quality roots. Plant available soil water fluctuations can cause small, cracked, and misshaped roots. Sweet potatoes can be irrigated using overhead or drip irrigation. The total amount of water applied to the crop should be equal to its requirement plus the volume lost through evaporation and runoff. Soil moisture and irrigation management are key for the success of the crop (see chapter C Irrigation Management).

#### **Plant Production**

Sweet potato is propagated vegetatively by sprouts or slips from storage roots ("seed"). Select good quality, certified

G1 or G2 "seeds" that are uniform and free from insects and diseases. Before bedding, "seed roots" should be presprouted at 85°F (29°C) and 90% relative humidity for 3-4 weeks until the sprouts are 1-1½ inch long. Make sure "seed roots" are well ventilated because the process requires oxygen. For bedding, avoid sites that had sweet potato in the past 3 years to reduce the risk of diseases. Fertilize with 4-5 lb/100 sq ft bed area of 8-8-8 or its equivalent. Bed "seed root" stock the first week of April and use black or clear plastic mulch to warm up the soil. Minimum soil temperature for sweet potato to grow is 60°F (16°C). Treat "seed roots" with appropriate fungicides to reduce decay. Spread "seed roots" (one layer) in beds 2-3 ft wide, cover with 2-3 inches of soil or sand and cover with plastic mulch. After 5-7 days, punch holes every 4 ft on each side of the bed to prevent accumulation of carbon dioxide. When clear plastic mulch is used, apply an herbicide (see the Weed Control section). Remove plastic mulch when sprouts begin to emerge and cover with floating row cover to promote growth and protect against cold temperatures. Remove row covers 5-7 days prior to planting to harden the slips. The warmer conditions in greenhouses and high tunnels (hoop houses) promote sprouting and growth for an early production of slips. For optimal growing conditions keep beds moist and temperature between 75-85°F (24-29°C); however, greenhouse or high tunnel slips are less sturdy than slips from field beds for field planting. One 50-lb bushel of "seed" roots produces 500 to 1,000 sprouts in 10-15 sq ft of bed area. For field planting, best slips are 10-12 inches long and they should be cut (not pulled) from the beds at 1 inch above the soil line to minimize transmission of pests and diseases.

### **Field Planting**

Sweet potato is cold sensitive and should be planted after all danger of frost is over and the soil temperature at 4 inch-deep is >65°F (>18°C). The optimum growth temperature is between 70-85°F (21-29°C), although plants can tolerate temperatures between 65-95°F (18-35°C). Plant slips in the field between May 5 and June 15 in warmer, southern areas and between May 20 and June 5 in cooler areas. Slips 12-inch long with 6-8 leaves and well initiated root system are best. Plant slips on moist ridged rows 8-10 inches high. Plant spacing is 12-18 inches along rows and 36-48 inches between rows. Sweet potatoes may also be planted in black plastic mulch covered raised beds with drip irrigation. Water or starter fertilizer solution (1 oz/gal of 15-30-15 or equivalent) at 4-5 oz/slip applied at planting will benefit establishment. If irrigation is available, water field immediately after planting and then as needed (see also **Irrigation** above).

#### **Harvest and Post-Harvest Considerations**

Prior to harvest, scout the field to determine storage root size and appropriate proportion of desired market grade. Pre-harvest conditioning and appropriate harvest handling is critical to reduce bruising of the delicate skin. Bruising, wounding, and skinning roots during harvest increase the incidence of diseases. Even if the injury heals, large scars render unappealing storage roots with no fresh market value. Kill vines mechanically (devining) with a flail mower of appropriate design 5-10 d before harvest to improve skin set and facilitate harvest.

Various methods can be used to harvest sweet potato. Growers with small area may harvest by hand using a garden fork. Intermediate sized commercial growers can use a 1 or 2-row modified mold board or disc plow, or middle buster with a notched coulter adjusted just left of the main stems to turn the rows and expose the storage roots. Remove roots from the vines by hand and place them into smooth baskets. Use gloves to keep bruises and abrasions to a minimum. Mechanical diggers patterned after a low flat-bed type potato digger or digger-windrower can facilitate harvest in larger areas. These are 1 or 2-row diggers that incorporate a short separating chain behind a wide blade to dig both soil and roots onto the chain. Soil falls through the chain as the storage roots move up with the chain and drop off to the ground in the back of the digger. Care must be taken to bring enough soil up with the chain to minimize bruises. Storage roots are then picked up by hand and placed in smooth sided baskets. With more advanced harvesters, the storage roots continue on the chain through a platform where they are picked up by hand and placed directly into bins. After the roots are harvested, they should be cured in the storage house at 85°F (29°C) and 85-90% relative humidity for 5-7 days to promote wound healing, reduce disease incidence, and improve sweetness. After curing, temperature should be lowered to 55°F (13°C), but relative humidity should be maintained at 85% for long term storage.

Sweet potato is marketed based on the U.S. Standards for Grades of Sweet Potatoes. U.S. No.1 (roots of 1¾ to 3½ inches in diameter and 3 to 9 inches long) is the preferred grade for fresh market and has the highest price. U.S. No.2 includes smaller root (canner) and larger roots (jumbo) and are accepted by the processing industry. Well-shaped small storage roots free of blemishes have been sold also as fingerling or nuggets in specialty markets.

## **Weed Control**

## THE LABEL IS THE LAW-see the Pesticide Use Disclaimer on the first page of chapter F. Recommended Herbicides

- **1.** Identify the weeds in each field and select recommended herbicides. More information is available in the "Herbicide Effectiveness on Common Weeds in Vegetables" (Table E-3) in chapter E Pest Management.
- 2. Minimize herbicide resistance development. Identify the herbicide mode of action group number and follow recommended good management practices; bolded group numbers in tables below are herbicides at higher risk for selecting resistant weed populations. Include non-chemical weed control whenever possible.

| 1.a. Soil-Applied: Pretransplant |                                    |                     |                   |                        |            |            |  |  |
|----------------------------------|------------------------------------|---------------------|-------------------|------------------------|------------|------------|--|--|
| Group                            | Product Name<br>(*=Restricted Use) | Product Rate        | Active Ingredient | Active Ingredient Rate | PHI<br>(d) | REI<br>(h) |  |  |
| 14                               | Valor SX 51WDG<br>Valor EZ 41.4SC  | 3 oz/A<br>3 fl oz/A | flumioxazin       | 0.078 lb/A             |            | 12         |  |  |

<sup>-</sup>Apply 2 to 5 day pre-transplant after all tillage has been completed. Limit disturbance of treated soil with transplant equipment. Tillage or cultivation after applying Valor SX reduces or eliminates weed control. Valor SX controls many broadleaf weeds, but only suppresses annual grasses. Tank mix with Command pretransplant or follow with a residual grass product to improve control of annual grasses.

- -Do not apply postemergence to sweet potatoes.
- -Do not use on any variety other than 'Beauregard' unless user has tested Valor SX and found tolerance to be acceptable.
- -Do not use on greenhouse grown transplants or transplants that have been harvested more than 2 days prior to transplanting.
- -Valor SX can be difficult to clean out of spray tank and hoses. Follow tank cleaning recommendations on the label.
- -Maximum for Valor SX 51WDG: 3 oz/A per growing season.

### 1.b. Soil-Applied: After Transplanting

| Group | Product Name<br>(*=Restricted Use) | Product Rate     | Active Ingredient | Active Ingredient Rate | PHI<br>(d) | REI<br>(h) |
|-------|------------------------------------|------------------|-------------------|------------------------|------------|------------|
| 3     | Dacthal 6F                         | 8.0 to 14.0 pt/A | DCPA              | 6.0 to 10.5 lb/A       |            | 12         |
|       | Dacthal W-75                       | 6.0 to 14 lb/A   |                   |                        |            |            |

- -Apply at transplanting or 10-14 days after transplanting. Labeled for applications directly over transplants without injury.
- -If weeds are present, the crop should be weeded or cultivated prior to application. Dacthal controls annual grasses and certain broadleaf weeds. -Maximum application not addressed on label.

| weeds Waximum application not addressed on laber. |             |              |      |           |                 |    |    |  |
|---|-------------|--------------|------|-----------|-----------------|----|----|--|
| 13  | Command 3ME | 1.33 to 2.66 | pt/A | clomazone | 0.5 to 1.0 lb/A | 95 | 12 |  |

- -Apply after transplanting and prior to weed emergence. Use lower rates on coarse-textured soils low in organic matter and higher rates on fine-textured soils and soils with high organic matter. Use the lower rate when used on coarse-textured soils low in organic matter, when weed pressure is light, or to minimize herbicide carryover that could affect subsequent crops.
- -Controls annual grasses and many broadleaf weeds depending on use rate, except pigweed sp., carpetweed, morningglory sp., and yellow nutsedge. Some temporary crop injury (partial whitening of leaf or stem tissue) may occur. Complete recovery will occur from minor early injury without affecting yield or delaying maturity.
- **-WARNINGS**: Command spray *or* vapor drift may injure sensitive crops and other vegetation up to several hundred yards from the point of application. **Do not** apply adjacent to sensitive crops (see label) or vegetation, or under unfavorable wind or weather conditions. Command may limit subsequent cropping options, see the label.

-Maximum number of applications per season is 1.

| 15 | Devrinol 2-XT 2EC   | 2.0 to 4.0 qt/A | napropamide | 1.0 to 2.0 lb/A | <br>24 |
|----|---------------------|-----------------|-------------|-----------------|--------|
|    | Devrinol DF-XT 50DF | 2.0 to 4.0 lb/A |             |                 | l      |

<sup>-</sup>Apply immediately after transplanting and prior to weed emergence. Rainfall or irrigation within 24 h after application improves performance (½ inch sprinkler irrigation). Annual grasses and certain annual broadleaf weeds will be suppressed or controlled. Use lower rate on coarse textured or sandy soil. Devrinol may reduce stand and yield of fall grains. Moldboard plowing will reduce the risk of injury to a small grain follow crop. Maximum Devrinol application per season: 4 qt/A (2-XT) or 4 lb/A (DF-XT).

| 2. Poste | 2. Postemergence                   |                                   |                   |                        |         |            |  |  |  |
|----------|------------------------------------|-----------------------------------|-------------------|------------------------|---------|------------|--|--|--|
| Group    | Product Name<br>(*=Restricted Use) | Product Rate                      | Active Ingredient | Active Ingredient Rate | PHI (d) | REI<br>(h) |  |  |  |
| 1        | Select 2EC<br>Select Max 0.97EC    | 6 to 8 fl oz/A<br>9 to 16 fl oz/A | clethodim         | 0.07 to 0.125 lb/A     | 30      | 24         |  |  |  |
|          | Poast 1.5EC                        | 1 to 1.5 pt/A                     | sethoxydim        | 0.2 to 0.3 lb/A        | 30      | 12         |  |  |  |
|          | Fusilade DX 2EC                    | 8 to 12 fl oz/A                   | fluazifop         | 0.125 to 0.188 lb/A    | 14      | 12         |  |  |  |

<sup>2.</sup> Postemergence Select, Select Max, Poast, Fusilade - continued next page

#### 2. Postemergence Select, Select Max, Poast, Fusilade - continued

-Select 2EC: use crop oil concentrate (COC) at 1% v/v (1 gal/100 gal of spray solution).

**Select Max**: use nonionic surfactant (NIS) at 0.25% v/v (1 qt/100 gal of spray solution).

**Poast**: use COC at 1.0% v/v.

**Fusilade DX:** use COC at 1.0% v/v or NIS at 0.25% v/v.

- -The use of oil concentrate may increase the risk of crop injury when hot or humid conditions prevail. To reduce the risk of crop injury, omit additives or switch to NIS when grasses are small and soil moisture is adequate.
- -Use lower labeled rates for annual grass control and higher labeled rates for perennial grass control.
- -Yellow nutsedge, wild onion, wild garlic, and broadleaf weeds will not be controlled. Controls many annual and certain perennial grasses, including annual bluegrass, but Poast is preferred for goosegrass control. For best results, treat annual grasses when they are actively growing and before tillers are present. Control may be reduced if grasses are large or under hot or dry weather conditions.
- -Repeated applications may be necessary to control certain perennial grasses. If repeat applications are necessary, allow 14 days between applications. Rainfastness is 1 h.
- **Do not** tank mix with or apply within 2 to 3 days of any other pesticide, unless labeled, as this may increase the risk of crop injury or reduce the control of grasses. **Do not** apply more than 8 fl oz/A of Select 2EC in a single application and **do not** exceed 2 pt/A for the season; **do not** apply more than 16 fl oz/A of Select Max in a single application and **do not** exceed 4 pt/A for the season.
- -Do not apply more than 1.5 pt/A Poast in a single application and do not exceed 4.5 pt/A for the season.
- -Do not apply more than 24 fl oz/A of Fusilade DX in a single application and do not exceed 3 pt/A per season.

| 3. Other | 3. Other Labeled Herbicides These products are labeled but limited local data are available; and/or are labeled but not |                   |  |  |  |  |
|----------|---|-------------------|--|--|--|--|
| recommen | recommended in our region due to potential crop injury concerns.  |                   |  |  |  |  |
| Group    | Product Name (*=Restricted Use)   | Active Ingredient |  |  |  |  |
| 14       | Aim   | carfentrazone     |  |  |  |  |

## **Insect Control**

## THE LABEL IS THE LAW-see the Pesticide Use Disclaimer on the first page of chapter F. Recommended Insecticides

In the Mid-Atlantic U.S., the primary insect pest concerns for sweet potatoes are a complex of soil-inhabiting beetle larvae including white grubs, wireworms, flea beetles, and southern corn rootworms. In general, very little economic damage occurs to this crop from above-ground insect pests. Pest control mostly occurs at planting.

#### Soil insects: Wireworms, Flea Beetle Larvae, White Grubs, and Rootworms

| Apply on | Apply one of the following formulations: |                       |   |       |     |     |  |  |  |  |
|----------|--|-----------------------|---|-------|-----|-----|--|--|--|--|
| Group    | Product Name                             | Product Rate          | Active Ingredient(s)  | PHI   | REI | Bee |  |  |  |  |
|          | (*=Restricted Use)                       |                       |   | (d)   | (h) | TR  |  |  |  |  |
| 1B       | Mocap EC*                                | 5.1 to 6.9 fl oz/     | ethoprop - Pre-plant application in a 12-15-  | see   | 48  | Н   |  |  |  |  |
|          |  | 1000 row ft           | inch band on the row 2-3 w before planting.   | label |     |     |  |  |  |  |
| 3A       | Brigade 2EC*                             | 19.2 fl oz/A          | bifenthrin - at-planting in-furrow (wireworms)  | 21    | 12  | Н   |  |  |  |  |
| 3A       | Brigade 2EC*                             | 3.2 to 9.6 fl oz/A    | bifenthrin - apply to soil prior to lay-by or first cultivation                       | 21    | 12  | Н   |  |  |  |  |
| 3A       | Capture LFR*                             | 12.75 to 25.5 fl oz/A | bifenthrin - at-planting in-furrow or to soil<br>prior to lay-by or first cultivation | 21    | 12  | Н   |  |  |  |  |

#### **Cutworms**

See also section E 3.1. Soil Pests - Detection and Control.

Various species can cause direct damage to sweet potatoes as well as sever plant stems.

| Apply on | Apply one of the following formulations: |                      |  |     |              |     |  |  |  |  |
|----------|--|----------------------|--|-----|--------------|-----|--|--|--|--|
| Group    | Product Name                             | Product Rate         | Product Rate Active Ingredient(s) P      |     | REI          | Bee |  |  |  |  |
|          | (*=Restricted Use)                       |                      |  | (d) | ( <b>h</b> ) | TR  |  |  |  |  |
| 3A       | Baythroid XL*                            | 0.8 to 1.6 fl oz/A   | beta-cyfluthrin                          | 0   | 12           | Н   |  |  |  |  |
| 3A       | Hero EW*                                 | 2.6 to 6.1 fl oz/A   | zeta-cypermethrin + bifenthrin           | 21  | 12           | Н   |  |  |  |  |
| 3A       | Lambda-Cy 1EC*, others                   | 1.92 to 3.2 fl oz/A  | lambda-cyhalothrin                       | 7   | 24           | Н   |  |  |  |  |
| 3A       | Mustang Maxx*                            | 1.28 to 4.00 fl oz/A | zeta-cypermethrin                        | 1   | 12           | Н   |  |  |  |  |
| 3A       | Tombstone*, others                       | 0.8 to 1.6 fl oz/A   | cyfluthrin                               | 0   | 12           | Н   |  |  |  |  |
| 3A       | Warrior II*                              | 0.96 to 1.6 fl oz/A  | lambda-cyhalothrin                       | 7   | 24           | Н   |  |  |  |  |
| 3A + 28  | Besiege*                                 | 5.0 to 8.0 fl oz/A   | lambda-cyhalothrin + chlorantraniliprole | 14  | 24           | Н   |  |  |  |  |

#### F. Sweet Potatoes

#### Cucumber Beetles, Flea Beetles, Click Beetles and Tortoise Beetle Adults

Well timed foliar applications during the summer months targeting beetle adults can help reduce the number of eggs deposited in fields, which may reduce the amount of larval damage to roots.

| Apply on | e of the following formulation | ons:                 | -  |     |     |     |
|----------|--------------------------------|----------------------|--|-----|-----|-----|
| Group    | Product Name                   | Product Rate         | Active Ingredient(s)                     | PHI | REI | Bee |
|          | (*=Restricted Use)             |                      |  | (d) | (h) | TR  |
| 1A       | Sevin XLR Plus                 | 0.5 to 1.0 qt/A      | carbaryl                                 | 7   | 12  | H   |
| 3A       | Baythroid XL*                  | 1.6 to 2.8 fl oz/A   | beta-cyfluthrin                          | 0   | 12  | Н   |
| 3A       | Brigade 2EC*, others           | 2.1 to 6.4 fl oz/A   | bifenthrin                               | 21  | 12  | Н   |
| 3A       | Hero EW*                       | 2.6 to 6.1 fl oz/A   | zeta-cypermethrin + bifenthrin           | 21  | 12  | Н   |
| 3A       | Lambda-Cy 1EC*, others         | 2.56 to 3.84 fl oz/A | lambda-cyhalothrin                       | 7   | 24  | Н   |
| 3A       | Mustang Maxx*                  | 1.76 to 4.00 fl oz/A | zeta-cypermethrin                        | 1   | 12  | Н   |
| 3A       | Tombstone*, others             | 1.6 to 2.8 fl oz/A   | cyfluthrin                               | 0   | 12  | Н   |
| 3A       | Warrior II*                    | 1.28 to 1.92 fl oz/A | lambda-cyhalothrin                       | 7   | 24  | Н   |
| 3A + 4A  | Brigadier*                     | 5.1 to 7.7 fl oz/A   | bifenthrin + imidacloprid - foliar       | 21  | 12  | Н   |
| 3A + 4A  | Endigo ZC*                     | 3.5 to 4.5 fl oz/A   | lambda-cyhalothrin + thiamethoxam        | 14  | 24  | Н   |
| 3A + 4A  | Leverage 360*                  | 2.4 to 2.8 fl oz/A   | imidacloprid + beta-cyfluthrin           | 7   | 12  | Н   |
| 3A + 4A  | Savoy EC*                      | 3.6 to 6.1 fl oz/A   | bifenthrin + acetamiprid                 | 21  | 12  | Н   |
| 3A + 28  | Besiege*                       | 6.0 to 9.0 fl oz/A   | lambda-cyhalothrin + chlorantraniliprole | 14  | 24  | Н   |
| 4A       | Actara 25WDG                   | 1.5 to 3.0 oz/A      | thiamethoxam                             | 14  | 12  | Н   |
| 4A       | Admire Pro                     | 1.2 fl oz/A          | imidacloprid - foliar                    | 7   | 12  | Н   |
| 4A       | Assail 30SG                    | 1.5 to 4.0 oz/A      | acetamiprid                              | 7   | 12  | M   |
| 4A       | Belay 2.13SC                   | 2.0 to 3.0 fl oz/A   | clothianidin - foliar                    | 14  | 12  | Н   |

## **Disease Control**

# THE LABEL IS THE LAW-see the Pesticide Use Disclaimer on the first page of chapter F. Recommended Fungicides

## **Nematodes**

See also sections E 1.5. Soil Fumigation and E 1.6. Nematode Control. Use fumigants listed in section E.1.5 or below. Consult the label.

| Code | Product Name       | Product Rate                                   | Active        | PHI | REI          | Bee |
|------|--------------------|--|---------------|-----|--------------|-----|
|      | (*=Restricted Use) |  | Ingredient(s) | (d) | ( <b>h</b> ) | TR  |
| 1A   | Vydate L*          | 1 to 2 gal/A in at least 20 gal/A pre-plant in | oxamyl        | AP  | 48           | Н   |
|      |                    | furrow treatment. see label                    |               |     |              |     |
| 1B   | Mocap 15G*         | 1.1 fl oz/1,000ft row in 12-inch band over the | ethoprop      | AP  | 48           | Н   |
|      |                    | row at planting. See label (not for use in WV) |               |     |              |     |
| 7    | Velum Prime 4.16SC | 6.0 to 6.84 fl oz/A                            | fluopyram     | 7   | 12           |     |
| N-UN | Nimitz 480EC       | 3.5 to 7.0 pints/treated A                     | fluensulfone  | AP  | 12           |     |

## **Damping-off** (Pythium and Rhizoctonia)

| Code   | Product Name       | Product Rate                     | Active Ingredient(s)     | PHI | REI | Bee |
|--------|--------------------|----------------------------------|--------------------------|-----|-----|-----|
|        | (*=Restricted Use) |                                  |                          | (d) | (h) | TR  |
| 4      | Ridomil Gold 4SL   | 1.0 to 2.0 pt/A                  | mefenoxam                | AP  | 48  | N   |
| 4 + 11 | Uniform 3.66SE     | 0.34 fl oz/1,000 ft row          | mefenoxam + azoxystrobin | AP  | 12  | N   |
| 11     | azoxystrobin 2.08F | 0.4 to 0.8 fl oz/1,000 ft row    | azoxystrobin             | AP  | 4   | N   |
| 21     | Ranman 400SC       | 6.1 fl oz/A (on 36" row spacing) | cyazofamid               | 7   | 12  | L   |
| 22     | Elumin 4SC         | 8.0 fl oz/A                      | ethaboxam                |     | 12  |     |
| 43     | Presidio 4SC       | 3.0 to 4.0 fl oz/A               | fluopicolide             | 7   | 12  | L   |

## **Bacterial and Fungal Diseases**

## Bacterial Stem and Root Rot (Dickeya dadantii)

Management based on sanitation and handling to prevent wounds and contamination. Select disease-free "seed" roots and cut slips 1 inch above ground. Make holes in the plastic mulch to avoid anaerobic conditions. Use field with good drainage to avoid waterlogging. Maintain dry roots before packing.

## Black Rot (Ceratosistis fimbriata) and Scurf (Monilochaetes infuscans)

Sanitation, "seed" root free of diseases, cut slips 1-inch above soil, field rotation, and curing immediately after harvest (see Harvest and Post-Harvest Considerations) help reduce the incidence of these diseases.

| Code | Product Name<br>(*=Restricted Use) | Product Rate  | Active Ingredient(s) | PHI<br>(d) | REI<br>(h) | Bee<br>TR |
|------|------------------------------------|---|----------------------|------------|------------|-----------|
| 1    | Mertect 340-F                      | 107 fl oz/100 gal, dip "seed" roots before bedding, see label | thiabendazole        | 0.5        | 12         | N         |

## Fusarium Surface Rot, Stem Canker, and Surface Rot

Use resistant varieties and sanitation. Minimize injury during harvest. Cure immediately after harvest and store under proper conditions (see Harvest and Post-Harvest Considerations). Field rotation and clean "seed" roots for bedding. Cut slips 1-inch above ground.

| Code | Product Name (*=Restricted Use) | Product Rate  | Active Ingredient(s) | PHI<br>(d) | REI<br>(h) | Bee<br>TR |
|------|---------------------------------|---|----------------------|------------|------------|-----------|
| 1    | Mertect 340-F                   | 107 fl oz/100 gal, dip "seed" roots before bedding, see label | thiabendazole        | 0.5        | 12         | N         |

## Sclerotinia Blight and Circular Spot (Sclerotium rolfsii)

Also known as Southern Blight. Plant in fields without a history of the problem. Dip roots in registered fungicides. Remove bed mulch as soon as sprouts start to emerge.

### **Streptomyces Soil Rot (Pox)**

Use resistant varieties. Maintain a pH between 4.8-5.2 to assist in control. Use crop rotation, clean seed, and clean beds. Fumigation prior to planting may also help.

#### **Post-Harvest**

#### **Post-Harvest Fusarium Rot**

Care handling to reduce wounding. Cure immediately after harvest (see Harvest and Post-Harvest Considerations).

| Code    | Product Name<br>(*=Restricted Use)      | Product Rate                                    | Active Ingredient(s)                        | PHI (d) | REI<br>(h) | Bee<br>TR |
|---------|---|---|---|---------|------------|-----------|
| 11+12+3 | Stadium 34.78SC<br>(only labeled in PA) | 1 fl oz per 2,000 lb roots (only labeled in PA) | azoxystrobin + fludioxonil + difenoconazole |         |            | L         |

#### Post-Harvest Soft Rot (Rhizopus)

Care handling to reduce wounding. Cure immediately after harvest (see Harvest and Post-Harvest Considerations).

| `    |                    | ,                                 |                      |              |              |     |
|------|--------------------|-----------------------------------|----------------------|--------------|--------------|-----|
| Code | Product Name       | Product Rate                      | Active Ingredient(s) | PHI          | REI          | Bee |
|      | (*=Restricted Use) |                                   | _                    | ( <b>d</b> ) | ( <b>h</b> ) | TR  |
| 12   | Scholar 1.9SC      | 16 to 32 fl oz/100 gal, see label | fludioxonil          |              | 12           | L   |

## **Tomatoes**

## Recommended Varieties (listed in alphabetical order within type)

## **Market Tomatoes**

| Туре  | Variety <sup>1</sup> | Color  | Season    | Culture            | Use <sup>2</sup> | Disease<br>Resistance <sup>3</sup> | Plant<br>Habit <sup>4</sup> |
|-------|----------------------|--------|-----------|--------------------|------------------|------------------------------------|-----------------------------|
| Globe | Amelia               | Red    | Mid       | Field              | LW, S            | V,F,Tswv                           | D                           |
|       | Bella Rosa           | Red    | Mid       | Field              | DM, LW, S        | V,F,Asc,Gls,Tswv                   | D                           |
|       | BHN 589              | Red    | Mid       | Field, High Tunnel | DM, LW           | V,F,Tomv                           | D                           |
|       | BHN 602              | Red    | Mid, Late | Field              | DM, LW, S        | V,F,Tswv                           | D                           |
|       | BHN 871              | Yellow | Mid       | Field, High Tunnel | DM, LW           | V,F,Tomv                           | D                           |
|       | BHN 964              | Red    | Mid       | Field              | DM, LW, S        | V,F,Tomv,Eb                        | D                           |
|       | BHN 1021             | Red    | Mid       | Field, High Tunnel | DM, LW           | V,F,Tomv, Tswv                     |                             |
|       | Biltmore             | Red    | Mid       | Field              | DM, LW,          | V,F,Asc,Gls                        | D                           |
|       | Camaro               | Red    | Mid       | Field              | LW, S            | V,F,Gls, Asc, Tylc                 | D                           |
|       | Carolina Gold        | Yellow | Mid       | Field              | DM, LW           | V,F                                | D                           |
|       | Charger              | Red    | Mid       | Field, High Tunnel | DM, LW, S        | V,F,Gls,Asc,Tylc                   | D                           |
|       | Defiant              | Red    | Mid       | Field              | DM, LW           | V,F,Lb, Eb                         | D                           |
|       | Dixie Red            | Red    | Mid       | Field              | DM, LW, S        | V,F,N,Gls,Tswv,Asc                 | D                           |
|       | Florida 47R          | Red    | Mid       | Field              | LW, S            | V,F,Asc,Gls                        | D                           |
|       | Florida 91           | Red    | Mid, Late | Field              | DM, LW, S        | V,F,Asc,Gls                        | D                           |
|       | Grand Marshall       | Red    | Mid       | Field, High Tunnel | DM, LW, S        | V,F,Gls, Asc, Tylc                 | D                           |
|       | Lemon Boy            | Yellow | Mid       | Field, High Tunnel | DM, LW           | V,F,N                              | I                           |
|       | Mountain Glory       | Red    | Mid       | Field              | DM, LW, S        | V,F,Gls,Tswv                       | D                           |
|       | Mountain Merit       | Red    | Mid       | Field              | DM, LW, S        | V,F,N,Tswv, Lb,                    | D                           |
|       | Mountain Spring      | Red    | Mid       | Field              | DM, LW           | V,F                                | D                           |
|       | Phoenix              | Red    | Mid, Late | Field              | LW, S            | V,F,Asc,Gls                        | D                           |
|       | Primo Red            | Red    | Early     | Field              | DM, LW, S        | V,F,Tomv                           | D                           |
|       | Red Bounty           | Red    | Mid, Late | Field, High Tunnel | DM, LW           | V,F,N,Gls,Tswv                     | D                           |
|       | Red Defender         | Red    | Mid       | Field              | DM, LW, S        | V,F,N,Tswv                         | D                           |
|       | Red Deuce            | Red    | Mid       | Field              | DM, LW, S        | V,F,Tomv,Gls,Asc                   | D                           |
|       | Red Morning          | Red    | Mid       | Field              | DM, LW, S        | V,F, Tomv, Tswv                    | D                           |
|       | Red Mountain         | Red    | Mid       | Field, High Tunnel | DM, LW, S        | V,F,Tswv                           | D                           |
|       | Red Snapper          | Red    | Mid, Late | Field              | DM, LW, S        | V,F,Asc,Gls,Tswv,Tylc              | D                           |
|       | Rocky Top            | Red    | Mid       | Field, High Tunnel | DM, LW, S        | V,F,Gls                            | D                           |
|       | Scarlet Red          | Red    | Mid       | Field, High Tunnel | DM, LW, S        | V,F                                | D                           |
|       | STM 2255             | Red    | Early     | Field              | DM, LW, S        | V,F,Asc,Gls,Tswv,Tylc              | D                           |
|       | Sunbrite             | Red    | Early     | Field, High Tunnel | DM, LW, S        | Asc, V,F,Gls                       | D                           |
|       | SV 7101              | Red    | Late      | Field              | DM, LW, S        | V,F,Asc,Gls,Tswv                   | D                           |
|       | Volante              | Red    | Mid       | Field              | DM. LW, S        | V,F,Gls,Asc, Tswv                  | D                           |

<sup>&</sup>lt;sup>1</sup>All varieties are hybrids.

## **Heirloom Tomatoes**

| Type       | Variety         | Color                              | Size         | Maturity | Plant Habit    |
|------------|-----------------|------------------------------------|--------------|----------|----------------|
| Beefsteak  | Brandywine Red  | Red skin, red flesh                | Large        | Late     | I, potato leaf |
|            | Mortgage Lifter | Pink skin, Pink flesh              | Large        | Late     | I              |
| Globe      | Cherokee Purple | Burgundy                           | Medium-Large | Mid      | I              |
|            | Prudens Purple  | Deep pink skin and flesh           | Large        | Mid      | I, potato leaf |
| Round      | Eva Purple Ball | Deep pink skin and flesh           | Medium       | Mid      | I              |
|            | Green Zebra     | Yellow-gold with dark green strips | Medium       | Mid      | I              |
| Small pear | Yellow Pear     | Yellow skin and flesh              | Small        | Late     | I              |

<sup>&</sup>lt;sup>2</sup>DM=Direct Market, LW=Local Wholesale, S=Shipping.

<sup>&</sup>lt;sup>3</sup>Resistances or tolerances: Asc=Alternaria Stem Canker, Eb=Early Blight, F=Fusarium Wilt, Gls=Gray Leaf Spot, Lb=Late Blight, N=Root-knot Nematode, Tomv=Tomato Mosaic Virus, Tswv=Tomato Spotted Wilt Virus, Tylc=Tomato Yellow Leaf Curl Virus, V=Verticillium Wilt.

<sup>&</sup>lt;sup>4</sup>D=Determinate, I=Indeterminate.

Cherry, Grape, Plum, and Cluster Tomatoes

| Type          | Variety                | Color  | Disease Resistance <sup>2</sup> | Plant Habit <sup>3</sup> |
|---------------|------------------------|--------|---------------------------------|--------------------------|
| Cherry        | Artemis                | Red    | F,Tmv,Tomv, N                   |                          |
|               | BHN 762                | Red    | V,F                             | D                        |
|               | Sun Gold               | Orange | F, Tomv                         | I                        |
|               | Sun Sugar              | Orange | F, Tmv                          | I                        |
|               | Sweet Treats           | Pink   | F,Tomv,Gls                      | I                        |
| Grape         | BHN 784                | Red    | F                               | D                        |
| •             | Cupid                  | Red    | F, Asc                          | I                        |
|               | Jolly Girl             | Red    | V, F                            | D                        |
|               | Mini Charm             | Red    | V,F,Tomv                        | I                        |
|               | Mountain Honey         | Red    | V, F,Tswv, Lb                   | SD                       |
|               | Smarty                 | Red    | V, F                            | I                        |
|               | Valentine <sup>4</sup> | Red    | Eb                              | I                        |
| Large Grape   | Juliet                 | Red    | Eb, Lb                          | I                        |
| Plum          | Daytona                | Red    | Asc, F, N, V                    | D                        |
|               | Mariana                | Red    | V,F,N,Asc                       | D                        |
|               | Picus                  | Red    | V,F,Asc,Gls,Tswv                | D                        |
|               | Plum Crimson           | Red    | V,F                             | D                        |
|               | Plum Regal             | Red    | V,F,Lb,Tswv,                    | D                        |
|               | Pony Express           | Red    | V,F,N,Tomv,Bs                   | D                        |
| Small cluster | Mt. Magic              | Red    | V,F,Lb                          | I                        |

<sup>&</sup>lt;sup>1</sup>All varieties are hybrids. <sup>2</sup>Resistances or tolerances: Asc=Alternaria Stem Canker, Bs=Bacterial Speck, Eb=Early Blight, F=Fusarium Wilt, Gls=Gray Leaf Spot, Lb=Late Blight, N=Root-Knot Nematode, Tmv=Tobacco Mosaic Virus, Tomv=Tomato Mosaic Virus, Tswv=Tomato Spotted Wilt Virus, V=Verticillium Wilt. <sup>3</sup>D=Determinate, SD=Semi Determinate, I=Indeterminate. <sup>4</sup>High lycopene.

**Processing Tomatoes** 

| Type       | Variety | Season | Disease Resistance |
|------------|---------|--------|--------------------|
| Processing | TSH4    | Early  | V,F,Bs             |
|            | H-3402  | Mid    | V,F,N,Bs           |
|            | H-3406  | Full   | V.F.Bs.Eb.Bc       |

All processing varieties are hybrids. Most plantings are contracted by processor; consult with processor to determine preferred varieties Disease resistance or tolerance: Asc=Alternaria Stem Canker, Bs = Bacterial Speck, Bc=Bacterial Canker, Eb = Early Blight F=Fusarium Wilt, N=Root-knot Nematode, V=Verticillium Wilt.

#### **Recommended Nutrients Based on Soil Tests**

In addition to using the table below, check the suggestions on rate, timing, and placement of nutrients in your soil test report and chapter B Soil and Nutrient Management. Your state's soil test report recommendations and/or your farm's nutrient management plan supersede recommendations found below.

|                         |          | Soi | l Phospl                      | horus Le      | evel         | So  | Soil Potassium Level |               |              |   |
|-------------------------|----------|-----|-------------------------------|---------------|--------------|-----|----------------------|---------------|--------------|---|
| Tomatoes <sup>1,2</sup> |          | Low | Med                           | High<br>(Opt) | Very<br>High | Low | Med                  | High<br>(Opt) | Very<br>High |   |
|                         | N (lb/A) |     | P <sub>2</sub> O <sub>5</sub> | (lb/A)        |              |     | K <sub>2</sub> O     | (lb/A)        |              | Nutrient Timing and Method  |
| Bareground              | 80-90    | 200 | 150                           | 100           | $0^{3}$      | 300 | 200                  | 100           | $0^{3}$      | Total nutrient recommended  |
| Fresh Market            | 40-45    | 200 | 150                           | 100           | $0^{3}$      | 300 | 200                  | 100           | $0^{3}$      | Broadcast and disk-in   |
|                         | 40-45    | 0   | 0                             | 0             | 0            | 0   | 0                    | 0             | 0            | Sidedress when first fruits are set   |
| Processing              | 50-75    | 200 | 150                           | 100           | $0^{3}$      | 250 | 150                  | 100           | $0^{3}$      | Total nutrient recommended  |
| Machine                 | 25       | 200 | 150                           | 100           | $0^{3}$      | 250 | 150                  | 100           | $0^{3}$      | Broadcast and disk-in   |
| Harvest                 | 25-50    | 0   | 0                             | 0             | 0            | 0   | 0                    | 0             | 0            | Sidedress at first cultivation  |
| Polyethelene            | 120-200  | 200 | 150                           | 100           | $0^{3}$      | 300 | 200                  | 100           | $0^{3}$      | Total nutrient recommended  |
| Mulched                 | 0        | 200 | 150                           | 100           | $0^{3}$      | 150 | 100                  | 50            | 0            | Broadcast and disk-in   |
| Fresh Market            | 50       | 0   | 0                             | 0             | 0            | 0   | 0                    | 0             | 0            | Incorporate into the plant bed before   |
|                         |          |     |                               |               |              |     |                      |               |              | laying polyethylene mulch   |
|                         | 70-150   | 0   | 0                             | 0             | 0            | 150 | 100                  | 50            | $0^3$        | Fertigate 0.5 to 2.5 lb/day. See chart and Drip/Trickle Fertilization section |

<sup>&</sup>lt;sup>1</sup>Apply 1-2 lb/A of boron (B) with broadcast fertilizer; see also Table B-7. in chapter B Soil and Nutrient Management.

<sup>&</sup>lt;sup>2</sup>Apply 20-30 lb/A of sulfur (S) for most soils.

<sup>&</sup>lt;sup>3</sup>In VA, crop replacement values of 50 lb/A of P<sub>2</sub>O<sub>5</sub> and 50 lb/A of K<sub>2</sub>O are recommended on soils testing Very High.

## **Irrigation**

The basic principle for an adequate irrigation plan is that the total amount of water applied to the crop should be equal to its requirement plus the volume lost through evaporation and runoff. Different methods are available for the estimation of the crop water requirement. If available, a simple adjustment of the historic local reference evapotranspiration should give a good reference for the volume of water to apply. The reference evapotranspiration represents the fraction of the water lost via evaporation and transpiration from a soil surface covered with a reference crop. This reference can be adjusted using a crop specific coefficient (Kc), which represents the transpiration portion of the system. A generally accepted range of crop coefficient for tomato are: Initial = 0.60 (1 to 4 weeks), midseason = 1.15 (4 to 10 weeks), end of season = 0,90 (10 to 12 weeks). Another useful tool are soil-water sensors, which can help determine the adequate frequency of irrigation. The sensors help maintain a specific range of plant available water within the soil profile. Soil-water sensors can measure the soil water potential and/or estimate the volumetric soil moisture content. Based on these indicators, the plant available water in the soil should be maintained bellow soil capacity and above the permanent wilting point. These two standards depend on the soil texture and should be identified before establishing an irrigation program.

## **Drip/Trickle Fertigation**

Before laying plastic mulch, adjust soil pH to 6.5 and broadcast and disk in pre-plant nutrients (see table above) Apply the balance of your needed K<sub>2</sub>O that you do not plan to apply via fertigation as a modified broadcast application that treats only the mulched area. Nitrogen fertilizer should be incorporated into the bed or split between incorporated and a surface band bed treatment immediately before laying plastic mulch.

After laying plastic mulch and installing the trickle irrigation system, apply completely soluble fertilizer through the drip system weekly to supply additional N and  $K_2O$  throughout the season and adjust rates as necessary based on soil and tissue tests (see tables below). For more information, see <u>Fertigation Rates for Drip Irrigated Plasticulture Crops</u> in section C.3 Fertigation.

## **Fertigation Schedule Examples for Fresh Market Tomatoes**

This table provides examples of fertigation schedules based on two common scenarios – sandy coastal plain soils and heavier upland soils. Modify according to specific soil tests and base fertility.

| Fertigation recommendations for 150 lb N and 150 lb K <sub>2</sub> O <sup>1,2</sup> For soils with organic matter content less than 2% or coarse texture and low to medium or deficient K |  |       |          |         |          |                  |                  |                  |  |
|---|--|-------|----------|---------|----------|------------------|------------------|------------------|--|
|   |  |       | Nitrogen | l       |          | Potash           |                  |                  |  |
| Pre-plant (lb/A) <sup>3</sup>   |  |       | 50       |         |          | 125              |                  |                  |  |
|   |  |       | N        | N       | N        | K <sub>2</sub> O | K <sub>2</sub> O | K <sub>2</sub> O |  |
| Stage and Description   | Weeks  | Days  | lb/day   | lb/week | lb/stage | lb/day           | lb/week          | lb/stage         |  |
| 1 Early vegetative  | 1-2  | 1-14  | 0.5      | 3.5     | 7        | 0.5              | 3.5              | 7                |  |
| 2 Late vegetative   | 3-4  | 15-28 | 0.7      | 4.9     | 9.8      | 0.7              | 4.9              | 9.8              |  |
| 3 Early flowering   | 5-6  | 29-42 | 1.0      | 7       | 14       | 1                | 7                | 14               |  |
| 4 Flowering and fruiting  | 7-8  | 43-56 | 1.5      | 10.5    | 21       | 1.5              | 10.5             | 21               |  |
| 5 Early harvest   | 9-11   | 57-77 | 2.2      | 15.4    | 46.2     | 2.2              | 15.4             | 46.2             |  |
| 6 Later harvest <sup>4</sup>  | 12-14  | 78-98 | 2.5      | 17.5    | 52.5     | 2.5              | 17.5             | 52.5             |  |
| Fautication management datio  | Faction to a second of the fact of the Novel 75 lb Novel 75 lb V 012 |       |          |         |          |                  |                  |                  |  |

Fertigation recommendations for 75 lb N and 75 lb K<sub>2</sub>0<sup>1,2</sup>

For soils with organic matter content greater than 2% or fine texture and high or optimum K

|                               |       |       | Nitrogen |         |          | Potash           | ash              |                  |  |
|-------------------------------|-------|-------|----------|---------|----------|------------------|------------------|------------------|--|
| Pre-plant (lb/A) <sup>3</sup> | 50    |       |          | 50      |          |                  |                  |                  |  |
|                               |       |       | N        | N       | N        | K <sub>2</sub> O | K <sub>2</sub> O | K <sub>2</sub> O |  |
| Stage and Description         | Weeks | Days  | lb/day   | lb/week | lb/stage | lb/day           | lb/week          | lb/stage         |  |
| 1 Early vegetative            | 1-2   | 1-14  | 0.25     | 1.75    | 3.5      | 0.25             | 1.75             | 3.5              |  |
| 2 Late vegetative             | 3-4   | 15-28 | 0.35     | 2.45    | 4.9      | 0.35             | 2.45             | 4.9              |  |
| 3 Early flowering             | 5-6   | 29-42 | 0.5      | 3.5     | 7        | 0.5              | 3.5              | 7                |  |
| 4 Flowering and fruiting      | 7-8   | 43-56 | 0.75     | 5.25    | 10.5     | 0.75             | 5.25             | 10.5             |  |
| 5 Early harvest               | 9-11  | 57-77 | 1.1      | 7.7     | 23.1     | 1.1              | 7.7              | 23.1             |  |
| 6 Later harvest <sup>4</sup>  | 12-14 | 78-98 | 1.25     | 8.75    | 26.25    | 1.25             | 8.75             | 26.25            |  |

Rates above are based on 7,260 linear bed ft/A (6 ft bed spacing). If beds are closer or wider, fertilizer rates should be adjusted proportionally. Drive rows should not be used in acreage calculations. See section C 3. Fertigation for more information.

<sup>&</sup>lt;sup>2</sup>Base overall application rate on soil test recommendations.

<sup>&</sup>lt;sup>3</sup>Applied under plastic mulch to effective bed area using modified broadcast method.

<sup>&</sup>lt;sup>4</sup>For extended harvest after 10 weeks continue fertigation at this rate.

**Plant Tissue Testing** Plant tissue testing can be a valuable tool to assess crop nutrient status during the growing season to aid with in-season fertility programs or to evaluate potential deficiencies or toxicities. Critical tomato tissue test values for most recently matured leaves at first flower are: 2.8-4.0 %, P 0.2-0.4 %, K 2.5-4.0 %, Ca 1.0-2.0 %, Mg 0.25-0.5% and S 0.3-0.6%. For additional nutrients and other growth stages consult with a tissue testing laboratory or this web link at the University of Florida: <a href="https://edis.ifas.ufl.edu/publication/ep081">https://edis.ifas.ufl.edu/publication/ep081</a>.

**Plant Petiole Sap Testing** Plant petiole sap and tissue testing are valuable tools to assess crop nutrient status during the growing season, to aid with in-season fertility programs, or to evaluate potential deficiencies or toxicities.

|                            | Fresh Petiole Sap  | Concentration (ppm) |
|----------------------------|--------------------|---------------------|
| Tomato Developmental Stage | NO <sub>3</sub> -N | K                   |
| First buds                 | 1000-1200          | 3500-4000           |
| First open flowers         | 600-800            | 3500-4000           |
| Tomato Developmental Stage | NO <sub>3</sub> -N | K                   |
| Fruits 1 inch diameter     | 400-600            | 3000-3500           |
| Fruits 2 inch diameter     | 400-600            | 3000-3500           |
| First harvest              | 300-400            | 2500-3000           |
| Second harvest             | 200-400            | 2000-2500           |

**Seed Treatment** Purchase hot water treated seed if possible or request hot water seed treatment. Hot water treatment is administered to eradicate bacterial pathogens. For more information see Disease Control below. The germination rate of tomatoes is strongly influenced by temperature, with a minimum temperature for germination ranging from 48°F to 55°F, depending on the selected cultivar.

**Grafting** Grafting of fresh-market tomatoes into rootstocks that confer resistance or tolerance to soil-borne pests and diseases is practiced as an alternative to chemical soil fumigation and may increase plant vigor impacting water and nutrient requirements, plant density, pruning, and training, as well as fruit yield and quality. Although it would likely increase the overall production cost of the system. Grafting tomato plants into vigorous rootstocks is also used to enhance plant tolerance to abiotic stress conditions including non-optimal temperatures, excess or deficiency of nutrients, salinity, drought, or alkalinity stress.

To find rootstocks commonly used for tomatoes, and their disease resistance or susceptibility go to: http://www.vegetablegrafting.org/resources/rootstock-tables/solanaceous-rootstocks/

**Hardening Transplants** Hardening seedlings before field planting is recommended. However, hardening by exposure to cool temperatures 60-65°F (16-18°C) day and 50-60°F (10-16°C) night for one week or more causes catfacing. No growth will occur below 53°F (12°C). Instead, harden plants by withholding N and reducing water; allow plants to wilt slightly between light waterings.

**Fresh Market** Yield and fruit size and quality of fresh market tomatoes are increased using black plastic mulch in combination with trickle irrigation. Form raised, dome-shaped beds to aid in disease control. Lay 4 ft wide black plastic mulch tightly over the beds. For early summer harvest of market tomatoes, start transplanting April 10-20 in southern or normally warmer areas, and May 10-25 in cooler, northern areas.

<u>Ground Culture</u>: Space determinate vined varieties in rows 4-5 ft apart with plants 15-24 inches apart in the row. For indeterminate varieties, space rows 5-6 ft apart with plants 24-36 inches apart in the row.

<u>Stake Culture</u>: Staking tomatoes is a highly specialized production system. Staking improves fruit quality by keeping plants and fruit off the ground and allows for better spray coverage. Staked tomatoes are easier to harvest than non-staked tomatoes. The recommendations below are for the short-stake cultural system using determinate cultivars that grow 3-4 ft tall. Row widths of 5-6 ft with in-row spacings of 18-24 inches between plants are recommended.

**Pruning** is practiced to establish a desired balance between vine growth and fruit growth. Little to no pruning results in a plant with a heavy load of smaller fruit. Moderate pruning results in fewer fruit that are larger and easier to harvest. Pruning can result in earlier maturity of the crown fruit and improve spray coverage and pest control. The pruning method is variety and fertility dependent. Less vigorous determinate cultivars generally require less pruning. Growers should experiment with several degrees of pruning on a small scale to determine pruning requirements for specific cultivars and cultural practices.

Removing all suckers up to the one immediately below the first flower cluster is adequate for most determinate

#### F. Tomatoes

cultivars. Removing the sucker immediately below the first flower cluster or pruning above the first flower cluster can result in severe leaf curling and stunting of the plant. Prune when the suckers are 2-4 inches long. A 2<sup>nd</sup> pruning may be required to remove suckers that are too small to be easily removed during the 1<sup>st</sup> pruning and to remove ground suckers that may develop. Pruning when suckers are too large requires more time and can damage the plants, delay maturity, and increase disease incidence. Do not prune plants when they are wet to avoid spread of bacterial diseases. Pruning should be done before the first stringing because the string can slow down the pruning process.

**Staking** involves setting up a series of wooden stakes with twine woven around the stakes to train the plants to grow vertically off the ground. Stakes 4-4½-ft long by 1-inch square are driven approximately 12 inches into the soil between the plants.

Vigorous cultivars may require larger and longer stakes. A stake placed between every other plant is adequate to support most determinate varieties. Placing an additional stake at an angle and tied to the end stake of each section or row is needed to strengthen the trellis system. Stakes can be driven by hand with a homemade driving tool or with a commercially available, power-driven stake driving tool. Drive stakes to a consistent depth so that spray booms can be operated in the field without damaging the trellis system. Select "tomato twine" that is resistant to weathering and stretching and that binds well to the wooden stakes. Tomato twine is available in 3-4-lb boxes and approximately 30 lb/A are required. To make tying convenient, use a homemade stringing tool made from a length of metal conduit, PVC pipe, broom handle, or wooden dowel. With conduit or PVC pipe, the string is fed through the pipe. With a broom handle or wooden dowel, two small parallel holes, each approximately ½-1 inch from the end, must be drilled to feed the string through one hole along the length of the tool and through the other hole. The tool serves as an extension of the worker's arm (the length cut to the worker's preference) and helps to keep the string tight.

**Stringing** consists of tying the twine to an end stake passing the string along one side of the plants, looping the twine around each stake until you reach the end of a row or section (100-ft sections with alleys may be helpful for harvesting). The same process is continued on the other side of the row. The string tension must be tight enough to hold the plants upright, but harvest can be difficult, and strings can scar fruit if they are too tight.

The first string should be strung 8-10 inches above the ground when plants are 12-15 inches tall and before they fall over. Run the next string 6-8 inches above the preceding string before plants start to fall over. Three to 4 stringings are required for most determinate varieties. Stringing should be done when the foliage is dry to prevent the spread of bacterial diseases.

## **Processing Tomatoes**

<u>Transplanting</u>: Processing tomatoes can be transplanted starting April 15-20 in warmer, southern areas to May 5-10 in PA and normally cooler areas. Successive plantings can be made through early June. Space transplants 9-12 inches apart in single rows 5 ft. apart or to accommodate machine harvesters. Small, determinate varieties may be grown in double rows. Space double rows 12 inches apart and space plants 12-18 inches apart in each of the double rows.

<u>Fruit Ripening</u>: Ethephon is a growth regulator labeled for use on processing tomatoes. Proper application increases earliness and yield and decreases sorting of green fruit in machine-harvested tomatoes. Rate and time of application are critical for successful use, see state fact sheets and check product label for details.

#### **Harvest and Post-Harvest Considerations**

Depending on marketing requirement, tomatoes may be harvested at the **mature green stage** (when and after which the fruit cavity is filled by gel), **breaker stage** (just showing pink at the bottom of the fruit), **semi-ripe** (with different amounts of red pigmentation) or **fully ripe**. Fruit are very perishable and subject to surface and internal damage and must be handled with care. Tomato fields should be harvested often and thoroughly to hasten the ripening of later fruits and reduce the range of ripeness if a specific stage is desired. Harvesting every day may be required during peak season. Remove all diseased, misshapen, and otherwise cull tomatoes from the vines as soon as they are discovered. Remove discarded tomatoes from the field to avoid the spread and buildup of diseases and insect pests. For standard slicing tomatoes, cherry tomatoes, and plum tomatoes, remove the stem during picking. Cluster tomatoes are harvested with the whole truss attached to fruits.

Tomatoes should be washed sufficiently to remove dust and foreign material, by hand or mechanically by spraying them with chlorinated water as they move over a set of soft brush rolls. The small amount of retained water may be removed by absorbent rollers alone or in combination with an overhead air-blast drier. The wash water should be several degrees warmer than the pulp temperature of the tomatoes to avoid drawing water and disease

organisms into the fruit. The water should be chlorinated at the rate of 125 ppm. The chlorine level and pH (6 to 7) of the wash water should be checked at least hourly during the day with test papers or a meter. Tomatoes are then sized and separated by color and grade and carefully packed into 25 lb boxes.

## **Size Classification of Tomatoes**

| Size Designation | Minimum Diameter (inch) | Maximum Diameter (inch) |
|------------------|-------------------------|-------------------------|
| Extra small      | 1-28/32                 | 2-4/32                  |
| Small            | 2-4/32                  | 2-9/32                  |
| Medium           | 2-9/32                  | 2-17/32                 |
| Large            | 2-17/32                 | 2-28/32                 |
| Extra large      | 2-28/32                 | 3-15/32                 |

#### **Color Classification of Tomatoes**

Tomatoes may be graded into the following color classes (some classes may be combined).

|           | Brade into the folio ing total trasses (some trasses ina) of tome into).   |
|-----------|--|
| Green     | The surface of the tomato is completely green. The shade of green may vary from light to dark.                   |
|           | Mature green fruits are typically ripened at the terminal market or by the repacker with ethylene gas.           |
| Breakers  | There is a definite break in the color from green to tannish yellow with pink or red skin covering not more than |
|           | 10% of the surface.  |
| Turning   | More than 10% but not more than 30% of the surface, shows a definite change in color from green to tannish       |
|           | yellow, pink, red, or a combination of those colors.   |
| Pink      | More than 30% but not more than 60% of the surface shows pinkish red or red color.                               |
| Light Red | More than 60% but not more than 90% shows pinkish red or red color.  |
| Red       | More than 90 % of the surface shows red color.   |

### Shipping

For long distance shipping, mature green harvest is the common practice. For local wholesale, harvest is usually at the breaker stage. For direct market, harvest is at the ripe stage. Store mature-green tomatoes at 55-70°F (13-21°C); breakers, partially ripe, and ripe fruit at 50°F (10°C) and a relative humidity of 90-95%. Exposing tomatoes to temperatures below 50°F results in loss of color, shelf life, firmness, and flavor.

#### **Tomato Disorders**

#### **Blossom-End Rot (BER)**

This physiological disorder is caused by inadequate movement of calcium into the fruit. BER occurs at low soil moisture and is more severe when plants have small, shallow root systems. Symptoms occur first internally, and then extend to the external part of the fruit. Plastic mulch can restrict the movement of water to the root zone and increase BER. Hot, windy conditions increase water loss from the plant and increase the incidence of BER.

Be sure soil calcium is sufficient and in balance with other essential plant nutrients. Test the soil and apply calcitic lime and fertilizer according to recommendations, then lay plastic mulch when soil moisture is optimal for planting. Apply irrigation to wet the root zone and encourage deep root development.

#### Blotchy Ripening, Graywall and Internal White Tissue

These problems are a complex of physiological disorders and pathological diseases. Blotchy Ripening and Graywall often appear on shaded fruit growing in the interior of dense vegetative plants. Yellow-eye, a ring of yellow tissue surrounding the blossom scar, often occurs in fruit with blotchy ripening and internal white tissue.

Blotchy ripening is when areas of the fruit do not ripen or do so after the rest of the fruit is ripe. White or yellow blotches may appear on the surface of the fruit while the internal tissue is still hard. Usually, this disorder occurs on the upper portion of the fruit and there is no internal browning of the fruit. This disorder is more often seen during cool, wet and cloudy conditions. It is worsened by too much or too little water. High N and/or low K will cause an increase in the disorder. Older varieties are often more susceptible to this disorder.

Research in California indicates that for proper fruit color development higher K levels than are necessary for yield alone are needed. Soils and plants with high K had lower levels of the disorder. Foliar applications of K were not totally effective in reducing the disorder. Work in Michigan suggests that soils high in organic matter (above 3.5%) helped to reduce the disorder in a tomato crop. In addition, soils with a pH of 6.4 had low incidence of yellow shoulder while tomatoes grown on soils with a pH above 6.7 had a high incidence.

Growers should have K tissue levels of at least 3% before fruit is one inch in diameter. In addition, the ratio of Magnesium (MG) to Calcium (Ca) is important and a ratio of Mg:Ca of 1:4 to 1:6 should be maintained in the crop. *Graywall* appears as grayish and sometimes sunken areas on a fruit. Internally the vascular tissue is brown

#### F. Tomatoes

resulting from collapse of the tissue. This can occur on the outer part of the fruit as well as in the center. It is usually more of a problem with cool, short days and often occurs in a late tomato crop. Graywall usually develops in green fruit but can occur as fruit is ripening. Fruit do not ripen properly and will have a blotchy appearance making them unmarketable. Graywall occurs on any part of the fruit. High N may increase the incidence of Graywall, and adequate K may reduce the problem. The disorder may also be caused by stress on the plants resulting from drought, excessive heat, root problems, severe nutrient deficiencies, etc. and there are varietal differences in susceptibility. This disorder is not clearly understood. Note that internal browning can also be caused by Tobacco Mosaic Virus.

*Internal white tissue* is a disorder where the fruit usually show no external symptoms. When a ripe, affected fruit is cut there will be white, hard areas found in the outer tissue and sometimes in the center of the fruit as well. High temperatures during ripening are believed to be the cause of this disorder. Maintaining adequate K in the soil may reduce but not eliminate it. Some varieties are more susceptible to this disorder, especially high colored varieties. This disorder can be severe enough to cause fruit to be unmarketable.

### **Catfacing**

Catfacing is where fruit are malformed and scarred, usually at the blossom end. It is caused by exposure of seedlings to 60-65°F (16-18°C) day temperatures and 50-60°F (10-16°C) night temperatures for 1 week, approximately 4 weeks before pollination. The first flower cluster is susceptible to low temperature-induced catfacing when seedlings have 4-5 true leaves. Fruit on later clusters will show catfacing if exposed to low temperatures in the field. Avoid hardening seedlings by exposure to low temperatures. Varieties differ in their susceptibility to the disorder.

#### Cracking

Cracking is due to the rapid uptake of water, resulting in enlargement of cells and separation of the epidermis of the fruit. Water can be taken up through the roots or through the tissue around the stem scar. The type of cracking (concentric, radiating out from the stem, or diagonal or transverse cracks across the fruit) is determined primarily by fruit structure and variety. Different types of cracking may be present in a variety or an individual fruit.

The severity of cracking is determined by water availability, variety and maturity. As the fruit ripens, the bonding between cells progressively weakens, resulting in more severe cracking. High rainfall and irrigation, or frequent low to moderate rainfall, especially following a period of low soil moisture may increase cracking. To minimize cracking, select a crack-resistant variety, maintain a high calcium level in the soil and keep fruit growing at a uniform rate by maintaining uniform soil moisture levels. Maintain good fruit cover by proper fertilization and fungicide applications. Harvest fruit at the earliest stage of maturity that is acceptable by your market.

#### **Puffiness**

Also known as boxiness or hollowness, this disorder creates flat-sided fruits or angular fruits with one or more seed cavities empty of tissue. Affected fruits are less dense and can be identified by flotation in water. Extremely low or elevated temperatures, high soil N concentrations, and low light conditions contribute to improper pollination which in term contribute to the disorder.

### **Russeting**

Russeting, or weather checking of the surface of the fruit is caused by the presence of water on the fruit surface for extended periods of time when there are frequent light rainfalls, mist, fog, and dew. Wide fluctuations in temperature of exposed fruit also contribute to this disorder. Russeting can cause fruit to be unmarketable. Maintain good fruit cover by proper fertilization and fungicide applications. Use varieties that feature a dense canopy and resistance to foliar diseases.

#### Sunburn and Sunscald

Sunburn and sunscald result from exposure to direct sunlight. Mild sunburn appears as yellowish or yellow-red color of fruit on the side exposed to the sun. Severe symptoms appear as whitish, water-soaked, scalded, or blistered areas. Sunscald is more severe on fruit that developed in shaded conditions but was exposed to direct sunlight after defoliation or harvesting. Under dry conditions, the white areas can become dry and leathery. Secondary infection can produce a dark, dry rot. Under moist conditions, scalded areas can decay from secondary infections. To control sunburn and sunscald, select varieties with good fruit cover, supply sufficient water and nutrients to provide good vegetative growth and manage pests. Train workers to avoid turning vines during harvesting or to reposition vines to shade fruit.

#### **Yellow Shoulders**

Yellowing may occur on the shoulders of fruit exposed to the sun, especially on varieties that have darker green shoulders when immature (those lacking the uniform ripening gene). The tissue beneath the yellow shoulder is usually corky and may vary from greenish white to pale yellow. Select varieties with the uniform ripening gene and provide good fruit cover as described above.

## **Weed Control**

## THE LABEL IS THE LAW-see the Pesticide Use Disclaimer on the first page of chapter F. Recommended Herbicides

- **1.** Identify the weeds in each field and select recommended herbicides. More information is available in the "Herbicide Effectiveness on Common Weeds in Vegetables" (Table E-3) in chapter E Pest Management.
- 2. Minimize herbicide resistance development. Identify the herbicide mode of action group number and follow recommended good management practices; bolded group numbers in tables below are herbicides at higher risk for selecting resistant weed populations. Include non-chemical weed control whenever possible.

| Labeled Application Sites for Tomato |               |                          |         |               |         |                       |                  |                  |         |
|--------------------------------------|---------------|--------------------------|---------|---------------|---------|-----------------------|------------------|------------------|---------|
| Herbicide                            | HRAC<br>group | Plastic mulch production |         |               |         | Bareground production |                  |                  |         |
| (*=Restricted Use)                   |               | Soil-Applied             |         | Postemergence |         |                       |                  |                  |         |
|                                      | number        | Under                    | Row     | Over          | Row     | Post-                 | Soil-            | POST             | Post-   |
|                                      |               | Plastic                  | Middles | Plastic       | Middles | Harvest               | applied          |                  | harvest |
| Sandea                               | 2             | YES <sup>4</sup>         | YES     |               | YES     |                       | YES <sup>2</sup> | YES              |         |
| Dacthal                              | 3             |                          |         |               |         |                       |                  | YES <sup>5</sup> |         |
| Prowl H2O                            | 3             |                          | YES     |               |         |                       | YES <sup>3</sup> |                  |         |
| Treflan                              | 3             |                          | YES     |               |         |                       | YES <sup>3</sup> |                  |         |
| Metribuzin                           | 5             | YES                      | YES     |               | YES     |                       | YES              | YES              |         |
| Reflex <sup>1</sup>                  | 14            | YES                      | YES     |               | YES     |                       | YES <sup>3</sup> |                  |         |
| Devrinol                             | 15            | YES                      | YES     |               |         |                       | YES              |                  |         |
| Dual                                 | 15            | YES                      | YES     |               |         |                       | YES              |                  |         |
| Select                               | 1             |                          |         | YES           |         |                       |                  | YES              |         |
| SelectMax                            | 1             |                          |         | YES           |         |                       |                  | YES              |         |
| Poast                                | 1             |                          |         | YES           |         |                       |                  | YES              |         |
| Matrix                               | 2             |                          | YES     |               | YES     |                       |                  | YES              |         |
| Gramoxone*1                          | 22            |                          |         |               | YES     | YES                   |                  |                  | YES     |
| Reglone <sup>1</sup>                 | 22            |                          |         |               | YES     | YES                   | YES <sup>4</sup> |                  | YES     |

<sup>&</sup>lt;sup>1</sup> Special Local Needs Label 24(c), be sure it is registered for the specific state and for the intended use.

<sup>&</sup>lt;sup>5</sup> Dacthal is labeled for over the top application, but it will not control emerged weeds.

| 1. Soil Applied |                                    |                 |                   |                        |            |            |  |
|-----------------|------------------------------------|-----------------|-------------------|------------------------|------------|------------|--|
| Group           | Product Name<br>(*=Restricted Use) | Product Rate    | Active Ingredient | Active Ingredient Rate | PHI<br>(d) | REI<br>(h) |  |
| 2               | Sandea 75DF                        | 0.5 to 1.0 oz/A | halosulfuron      | 0.023 to 0.047 lb/A    | 30         | 12         |  |

**<sup>-</sup>Plasticulture**: under plastic application is labeled delay transplanting 7 days after herbicide application. Apply in a band under the plastic, immediately before laying the mulch; use on transplants only (not for seeded tomatoes), avoid herbicide treated soil from moving into the holes during transplanting. Plasticulture: labeled for row middle application with directed/shield application.

<sup>-</sup>Suppresses or controls yellow nutsedge and certain broadleaf weeds. Sandea provides both residual and postemergence control of susceptible weed species. Effective postemergence control requires an adjuvant. -Sandea is an ALS inhibiting herbicide and resistant weed populations are common in the region. **Do not** use Group 2 herbicides repeatedly in the same field. **Do not** apply Sandea to crops treated with a soil applied organophosphate insecticide, or use a foliar applied organophosphate insecticide within 21 days before or 7 days after a Sandea application. -Maximum Sandea applications per year is 2 and **do not** exceed 2 oz/A during the crop season.

| 3 | Dacthal 6F   | 8.0 to 14.0 pt/A | DCPA | 6.0 to 10.5 lb/A | <br>12 |
|---|--------------|------------------|------|------------------|--------|
|   | Dacthal W-75 | 6.0 to 14 lb/A   |      |                  |        |

<sup>-</sup>Labeled for applications over the top of transplants without injury (Dacthal will not control emerged weeds; apply to weed-free soils); transplants should be well-established and growing conditions favorable for good plant growth.

<sup>&</sup>lt;sup>2</sup> Delay transplanting for 7 days after application; not labeled for direct seeding.

<sup>&</sup>lt;sup>3</sup> Transplants only.

<sup>&</sup>lt;sup>4</sup> Apply prior to planting or after seeding but prior to crop emergence.

**<sup>-</sup>Bareground**: for transplants only: apply pre-plant incorporated 7 days before transplanting; use on transplants only (not for seeded tomatoes), avoid herbicide treated soil from moving into the holes during transplanting.

<sup>-</sup>Bareground: for directed-seeded apply as directed/shielded application to row middles

<sup>-</sup>Label recommends 4 to 6 weeks after transplanting or direct-seeded plants at 4 to 6 inches in height.

<sup>-</sup>Post-transplant applications can only be made with bareground production.

<sup>-</sup>Primarily controls annual grasses and a few broadleaf weeds, including common purslane. -Results have been most consistent when used in fields with coarse -textured soils low in organic matter, and when the application is followed by rainfall or irrigation. -Maximum application not addressed on label.

<sup>1.</sup> Soil Applied - continued next page

#### F. Tomatoes

| 1. Soil Apr | lied - continued              |  |                             |                                |              |          |
|-------------|-------------------------------|--|-----------------------------|--------------------------------|--------------|----------|
| 3           | Prowl H2O 3.8CS               | 1.0 to 3.0 pt/A  | pendimethalin               | 0.48 to 1.42 lb/A              | 70           | 24       |
|             |                               | w middles only. Labeled for t  |                             |                                | applicatio   | n.       |
|             |                               | or pre-plant incorporated before   |                             |                                |              |          |
|             |                               | ted soil when placing transpla   |                             |                                | a atoma      |          |
|             |                               | on to transplanted or establisheds, only provides residual co              |                             |                                |              | ina      |
|             |                               | te on coarse-textured or sandy   |                             |                                |              |          |
|             |                               | annual grasses and certain br  |                             |                                |              |          |
| 3           | Treflan 4E                    | 1 to 2 pt/A  | trifluralin                 | 0.5 to 1.0 lb/A                |              | 12       |
|             |                               | dles onlyBareground: bro   |                             | lant incorporated before tran  | splanting; 1 | not      |
|             |                               | applications need to be mecha  |                             |                                |              |          |
|             |                               | ool and damp at time of transp   |                             |                                |              |          |
| 5           | Metribuzin 75DF               | 0.33 to 0.66 lb/A  | metribuzin                  | 0.25 to 0.5 lb/A               | 7            | 12       |
| Dlastion    | Metribuzin 4L                 | 0.5 to 1 pt/A<br>ation is labeled; apply in a bar                          | d under the pleatie imm     | adiataly hafara laying the my  | alahu waa au |          |
|             |                               | natoes), roots of the transplan  |                             |                                |              |          |
|             |                               | is use. Plasticulture: labeled f   |                             |                                |              | Cai      |
|             |                               | or pre-plant incorporated before   |                             |                                |              | s).      |
|             |                               | placed below the zone of treat   |                             | 1 7 4                          |              | ,,       |
|             |                               | dleaf weeds and is weak on gr  |                             |                                |              |          |
|             |                               | e activity. To get consistent c  |                             |                                |              |          |
|             |                               | or metribuzin 75DF: 1.33 lb/A  |                             |                                |              | T 2.4    |
| 14          | Reflex 2SL                    | 16 to 20 fl oz/A VA  | fomesafen                   | 0.25 to 0.313 lb/A             | 70           | 24       |
|             |                               | nas been approved for NJ (e.e. www.syngenta-us.com/label.                  |                             |                                |              |          |
|             |                               | p. Ensure that Reflex treate   |                             |                                | anicu ioni   | atoes,   |
|             |                               | ation is labeled; apply in a bar   |                             |                                | ılch.        |          |
|             |                               | Crops may be transplanted imp  |                             |                                |              |          |
|             |                               | n over the top of plastic befor  |                             |                                |              |          |
|             |                               | ill; and single rainfall or irriga   |                             | inches of water before trans   | planting; a  | nd       |
|             |                               | il after Reflex has been washe   |                             |                                |              |          |
|             |                               | application prior to transplant<br>plant applied to soil surface, <b>d</b> |                             | rnorate Rainfall or irrigation | hetween      |          |
|             |                               | ting will likely reduce the risk   |                             |                                | octween      |          |
|             |                               | postemergence control of susc  |                             |                                | l requires a | an       |
| adjuvan     | t. Varieties may vary in the  | ir response to Reflex; treat sn  | nall acreages first to dete | rmine crop tolerance.          | -            |          |
|             |                               | olying fomesafen. If crop is re  |                             |                                | d on wheth   | ıer      |
|             |                               | , or under or over plastic mule  |                             | ecifics.                       |              |          |
| -Maximu     | Devrinol 2-XT 2EC             | oz/A IN ALTERNATE YEA<br>2 to 4 qt/A                                       | napropamide                 | 1.0 to 2.0 lb/A                |              | 24       |
| 13          | Devrinol DF-XT 50DF           | 2 to 4 qt/A<br>2 to 4 lb/A   | паргорание                  | 1.0 to 2.0 lb/A                |              | 24       |
| -Plasticu   |                               | led for seeded or transplanted   | tomatoes: apply in a ban    | d under the plastic immedia    | tely before  | laving   |
|             |                               | xtured or sandy soil. Condens  |                             |                                |              | iuj ilig |
|             | e. Plasticulture: row middle  |  |                             |                                |              |          |
|             |                               | reemergence treatment for see  | eded and transplanted tor   | natoes. Rainfall or irrigation | within 24 !  | h after  |
|             |                               | (½ inch sprinkler irrigation).   |                             |                                |              |          |
|             |                               | broadleaf weeds will be suppr  | essed or controlled. May    | reduce stand and yield of fa   | ll planted s | mall     |
|             | op. Moldboard plowing wil     | r season: 4 qt/A (2-XT) or 4 l   | b/A (DE-YT)                 |                                |              |          |
| 15          | Dual Magnum 7.62E             | 1.0 to 2.0 pt/A  | s-metolachlor               | 0.95 to 1.9 lb/A               | 30           | 24       |
| 13          | Duai Wagnam 7.02E             | 1.0 to 2.0 pt/1  | 5 inctolaction              | 0.75 to 1.7 to/11              | to 90        | 2-7      |
| -Plasticu   | lture: under plastic is label | led transplanted tomatoes; app   | oly in a band under the pl  | lastic, immediately before lay |              | . Use    |
|             |                               | ndy soil. Condensation that fo   | rms on the underside of     | the mulch will activate the he | erbicide.    |          |
|             | lture: row middles applicat   |  |                             |                                |              |          |
|             |                               | acorporated or broadcast, pree   |                             |                                |              |          |
|             |                               | es tall at time of application ar  |                             | e son and minimal amounts of   | i nerbicide  |          |
|             |                               | ng treated soil into transplant<br>soils low in organic matter an          |                             | xtured soils with greater orga | nic matter   |          |
|             |                               | own tolerance to Dual Magnur   |                             |                                |              |          |
|             |                               | healthy transplants and avoid  |                             |                                |              |          |

**-Do not harvest** within 90 days of application if more than 1.33 pt/A was used per season; PHI is 30 days if 1.33 pt/A or less is used. **For VA only** PHI is 60 days if 1.67 pt/A per season or less was applied; PHI is 90 days if more than 1.67 pt/A per season was used

(VA 24(c) expired in 2020; check if it has been renewed before use). Do not exceed 2 applications per growing season.

-Delaying transplanting for 7 days or more can reduce risk of injury.

| 2. Poste | 2. Postemergence                   |                                   |                   |                        |         |            |  |  |
|----------|------------------------------------|-----------------------------------|-------------------|------------------------|---------|------------|--|--|
| Group    | Product Name<br>(*=Restricted Use) | Product Rate                      | Active Ingredient | Active Ingredient Rate | PHI (d) | REI<br>(h) |  |  |
| 1        | Select 2EC<br>Select Max 0.97EC    | 6 to 8 fl oz/A<br>9 to 16 fl oz/A | clethodim         | 0.07 to 0.125 lb/A     | 20      | 24         |  |  |
|          | Poast 1.5EC                        | 1 to 2.5 pt/A                     | sethoxydim        | 0.2 to 0.5 lb/A        | 20      | 12         |  |  |

- -Select 2EC: use crop oil concentrate (COC) at 1% v/v (1 gal/100 gal of spray solution). Select Max: use nonionic surfactant (NIS) at 0.25% v/v (1 qt/100 gal of spray solution). Poast: Apply with COC at 1.0% v/v
- -The use of COC may increase the risk of crop injury when hot or humid conditions prevail. To reduce the risk of crop injury, omit additives or switch to NIS when grasses are small and soil moisture is adequate.
- -Use lower labeled rates for annual grass control and higher labeled rates for perennial grass control.
- -Yellow nutsedge, wild onion, wild garlic, and broadleaf weeds will not be controlled.
- -Controls many annual and certain perennial grasses, including annual bluegrass, but Poast is preferred for goosegrass control. For best results, treat annual grasses when they are actively growing and before tillers are present. Control may be reduced if grasses are large or under hot or dry weather conditions. Repeated applications may be necessary to control certain perennial weeds. If repeat applications are necessary, allow 14 days between applications. Rainfastness is 1 h.
- -Do not tank mix with or apply within 2 to 3 days of any other pesticide, unless labeled, as this may increase the risk of crop injury or reduce the control of grasses. -Do not apply more than 8 fl oz of Select 2EC in a single application and do not exceed 2 pt/A for the season; do not apply more than 16 fl oz of Select Max in a single application and do not exceed 4 pt/A for the season.

-Do not apply more than 1.5 pt/A Poast 1.5EC in a single application and do not exceed 4.5 pt/A for the season.

| 2 | Matrix 25DF | 1.0 to 2.0 oz/A | rimsulfuron | 0.0156 to 0.0312 lb/A | 45 | 4 |
|---|-------------|-----------------|-------------|-----------------------|----|---|
|   | Solida 25DF |                 |             |                       |    |   |

- -Apply early postemergence but not before the crop has at least 2 full-sized true leaves (label allows applications as early as cotyledon stage of tomatoes; but no local data is available at that stage). Not recommended for over the top application with plasticulture.
- -Apply with nonionic surfactant at 0.25% v/v (1.0 qt/100 gal of spray solution); use of an adjuvant may cause temporary chlorosis, but symptoms usually disappear within 5 to 15 days.
- -Controls many weeds including foxtail species, pigweed species, wild mustard, and wild radish. Suppresses common lambsquarters, common ragweed, jimsonweed, morningglory species, and yellow nutsedge. Optimum performance is obtained when weeds are less than 1 inch in height and are actively growing. Tank mix with metribuzin to improve broadleaf weed control.
- -Best results occur with 0.5 inches of rainfall or irrigation no sooner than 4 h but not more than 5 days after application.
- -Matrix provides both residual and postemergence control of susceptible weed species.
- -Matrix is an ALS inhibiting herbicide and resistant weed populations are common in the region. **Do not** use Group 2 herbicides repeatedly in the same field. -Rainfastness is 4 h. -Maximum for Matrix: 4 oz/A per year.

|   | * p * * * * * * * * * * * * * * * * * * |                 |              |                     |    |    |  |
|---|---|-----------------|--------------|---------------------|----|----|--|
| 2 | Sandea 75DF                             | 0.5 to 1.0 oz/A | halosulfuron | 0.023 to 0.047 lb/A | 30 | 12 |  |
|   |   |                 |              |                     |    |    |  |

- -Apply over the top, post directed, or with crop shields; not recommended for over the top application with plasticulture.
- -Apply to tomato plants that are established, actively growing and a minimum of 14 days after transplanting or after the 4<sup>th</sup> leaf stage of seeded tomatoes. Applications during bloom can cause bloom drop under certain environmental conditions.
- -Apply with nonionic surfactant at 0.25% v/v (1.0 qt/100 gal).
- -Provides control of yellow nutsedge and certain annual broadleaf weeds. Control of weeds taller than 3 inches may not be adequate.
- -Sandea provides both residual and postemergence control of susceptible weed species.
- -Sandea is an ALS inhibiting herbicide and resistant weed populations are common in the region. **Do not** use Group 2 herbicides repeatedly in the same field. **Do not** apply Sandea to crops treated with a soil-applied organophosphate insecticide, or use a foliar applied organophosphate insecticide within 21 days before or 7 days after a Sandea application. -Rainfastness is 4 h.

-Do not apply more than 2 applications, or more than 2 oz of product, per crop cycle; do not exceed 2 oz/A per 12 month period.

| 3  | Dacthal 6F                   | 8.0 to 14.0 pt/A              | DCPA                        | 6.0 to 10.5 lb/A |   | 12  |  |  |
|--|------------------------------|-------------------------------|-----------------------------|------------------|---|-----|--|--|
|  | Dacthal W-75                 | 6.0 to 14 lb/A                |                             |                  |   |     |  |  |
| -Labeled for applications over the top of transplants. |                              |                               |                             |                  |   |     |  |  |
| -Dacthal   | will not control emerged wee | eds; apply to weed-free soils | . See comments under soil a | pplied section   |   |     |  |  |
| 5  | Metribuzin 75DF              | 0.33 to 0.66 lb/A             | metribuzin                  | 0.25 to 0.5 lb/A | 7 | 12  |  |  |
|  | Metribuzin 4L                | 0.5 to 1 pt/A                 |                             |                  |   | l l |  |  |

- -Apply over the top, post directed, or with crop shields; not recommended for over the top application with plasticulture. Maximum rate for over the top application is 0.67 lb (75DF) or 1 pt (4L); and maximum rate for post directed is 1.33 lb (75DF) or 2 pt (4L).
- -Apply postemergence to transplants with at least 5 true leaves and have recovered from transplant shock (new growth evident) or at least 2 weeks after transplanting. Transplant with fewer than 5 true leaves are at greater risk of herbicide injury.
- **-Do not** use hot caps on tomatoes within 7 days before or after application. **-Do not** apply within 3 days after periods of cool, wet, or cloudy weather or crop injury will occur. **-Do not** apply within 24 h of applications of other pesticides.
- -Allow at least 14 days between applications or severe crop injury may occur.
- -Metribuzin primarily controls broadleaf weeds and is weak on grasses.
- -Metribuzin has some postemergence activity. To get consistent control, apply metribuzin before weeds are 1 inch tall.
- -Tank mix with appropriate postemergence herbicides if weeds are emerged at time of application.
- -Rates up to 1.3 lb of metribuzin 75DF or 2 pt of metribuzin 4L are labeled for directed applications, refer to label.
- -Maximum for metribuzin 75DF: 1.33 lb/A per crop season; metribuzin 4L: 2 pt/A per crop season.
- 1. Postemergence continued next page

#### F. Tomatoes

1. Postemergence - continued

| 22         | Reglone 2SL   | 1 qt/A                        | diquat                      | 0.5            | 30 | 24 |  |  |  |
|------------|---|-------------------------------|-----------------------------|----------------|----|----|--|--|--|
| -A Specia  | -A Special Local Needs Label 24(c) has been approved in NJ (expired 12/31/2021; check if it has been renewed before use).         |                               |                             |                |    |    |  |  |  |
| -Apply as  | -Apply as post-directed application to the row middles either prior to transplanting or with a hooded sprayer to row middles when |                               |                             |                |    |    |  |  |  |
| transplan  | ts are well established. Do n   | ot allow spray to contact cro | p foliage.                  |                |    |    |  |  |  |
| -Always in | nclude non-ionic surfactant a   | at 2 pt/100 gal. Spray covera | ge is essential for optimum | effectiveness. |    |    |  |  |  |
| -Rainfastn | ess 30 min.   |                               |                             |                |    |    |  |  |  |
| -A maxim   | um of 2 applications during   | the growing season are allow  | wed.                        |                |    |    |  |  |  |
| 22         | Gramoxone SL 2.0*   | 1.95 pt/A                     | paraquat                    | 0.49 lb/A      | 14 | 24 |  |  |  |
|            | Gramoxone SL 3.0*   | 1.3 pt/A                      |                             |                |    |    |  |  |  |

- -A Supplemental Label has been approved for the use of Gramoxone 2SL or 3SL for postemergence weed control in DE, MD, NJ, PA, and VA. Row middles as a shielded application.
- -Apply as a directed spray in a minimum of 20 gal spray mix/A to control emerged weeds between the rows after crop establishment. Include a nonionic surfactant at 0.25% v/v.
- -Use shields or hoods to prevent spray contact with the crop and low spray pressure (maximum of 30 psi) to reduce small droplets that are prone to drift. See the label for additional information and warnings.
- -Rainfastness is 30 min.
- -A maximum of 3 applications per year are allowed.
- -Restricted-use pesticide. Only certified applicators, who successfully complete the paraquat-specific training, can mix, load, or apply paraquat. Application of paraquat "under the direct supervision" of a certified applicator is no longer allowed. Required training link (http://usparaquattraining.com); certified applicators must repeat training every three years.

| 3. Posth  | 3. Postharvest                     |                            |                            |                             |          |            |  |  |  |
|-----------|------------------------------------|----------------------------|----------------------------|-----------------------------|----------|------------|--|--|--|
| Group     | Product Name<br>(*=Restricted Use) | Product Rate               | Active Ingredient          | Active Ingredient Rate      | PHI (d)  | REI<br>(h) |  |  |  |
| 22        | Reglone 2SL                        | 1.5 pt/A                   | diquat                     | 0.375                       |          | 24         |  |  |  |
| -A Specia | l Local Needs Label 24(c)          | has been approved in NJ fo | or postharvest application | to desiccate the crop (expi | red in 2 | 021;       |  |  |  |

- -A Special Local Needs Label 24(c) has been approved in NJ for postharvest application to desiccate the crop (expired in 2021; check if it has been renewed before use).
- -Apply after the last harvest for bareground or plasticulture. Always include non-ionic surfactant at 1 to 2 pt/100 gal.

-Spray coverage is essential for optimum effectiveness, label recommends 60 to 100 gal/A. -Rainfastness 30 min.

|   | ~ r - · · · · · · · · · · · · · · · · · · |                   |                  |          |                  |  |    |  |  |
|---|---|-------------------|------------------|----------|------------------|--|----|--|--|
|   | 22  | Gramoxone SL 2.0* | 2.4 to 3.75 pt/A | paraquat | 0.6 to 0.94 lb/A |  | 24 |  |  |
|   |   | Gramoxone SL 3.0* | 1.6 to 2.5 pt/A  |          |                  |  |    |  |  |
| _ |   |                   |                  |          |                  |  |    |  |  |

- -Apply after the last harvest for bareground or plasticulture. Always include an adjuvant.
- -Spray coverage is essential for optimum effectiveness. See the label for additional information and warnings.
- -Rainfastness 30 min.
- -A maximum of 2 applications for crop desiccation are allowed.
- -Restricted-use pesticide. Only certified applicators, who successfully complete the paraquat-specific training, can mix, load or apply paraquat. Application of paraquat "under the direct supervision" of a certified applicator is no longer allowed. Required training link (http://usparaquattraining.com); certified applicators must repeat training every three years.

| 4. Other | 4. Other Labeled Herbicides These products are labeled but limited local data are available; and/or are labeled but not |                  |  |  |  |  |  |
|----------|---|------------------|--|--|--|--|--|
| recommen | ded in our region due to potential crop injury concerns.  |                  |  |  |  |  |  |
| Group    | oup   Product Name (*=Restricted Use)   Active Ingredient   |                  |  |  |  |  |  |
| 2        | Envoke  | trifloxysulfuron |  |  |  |  |  |
| 2        | League  | imazosulfuron    |  |  |  |  |  |
| 14       | Aim   | carfentrazone    |  |  |  |  |  |
| 14       | Vida  | pyraflufen       |  |  |  |  |  |
| 14       | Spartan   | sulfentrazone    |  |  |  |  |  |
| 14       | Tuscany, others flumioxazin   |                  |  |  |  |  |  |

## **Insect Control**

# THE LABEL IS THE LAW-see the Pesticide Use Disclaimer on the first page of chapter F. Recommended Insecticides Field Tomatoes (Fresh Market and Processing Tomatoes)

## **Aphids**

Tomatoes in the mid-Atlantic U.S. can suffer late-season infestations from green peach aphids or potato aphids. Frequent pyrethroid applications are often the cause of outbreaks of green peach aphid. Adequate coverage of the undersides of leaves is important for effective aphid control. (*continued next page*)

Aphids - continued

| Apply on | e of the following formulations ( | thorough spray covera   | ge between leaves is important):            |     |     |     |
|----------|-----------------------------------|-------------------------|---|-----|-----|-----|
| Group    | Product Name                      | Product Rate            | Active Ingredient(s)                        | PHI | REI | Bee |
|          | (*=Restricted Use)                |                         |   | (d) | (h) | TR  |
| 1A       | Lannate LV*                       | 1.5 to 3.0 pt/A         | methomyl                                    | 3   | 48  | Н   |
| 4A       | Neonicotinoid insecticides regis  | tered for use on Tomato | es: see table at the end of Insect Control. |     |     |     |
| 4C       | Closer SC                         | 1.5 to 2.0 fl oz/A      | sulfoxaflor                                 | 1   | 12  | Н   |
| 4C       | Transform WG                      | 0.75 to 1.0 oz/A        | sulfoxaflor                                 | 1   | 24  | Н   |
| 4D       | Sivanto Prime or 200SL            | 21.0 to 28.0 fl oz/A    | flupyradifurone - soil                      | 45  | 4   | M   |
| 4D       | Sivanto Prime or 200SL            | 10.5 to 14.0 fl oz/A    | flupyradifurone - foliar                    | 1   | 4   | M   |
| 9B       | Fulfill 50WDG                     | 2.75 oz/A               | pymetrozine                                 | 0   | 12  | L   |
| 9B       | PQZ                               | 2.4 to 3.2 fl oz/A      | pyrifluquinazon                             | 1   | 12  | L   |
| 9D       | Sefina                            | 3.0 fl oz/A             | afidopyropen                                | 0   | 12  | L   |
| 21A      | Torac                             | 17.0 to 21.0 fl oz/A    | tolfenpyrad                                 | 1   | 12  | Н   |
| 23       | Movento                           | 4.0 to 5.0 fl oz/A      | spirotetramat                               | 1   | 24  | L   |
| 23+7C    | Senstar                           | 8.0 to 10.0 fl oz/A     | spirotetramat + pyriproxyfen                | 1   | 24  | L   |
| 28 + 6   | Minecto Pro*                      | 10.0 fl oz/A            | cyantraniliprole + abamectin                | 7   | 12  | Н   |
| 29       | Beleaf 50SG                       | 2.8 to 4.3 oz/A         | flonicamid                                  | 0   | 12  | L   |

## Caterpillar "Worm" Pests Including:

## Corn Earworms (=Tomato Fruitworms) (CEW), European Corn Borers (ECB), Beet Armyworms (BAW), Cabbage Loopers (CL), Hornworms, and other Armyworms

Tomatoes are frequently attacked by various lepidopteran pest species. CEW (or Tomato Fruitworm) is the most important pest species, but a mix of any of the above-listed pest species can also contribute to "worm" damage on tomatoes. Local pheromone or blacklight traps are effective for monitoring key moth pest populations. Consult your Extension Agent or IPM alerts for information about trap catches. Also, visually inspecting plants and fruit or beat sheeting can help determine the presence or absence of lepidopteran pests. There is no reliable economic threshold. Note that not all lepidopteran pest species are listed on all the insecticide labels below, but, unless noted, these products have activity on all caterpillars. Pyrethroid (Group 3A) resistance is common in BAW and also has been reported in populations of CEW. So, caution should be used when using that class of insecticide. Rotating insecticide classes within a season is strongly recommended.

| Group  | ne of the following formulat  Product Name | Product Rate  | Active Ingredient(s)                  | PHI          | REI | Bee |
|--------|--|---|---------------------------------------|--------------|-----|-----|
|        | (*=Restricted Use)                         |   | (")                                   | ( <b>d</b> ) | (h) | TR  |
| 1A     | Lannate LV*                                | 1.5 to 3.0 pt/A   | methomyl                              | 3            | 48  | Н   |
| 3A     | Pyrethroid insecticides regis              | stered for use on Tomatoes: see table   | at the end of Insect Control.         |              |     |     |
| 5      | Entrust SC (OMRI)                          | 3.0 to 6.0 fl oz/A  | spinosad                              | 1            | 4   | M   |
| 5      | Radiant SC                                 | 5.0 to 10.0 fl oz/A   | spinetoram                            | 1            | 4   | M   |
| 6      | Proclaim 5SG*                              | 2.4 to 4.8 oz/A   | emamectin benzoate                    | 7            | 12  | Н   |
| 11A    | Dipel DF, others (OMRI)                    | 1.0 to 2.0 lb/A   | Bacillus thuringiensis kurstaki       | 0            | 4   | N   |
| 11A    | XenTari (OMRI)                             | 0.5 to 2.0 lb/A   | Bacillus thuringiensis aizawai        | 0            | 4   | N   |
| 15     | Rimon 0.83EC                               | 9.0 to 12.0 fl oz/A   | novaluron                             | 1            | 12  | M   |
| 18     | Confirm 2F                                 | 6.0 to 8.0 fl oz/A (early season);<br>8.0 to 16.0 fl oz/A (late season)                       | tebufenozide (not labeled for CEW)    | 7            | 4   | M   |
| 18     | Intrepid 2F                                | 4.0 to 8.0 fl oz/A (early season);<br>8.0 to 16.0 fl oz/A (late season)<br>(ECB, HW, CL only) | methoxyfenozide                       | 1            | 4   | L   |
| 22     | Avaunt 30WDG,<br>Avaunt eVo                | 2.5 to 3.5 oz/A (HW, CL);<br>3.5 oz/A (CEW)   | indoxacarb                            | 3            | 12  | Н   |
| 28     | Coragen 1.67SC                             | 3.5 to 7.5 fl oz/A  | chlorantraniliprole - soil and foliar | 1            | 4   | L   |
| 28     | Exirel                                     | 7.0 to 13.5 fl oz/A (CEW, HW,<br>ECB); 10.0 to 17.0 fl oz/A (CL)                              | cyantraniliprole                      | 1            | 12  | Н   |
| 28     | Verimark                                   | 5.0 to 10.0 fl oz/A (CEW, HW);<br>6.75 to 10.0 fl oz/A (CL)                                   | cyantraniliprole                      | 1            | 4   | Н   |
| 28 + 6 | Minecto Pro*                               | 7.5 to 10.0 fl oz/A   | cyantraniliprole + abamectin          | 7            | 12  | Н   |

#### Colorado Potato Beetles (CPB)

Rotation to crops other than potato, tomato, and eggplant is extremely important in reducing CPB problems. Also, transplants placed into no-till fields, mulches or other crop residue will reduce or delay potato beetle infestations.

#### F. Tomatoes

Look for CPB adults shortly after seedling emergence or transplanting. Early season populations tend to be concentrated in areas where tomatoes or potatoes were previously grown. Thoroughly scout tomato fields and spray only when necessary. For established direct-seeded or transplant tomatoes, begin treatment if the population level exceeds 15 CPB adults per 10 plants throughout the field. If early treatment is not applied, wait for egg hatch and spray when larvae are young and exceed 20 CPB larvae and/or adults per 10 plants. Reassess after each treatment. Avoid the application of late-season sprays to prevent the buildup of insecticide-resistant beetles.

| Apply or | e of the following formulati | ons:                      |  |              |              |     |
|----------|------------------------------|---------------------------|--|--------------|--------------|-----|
| Group    | Product Name                 | Product Rate              | Active Ingredient(s)                           | PHI          | REI          | Bee |
|          | (*=Restricted Use)           |                           |  | ( <b>d</b> ) | ( <b>h</b> ) | TR  |
| 1A       | Vydate L*                    | 2.0 to 4.0 pt/A           | oxamyl - <b>foliar</b>                         | 7            | 48           | Н   |
| 4A       | Neonicotinoid insecticides   | registered for use on Tom | atoes: see table at the end of Insect Control. |              |              |     |
| 4D       | Sivanto Prime or 200SL       | 10.5 to 14.0 fl oz/A      | flupyradifurone – <b>foliar</b>                | 1            | 4            | M   |
| 5        | Entrust SC (OMRI)            | 3.0 to 6.0 fl oz/A        | spinosad                                       | 1            | 4            | M   |
| 5        | Radiant SC                   | 5.0 to 10.0 fl oz/A       | spinetoram                                     | 1            | 4            | M   |
| 6        | Agri-Mek SC*                 | 1.75 to 3.5 fl oz/A       | abamectin                                      | 7            | 12           | Н   |
| 6 + 3A   | Gladiator*                   | 19.0 fl oz/A              | abamectin + zeta-cypermethrin                  | 7            | 12           | Н   |
| 11A      | Trident (OMRI)               | 3.0 to 6.0 qt/A           | Bacillus thuringiensis tenebrionis             | 0            | 4            | L   |
| 15       | Rimon 0.83EC                 | 9.0 to 12.0 fl oz/A       | novaluron                                      | 1            | 12           | M   |
| 28       | Coragen 1.67SC               | 3.5 to 7.5 fl oz/A        | chlorantraniliprole - soil and foliar          | 1            | 4            | L   |
| 28       | Exirel                       | 7.0 to 13.5 fl oz/A       | cyantraniliprole                               | 1            | 12           | Н   |
| 28       | Verimark                     | 5.0 to 10.0 fl oz/A       | cyantraniliprole                               | 1            | 4            | Н   |
| 28       | Harvanta 50SL                | 10.9 to 16.4 fl oz/A      | cyclaniliprole                                 | 1            | 4            | Н   |
| 28 + 6   | Minecto Pro*                 | 5.5 to 10.0 fl oz/A       | cyantraniliprole + abamectin                   | 7            | 12           | Н   |

#### **Cutworms** See also section E 3.1. Soil Pests - Detection and Control.

| Apply one of the following formulations:   |  |                           |  |              |     |     |  |  |
|--|--|---------------------------|--|--------------|-----|-----|--|--|
| Group  | Product Name   | Product Rate              | Active Ingredient(s)                       | PHI          | REI | Bee |  |  |
| ì  | (*=Restricted Use)   |                           | _  | ( <b>d</b> ) | (h) | TR  |  |  |
| Pre-plant  | Pre-planting Field Treatment. Just before seeding or transplanting, broadcast on the soil surface the following: |                           |  |              |     |     |  |  |
| 1B   | Diazinon AG500*  | 2.0 to 4.0 qt/A           | diazinon                                   | n/a          | 48  | Н   |  |  |
| 3A   | Capture LFR*   | 3.4 to 6.8 fl oz/A        | bifenthrin                                 | n/a          | 12  | Н   |  |  |
| Post-Planting Treatment. If control is required after seedling emergence or after transplanting, treat soil thoroughly |  |                           |  |              |     |     |  |  |
| beneath p  | beneath plants with the following:   |                           |  |              |     |     |  |  |
| 3A   | Pyrethroid insecticides regis  | tered for use on Tomatoes | s: see table at the end of Insect Control. | ·            |     |     |  |  |

#### Flea Beetles

Are small dark beetles that feed by chewing round holes into leaves. They usually only pose a problem to small tomato plants. Heavy feeding on small plants during hot dry periods can result in stand loss. Watch for flea beetle feeding on transplanted tomatoes. If needed one insecticide application is usually all that is needed for control.

| Apply or | Apply one of the following formulations:  |                           |   |     |              |     |  |  |  |  |
|----------|---|---------------------------|---|-----|--------------|-----|--|--|--|--|
| Group    | Product Name  | Product Rate              | Active Ingredient(s)                          | PHI | REI          | Bee |  |  |  |  |
|          | (*=Restricted Use)  |                           |   | (d) | ( <b>h</b> ) | TR  |  |  |  |  |
| 3A       | Pyrethroid insecticides registered for use on Tomatoes: see table at the end of Insect Control. |                           |   |     |              |     |  |  |  |  |
| 4A       | Neonicotinoid insecticides r  | egistered for use on Toma | toes: see table at the end of Insect Control. |     |              |     |  |  |  |  |
| 21A      | Torac   | 17.0 to 21.0 fl oz/A      | tolfenpyrad                                   | 1   | 12           | Н   |  |  |  |  |
| 28       | Verimark  | 6.75 to 13.5 fl oz/A      | cyantraniliprole                              | 1   | 4            | Н   |  |  |  |  |
| 28       | Harvanta 50SL   | 10.9 to 16.4 fl oz/A      | cyclaniliprole                                | 1   | 4            | Н   |  |  |  |  |

## Leafminers

Leafminers are generally not a significant problem in most fields. Adults are small, black and yellow flies that insert their eggs into leaves and the larvae feed between leaf surfaces, creating a meandering track. A few of these tracks per leaf will not affect yield.

| Group  | Product Name  | Product Rate   | Active Ingredient(s) | PHI          | REI | Bee |  |  |  |
|--|---|--|----------------------|--------------|-----|-----|--|--|--|
|  | (*=Restricted Use)  |  |                      | ( <b>d</b> ) | (h) | TR  |  |  |  |
| Treat with one of the following formulations when first mines appear and repeat every 7 days or as needed. |   |  |                      |              |     |     |  |  |  |
| 1B   | Dimethoate 400  | 0.5 to 1.0 pt/A  | dimethoate           | 7            | 48  | Н   |  |  |  |
| 3A   | Pyrethroid insecticides registered for use on Tomatoes: see table at the end of Insect Control. |  |                      |              |     |     |  |  |  |
| 4A   | Neonicotinoid insecticides regist   | Neonicotinoid insecticides registered for use on Tomatoes: see table at the end of Insect Control. |                      |              |     |     |  |  |  |

Leafminers - continued next page

Leafminers - continued

| 5      | Entrust SC (OMRI)            | 6.0 to 10.0 fl oz/A  | spinosad                              | 1 | 4  | M |
|--------|------------------------------|----------------------|---------------------------------------|---|----|---|
| 5      | Radiant SC                   | 6.0 to 10.0 fl oz/A  | spinetoram                            | 1 | 4  | M |
| 6      | Agri-Mek SC*                 | 1.75 to 3.5 fl oz/A  | abamectin                             | 7 | 12 | Н |
| 15     | Rimon 0.83EC                 | 12 fl oz/A           | novaluron                             | 1 | 12 | M |
| 17     | Trigard 75WSP                | 2.66 oz/A            | cyromazine                            | 0 | 12 | Н |
| 28     | Coragen 1.67SC (larvae only) | 5.0 to 7.5 fl oz/A   | chlorantraniliprole - soil and foliar | 1 | 4  | L |
| 28     | Exirel                       | 13.5 to 20.5 fl oz/A | cyantraniliprole                      | 1 | 12 | Н |
| 28     | Verimark                     | 6.75 to 13.5 fl oz/A | cyantraniliprole (at planting)        | 1 | 4  | Н |
| 28     | Harvanta 50SL                | 10.9 to 16.4 fl oz/A | cyclaniliprole                        | 1 | 4  | Н |
| 28 + 6 | Minecto Pro*                 | 5.5 to 10.0 fl oz/A  | cyantraniliprole + abamectin          | 7 | 12 | Н |

#### **Mites**

Mite infestations generally begin around field margins, grassy areas, and windbreaks during hot dry periods that favor the mites. Beginning infestations sometime occur from infested transplants that were produced in GHs with bedding plants-be sure to check transplants for mites. **DO NOT** mow or maintain grassy areas after mid-summer since this forces mites into the crop. Localized infestations can be spot treated. Watch for mite feeding, *i.e.*, stippling of leaves, in mid-summer. The use of dimethoate for other pests can reduce spider mite populations.

| Group  | Product Name<br>(*=Restricted Use) | Product Rate         | Active Ingredient(s)          | PHI<br>(d) | REI<br>(h) | Bee<br>TR |
|--------|------------------------------------|----------------------|-------------------------------|------------|------------|-----------|
| 6      | Agri-Mek SC*                       | 1.75 to 3.5 fl oz/A  | abamectin                     | 7          | 12         | Н         |
| 6 + 3A | Gladiator*                         | 19.0 fl oz/A         | abamectin + zeta-cypermethrin | 7          | 12         | Н         |
| 10A    | Onager 1EC                         | 12 to 24 fl oz/A     | hexythiazox                   | 1          | 12         | N         |
| 20B    | Kanemite 15SC                      | 31 fl oz/A           | acequinocyl                   | 1          | 12         | L         |
| 21A    | Portal                             | 2.0 pt/A             | fenpyroximate                 | 1          | 12         | L         |
| 21A    | Torac (broad mites only)           | 14.0 to 21.0 fl oz/A | tolfenpyrad                   | 1          | 12         | Н         |
| 21A    | Magister SC                        | 24.0 to 36.0 fl oz/A | fenazaquin                    | 3          | 12         | Н         |
| 23     | Oberon 2SC                         | 7.0 to 8.5 fl oz/A   | spiromesifen                  | 1          | 12         | M         |
| 20D    | Acramite 50WS                      | 0.75 to 1.0 lb/A     | bifenazate                    | 3          | 12         | M         |
| 25     | Nealta                             | 13.7 fl oz/A         | cyflumetofen                  | 3          | 12         | L         |
| 28 + 6 | Minecto Pro*                       | 5.5 to 10.0 fl oz/A  | cyantraniliprole + abamectin  | 7          | 12         | Н         |

## **Pinworms**

This pest is introduced on southern transplants. Begin sprays if leaf damage is observed. Late evening sprays may be most effective when moths are active.

| Group  | Product Name   | Product Rate             | Active Ingredient(s)                   | PHI | REI | Bee |  |  |
|--------|--|--------------------------|--|-----|-----|-----|--|--|
|        | (*=Restricted Use)   |                          |  | (d) | (h) | TR  |  |  |
| 1A     | Lannate LV*  | 1.5 to 3.0 pt/A          | methomyl                               | 1   | 48  | Н   |  |  |
| 3A     | Pyrethroid insecticides registere  | d for use on Tomatoes: s | ee table at the end of Insect Control. |     |     |     |  |  |
| 4A     | Neonicotinoid insecticides registered for use on Tomatoes: see table at the end of Insect Control. |                          |  |     |     |     |  |  |
| 5      | Entrust SC (OMRI)  | 4.0 to 8.0 fl oz/A       | spinosad                               | 1   | 4   | M   |  |  |
| 5      | Radiant SC   | 5.0 to 10.0 fl oz/A      | spinetoram                             | 1   | 4   | M   |  |  |
| 6      | Agri-Mek SC*   | 3.5 fl oz/A              | abamectin                              | 7   | 12  | Н   |  |  |
| 6      | Proclaim 5SG*  | 2.4 to 4.8 oz/A          | emamectin benzoate                     | 7   | 12  | Н   |  |  |
| 6 + 3A | Gladiator*   | 19.0 fl oz/A             | abamectin + zeta-cypermethrin          | 7   | 12  | Н   |  |  |
| 15     | Rimon 0.83EC   | 9.0 to 12.0 fl oz/A      | novaluron                              | 1   | 12  | M   |  |  |
| 22     | Avaunt 30WDG, Avaunt eVo   | 3.5 oz/A                 | indoxacarb                             | 3   | 12  | Н   |  |  |
| 28     | Coragen 1.67SC   | 3.5 to 7.5 fl oz/A       | chlorantraniliprole - soil             | 1   | 4   | L   |  |  |
| 28     | Coragen 1.67SC (larvae)  | 3.5 to 7.5 fl oz/A       | chlorantraniliprole - foliar           | 1   | 4   | L   |  |  |
| 28     | Exirel   | 7.0 to 13.5 fl oz/A      | cyantraniliprole                       | 1   | 12  | Н   |  |  |
| 28     | Verimark   | 5.0 to 10.0 fl oz/A      | cyantraniliprole                       | 1   | 4   | Н   |  |  |
| 28     | Harvanta 50SL  | 10.9 to 16.4 fl oz/A     | cyclaniliprole                         | 1   | 4   | Н   |  |  |
| 28 + 6 | Minecto Pro*   | 10.0 fl oz/A             | cyantraniliprole + abamectin           | 7   | 12  | Н   |  |  |
| n/a    | NoMate TPW <sup>1</sup>  | 200 to 400 spirals/A     | mating disruption hormone              | n/a | n/a | n/a |  |  |

NoMate uses a disruption pheromone for preventing mating of emerging adults from young transplants. The pheromone is applied to a hard plastic matrix formed into a hanging "spiral" for dispersal into the air. Apply at first sign of pinworm larvae in leaves.

#### F. Tomatoes

## **Stink Bugs**

Several different species of stink bugs feed on tomatoes, but they produce similar damage. Adult stink bugs are shield shaped and usually brown or green sometimes having colored markings. Adults overwinter on the ground under leaves, or other protected areas. Feeding damage appears as dark pinpricks, surrounded by a white area that turns yellow on ripe fruit (cloudy spot). Because stinkbugs are so mobile and are quick to drop to the ground when the plant is disturbed there is no good scouting program for them. Watch the edges of fields for the first sign of cloudy spot to appear on green fruit. High spray gallonages and pressures are needed to penetrate the plant canopy to reach stinkbugs (especially immatures) that are hiding in the interior of the plant.

| Apply of | oply one of the following formulations:   |                           |                       |     |     |     |  |  |  |
|----------|---|---------------------------|-----------------------|-----|-----|-----|--|--|--|
| Group    | Product Name  | Product Rate              | Active Ingredient(s)  | PHI | REI | Bee |  |  |  |
|          | (*=Restricted Use)  |                           |                       | (d) | (h) | TR  |  |  |  |
| 1A       | Lannate LV* (brown marmorated stink bug only) 3.0 pt/A methomyl                                 |                           |                       | 1   | 48  | Н   |  |  |  |
| 3A       | Pyrethroid insecticides registered for use on Tomatoes: see table at the end of Insect Control. |                           |                       |     |     |     |  |  |  |
| 4A       | Neonicotinoid insecticides registered for use on Toma   | atoes: see table at the e | nd of Insect Control. |     |     |     |  |  |  |

## **Thrips**

Very high numbers of thrips can cause damage with their feeding, which distorts plant growth, deforms flowers, and causes small white marks (stippling) on emerging leaves that often have tiny black feeal specks in them. Several species of thrips also spread Tomato Spotted Wilt Virus. Watch for the first symptom of thrips which is stippling on leaves or the first sign which is adults in flowers. Stippling marks or 3-5 thrips/flower indicate treatment may be necessary. Do not produce vegetable transplants with bedding plants in the same greenhouse.

|                 |  |                      | 81 8                 |     |     |     |  |  |  |  |  |
|-----------------|--|----------------------|----------------------|-----|-----|-----|--|--|--|--|--|
| Apply on        | Apply one of the following formulations:   |                      |                      |     |     |     |  |  |  |  |  |
| Group           | Product Name   | Product Rate         | Active Ingredient(s) | PHI | REI | Bee |  |  |  |  |  |
|                 | (*=Restricted Use)   |                      |                      | (d) | (h) | TR  |  |  |  |  |  |
| 3A <sup>1</sup> | Pyrethroid insecticides registered for use on Tomatoes: see table at the end of Insect Control.    |                      |                      |     |     |     |  |  |  |  |  |
| 4A <sup>2</sup> | Neonicotinoid insecticides registered for use on Tomatoes: see table at the end of Insect Control. |                      |                      |     |     |     |  |  |  |  |  |
| 5               | Entrust SC (OMRI)  | 4.0 to 8.0 fl oz/A   | spinosad             | 1   | 4   | M   |  |  |  |  |  |
| 5               | Radiant SC   | 6.0 to 10.0 fl oz/A  | spinetoram           | 1   | 4   | M   |  |  |  |  |  |
| 21A             | Torac  | 21.0 fl oz/A         | tolfenpyrad          | 1   | 12  | Н   |  |  |  |  |  |
| 28              | Harvanta 50SL  | 10.9 to 16.4 fl oz/A | cyclaniliprole       | 1   | 4   | Н   |  |  |  |  |  |

<sup>&</sup>lt;sup>1</sup>Resistance concerns for Western flower thrips <sup>2</sup>Resistance concerns with tobacco thrips

#### Whiteflies

Usually are only a problem late in the season on field tomatoes. However, if they become a more frequent problem then avoid the use of broad-spectrum pesticides early in the season. Check field margins for whiteflies; these areas are usually infested first. Allow beneficials an opportunity to control light whitefly infestations. If higher populations are present at the field margins than the field centers, then treat only the field margins.

| Apply or | ne of the following formulati      | ons:                      | -   |            |            |           |
|----------|------------------------------------|---------------------------|---|------------|------------|-----------|
| Group    | Product Name<br>(*=Restricted Use) | Product Rate              | Active Ingredient(s)                            | PHI<br>(d) | REI<br>(h) | Bee<br>TR |
| 4A       | Neonicotinoid insecticides         | registered for use on Ton | natoes: see table at the end of Insect Control. |            |            |           |
| 4C       | Closer SC                          | 4.25 to 4.5 fl oz/A       | sulfoxaflor                                     | 1          | 12         | Н         |
| 4C       | Transform WG                       | 2.0 to 2.25 oz/A          | sulfoxaflor                                     | 1          | 24         | Н         |
| 4D       | Sivanto Prime or 200SL             | 21.0 to 28.0 fl oz/A      | flupyradifurone - soil                          | 45         | 4          | M         |
| 4D       | Sivanto Prime or 200SL             | 10.5 to 14.0 fl oz/A      | flupyradifurone - foliar                        | 1          | 4          | M         |
| 7C       | Knack                              | 8.0 to 10.0 fl oz/A       | pyriproxyfen                                    | 1          | 12         | L         |
| 9B       | Fulfill 50WDG                      | 2.75 oz/A                 | pymetrozine                                     | 0          | 12         | L         |
| 9B       | PQZ                                | 2.4 to 3.2 fl oz/A        | pyrifluquinazon                                 | 1          | 12         | L         |
| 9D       | Sefina                             | 14.0 fl oz/A              | afidopyropen                                    | 0          | 12         | L         |
| 16       | Courier SC                         | 9.0 to 13.6 fl oz/A       | buprofezin                                      | 1          | 12         | L         |
| 21A      | Portal                             | 2.0 pt /A                 | fenpyroximate                                   | 1          | 12         | L         |
| 23       | Movento                            | 4.0 to 5.0 fl oz/A        | spirotetramat                                   | 1          | 24         | L         |
| 23       | Oberon 2SC                         | 7.0 to 8.5 fl oz/A        | spiromesifen                                    | 1          | 12         | M         |
| 23+7C    | Senstar                            | 8.0 to 10.0 fl oz/A       | spirotetramat + pyriproxyfen                    | 1          | 24         | L         |
| 28 + 6   | Minecto Pro*                       | 10.0 fl oz/A              | cyantraniliprole + abamectin                    | 7          | 12         | Н         |
| n/a      | Requiem EC                         | 2.0 to 3.0 qt/A           | Chenopodium extract                             | 0          | 4          | L         |

| Group 3A Pyrethro            | oid Insecticides l      | Registered for Use on Tomatoes                             |              |              |     |
|------------------------------|-------------------------|--|--------------|--------------|-----|
| Apply one of the following f | ormulations (check if t | he product label lists the insect you intend to spray; the | label is t   | he law):     | :   |
| Product Name                 | Product Rate            | Active Ingredient(s)                                       |              | REI          | Bee |
| (*=Restricted Use)           |                         |  | ( <b>d</b> ) | ( <b>h</b> ) | TR  |
| Asana XL*                    | 2.9 to 9.6 fl oz/A      | esfenvalerate  | 1            | 12           | Н   |
| Baythroid XL*1               | 2.1 to 2.8 fl oz/A      | beta-cyfluthrin  | 0            | 12           | Н   |
| Brigade 2EC*, others         | 2.1 to 5.2 fl oz/A      | bifenthrin   | 1            | 12           | Н   |
| Danitol 2.4EC*               | 10.67 fl oz/A           | fenpropathrin  | 3            | 24           | Н   |
| Hero EW*                     | 4.0 to 10.3 fl oz/A     | zeta-cypermethrin + bifenthrin                             | 1            | 12           | Н   |
| Lambda-Cy 1EC*, others       | 1.28 to 3.84 fl oz/A    | lambda-cyhalothrin   | 5            | 24           | Н   |
| Mustang Maxx*                | 2.24 to 4.0 fl oz/A     | zeta-cypermethrin  | 1            | 12           | Н   |
| Proaxis*1                    | 1.92 to 3.84 fl oz/A    | gamma-cyhalothrin  | 5            | 24           | Н   |
| Tombstone*, others           | 1.6 to 2.8 fl oz/A      | cyfluthrin   | 0            | 12           | Н   |
| Warrior II*1                 | 0.96 to 1.92 fl oz/A    | lambda-cyhalothrin   | 5            | 24           | Н   |
| Combo products containing    | a pyrethroid            |  |              |              |     |
| Besiege*                     | 5.0 to 9.0 fl oz/A      | lambda-cyhalothrin + chlorantraniliprole (Group 28)        | 5            | 24           | Н   |
| Brigadier*                   | 3.8 to 9.85 fl oz/A     | bifenthrin + imidacloprid (Group 4A) - foliar              | 1            | 12           | Н   |
| Endigo ZC*1                  | 4.0 to 4.5 fl oz/A      | lambda-cyhalothrin + thiamethoxam (Group 4A)               | 5            | 24           | Н   |
| Gladiator*                   | 19.0 fl oz/A            | zeta-cypermethrin + abamectin (Group 6)                    | 7            | 12           | Н   |
| Leverage 360*1               | 3.8 to 4.1 fl oz/A      | beta-cyfluthrin + imidacloprid (Group 4A)                  | 0            | 12           | Н   |
| Savoy EC*                    | 3.6 to 9.6 fl oz/A      | bifenthrin + acetamiprid (Group 4A)                        | 1            | 12           | Н   |

<sup>&</sup>lt;sup>1</sup>Resistance concerns with Western flower thrips

| Group 4A Neonicot         | Group 4A Neonicotinoid Insecticides Registered for Use on Tomatoes |  |            |              |     |  |  |  |  |  |
|---------------------------|--|--|------------|--------------|-----|--|--|--|--|--|
|                           |  | he product label lists the insect you intend to spray; the | label is t | he law):     |     |  |  |  |  |  |
| Product Name              | Product Rate   | Active Ingredient(s)                                       | PHI        | REI          | Bee |  |  |  |  |  |
| (*=Restricted Use)        |  |  | (d)        | ( <b>h</b> ) | TR  |  |  |  |  |  |
| Admire Pro                | 7.0 to 10.5 fl oz/A  | imidacloprid - soil  | 21         | 12           | Н   |  |  |  |  |  |
| Admire Pro                | 1.3 to 2.2 fl oz/A   | imidacloprid - foliar                                      | 0          | 12           | Н   |  |  |  |  |  |
| Assail 30SG               | 1.5 to 4.0 oz/A  | acetamiprid  | 7          | 12           | M   |  |  |  |  |  |
| Actara 25WDG              | 2.0 to 5.5 oz/A  | thiamethoxam   | 0          | 12           | Н   |  |  |  |  |  |
| Belay 50WDG               | 4.8 to 6.4 oz/A  | clothianidin - soil  | 7          | 12           | Н   |  |  |  |  |  |
| Belay 50WDG               | 1.6 to 2.1 oz/A  | clothianidin - foliar                                      | 7          | 12           | Н   |  |  |  |  |  |
| Platinum 75SG             | 1.66 to 3.67 oz/A  | thiamethoxam   | 30         | 12           | Н   |  |  |  |  |  |
| Scorpion 35SL             | 9.0 to 10.5 fl oz/A  | dinotefuran - soil   | 21         | 12           | Н   |  |  |  |  |  |
| Scorpion 35SL             | 2.0 to 7.0 fl oz A   | dinotefuran - foliar                                       | 1          | 12           | Н   |  |  |  |  |  |
| Venom 70SG                | 5.0 to 7.5 oz/A  | dinotefuran - soil   | 21         | 12           | Н   |  |  |  |  |  |
| Venom 70SG                | 1.0 to 4.0 oz/A  | dinotefuran - foliar                                       | 1          | 12           | Н   |  |  |  |  |  |
| Combo products containing | a neonicotinoid  |  |            |              |     |  |  |  |  |  |
| Brigadier*                | 3.8 to 9.85 fl oz/A  | imidacloprid + bifenthrin (Group 3A) - foliar              | 1          | 12           | Н   |  |  |  |  |  |
| Durivo                    | 10.0 to 13.0 fl oz/A   | thiamethoxam + chlorantraniliprole (Group 28)              | 30         | 12           | Н   |  |  |  |  |  |
| Endigo ZC*1               | 4.0 to 4.5 fl oz/A   | thiamethoxam + lambda-cyhalothrin (Group 3A)               | 5          | 24           | Н   |  |  |  |  |  |
| Leverage 360*1            | 3.8 to 4.1 fl oz/A   | imidacloprid + beta-cyfluthrin (Group 3A)                  | 7          | 12           | Н   |  |  |  |  |  |
| Savoy EC*                 | 6.0 to 12.9 fl oz/A  | acetamiprid + bifenthrin (Group 3A)                        | 1          | 12           | Н   |  |  |  |  |  |
| Voliam Flexi              | 4.0 to 7.0 oz/A  | thiamethoxam + chlorantraniliprole                         | 1          | 12           | Н   |  |  |  |  |  |

<sup>&</sup>lt;sup>1</sup>Resistance concerns with western flower thrips

## **Disease Control**

# THE LABEL IS THE LAW-see the Pesticide Use Disclaimer on the first page of chapter F. Recommended Fungicides

## **Nematodes**

See sections E 1.5. Soil Fumigation and E 1.6. Nematode Control.

## **Seed Treatment**

Purchase hot water treated seed or request hot water treatment. Heat treatment is a non-chemical alternative to conventional chlorine treatments that only kills pathogens on the surface of the seed coat. Heat treatment has the

#### F. Tomatoes

additional benefit of killing pathogens within the seed coat and is particularly useful for crops that are prone to seed-borne bacterial infections such as tomato and pepper. Seed heat treatment follows a strict time and temperature protocol and is best done with thermostatically controlled water baths. Two baths are required: one for pre-heating, and a second for the effective (pathogen killing) temperature. Seeds stay in the first bath at 100°F (38°C) for 10 minutes, and in the second bath at 122°F (50°C) for 25 minutes. Immediately after removal from the second bath, seeds should be thoroughly rinsed with cool water, and dried on a screen or paper.

Alternatively, soak seeds in a mixture of 1part Alcide (sodium chlorite), 1 part lactic acid, and 18 parts water for 1-2 minutes under constant agitation, and rinse for 5 minutes in cool running water. Do not use pelleted seeds because moisture results in the loss of coating material.

Only treat seed that will be used during the current production season. Following heat or chlorine treatment, dust dried seed with Captan 50WP or Thiram 480DP at 1 level tsp/lb seed (3.0 oz/100 lb).

## **Damping-off and Root Rots**

Greenhouse: Use seed treatment and plant in a disease-free mix.

*Field*: At planting apply one of the fungicides via drip or banded spray. Additional field applications may be made as needed, see label for specific instructions.

| Code | Product Name                   | Product Rate              | Active Ingredient(s) | PHI          | REI | Bee |
|------|--------------------------------|---------------------------|----------------------|--------------|-----|-----|
|      | (*=Restricted Use)             |                           |                      | ( <b>d</b> ) | (h) | TR  |
| 4    | MetaStar 2E AG                 | 2.0-4.0 pt/A              | metalaxyl            | AP           | 48  | N   |
| 4    | Ridomil Gold 4SL <sup>1</sup>  | 1.0-2.0 pt/A <sup>1</sup> | mefenoxam            | AP           | 48  | N   |
| 4    | Ultra Flourish 2E <sup>1</sup> | 2.0-4.0 pt/A <sup>1</sup> | mefenoxam            | AP           | 48  | N   |
| P07  | Aliette 80WDG                  | 2.5 to 5.0 lb/A           | fosetyl-Al           | 14           | 12  | N   |

<sup>&</sup>lt;sup>1</sup>Apply in a 7-inch band at transplanting. Determine the amount of Ridomil Gold or Ultra Flourish per acre using the calibration formula for changing from broadcast to band application (see the section E 1.3 Calibrating Granular Applicators in chapter E Pest Management).

## **Bacterial Diseases:**

#### **Bacterial Canker**

Use certified transplants. Rotate to allow 3 years between plantings. When producing transplants, use Clorox or heat-treated seed and treat used flats with sodium hypochlorite (bleach) (see section A 5. Transplant Production). Stakes from bacterial canker infested fields should be power washed, soaked in a 20% (1part bleach plus 4 parts water) commercial bleach solution for at least 30 minutes, and power wash a second time prior to use. Avoid pruning and stringing when foliage is wet as this will promote the spread of the disease in infested fields. Applications of Actigard 50WG (0.33 oz/A increasing to 0.75 oz/A when plants are full size, see label) PLUS fixed copper (1.5 lb active/A) have been shown to reduce bacterial canker symptoms on fruit.

## **Bacterial Speck and Bacterial Spot**

When producing transplants, use Clorox or heat-treated seed as described above under Seed Treatment. Apply streptomycin sprays (Agri-Mycin 17, Agri-Strep, 1.0 lb/100gal, 1.25 tsp/gal) when the first true leaves appear and continue every 45 days until transplanting. Streptomycin cannot be used after transplanting. Limit handling of plants and keep greenhouse moisture levels low.

Rotate to allow 2 -3 years between plantings. Use only certified transplants. Cultural practices discussed in the bacterial canker section will also suppress levels of Bacterial Speck and/or Spot. Bacterial Speck and/or Spot occur more often on southern-produced transplants. Strains of copper resistant Bacterial Spot are common in some areas of the mid-Atlantic particularly on the Eastern Shore of VA. Use Actigard alone or in conjunction with coppercontaining materials. Where disease is present or anticipated, do not work in fields when plant surfaces are wet.

| Code  | Product Name  | Product Rate                  | Active Ingredient(s)        | PHI          | REI          | Bee |  |  |  |
|---|---|-------------------------------|-----------------------------|--------------|--------------|-----|--|--|--|
|   | (*=Restricted Use)  |                               |                             | ( <b>d</b> ) | ( <b>h</b> ) | TR  |  |  |  |
| Tank mix the following beginning shortly after transplanting and repeat every 7 days. |   |                               |                             |              |              |     |  |  |  |
| M01   | copper (OMRI)   | 1.0 lb ai/A                   | copper                      | 0            | see label    | N   |  |  |  |
| M03   | mancozeb 75DF   | 1.5 lb/A                      | mancozeb                    | 5            | 12/24        | N   |  |  |  |
| And rotate  | with or apply the followi   | ng:                           |                             |              |              |     |  |  |  |
| M01+M03   | ManKocide 61WP  | 2.5 to 5.0 lb/A               | copper hydroxide + mancozeb | 5            | 48           | N   |  |  |  |
| The following   | The following is a plant defense activator and preventative applications should begin prior to the onset of symptoms. |                               |                             |              |              |     |  |  |  |
| P01   | Actigard 50WG <sup>1</sup>  | 0.33 to 0.75 oz/A (see label) | acibenzolar-S-methyl        | 14           | 12           | N   |  |  |  |

<sup>&</sup>lt;sup>1</sup>Use in areas where copper resistance is known. See label for rates and times of use.

#### **Bacterial Wilt**

Use certified transplants. Avoid growing tomatoes in fields where bacterial wilt has occurred. Crop rotation to non-host crops is the best measure to reduce levels of bacterial wilt. In particular, avoid planting where tomatoes or peppers were grown in the preceding year. Some resistant cultivars, such as BHN669, are available. Grafting onto resistant rootstocks will also suppress disease levels. Avoid irrigating with pond water, when possible, especially for ponds that are adjacent to previously diseased fields as they may be contaminated with the causal agent.

## **Fungal Diseases:**

## **Botrytis Fruit Rot (Gray Mold)**

Gray Mold is a problem during the fall in fields with dense foliage and poor drainage. For fall production, select fields with good drainage

| iicius wit | n good dramage.  |  |                          |              |     |     |  |  |  |  |  |  |
|------------|--|--|--------------------------|--------------|-----|-----|--|--|--|--|--|--|
| Code       | Product Name   | Product Rate                                     | Active Ingredient(s)     | PHI          | REI | Bee |  |  |  |  |  |  |
|            | (*=Restricted Use)   |  |                          | ( <b>d</b> ) | (h) | TR  |  |  |  |  |  |  |
| Shortly b  | Shortly before harvest or when conditions are wet and cool, rotate the following as long as weather conditions favor |  |                          |              |     |     |  |  |  |  |  |  |
| disease de | evelopment:  |  |                          |              |     |     |  |  |  |  |  |  |
| M05        | chlorothalonil 6F  | 2.0 to 2.75 pt/A also very good for late blight  | chlorothalonil           | 0            | 12  | N   |  |  |  |  |  |  |
| 7          | Endura 70W   | 9.0 to 12.5 oz/A also very good for early blight | boscalid                 | 0            | 12  |     |  |  |  |  |  |  |
| 9 + 12     | Switch 62.5WG  | 11.0 to 14.0 oz/A                                | cyprodinil + fludioxonil | 0            | 12  | L   |  |  |  |  |  |  |

Buckeye Rot caused by *Phytophthora parasitica* and Fruit Rot caused by *Pythium* spp.

| Code      | Product Name                      | Product Rate                                 | Active Ingredient(s)              | PHI       | REI       | Bee |
|-----------|-----------------------------------|--|-----------------------------------|-----------|-----------|-----|
|           | (*=Restricted Use)                |  |                                   | (d)       | (h)       | TR  |
| Apply on  | e of the following as a soil surf | ace application under the vines 48           | 8 weeks before harvest.           |           |           |     |
| Apply bro | oadcast or banded (adjust amo     | ount). Irrigate after application.           |                                   |           |           |     |
| 4         | Ridomil Gold 4SL                  | 1.0 pt/A                                     | mefenoxam                         | AP        | 48        | N   |
| 4         | Ultra Flourish 2E                 | 1.0 qt/A                                     | mefenoxam                         | AP        | 48        | N   |
| An altern | ative to soil application of mef  | enoxam: Apply one of the followi             | ng as a foliar spray beginning wh | ien crowi | ı fruit a | re  |
| one-third | their final size. repeat every 1  | 4 days up to a total of 3 times:             |                                   |           |           |     |
| 4 + M01   | Ridomil Gold Copper 65WP          | 2.0 lb/A                                     | mefenoxam + copper                | 14        | 48        | N   |
| 4 + M05   | Flouronil 76WP                    | 2.0 lb/A                                     | mefenoxam + chlorothalonil        | 14        | 48        | N   |
| 4 . 1405  | D.1 .1 C.11 D. 2 CMD              | O 0 11 /A                                    | C 11 (1 1 1                       | 1.4       | 40        |     |
| 4 + M05   | Ridomil Gold Bravo 76WP           | 2.0 lb/A                                     | mefenoxam + chlorothalonil        | 14        | 48        | N   |
|           |                                   | 2.0 lb/A<br>to favor disease development app |                                   |           |           | - ' |
| If weathe |                                   |  |                                   |           |           | - ' |
| If weathe | r and soil conditions continue    |  |                                   |           |           | - ' |

#### **Fusarium Wilt and Verticillium Wilt**

Select varieties with resistance to Fusarium and Verticillium Wilt. For Fusarium Wilt, select cultivars that are resistant to Races 1, 2, and 3 as all are prevalent on in the Mid-Atlantic region. Soil fumigation and proper crop rotation are essential components of a successful management program.

## Late Blight

Use disease free transplants. If possible, produce your own transplants since transplants obtained from other regions may increase the risk of a late blight infestation. A strong scouting program, preventative fungicide applications when warranted, and microclimate management to reduce levels of free moisture on foliage are essential to help reduce the potential for disease development. Tomato cultivars with resistance to Late blight are available.

| Code      | Product Name   | Product Rate    | Active Ingredient(s)      | PHI | REI   | Bee |  |
|-----------|--|-----------------|---------------------------|-----|-------|-----|--|
|           | (*=Restricted Use)   |                 |                           | (d) | (h)   | TR  |  |
| When plan | When plants are 6 inches tall, apply one of the following protectant fungicides and repeat every 7 days. |                 |                           |     |       |     |  |
| M03       | mancozeb 75DF  | 3.0 lb/A        | mancozeb                  | 5   | 12,24 | N   |  |
| M03+22    | Gavel 75DF   | 1.5 to 2.0 lb/A | mancozeb + zoxamide       | 5   | 48    |     |  |
| M05       | chlorothalonil 6F  | 1.0 to 3.0 pt/A | chlorothalonil            | 0   | 12    | N   |  |
| M05+22    | Zing! 4.9SC  | 36.0 fl oz/A    | chlorothalonil + zoxamide | 7   | 12    | N   |  |

Protectant fungicides should only be applied preventatively. Monitor the movement of the disease at <a href="http://www.usablight.org/">http://www.usablight.org/</a> or via local online Extension resources. Once late blight is detected in your area, TANK MIX one of the following translaminar fungicides which can move into and through leaves WITH A PROTECTANT FUNGICIDE such as chlorothalonil, Gavel, or

Late Blight - continued next page

#### F. Tomatoes

Late Blight - continued

|             |                        | nefenoxam should not be used unless your ex      |                                |          |      | website |
|-------------|------------------------|--|--------------------------------|----------|------|---------|
| are certain | that current strains a | re sensitive. To achieve the best control, rotat | e between one of the following | ıg optic | ons: |         |
| 3 + 40      | Revus Top 4.16SC       | 5.5 to 7.0 fl oz/A; also offers protection       | difenoconazole +               | 1        | 12   | M       |
|             |                        | from Leaf Spots; <b>not</b> for use on small-    | mandipropamid                  |          |      |         |
|             |                        | fruited varieties.                               |                                |          |      |         |
| 49+M05      | Orondis Opti           | 1.75 to 2.5 pt/A; also offers protection from    | oxathiapiprolin +              | 0        | 12   |         |
|             |                        | Leaf Spots                                       | chlorothalonil                 |          |      |         |
| 49 + 40     | Orondis Ultra          | 5.5 to 8.0 fl oz/A                               | oxathiapiprolin +              | 1        | 4    |         |
|             | 2.33SC                 |  | mandipropamid                  |          |      |         |
| 11          | Reason 500SC           | 5.5 to 8.2 fl oz/A                               | fenamidone                     | 14       | 12   |         |
| 11+27       | Tanos 50DF             | 8.0 oz/A; also offers protection from Leaf       | famoxadone + cymoxanil         | 3        | 12   |         |
|             |                        | Spots  |                                |          |      |         |
| 21          | Ranman 400SC           | 2.10 to 2.75 fl oz/A                             | cyazofamid                     | 0        | 12   | L       |
| 27          | Curzate 60DF           | 3.2 to 5.0 oz/A                                  | cymoxanil                      | 3        | 12   | N       |
| 28          | Previcur Flex 6F       | 1.5 pt/A   | propamocarb HCl                | 5        | 12   | N       |
| 40          | Forum 4.17SC           | 6.0 fl oz/A                                      | dimethomorph                   | 4        | 12   | N       |
| 43          | Presidio 4SC           | 3.0 to 4.0 fl oz/A                               | fluopicolide                   | 2        | 12   | L       |
| GREENH      | OUSE USE: Consult fu   | ingicide labels to ensure greenhouse applicati   | ons are permitted.             |          |      |         |
| The follow  | ing materials permit g | reenhouse applications and can offer suppres     | sion. Apply one of the follow  | ing:     |      |         |
| M05+P07     | Catamaran 5.3F         | 5.5 to 7.0 pt/A                                  | chlorothalonil + phosphite     | 0        | 12   |         |
| 11          | Heritage 50WG          | 1.6 to 2.0 oz/A                                  | azoxystrobin                   | 0        | 4    | N       |

## **Leaf Mold**

Leaf Mold is caused by the fungus *Passalora fulva* (previously called *Fulvia fulva* or *Cladosporium fulvum*). Leaf Mold may occur during periods of high moisture particularly within the canopy. Leaf Mold is primarily damaging in greenhouse and high tunnel tomato settings with long periods of high relative humidity. Vent structures regularly to reduce humidity and leaf wetness. See Table E-11 for fungicides labeled for use in greenhouses.

| Code       | Product Name  | Product Rate       | Active Ingredient(s)           | PHI          | REI          | Bee |  |  |  |
|------------|---|--------------------|--------------------------------|--------------|--------------|-----|--|--|--|
|            | (*=Restricted Use)  |                    |                                | ( <b>d</b> ) | ( <b>h</b> ) | TR  |  |  |  |
| Apply or r | Apply or rotate between the following fungicides as long as conditions are favorable for disease development: |                    |                                |              |              |     |  |  |  |
| M05+P07    | Catamaran 5.3F  | 4.5 to 7.0 pt/A    | chlorothalonil + phosphite     | 4            | 12           |     |  |  |  |
| 3 + 40     | Revus Top 4.16SC  | 5.5 to 7.0 fl oz/A | difenoconazole + mandipropamid | 1            | 12           | M   |  |  |  |

# Leaf Spots caused by Early blight and Septoria leaf spot and Fruit Rots caused by Anthracnose and Early blight:

Follow a crop rotation with at least 2 years without tomatoes or potatoes. Use disease-free transplants and disease resistant varieties when possible. In high elevated areas, in fields not rotated away from tomatoes, or in late planted fields begin sprays shortly after transplanting. In all other areas, follow a regular (7-day) spray schedule.

| Code      | Product Name   | Product Rate  | Active Ingredient(s)                  | PHI     | REI          | Bee |
|-----------|--|---|---------------------------------------|---------|--------------|-----|
|           | (*=Restricted Use)                                     |   |                                       | (d)     | ( <b>h</b> ) | TR  |
| Alternate | or tank mix one of the fo                              |   |                                       |         |              |     |
| 49+M05    | Orondis Opti   | 1.75 to 2.5 pt/A (also for Late Blight)                               | oxathiapiprolin + chlorothalonil      | 0       | 12           |     |
| M03       | mancozeb 75DF  | 3.0 lb/A (also for Gray Leaf Spot and Leaf Mold)                      | mancozeb                              | 5       | 12/24        | N   |
| M03+22    | Gavel 75DF   | 1.5 to 2.0 lb/A   | mancozeb + zoxamide                   | 5       | 48           |     |
| M05       | chlorothalonil 6F                                      | 2.0 to 3.0 pt/A (also for Gray Leaf<br>Spot, Black Mold and Soil Rot) | chlorothalonil                        | 0       | 12           | N   |
| M05+22    | Zing! 4.9SC  | 36.0 fl oz/A  | chlorothalonil + zoxamide             | 7       | 12           | N   |
|           | e of the following fungici<br>ide resistance developme | . 5   | C codes should be rotated to help red | uce the | chances      |     |
| 3 + 7     | Aprovia Top 1.62EC                                     | 10.5 to 13.5 fl oz/A  | difenoconazole + benzovindiflupyr     | 0       | 12           |     |
| 3 + 9     | Inspire Super 2.82EW                                   | 16.0 to 20.0 fl oz/A  | difenoconazole + cyprodonil           | 0       | 12           |     |
| 3 + 11    | Quadris Top 1.67SC                                     | 8.0 fl oz/A   | difenoconazole + azoxystrobin         | 0       | 12           |     |
| 3 + 40    | Revus Top 4.16SC                                       | 5.5 to 7.0 fl oz/A  | difenoconazole + mandipropamid        | 1       | 12           | M   |
| 7         | Endura 70W   | 2.5 to 3.5 oz/A (also for <i>Botrytis</i> at 9.0 to 12.5 oz/A)        | boscalid                              | 3       | 12           |     |
| 3 + 11    | Topguard EQ4.29SC                                      | 4.0 to 8.0 fl oz/A  | flutriafol + azoxystrobin             | 0       | 12           |     |

Leaf Spots - continued next page

Leaf Spots - continued

| 7       | Fontelis 1.67SC    | 16.0 to 24.0 fl oz/A               | penthiopyrad                       | 0 | 12 | L |
|---------|--------------------|------------------------------------|------------------------------------|---|----|---|
| 7 + 11  | Priaxor 4.17SC     | 4.0 to 8.0 fl oz/A                 | fluxapyroxad + pyraclostrobin      | 7 | 12 | N |
| 11      | azoxystrobin 2.08F | 5.0 to 6.2 fl oz/A (also for Black | azoxystrobin (Do not apply near    | 0 | 4  | N |
|         |                    | Mold and Buckeye Rot)              | apples, see label)                 |   |    |   |
| 11      | Cabrio 20EG        | 8.0 to 12.0 oz/A                   | pyraclostrobin                     | 0 | 12 | N |
| 11      | Flint Extra 500SC  | 3.0-3.8 fl oz/A                    | trifloxystrobin (Do not apply near | 3 | 12 | N |
|         |                    |                                    | Concord grapes, see label)         |   |    |   |
| 11 + 27 | Tanos 50DF         | 8.0 oz/A <i>PLUS</i> protectant    | famoxadone + cymoxanil             | 3 | 12 |   |
|         |                    | fungicide (also for Buckeye Rot    |                                    |   |    |   |
|         |                    | suppression and Gray Leaf Spot).   |                                    |   |    |   |

**Powderv Mildew** 

| Code       | Product Name                          | Product Rate              | Active Ingredient(s)              | PHI          | REI          | Bee |
|------------|---------------------------------------|---------------------------|-----------------------------------|--------------|--------------|-----|
|            | (*=Restricted Use)                    |                           | _                                 | ( <b>d</b> ) | ( <b>h</b> ) | TR  |
| At first a | ppearance of the disease, r           | otate between the followi | ng fungicides¹:                   |              |              |     |
| FIELD,     | repeat every 7 to 14 days:            |                           |                                   |              |              |     |
| 3          | Rally 40WSP                           | 2.5 to 4.0 oz/A           | myclobutanil                      | 0            | 12           | N   |
| 3 + 7      | Aprovia Top 1.62EC                    | 10.5 to 13.5 fl oz/A      | difenoconazole + benzovindiflupyr | 0            | 12           |     |
| 3 + 9      | Inspire Super 2.82EW                  | 16.0 to 20.0 fl oz/A      | difenoconazole + cyprodonil       | 0            | 12           |     |
| 3 + 40     | Revus Top 4.16SC                      | 5.5 to 7.0 fl oz/A        | difenoconazole + mandipropamid    | 1            | 12           | M   |
| 11         | Cabrio 20EG                           | 8.0 to 12.0 oz/A          | pyraclostrobin                    | 0            | 12           | N   |
| GREEN      | HOUSE <sup>2</sup> , thoroughly cover | upper and lower leaf sur  | faces and repeat every 7 days:    |              |              |     |
|            | JMS Stylet-Oil                        | 1.0 to 2.0 gal/100 gal    | paraffinic oil                    |              |              |     |
| 9          | Scala 5SC                             | 7.0 fl oz/A               | pyrimethanil                      | 1            | 12           |     |

<sup>&</sup>lt;sup>1</sup> Fungicides from different FRAC codes should be rotated to help reduce the chances for fungicide resistance development. <sup>2</sup> Powdery Mildew can cause serious problems in greenhouse and high tunnel settings. See Table E-11 for additional fungicides labeled for use in greenhouses.

## Southern Blight (Sclerotium rolfsii)

Southern Blight is most commonly seen in the southern part of the Mid-Atlantic region. High soil moisture and temperatures favor disease, while long crop rotations with corn and small grains help reduce disease incidence. Weed control is important as *Sclerotium rolfsii* can infect several common weeds in the Mid-Atlantic region. Soil fumigation and staking will greatly reduce disease incidence. Applications of Blocker 4F in transplant water or as an in-furrow treatment may suppress the disease.

| Code | Product Name (*=Restricted Use) | Product Rate | Active Ingredient(s)           | PHI<br>(d) | REI<br>(h) | Bee<br>TR |
|------|---------------------------------|--------------|--------------------------------|------------|------------|-----------|
| 14   | Blocker 4F                      | See label    | pentachloronitrobenzene (PCNB) | AP         | 12         | Н         |

#### Timber Rot (Sclerotinia sclerotiorum)

Tomato timber rot, also known as sclerotinia stem rot, is a fungal disease caused by *Sclerotinia sclerotiorum*. Rotate away from fields where snap or lima beans, peas, peanuts, lettuce, or cucurbits were grown in the past. -- Timber rot occurs during prolonged wet periods and cooler temperatures (<80°F).

## **Viruses: Tomato Spotted Wilt Virus (TSWV)**

TSWV can result in severely stunted plants. The virus is spread by thrips from ornamental flowering plants, field crops, and weeds to tomatoes. TSWV can be particularly devastating in southern and eastern parts of VA. Use resistant varieties when available. Do not grow any ornamental bedding plants in the same greenhouse as tomato transplants. Control weeds in and around greenhouses, high tunnels, or transplant areas. Monitor greenhouses and tomato fields for thrips and begin an insecticide control program once observed. Use of reflective mulch can help repel thrips. If tomato crops are near wheat or barley fields be aware of increased thrips pressure once these crops start to turn brown in the spring.

#### **Post-Harvest Rots**

Avoid harvesting when the foliage is wet. To prevent rots in mature green tomatoes, avoid washing freshly harvested fruit in cold water. To prevent movement of bacteria into the stem end of the fruit, do not allow water temperatures in flumes and tanks of more than 10°F above fruit temperature. Use a minimum of 100 ppm free chlorine and keep pH between 6.5-7.0 in the flume. Store at 55°F (13°C) with relative humidity of 80%. For more information on post-harvest tomato diseases, see <a href="http://edis.ifas.ufl.edu/HS131">http://edis.ifas.ufl.edu/HS131</a>.

# Watermelons

## Recommended Varieties<sup>1</sup>

| _  |                         | ted Dis  | sease R  | esistan  | ice <sup>2</sup> | •                      |              |        |                |  |
|--|-------------------------|----------|----------|----------|------------------|------------------------|--------------|--------|----------------|--|
| Type   | Fon <sup>3</sup><br>Gen | Fon<br>0 | Fon<br>1 | Fon<br>2 | Co <sup>4</sup>  | <b>Px</b> <sup>5</sup> | Size<br>(lb) | Shape  | Flesh<br>Color | Rind Description                             |
| Seeded (also see   |                         |          | _        |          |                  |                        | ( " )        |        |                | L  |
| Crimson Sweet  | R                       | Pone     |          | j<br>I   | R                |                        | 16-20        | globe  | red            | medium green with dark green stripes         |
| Jamboree   |                         |          | I        |          | I                |                        | 24-28        | oblong | red            | dark green with broken light green stripes   |
| Jubilee II   |                         |          | I        |          | -                |                        | 20-30        | oblong | rea            | medium green with dark green stripes         |
| Sangria  | I                       |          | 1        |          | I                |                        | 20-24        | oblong | red            | dark green with broken light green stripes   |
| Starbrite  | 1                       |          |          |          | R                |                        | 22-31        | oblong | red            | medium green with dark green stripes         |
| Top Gun  |                         |          | I        |          | I                |                        | 21-24        | globe  | red            | medium green with dark green stripes         |
| Vista  |                         | I        | I        |          | R                |                        | 15-20        | oblong | red            | medium green with dark green stripes         |
| Seedless Early   | I                       | 1        | 1        |          | IX               |                        | 13-20        | oblong | Tea            | median green with dark green surpes          |
| Amarillo   |                         |          |          |          |                  |                        | 13-15        | globe  | yellow         | light green with narrow dark green stripes   |
| Melody   |                         |          |          |          | I                |                        | 14-16        | globe  | red            | medium green with dark green stripes         |
| Secretariat  |                         |          |          |          | 1                |                        | 16-20        | oval   | red            | light green with broad, medium green stripes |
| Sweet Eat'n  | I                       |          |          |          | I                |                        | 15-20        | oval   | red            | light green with broad, medium green stripes |
| Sweet Gem  | 1                       |          |          |          | 1                |                        | 13-16        | globe  | red            | dark green                                   |
| Seedless Mid-Seedless Mid-Seedl | oocon                   |          |          |          |                  |                        | 13-10        | globe  | rea            | durk green                                   |
| Bottle Rocket  | Cason                   |          | I        |          |                  |                        | 18-21        | oblong | red            | medium green with dark mottled stripes       |
| Buttercup  | 1                       |          | 1        |          |                  |                        | 12-18        | globe  | yellow         | light green with narrow dark green stripes   |
| Charismatic  |                         |          |          |          |                  |                        | 13-16        | globe  | red            | medium green with dark green stripes         |
| Cracker Jack   |                         |          | IR       |          |                  |                        | 15-19        | oblong | red            | medium green with dark green stripes         |
| Cut Above  | I                       |          | IIX      |          |                  |                        | 15-17        | oval   | red            | medium green with dark green stripes         |
| Fascination  | 1                       |          | I        |          | I                |                        | 16-20        | oval   | red            | medium green with dark green stripes         |
| Guardsman  | R?                      | R?       | R?       | R?       | R?               |                        | 14-19        | oblong | red            | medium green with dark green stripes         |
| Joy Ride   | R                       | IX:      | IX:      | IX:      | IX :             |                        | 18-20        | oblong | red            | medium green with dark green stripes         |
| Kingman  | K                       |          |          |          |                  |                        | 16-20        | oval   | red            | light green with broad, medium green stripes |
| Red Amber  |                         |          |          |          |                  |                        | 16-20        | oval   | red            | light green with medium green stripe         |
| Road Trip  | R                       |          |          |          | R                |                        | 16-18        | oblong | red            | medium green with mottled green stripe       |
| SV0241WA   | K                       |          | I        |          | R                |                        | 12-15        | oval   | red            | light green with medium green stripes        |
| SV0258WA   |                         |          | 1        |          | IX               |                        | 15-20        | oval   | red            | light green with broad, medium green stripes |
| Traveler   |                         |          |          |          |                  |                        | 15-20        | oval   | red            | medium green with dark green stripes         |
| Turnpike   |                         |          |          |          |                  |                        | 16-20        | oval   | red            | light green with medium green stripes        |
| Unbridled  |                         |          |          |          |                  |                        | 13-16        | globe  | red            | medium green with dark green stripes         |
| Warrior  |                         |          |          |          |                  |                        | 17-20        | oval   | red            | medium green with dark green stripes         |
| Wayfarer   |                         |          |          |          | R                |                        | 13-18        | globe  | red            | solid dark green to black                    |
| #7167  |                         |          |          |          | K                |                        | 16-20        | oval   | red            | medium green with dark green stripes         |
|  |                         |          |          |          |                  |                        | 10-20        | Ovai   | icu            | medium green with dark green surpes          |
| Seedless Late  | 1                       | I        | l T      | l        | т                |                        | 1417         |        | ma d           | mandiama curam with dauly curam strings      |
| Captivation  |                         |          | I        |          | I                |                        | 14.17        | oval   |                | medium green with dark green stripes         |
| Crunchy Red  |                         |          | т        |          | R                |                        | 16-20        | oval   | red            | light green with broad, medium green stripes |
| Exclamation  |                         |          | I        |          | I                |                        | 17-21        | oval   | red            | medium green with dark green stripes         |
| Maxima   | -                       |          |          |          |                  |                        | 19-22        | globe  | red            | medium green with dark green stripes         |
| Orange Crisp   |                         |          |          |          |                  |                        | 17-19        | globe  | orange         | medium green with dark green stripes         |
| Paradigm   |                         |          |          |          | -                | I                      | 13-16        | globe  | red            | medium green with dark green stripes         |
| Premont  |                         |          | I        |          | I                |                        | 15-17        | oval   | red            | medium green with green stripes              |
| Shoreline  |                         |          |          |          |                  |                        | 16-18        | oblong | red            | medium green with dark mottled stripes       |
| Talca  |                         |          |          |          | D                |                        | 17-20        | oval   | red            | green with very dark green stripes           |
| Traveler   |                         |          |          |          | R                |                        | 12-17        | globe  | red            | medium green with dark green stripes         |
| Troubadour   | <u> </u>                |          |          |          | R                |                        | 14-17        | oval   | red            | medium green with dark green stripes         |
| Wolverine  |                         |          |          |          |                  |                        | 16-18        | oval   | red            | medium green with dark green stripes         |
| 7187HQ   |                         |          |          |          | -                |                        | 16-20        | oval   | red            | medium green with dark green stripe          |
| 7197HQ   |                         |          |          |          | I                |                        | 16-20        | oval   | red            | medium green with dark green stripes         |
| 9601HQ   |                         |          |          |          | I                |                        | 18-22        | oval   | red            | dark green                                   |
| 9651HQ   | ]                       |          | d navt i |          | I                |                        | 16-20        | oval   | red            | dark green                                   |

Recommended Varieties - continued next page

Recommended Varieties - continued

|                 | Repor                   | ted Di   | sease R  | esistan | ice <sup>2</sup> |                 |              |        |                |   |
|-----------------|-------------------------|----------|----------|---------|------------------|-----------------|--------------|--------|----------------|---|
| Type            | Fon <sup>3</sup><br>Gen | Fon<br>0 | Fon<br>1 | Fon 2   | Co <sup>4</sup>  | Px <sup>5</sup> | Size<br>(lb) | Shape  | Flesh<br>Color | Rind Description                            |
| Seedless Person |                         |          | 1        |         |                  |                 | ( " )        |        |                |   |
| Ana             |                         |          |          |         |                  |                 | 6-8          | globe  | red            | medium green with dark green stripes        |
| Extazy          |                         |          |          |         |                  |                 | 4-7          | globe  | red            | medium green with dark green stripes        |
| Ocelot          |                         |          |          |         |                  |                 | 3-5          | globe  | red            | medium green with dark green stripes        |
| ORS7204         |                         |          | I        |         |                  | I               | 5-7          | globe  |                | dark green with thin light green stripes    |
| Promesa         |                         |          |          |         |                  | I               | 5-8          | globe  | red            | medium green with dark green stripes        |
| Sorbet          |                         | R        | R        |         | R                |                 | 6-8          | globe  | red            | dark green with thin darker stripes         |
| Edible Polleniz | zers                    | •        | •        | •       | •                | •               |              |        | •              |   |
| Estrella        |                         |          | I        |         | I                |                 | 20-24        | oblong | red            | dark green with broken, light green stripes |
| Jade Star       |                         |          |          |         |                  |                 | 13-16        | globe  | red            | dark green                                  |
| Mickeylee       | R                       |          |          |         | R                |                 | 8-12         | globe  | red            | light green                                 |
| Nunhems 800     |                         |          | I        |         | I                |                 | 24-28        | oblong | red            | dark green with broken light green stripes  |
| Premium         |                         |          |          |         |                  |                 | 5-7          | oval   | red            | light green with thin dark green strips     |
| Sangria         |                         |          | I        |         | I                |                 | 20-24        | oblong | red            | dark green with broken light green stripes  |
| Stargazer       |                         |          |          |         | I                |                 | 24-26        | oblong | red            | dark green with broken light green stripes  |
| Inedible Specia | al Poller               | nizers   |          |         |                  |                 |              |        |                |   |
| Accomplice      |                         |          |          |         | R                |                 |              |        |                |   |
| Ace Plus        |                         |          | I        |         | I                |                 |              |        |                |   |
| Sidekick        |                         |          |          |         | R                |                 |              |        |                |   |
| SP 6            |                         |          | I        | I       | I                | I               |              |        |                |   |
| SP 7            |                         |          | R        |         | R                | R               |              |        |                |   |
| Wild Card Plus  |                         |          | I        |         | I                |                 |              |        |                |   |
| Wingman         |                         |          |          |         |                  |                 |              |        |                |   |

<sup>&</sup>lt;sup>1</sup>Alphabetical order within type.

#### **Grafted Watermelons**

Commercially produced grafted watermelons are available. Watermelons are susceptible to Fusarium Wilt and watermelon varieties are often grafted onto resistant rootstocks where wilt is present. Common rootstocks are bottle gourd (*Lagenaria siceraria*) and interspecific winter squash hybrids (*Cucurbita maxima x Cucurbita moschata*). Bottle gourd rootstocks include 'Liga' RST12-123-W, and PelopsRZ. Interspecific hybrid rootstocks include RS841, AQ, BS1, Carnivor, Flexifort, FerroRZ, Cobalt, and Super Shintosa. The citron melon (*Citrullus lanatus* var. *citroides*) rootstock resistant to both Fusarium Wilt and Root Knot Nematode is Carolina Strongback. Grafted watermelon may also increase tolerance to high and low temperatures, improve nutrient uptake, improve water use efficiency, and improve yield, fruit quality, and fruit size. Watermelon grafted onto these rootstocks will often have a more extensive root system and will require less nitrogen and can be planted further apart with no impact on yield

## **Recommended Nutrients Based on Soil Tests**

In addition to using the table below, check the suggestions on rate, timing, and placement of nutrients in your soil test report and chapter B Soil and Nutrient Management. Your state's soil test report recommendations and/or your farm's nutrient management plan supersede recommendations found below.

| iaim 5 mainem management |          | Pium | apersec                       | 10 10001 |         |     |                  |         |         |                                   |
|--------------------------|----------|------|-------------------------------|----------|---------|-----|------------------|---------|---------|-----------------------------------|
|                          |          | Soi  | l Phospl                      | horus Le | evel    | So  | il Potas         | sium Le | vel     |                                   |
| Watarmaland              |          | Low  | Med                           | High     | Very    | Low | Med              | High    | Very    |                                   |
| Watermelons <sup>1</sup> |          |      |                               | (Opt)    | High    |     |                  | (Opt)   | High    |                                   |
|                          | N (lb/A) |      | P <sub>2</sub> O <sub>5</sub> | (lb/A)   |         |     | K <sub>2</sub> O | (lb/A)  |         | Nutrient Timing and Method        |
| Non                      | 80-100   | 150  | 100                           | 50       | $0^{2}$ | 200 | 150              | 100     | $0^{2}$ | Total nutrient recommended        |
| Non-<br>Irrigated        | 50       | 150  | 100                           | 50       | $0^{2}$ | 200 | 150              | 100     | $0^{2}$ | Broadcast and disk-in             |
| IIIIgateu                | 25-50    | 0    | 0                             | 0        | 0       | 0   | 0                | 0       | 0       | Sidedress when vines start to run |

Recommended Nutrients Based on Soil Tests - see next page for Irrigated Watermelons and Footnotes.

<sup>&</sup>lt;sup>2</sup>Reported disease resistance from source seed companies and university trials. R=Resistance; I=intermediate/partial resistance.

<sup>&</sup>lt;sup>3</sup>Fon Gen=general resistance to Fusarium Wilt. Fon=Fusarium Wilt caused by Fusarium oxysporum f. sp. niveum Race 1,2, or 3.

<sup>&</sup>lt;sup>4</sup>Co=Anthracnose caused by *Colletotrichum orbiculare*.

<sup>&</sup>lt;sup>5</sup>Px=Powery Mildew caused by *Podosphaeria xanthii*.

Recommended Nutrients Based on Soil Tests - continued. See previous page for Non-Irrigated Watermelons

|                          |                      | Soi | il Phospi | horus Lo      | evel         | So  | il Potas | sium Le       | vel          |  |
|--------------------------|----------------------|-----|-----------|---------------|--------------|-----|----------|---------------|--------------|--|
| Watermelons <sup>1</sup> |                      | Low | Med       | High<br>(Opt) | Very<br>High | Low | Med      | High<br>(Opt) | Very<br>High |  |
|                          | 125-150 <sup>1</sup> | 150 | 100       | 50            | $0^{2}$      | 200 | 150      | 100           | $0^{2}$      | Total nutrient recommended                                       |
|                          | 25-50                | 150 | 100       | 50            | $0^{2}$      | 200 | 150      | 100           | $0^{2}$      | Broadcast and disk-in or follow fertigation schedule for K       |
| Irrigated                | 25-50                | 0   | 0         | 0             | 0            | 0   | 0        | 0             | 0            | Sidedress when vines start to run or follow fertigation schedule |
|                          | 25-50                | 0   | 0         | 0             | 0            | 0   | 0        | 0             | 0            | Sidedress after first harvest or follow fertigation schedule     |

<sup>&</sup>lt;sup>1</sup>Apply 20-30 lb/A of sulfur (S) for most soils. <sup>2</sup>In VA, crop replacement values of 25 lb/A of P<sub>2</sub>O<sub>5</sub> and 50 lb/A of K<sub>2</sub>O are recommended on soils testing Very High.

## **Fertigation Schedule Examples**

This table provides examples of fertigation schedules based on two common scenarios – sandy coastal plain soils and heavier upland soils. Modify according to specific soil tests and base fertility.

|                               | Fertigation recommendations for 125 lb N and 125 lb K <sub>2</sub> O <sup>1,2</sup> For soils with organic matter content less than 2% or coarse texture and low to medium or deficient K |       |          |         |          |                  |                  |                  |  |  |
|-------------------------------|---|-------|----------|---------|----------|------------------|------------------|------------------|--|--|
|                               |   |       | Nitrogen | l       |          | Potash           |                  |                  |  |  |
| Pre-plant (lb/A) <sup>3</sup> |   |       | 25       |         |          | 50               |                  |                  |  |  |
| <del>-</del>                  |   |       | N        | N       | N        | K <sub>2</sub> O | K <sub>2</sub> O | K <sub>2</sub> O |  |  |
| Stage and Description         | Weeks   | Days  | lb/day   | lb/week | lb/stage | lb/day           | lb/week          | lb/stage         |  |  |
| 1 Early vegetative            | 1-2   | 1-14  | 1        | 7       | 14       | 1                | 7                | 14               |  |  |
| 2 Late vegetative             | 3-4   | 15-28 | 1.5      | 10.5    | 21       | 1.5              | 10.5             | 21               |  |  |
| 3 Flowering and fruiting      | 5-8   | 29-56 | 2        | 14      | 56       | 2                | 14               | 56               |  |  |
| 4 Harvest                     | 9-10  | 57-70 | 1.5      | 10.5    | 21       | 1.5              | 10.5             | 21               |  |  |
| 5 Repeat harvest <sup>4</sup> | 11-12   | 71-84 | 1        | 7       | 14       | 1                | 7                | 14               |  |  |

Fertigation recommendations for 100 lb N and 50 lb K<sub>2</sub>0<sup>1,2</sup>

For soils with organic matter content greater than 2% or fine texture and high or optimum K

|                               |       |       | Nitrogen |         |          | Potash           |                  |                  |  |  |
|-------------------------------|-------|-------|----------|---------|----------|------------------|------------------|------------------|--|--|
| Pre-plant (lb/A) <sup>3</sup> |       |       | 50       |         |          | 50               | 50               |                  |  |  |
|                               |       |       | N        | N       | N        | K <sub>2</sub> O | K <sub>2</sub> O | K <sub>2</sub> O |  |  |
| Stage and Description         | Weeks | Days  | lb/day   | lb/week | lb/stage | lb/day           | lb/week          | lb/stage         |  |  |
| 1 Early vegetative            | 1-2   | 1-14  | 0.4      | 2.8     | 5.6      | 0.3              | 2.1              | 4.2              |  |  |
| 2 Late vegetative             | 3-4   | 15-28 | 0.9      | 6.3     | 12.6     | 0.6              | 4.2              | 8.4              |  |  |
| 3 Flowering and fruiting      | 5-8   | 29-56 | 1.4      | 9.8     | 39.2     | 0.9              | 6.3              | 25.2             |  |  |
| 4 Harvest                     | 9-10  | 57-70 | 0.9      | 6.3     | 12.6     | 0.6              | 4.2              | 8.4              |  |  |
| 5 Repeat harvest <sup>4</sup> | 11-12 | 71-84 | 0.4      | 2.8     | 5.6      | 0.3              | 2.1              | 4.2              |  |  |

<sup>&</sup>lt;sup>1</sup>Rates are based on 6,222 linear bed ft/A (7 ft bed spacing). If beds are closer or wider, fertilizer rates should be adjusted proportionally. Drive rows should not be used in acreage calculations (see section C 3. Fertigation). <sup>2</sup>Base overall application rate on soil test recommendations. <sup>3</sup>Applied under plastic mulch to effective bed area using modified broadcast method. <sup>4</sup>For extended harvest after 12 weeks continue fertigation at this rate.

## **Plant Tissue and Petiole Sap Testing**

Plant tissue and petiole sap testing are useful tools for monitoring plant nutrient status, especially for N and K.

**Petiole sap**: Petiole sap can be tested with a portable meter. When vines are 6 inches long, petiole sap nitrate-N should be 1200-1500 ppm and K 4000-5000 ppm. When fruit are 2 inches long, nitrate-N should be 1000-1200 ppm and K 4000-5000 ppm. When fruit are half mature, nitrate-N should be 800-1000 ppm and K 3500-4000 ppm. At first harvest, nitrate-N should be 600-800 ppm and K 3000-3500 ppm.

<u>Tissue testing</u>: For tissue testing, sample the most recent fully expanded leaves at first fruit set and follow laboratory instructions for handling. Plant tissue testing can be a valuable tool to assess crop nutrient status during the growing season to aid with in-season fertility programs or to evaluate potential deficiencies or toxicities. Critical watermelon tissue test values for most recently matured leaves at first fruit set: N 2-3 %, P 0.3-0.5 %, K 2.7-3.5 %, Ca 1-2%, Mg 0.25-0.5% and S 0.2-0.4%. For additional nutrients and other growth stages consult with a tissue testing laboratory or this web link at the University of Florida: <a href="https://edis.ifas.ufl.edu/publication/ep081">https://edis.ifas.ufl.edu/publication/ep081</a>.

### **Seed Treatment**

Check if seed has been treated with an insecticide and fungicide. See Disease Control below.

#### **Plant Production**

Transplants should be grown in plug trays with cells at least 1.5 inches in diameter and 2 inches deep. Smaller pots or cells will restrict root growth and provide less protection to the transplant. Plant 1 seed per cell. Triploid (seedless) watermelon seeds require a special regime to germinate well. The seed coat tends to adhere to the seedling as it emerges, at times slowing growth or reducing stand. Seeds are of lower vigor than standard diploid types.

### Seedless watermelon transplant production can be broken into 6 stages:

## 1) Seeding

Trays should be evenly filled with a general commercial greenhouse growing medium with a starter fertilizer. Do not use fine seed starter or plug mix types. Do not compress the growing media. Trays should be watered to capacity and then allowed to drain excess water for 24 h in a heated area so that the media can warm up to 85°F (29°C). This temperature should be maintained during seeding. Make 1 inch deep planting holes and plant seeds with the "pointed" side up. Cover with a small amount of warm moist medium. Do not water after seeding.

#### 2) Initial Germination

During germination it is critical that trays are kept at a uniform temperature of 85-90°F (29-32°C) and at high humidity. It may be necessary to move trays around after 24 h (trays on bottom shelves moved to top shelves and vice versa) to ensure even temperature exposure. During this 48 h phase, the root will emerge but the epicotyl ("crook") that will carry the leaves above the media surface should not be visible. If crooks are visible, trays may have been left in the germination area for too long. In that case, plants may "stretch" during emergence which results in poor transplant quality.

## 3) Emergence

After initial germination, move plants immediately to the greenhouse. If another grower germinates your seeds, schedule pickup or delivery without delays. Greenhouses should be set at 72-75°F (22-24°C) during the day and 65°F (18°C) at night. Do not water until after crook emergence. Thereafter, water sparingly as needed to prevent media and emerging seedlings from drying out. Excess water and too high temperatures during the emergence phase will lead to stretch.

#### 4) Seed Leaf Stage to First True Leaf

Maintain greenhouse temperatures in the 72-75°F range during the day and at 65°F at night. Water moderately. Do not fertilize if you are using a medium with starter fertilizer. Plants should grow slowly for highest quality.

## 5) First True Leaf to Second True Leaf

Maintain greenhouse temperatures in the 72-75°F range during the day and at 65°F at night. Once the first true leaf emerges, trays can be fertilized. Generally, 2 fertilizations of 100 ppm N, one at first true leaf and one at second true leaf appearance will be sufficient. If a constant feed system is used, set for 50 ppm N for each watering once the first true leaf has emerged. Avoid using fertilizers with large amounts of ammonium as the N source as this can lead to stretch, use fertilizers with calcium nitrate and potassium nitrate instead. Avoid over-watering. These rates are for media that contain starter fertilizer, like the ones listed in the seeding section above. If a medium without starter fertilizer is used, use a different fertilizer program. Using fertilizers with calcium nitrate and potassium nitrate as N sources, apply 50 ppm N every 3 days from emergence to first true leaf, and 200 ppm N every other day from first true leaf to second true leaf.

#### 6) Hardening Off

It will take 4-6 weeks from sowing to finish transplants. Prior to transplanting into the field, harden off plants for one week. This is accomplished by lowering day temperatures (if greenhouses have side curtains, roll them up during days if temperatures are not too cool). Reduce watering and stop fertilization. If possible, place plants on wagons or move benches outside during the day and bring them in at night, but make sure the area is sheltered from high winds and avoid days where the temperature is below 60°F (16°C).

**Seeded pollenizers and standard seeded watermelon transplant production** do not need special germinating conditions and can be done directly in the greenhouse. Time the production so that plants are produced and hardened off at the same time as the seedless types. Grow plants slowly to avoid stretch. Follow the same recommendations as for seedless watermelons from seed leaf stage through hardening off, *i.e.*, stages 4 to 6 above.

## **Planting and Spacing**

<u>Transplants</u>: Transplant container-grown plants through plastic mulch when daily mean temperatures have reached 60°F (16°C). Planting dates vary from April 25 in southern areas to June 20 in northern areas. Early plantings should be protected from winds with row covers, or rye windbreak strips.

#### F. Watermelons

<u>Direct-seeded</u>: Seed April 20 to June 15 in VA and normally warmer areas, and May 15 to June 10 in PA and normally cooler areas. Seed 3-5 lb/A of seed.

**Recommended Spacing**: 6-8 ft between rows with 3-4 ft between plants in the row.

**Seedless varieties**: see the Pollination and Pollenizers section below for planting recommendations.

## **Mulching**

Watermelons are usually grown on black plastic mulch with drip irrigation (see also chapter C Irrigation Management). Weeds under the plastic are controlled by labeled herbicides (see Weed Control below) or by fumigation. Fumigation is also used to control soil borne diseases such as *Fusarium*. Fumigation is necessary when there is a history of soil-borne diseases in the field (recommendations can be found in section E 1.5. Soil Fumigation).

Plastic and fumigant should be applied on well-prepared planting beds 30 days before field planting. Plastic should be 3-4 ft wide and laid on 6-8 ft centers immediately over the fumigated soil. The soil must be moist when laying the plastic. Infra-Red Transmitting (IRT) plastic has been used in cooler areas for additional soil heating. Fertilizer must be applied during bed preparation. At least 50% of the N should be in the nitrate form. Direct seeding through the mulch is possible for seeded watermelons but is not generally recommended for seedless varieties

#### **Pollination and Pollenizers**

Watermelon fruit set and enlargement is dependent on growth regulators from the pollen grains and from embryos in developing seeds. Inadequate pollination results in triangular-shaped triploid watermelon fruit of inferior quality. Inadequate pollination may increase the incidence of hollow heart. Triploid watermelon flowers do not produce sufficient viable pollen to induce fruit set and development; pollen from a normal or a special diploid pollenizer variety must be present. Field should be **inter-planted** with triploid and pollenizer plants (the pollenizer variety and the seedless variety should **not** be planted in separate but adjacent blocks!). Three methods can be used: 1) Pollenizer plants may be dedicated to every 3<sup>rd</sup> row, 2) Plant a pollenizer every 3<sup>rd</sup> or 4<sup>th</sup> plant in-row with additional spacing for pollenizers, and 3) Plant the pollenizer between every 3<sup>rd</sup> and 4<sup>th</sup> plant in-row without changing plant spacing. Co-planted pollinizers are also available and widely used (pollenizer planted in the same cell as seedless in every 3<sup>rd</sup> or 4<sup>th</sup> cell). When the latter methods are chosen, the use of a special pollenizer is recommended, as standard diploid varieties planted in-row may decrease yields of closely associated triploid plants. Special pollenizer varieties (see Recommended Varieties table above) have been developed solely for pollen production and most do not produce marketable fruit. The use of special pollenizers planted in-row allows the field to be 100% seedless.

When using pollenizer plants arranged in dedicated rows if marketing in-row pollenizers, it is important to use a marketable pollenizer variety, because up to one-third of the melons produced in the field will be of this variety. The rind pattern and/or shape of the seeded pollenizer fruit should be easily distinguishable from that of the triploid fruit. Most special pollenizers are distinguishable from triploid fruit by size, however, if mini seedless watermelons are planted rind pattern must be used to distinguish pollenizer and seedless fruit. Selection of a pollenizer variety that will be harvested should also consider the market demand, plant vigor, pollen production, disease resistance, and environmental conditions.

Pollen from the diploid pollenizer variety should be available when the female blossoms on the triploid plants are ready for pollination. Special pollenizer plants should be transplanted at the same times as triploid plants. As a general rule, direct field seeding of the pollenizer variety should be done on the same day the triploid seed is planted in the greenhouse. If transplants are used for pollenizers, they can be seeded a few days after triploid transplants are seeded.

Honey bees, squash bees, bumble bees and other wild bees are essential for proper watermelon pollination and fruit set. Honey bee or bumble bee colonies are commonly rented or purchased. Populations of pollinating insects may be adversely affected by insecticides applied to flowers or weeds in bloom. Apply insecticides only in the evening hours or wait until bloom is completed before application. Bee Toxicity ratings are available in the insecticide tables. Growers should follow insecticide label restrictions for pollinator protection.

#### Windbreaks

Use windbreaks as necessary. Small grain windbreaks are recommended and may be established between every bed, every 2-3 beds, or in drive row areas (every 6-8 beds). Use windbreaks between every row for the earliest plantings for additional protection. Rye is most commonly used, due to its height and rapid growth. Establish windbreaks in the fall, either as a solid planting, or in windbreak rows. Plant at high density to insure a good stand.

In the spring, for solid plantings, till areas where plastic is to be laid before small grain starts to elongate. Windbreaks may be eliminated with herbicides or mowed out after the crop is well established.

## **Vine Turning**

Move vines in outer rows out of driveways so they are not damaged by vehicle traffic. This reduces disease incidence. Several trips over the field may be necessary. Vines can also be managed in roads by cutting.

## **Irrigation**

Watermelons can be grown under dryland conditions; however, highest yields are obtained with irrigation. Irrigation is recommended for seedless watermelons. Schedule irrigation so that soil moisture does not drop below 50% of field capacity. At peak, during fruit set and full vine cover, watermelons will use up to 0.30 inches of water per day.

#### Harvest and Post-Harvest Considerations

Watermelons are hand harvested into bins, trucks, or buses for shed packing. Use every sixth or eighth row as a drive row for field access. Ripeness is indicated by a creamish to slight yellowing of the white background color of the part of the melon that rests on the ground. Drying of the stem tendril nearest the attachment point of the melon and green color tone of the rind are also indicators of ripeness but these vary with cultivar. Melons should be cut from the vine rather than pulled, twisted, or broken off. Rough handling will result in serious losses. Bulk bins with pallets, if used, can speed handling, and minimize melon damage.

Harvested watermelons should be kept at 50-60°F (10-16°C) and a relative humidity of 90% during storage and shipping. Watermelons are not suitable for long storage. At low temperatures, they may develop various chilling injury symptoms and lose quality, and at high temperatures they are susceptible to decay.

Watermelons should be consumed within 2-3 weeks after harvest, primarily because of the gradual loss of crispness. High quality in watermelons is determined largely by high sugar content, deep red fresh color, and a pleasant crisp texture of the edible flesh. These factors are dependent on maturity, cultivar, and handling methods.

Commercial melons for distant markets are usually harvested when mature, but before full ripeness, to minimize handling damage and flesh breakdown. Watermelons are sensitive to high levels of ethylene gas during storage and should not be stored or shipped with fruit that emit substantial amounts of ethylene.

Watermelons are marketed by weight and bin counts: "Large" is 32-35 melons/bin (more than 18 lb/melon), "medium" is 45 melons/bin (14-18 lb/melon) and "small" is 50-60 melons/bin (≤ 14 lb/melon). The wholesale grower is generally paid by the pound. "Personal" (very small) watermelons are marketed by box counts and weight. The trend in consumer preference has been increased demand for smaller sizes.

### **Watermelon Disorders**

<u>Hollow Heart</u> is an internal crack in the flesh of the melon. Hollow heart is generally more severe in seedless varieties and in crown-set fruit. Inadequate pollen has been shown to be one causal factor. Cold weather during fruit set, poor fruit set and low fruit load, excess nutrients (especially N), and factors producing rapid growth have been reported to impact the severity of hollow heart.

<u>Internal Rind Necrosis</u> is indicated by the presence of a corky, red-brown layer of tissue on the inside of the rind of affected fruit without extending into the fruit flesh. The disease occurs sporadically and is thought to be caused by bacteria (*Erwinia*) that are naturally present on fruit. Drought stress has been implicated in this disorder.

<u>Irregular Ripening</u> can be a problem in some years and varieties. Watermelons are classified as non-climacteric since they do not ripen significantly after harvest. However, research has shown that watermelon fruit produce a burst of ethylene at the white fruit stage and factors that reduce ethylene at this stage will slow ripening. Watermelon fruit development and ripening also depend on the accumulation of sugars. Loss of foliage or stem tissue due to diseases such as Gummy Stem Blight or insect or mite feeding can reduce the amount of sugars available to the fruit. Different varieties, low K nutrition, or variability in vine health will lead to variability in fruit ripening.

<u>Misshapen Fruits</u> Poor pollination due to low bee activity, may result in "bottlenecks", or constricted growth at the stem end of the fruit, especially in seeded/elongated watermelons. Research has shown that the distribution of a minimum of 1,000 pollen over the three lobes of the flower stigma are required to produce a uniformly shaped fruit. In seedless watermelons, poor pollination may lead to undesirable "triangular" fruit.

<u>Ozone Injury</u> Ozone is a common air pollutant. When present in high concentrations, ozone will cause chlorosis and upper surface bronzing and scorching in older leaves, which leads to defoliation. 'Sugar Baby' is one of the more sensitive varieties.

#### F. Watermelons

**Splitting** during handling occurs in fruit under excessive water pressure as a result of excess irrigation or rainfall. **Sunscald** occurs when fruit are exposed to direct sunlight, especially on extremely hot days. Under these conditions, rind surfaces can reach temperatures exceeding 140°F (60°C), killing cells and resulting in sunburn spots. Fruit with little or no foliar cover are at most risk. Sunscald or sunburn first appears as a gray or white area on the exposed upper surface of the fruit. Fruit with dark rinds are more susceptible to sunscald than those with light colored rinds. Sunscald severity is related directly to fertility regime and foliage cover. Proper fertility and soil management promotes adequate vine growth and coverage of fruit. Sunscald severity is also associated with diseases that reduce foliage cover, such as Anthracnose, Alternaria, Gummy Stem Blight, and Downy Mildew. Recommendations for managing these diseases may be found in the Disease Control section below.

<u>Water Soaking</u> occurs where excess water accumulates at the bottom of the fruit resulting in a water-soaked appearance of internal flesh. Water accumulates during cloudy weather when transpiration from vines is low. Water soaking sometimes appears in fruits where foliage has deteriorated since excess water cannot be transpired.

## **Weed Control**

# THE LABEL IS THE LAW-see the Pesticide Use Disclaimer on the first page of chapter F. Recommended Herbicides

- **1.** Identify the weeds in each field and select recommended herbicides. More information is available in the "Herbicide Effectiveness on Common Weeds in Vegetables" (Table E-3) in chapter E Pest Management.
- 2. Minimize herbicide resistance development. Identify the herbicide mode of action group number and follow recommended good management practices; bolded group numbers in tables below are herbicides at higher risk for selecting resistant weed populations. Include non-chemical weed control whenever possible.

| Herbicide           | HRAC            | Plastic mulch production |                |                 |                |                  | Bareground production |      |                  |  |
|---------------------|-----------------|--------------------------|----------------|-----------------|----------------|------------------|-----------------------|------|------------------|--|
| (*=Restricted Use)  | group<br>number | Soil-Applied             |                | Postemer        | Postemergence  |                  |                       |      |                  |  |
|                     |                 | Under<br>Plastic         | Row<br>Middles | Over<br>Plastic | Row<br>Middles | Post-<br>Harvest | Soil-<br>applied      | POST | Post-<br>harvest |  |
| Sandea              | 2               | YES                      | YES            |                 | YES            |                  | YES                   |      |                  |  |
| Curbit              | 3               |                          | YES            |                 |                |                  | YES                   |      |                  |  |
| Prowl H2O           | 3               |                          | YES            |                 |                |                  |                       |      |                  |  |
| Treflan             | 3               |                          | YES            |                 |                |                  |                       |      |                  |  |
| Sinbar              | 5               | YES                      | YES            |                 |                |                  | YES                   |      |                  |  |
| Prefar              | 8               | YES                      | YES            |                 |                |                  | YES                   |      |                  |  |
| Command             | 13              |                          | YES            |                 |                |                  | YES                   |      |                  |  |
| Strategy            | 3 + 13          |                          | YES            |                 |                |                  | YES                   |      |                  |  |
| Reflex <sup>1</sup> | 14              | YES                      | YES            |                 | YES            |                  | YES                   |      |                  |  |
| Dual <sup>1</sup>   | 15              |                          | YES            |                 |                |                  |                       |      |                  |  |
| Poast               | 1               |                          |                | YES             |                |                  |                       | YES  |                  |  |
| Select              | 1               |                          |                | YES             |                |                  |                       | YES  |                  |  |
| SelectMax           | 1               |                          |                | YES             |                |                  |                       | YES  |                  |  |
| Gramoxone*1         | 22              |                          |                |                 | YES            | YES              | YES <sup>2</sup>      |      | YES              |  |

<sup>&</sup>lt;sup>1</sup> Special Local Needs Label 24(c), be sure it is registered for the specific state and for the intended use.

<sup>&</sup>lt;sup>2</sup> Apply pre-plant or after seeding but prior to crop emergence.

| 1. Soil-A | applied                            |               |                   |                        |            |            |
|-----------|------------------------------------|---------------|-------------------|------------------------|------------|------------|
| Group     | Product Name<br>(*=Restricted Use) | Product Rate  | Active Ingredient | Active Ingredient Rate | PHI<br>(d) | REI<br>(h) |
| 2         | Sandea 75DF                        | 0.5 to 1 oz/A | halosulfuron      | 0.023 to 0.047 lb/A    | 57         | 12         |

<sup>-</sup>Plasticulture: can be applied in a band under the plastic, immediately before laying the mulch; delay seeding or transplanting for 7 days after application. Plasticulture row middles: apply before or after weed emergence; apply as a shielded application to avoid contact with the crop. If weeds have emerged, use a non-ionic surfactant at 0.25% v/v or include a non-selective herbicide.

<sup>-</sup>Bareground: apply broadcast after seeding but before crop emergence or no sooner than 7 days before transplanting.

<sup>-</sup>Maximum rate for application in seeded or transplanted row is 0.75 oz/A, and up to 1 oz/A for row middle application.

<sup>-</sup>Limit movement of treated soil into transplant hole during transplanting.

<sup>-</sup>Suppresses or controls yellow nutsedge and certain broadleaf weeds. Sandea provides both residual and postemergence control of

<sup>1.</sup> Soil-Applied Sandea - continued next page

1. Soil-Applied Sandea - continued susceptible weed species. Effective postemergence control requires an adjuvant. -Sandea is an ALS inhibiting herbicide and resistant weed populations are common in the region. **Do not** use Group 2 herbicides repeatedly in the same field. -Do not apply Sandea to crops treated with a soil applied organophosphate insecticide, or use a foliar applied organophosphate insecticide within 21 days before or 7 days after a Sandea application. -Maximum Sandea applications per year is 2 and do not exceed 1 oz/A during the crop season. Curbit 3EC ethalfluralin 0.38 to 1.13 lb/A 24 1 to 3 pt/A -Plasticulture, row middles only: apply as a banded spray after crop emergence or after transplanting. Do not soil incorporate. -Bareground: apply broadcast after direct-seeding but prior to crop emergence; do not use on transplanted melons. -Controls annual grasses and certain annual broadleaf weeds, including carpetweed and pigweed sp. -Use lower rate for coarse-textured soils or soils with low organic matter. -Where overhead irrigation is available, activate Curbit with 0.5 inch of irrigation within 2 days after application; if no irrigation or rainfall occurs within 5 days of application, activity of Curbit can be reduced. -Available as a pre-mix herbicide Strategy. Strategy at 3 pt/A= Curbit at 26 fl oz (0.6 lb ai) and Command at 8 fl oz (0.188 lb ai) -Maximum applications per season: not specified Prowl H2O 3.8CS pendimethalin 24 2.1 pt/A -Plasticulture: row middles only: apply as a banded spray before seeded crop has emerged or before transplanting. -Bareground: apply with shielded sprayer band between rows, leaving 6 inches of untreated area on both sides of the seeded or transplanted row. Apply before seeded crop emerges or before transplanting. -Where overhead irrigation is available, activate Prowl with 0.5 inch of rainfall or sprinkler irrigation within 48 h of application; if no irrigation or rainfall occurs within 5 days of application, activity of Prowl can be reduced -A second application at the same rate may be applied to row middles as a banded spray postemergence a minimum of 21 days after the first application, but before the vines begin to run. Do not apply over the top of the crop, or severe injury may occur. -Maximum Prowl H2O applications per season is 2 and **do not** exceed 4.2 pt/A during the crop season. 0.5 to 1 lb/A Treflan 4EC 1 to 2 pt/A trifluralin 12 -Plasticulture: row middles only: apply as a directed spray after emergence when plants have reached the 3 to 4 true leaf stage. -Not labeled for bareground production. Primarily controls annual grasses with a few broadleaf weeds. -Do not use (or reduce the rate) when cold, wet soil conditions are expected, or crop injury may result. -Maximum applications per season: not specified. ethalfluralin *plus* Strategy 2.1SC 1.5 to 6 pt/A 0.39 to 1.58 lb/A 3 + 13clomazone -Plasticulture: row middles application. -Bareground: apply broadcast just before planting or after planting but before crop emergence. -Strategy is a prepackage mixture of Curbit 3EC and Command 3ME. -Clomazone spray or vapor drift may injure susceptible crops and other vegetation, refer to Command 3ME for comments. -Do not apply prior to planting crop. Do not soil incorporate. -Refer to individual products for comments. Maximum applications per season: not specified. Sinbar 80WDG 2 to 4 oz/A terbacil 0.1 to 0.2 lb/A -Plasticulture: can be applied in a band under the plastic, immediately before laying the mulch. Sinbar can be broadcast over the plastic before transplanting or before holes are made in the plastic; but must be washed off with a minimum of 0.5 inches for rainfall or irrigation before transplanting. Plasticulture row middles: apply before or after weed emergence; apply as a shielded application to avoid contact with the crop. If weeds have emerged include a non-selective herbicide. -Bareground: apply broadcast after seeding but before crop emergence. -Do not apply over the top of the crop or allow spray to contact crop foliage, or injury may result. -Controls many annual broadleaf weeds but may be weak on pigweed species. Use the lower rate on coarse-textured soils low in organic matter and higher rates on fine-textured soils and on soils with high organic matter. -Maximum Sinbar applications per year is 2 and do not exceed 4 oz/A during the crop season Prefar 4E 5 to 6 qt/A bensulide 5 to 6 lb/A 12 -Plasticulture: under plastic: apply in a band under the plastic, immediately before laying the mulch. Allow 7 day before making transplant holes to allow condensation to incorporate the herbicide. Plasticulture: row middles application is labeled. -Bareground: apply preemergence or pre-plant incorporated. -Preemergence applications should be followed by irrigation within 36 h (apply enough water to wet the soil at least 2 to 4 inches deep). Pre-plant incorporated applications should be incorporated 1 to 2 inches deep (deeper than 2 inches will result in reduced weed control). -Prefar provides control/suppression of some annual grass weeds and some broadleaves including pigweeds, purslane, and lambsquarters. **-Do not** apply more than 6 lb ai/A per season. Command 3ME 0.4 to 0.67 pt/A clomazone 0.15 to 0.25 lb/A 12 -Plasticulture: row middles application only.

- -Bareground: apply broadcast just before planting or after planting but before crop emergence. Use the lower rate when used on coarsetextured soils low in organic matter, when weed pressure is light, or to minimize herbicide carryover that could affect subsequent crops. -Controls annual grasses and many broadleaf weeds including common lambsquarters, velvetleaf, spurred anoda, and jimsonweed.
- Carpetweed, morningglory sp., pigweed sp., and yellow nutsedge will not be controlled. Higher rates will improve control (or expand number of species controlled) such as common cocklebur, common ragweed, or jimsonweed (refer to label for specific weeds and
- -WARNINGS: Command spray or vapor drift may injure sensitive crops and other vegetation up to several hundred yards from the point of application. Do not apply adjacent to sensitive crops (see label) or vegetation, or under unfavorable wind or weather conditions. Command may limit subsequent cropping options, see the label.
- -Available as a pre-mix herbicide Strategy: Strategy at 3 pt/A= Command at 8 fl oz (0.188 lb ai) and Curbit at 26 fl oz (0.6 lb ai) -Maximum Command applications per year is 1.

#### F. Watermelons

1. Soil-Applied - continued

| 14 | Reflex 2SL | Rates vary, refer to the | fomesafen | 0.16 to 0.25 lb/A | 35 | 24 |
|----|------------|--------------------------|-----------|-------------------|----|----|
|    |            | specific label           |           |                   |    |    |

- -A Special Local Needs Label 24(c) has been approved for the use of Reflex 2SL to control weeds in watermelon in DE, NJ, and PA. (expires 12/31/2025 for DE, 12/31/2022 in NJ, and 12/31/2023 in PA). The use of this product is legal ONLY if a waiver of liability has been completed (see https://www.syngenta-us.com/labels/indemnified-label-login).
- -Rates vary by state and application method; refer to label to determine correct rates.

0.67 to 1.27 pt/A

- -Plasticulture: can be applied in a band under the plastic at 10 to 12 fl oz, immediately before laying the mulch.
- -Plasticulture: Reflex at 10 to 12 fl oz can be broadcast over the plastic before transplanting or before holes are made in the plastic; but must be washed off with a minimum of 0.5 inches for rainfall or irrigation before transplanting.
- -Plasticulture row middles: before emergence of seeded crop or before transplanting; apply up to 12 fl oz in VA or up to 16 fl oz in DE. Plasticulture row middles with shielded/hood sprayers after transplanting; apply 16 to 24 fl oz in DE prior to vines "running" off the plastic. Severe crop injury can occur if spray comes in contact with crop foliage.
- **-Bareground direct-seeded:** apply broadcast within 24 h after seeding followed by 0.2 to 0.5 inch of overhead irrigation at least 36 h before watermelon crack the soil surface.
- -Bareground transplants: apply as broadcast spray followed by irrigation of 0.2 to 0.5 inches. Then prepare holes and transplant; avoid moving herbicide-treated soil into transplant holes.
- -Reflex provides both residual and postemergence control of susceptible weed species. Effective postemergence control requires an adjuvant. -Watermelon varieties may vary in their response to Reflex. Treat small acreages first to determine crop tolerance, especially when applying to a new variety. -Consider rotational crops when applying fomesafen. If crop is replanted do not re-apply Reflex. Rotational restrictions are dependent on whether fomesafen was applied under the plastic, bare ground, or over plastic mulch, refer to 24(c) label for specifics. -Maximum Reflex application in DE, NJ, and VA: 24 fl oz/A IN ALTERNATE YEARS
- -A Special Local Needs Label 24(c) has been approved for the use of Dual Magnum 7.62E to control weeds between the rows of plastic mulch in watermelon in DE (expires 2/24/2025 for DE). The use of this product is legal ONLY if a waiver of liability is completed (see <a href="https://www.syngenta-us.com/labels/indemnified-label-login">https://www.syngenta-us.com/labels/indemnified-label-login</a>).

s-metolachlor

0.64 to 1.21 lb/A

-Plasticulture: row middle application only.

Dual Magnum 7.62E

- -Do not apply Dual Magnum to the plastic mulch or allow the spray to contact watermelon foliage. Do not soil incorporate.
- -Suppresses or controls annual grasses, yellow nutsedge, and certain annual broadleaf weeds including nightshade species. Use the lower rate on fields with coarse-textured soils low in organic matter. Use the higher rates on fields with fine-textured soil and those with high organic matter.
- -Maximum number of Dual Magnum applications per year is one and do not exceed 1.27 pt/A during the crop season.

#### 2. Postemergence Product Name Group **Product Rate Active Ingredient Active Ingredient Rate** PHI REI (\*=Restricted Use) (d) (h) 1 Select 2EC 6 to 8 fl oz/A 0.07 to 0.125 lb/A 14 24 clethodim Select Max 0.97EC 9 to 16 fl oz/A Poast 1.5EC 1 to 1.5 pt/A sethoxydim 0.19 to 0.28 lb/A 14 12

- -Select 2EC: use crop oil concentrate (COC) at 1% v/v (1 gal/100 gal of spray solution). Select Max: use nonionic surfactant (NIS) at 0.25% v/v (1 qt/100 gal of spray solution). Poast: use COC at 1.0% v/v.
- -The use of COC may increase the risk of crop injury when hot or humid conditions prevail. To reduce the risk of crop injury, omit additives or switch to NIS when grasses are small and soil moisture is adequate.
- -Use lower labeled rates for annual grass control and higher labeled rates for perennial grass control.
- -Yellow nutsedge, wild onion, wild garlic, and broadleaf weeds will not be controlled. Controls many annual and certain perennial grasses, including annual bluegrass, but Poast is preferred for goosegrass control. For best results, treat annual grasses when they are actively growing and before tillers are present. Control may be reduced if grasses are large or under hot or dry weather conditions.
- -Repeated applications may be necessary to control certain perennial grasses. If repeat applications are necessary, allow 14 days between applications. Rainfastness is 1 h.
- **-Do not** tank mix with or apply within 2 to 3 days of any other pesticide, unless labeled, as this may increase the risk of crop injury or reduce the control of grasses. **Do not** apply more than 8 fl oz of Select 2EC in a single application and **do not** exceed 32 fl oz/A for the season; **do not** apply more than 16 fl oz of Select Max in a single application and **do not** exceed 64 fl oz/A for the season.
- -Do not apply more than 1.5 pt/A Poast in a single application and do not exceed 3 pt/A for the season.

| 14 | Reflex 2SL | Rates vary, refer to | fomesafen | 0.16 to 0.25 lb/A | 35 | 24 |
|----|------------|----------------------|-----------|-------------------|----|----|
|    |            | the specific label   |           |                   |    |    |

- -A Special Local Needs Label 24(c) has been approved for the use of Reflex 2SL for Post-transplant control of weeds in watermelon in DE, MD, NJ, PA, and VA (expires 12/31/2025 for DE, MD, VA, and 12/31/2023 for PA NJ). The use of this product is legal ONLY if a waiver of liability has been completed (see <a href="https://www.syngenta-us.com/labels/indemnified-label-login">https://www.syngenta-us.com/labels/indemnified-label-login</a>). -Rates vary by state and application method; refer to label to determine correct rates.
- -See soil applied section for application prior to planting or transplanting.
- -Plasticulture row middles with shielded/hood sprayers after transplanting; apply prior to vines "running" off the plastic. Severe crop injury can occur if spray comes in contact with crop foliage. Foliar application of Reflex will severely damage or kill watermelon.
- 2. Postemergence Reflex continued next page

#### 2. Postemergence Reflex - continued

- **-Watermelon varieties may vary in their response to Reflex**. Treat small acreages first to determine crop tolerance, especially when applying to a new variety.
- -Reflex provides both residual and postemergence control of susceptible weed species. Effective postemergence control requires an adjuvant. Consider rotational crops when applying fomesafen. Rotational restrictions are dependent on whether fomesafen was applied under the plastic, bare ground, or over plastic mulch, refer to 24(c) label for specifics.
- -Consider rotational crops when applying fomesafen. If crop is replanted **do not** re-apply Reflex. Rotational restrictions are dependent on whether fomesafen was applied under the plastic, bare ground, or over plastic mulch, refer to 24(c) label for specifics.

-Maximum Reflex application in DE, MD, NJ, and VA: 24 fl oz/A IN ALTERNATE YEARS

| 22 | Gramoxone SL 2.0* | 1.95 pt/A | paraquat | 0.49 lb/A | 14 | 24 |
|----|-------------------|-----------|----------|-----------|----|----|
|    | Gramoxone SL 3.0* | 1.3 pt/A  |          |           |    |    |

## -A Supplemental Label has been approved for the use of both Gramoxone formulations for postemergence weed control in DE, MD, NJ, PA, and VA.

**Row middles** as a shielded application. Apply as a directed spray in a minimum of 20 gal spray mix/A to control emerged weeds between the rows after crop establishment. Include a nonionic surfactant at 0.25% v/v. Use shields or hoods to prevent spray contact with the crop and low spray pressure (maximum of 30 psi) to reduce small droplets that are prone to drift. See the label for additional information and warnings.

- -Rainfastness is 30 min. A maximum of 3 applications per year are allowed.
- -Restricted-use pesticide. Only certified applicators, who successfully complete the paraquat-specific training, can mix, load or apply paraquat. Application of paraquat "under the direct supervision" of a certified applicator is no longer allowed. Required training link (http://usparaquattraining.com); certified applicators must repeat training every three years.

| 3. Posth | arvest                                 |                                 |                   |                        |         |            |
|----------|--|---------------------------------|-------------------|------------------------|---------|------------|
| Group    | Product Name<br>(*=Restricted Use)     | Product Rate                    | Active Ingredient | Active Ingredient Rate | PHI (d) | REI<br>(h) |
| 22       | Gramoxone SL 2.0*<br>Gramoxone SL 3.0* | 2.25 to 3 pt/A<br>1.5 to 2 pt/A | paraquat          | 0.56 to 0.75 lb/A      |         | 24         |

- -A Special Local Needs Label 24(c) has been approved for Gramoxone SL 2.0 in VA (expires 12/31/2022) and a Supplemental Label in DE for the use of both Gramoxone formulations for postharvest application to desiccate the crop.
- -Apply after the last harvest for bareground or plasticulture. Always include an adjuvant.
- -Spray coverage is essential for optimum effectiveness. See the label for additional information and warnings.
- -Rainfastness 30 min.
- -A maximum of 2 applications for crop desiccation are allowed.
- -Restricted-use pesticide. Only certified applicators, who successfully complete the paraquat-specific training, can mix, load or apply paraquat. Application of paraquat "under the direct supervision" of a certified applicator is no longer allowed. Required training link (http://usparaquattraining.com); certified applicators must repeat training every three years.

| 4. Other | Labeled Herbicides These products are labeled b          | ut limited local data are available; and/or are labeled but not |
|----------|--|---|
| recommen | ded in our region due to potential crop injury concerns. |   |
| Group    | Product Name (*=Restricted Use)                          | Active Ingredient   |
| 2        | League   | imazosulfuron   |
| 3        | Dacthal  | DCPA  |
| 14       | Aim  | carfentrazone   |
| 14       | Arterio 4F   | sulfentrazone   |
| 14       | Vida   | pyraflufen  |
| 14       | Valkos 51 WDG  | flumioxazin   |

## **Insect Control**

# THE LABEL IS THE LAW-see the Pesticide Use Disclaimer on the first page of chapter F. Recommended Insecticides

## **Seed Corn Maggots**

See also Maggots in section E 3.1. Soil Pests - Detection and Control.

Maggot problems can occur in the field and in transplant bedding trays in the greenhouse. An application of a soil-incorporated insecticide may be needed immediately before planting. The use of neonicotinoid insecticides (Group 4A) at planting may help to reduce seed corn maggot populations.

#### F. Watermelons

## **Aphids**

Note: Cultivars that are resistant to multiple aphid-transmitted viruses are available.

| Apply o | ne of the following formulations:  |                        |  |     |     |     |
|---------|------------------------------------|------------------------|--|-----|-----|-----|
| Group   | Product Name                       | Product Rate           | Active Ingredient(s)                           | PHI | REI | Bee |
|         | (*=Restricted Use)                 |                        |  | (d) | (h) | TR  |
| 1A      | Lannate LV*                        | 1.5 to 3.0 pt/A        | methomyl - melon aphid only                    | 1-3 | 48  | Н   |
| 1B      | Dimethoate 400                     | 0.5 to 1.0 pt/A        | dimethoate                                     | 3   | 48  | Н   |
| 4A      | Neonicotinoid insecticides registe | red for use on Waterme | elons: see table at the end of Insect Control. |     |     |     |
| 4D      | Sivanto Prime or 200SL             | 21.0 to 28.0 fl oz/A   | flupyradifurone - soil/drip                    | 21  | 4   | M   |
| 4D      | Sivanto Prime or 200SL             | 7.0 to 14.0 fl oz/A    | flupyradifurone - foliar                       | 1   | 4   | M   |
| 9B      | Fulfill 50WDG                      | 2.75 oz/A              | pymetrozine                                    | 0   | 12  | L   |
| 9B      | PQZ                                | 2.4 to 3.2 fl oz/A     | pyrifluquinazon                                | 1   | 12  | L   |
| 9D      | Sefina                             | 3.0 fl oz/A            | afidopyropen                                   | 0   | 12  | L   |
| 21A     | Torac                              | 17.0 to 21.0 fl oz/A   | tolfenpyrad                                    | 1   | 12  | Н   |
| 28      | Exirel                             | 13.5 to 20.5 fl oz/A   | cyantraniliprole                               | 1   | 12  | Н   |
| 28      | Verimark                           | 6.75 to 13.5 fl oz/A   | cyantraniliprole                               | 1   | 4   | Н   |
| 28      | Harvanta 50SL                      | 10.9 to 16.4 fl oz/A   | cyclaniliprole                                 | 1   | 4   | Н   |
| 28 + 6  | Minecto Pro*                       | 10.0 fl oz/A           | cyantraniliprole + abamectin                   | 7   | 12  | Н   |
| 29      | Beleaf 50SG                        | 2.0 to 2.8 oz/A        | flonicamid                                     | 0   | 12  | L   |

**Armyworms and Cabbage Loopers** 

| Apply on | e of the following formulations:             |                        |   |            |         |           |
|----------|--|------------------------|---|------------|---------|-----------|
| Group    | Product Name<br>(*=Restricted Use)           | Product Rate           | Active Ingredient(s)                        | PHI<br>(d) | REI (h) | Bee<br>TR |
| 1A       | Lannate LV*                                  | 1.5 to 3.0 pt/A        | methomyl                                    | 1-3        | 48      | Н         |
| 3A       | Pyrethroid insecticides registere            | d for use on Watermelo | ns: see table at the end of Insect Control. |            |         |           |
| 5        | Entrust SC (OMRI)                            | 4.0 to 8.0 fl oz/A     | spinosad                                    | 3          | 4       | M         |
| 5        | Radiant SC (not for yellow striped armyworm) | 5.0 to 10.0 fl oz/A    | spinetoram                                  | 3          | 4       | M         |
| 6        | Proclaim 5SG*                                | 3.0 to 4.8 oz/A        | emamectin benzoate                          | 7          | 12      | Н         |
| 11A      | Dipel DF, others (OMRI)                      | 0.5 to 2.0 lb/A        | Bacillus thuringiensis kurstaki             | 0          | 4       | N         |
| 11A      | XenTari (OMRI)                               | 0.5 to 2.0 lb/A        | Bacillus thuringiensis aizawai              | 0          | 4       | N         |
| 18       | Intrepid 2F                                  | 4.0 to 10.0 fl oz/A    | methoxyfenozide                             | 3          | 4       | L         |
| 22       | Avaunt 30WDG, Avaunt eVo                     | 2.5 to 6.0 oz/A        | indoxacarb                                  | 3          | 12      | Н         |
| 28       | Coragen 1.67SC                               | 3.5 to 7.5 fl oz/A     | chlorantraniliprole - soil and foliar       | 1          | 4       | L         |
| 28       | Exirel                                       | 7.0 to 17.0 fl oz/A    | cyantraniliprole                            | 1          | 12      | Н         |
| 28       | Verimark                                     | 6.75 to 13.5 fl oz/A   | cyantraniliprole                            | 1          | 4       | Н         |
| 28       | Harvanta 50SL                                | 10.9 to 16.4 fl oz/A   | cyclaniliprole                              | 1          | 4       | Н         |
| 28 + 4A  | Voliam Flexi<br>(cabbage looper only)        | 4.0 to 7.0 oz/A        | thiamethoxam + chlorantraniliprole          | 1          | 12      | Н         |
| 28 + 6   | Minecto Pro*                                 | 5.5 to 10.0 fl oz/A    | cyantraniliprole + abamectin                | 7          | 12      | Н         |

## **Cucumber Beetles**

Watermelons are resistant to bacterial wilt; however, control may be needed to prevent feeding damage to seedlings. Seeds pretreated with a neonicotinoid seed treatment such Farmore DI-400 should provide up to 14 days of control of cucumber beetle. Transplant tray treatments may also be done prior to planning. Check labels for rates and guidance. Otherwise, treat when an average of 2 beetles per plant is found. Management of adult cucumber beetles early in the season may help reduce damage to rinds later in the season. Larvae damage rinds along with wite grubs primarily on ground spot. Adults feed on rinds and begin emerging late June to early July.

| Group | Product Name                  | Product Rate               | Active Ingredient(s)                            | PHI | REI | Bee |
|-------|-------------------------------|----------------------------|---|-----|-----|-----|
|       | (*=Restricted Use)            |                            |   | (d) | (h) | TR  |
| 1A    | Lannate LV*                   | 1.5 to 3.0 pt/A            | methomyl  | 1-3 | 48  | Н   |
| 1A    | Sevin XLR Plus                | 1.0 qt/A                   | carbaryl  | 3   | 12  | Н   |
| 3A    | Pyrethroid insecticides regis | tered for use on Watermel  | ons: see table at the end of Insect Control.    |     |     |     |
| 4A    | Neonicotinoid insecticides re | egistered for use on Water | melons: see table at the end of Insect Control. |     |     |     |
| 28    | Exirel                        | 20.5 fl oz/A               | cyantraniliprole                                | 1   | 12  | Н   |
| 28    | Harvanta 50SL                 | 10.9 to 16.4 fl oz/A       | cyclaniliprole                                  | 1   | 4   | Н   |

## **Cutworms**

See also section E 3.1. Soil Pests - Detection and Control.

| Apply on | Apply one of the following formulations: |  |                      |              |              |     |  |  |  |  |
|----------|--|--|----------------------|--------------|--------------|-----|--|--|--|--|
| Group    | Product Name                             | Product Rate   | Active Ingredient(s) | PHI          | REI          | Bee |  |  |  |  |
|          | (*=Restricted Use)                       |  |                      | ( <b>d</b> ) | ( <b>h</b> ) | TR  |  |  |  |  |
| 1A       | Lannate LV*                              | 1.5 pt/A   | methomyl             | 1            | 48           | Н   |  |  |  |  |
|          | (variegated cutworm)                     |  |                      |              |              |     |  |  |  |  |
| 1A       | Lannate LV* (granulate cutworm)          | 1.5 to 3.0 pt/A  | methomyl             | 1-3          | 48           | Н   |  |  |  |  |
| 3A       | Pyrethroid insecticides registered for   | Pyrethroid insecticides registered for use on Watermelons: see table at the end of Insect Control. |                      |              |              |     |  |  |  |  |

## Leafminers

| Apply or | e of the following formulation  | ons:                 |                                       |         |            |           |  |
|----------|---|----------------------|---------------------------------------|---------|------------|-----------|--|
| Group    | Product Name<br>(*=Restricted Use)  | Product Rate         | Active Ingredient(s)                  | PHI (d) | REI<br>(h) | Bee<br>TR |  |
| 1B       | Dimethoate 400  | 0.5 to 1.0 pt/A      | dimethoate                            | 3       | 48         | Н         |  |
| 3A       | Pyrethroid insecticides registered for use on Watermelons: see table at the end of Insect Control.    |                      |                                       |         |            |           |  |
| 4A       | Neonicotinoid insecticides registered for use on Watermelons: see table at the end of Insect Control. |                      |                                       |         |            |           |  |
| 5        | Entrust SC (OMRI)   | 6.0 to 8.0 fl oz/A   | spinosad                              | 3       | 4          | M         |  |
| 5        | Radiant SC  | 6.0 to 10.0 fl oz/A  | spinetoram                            | 3       | 4          | M         |  |
| 6        | Agri-Mek SC*  | 1.75 to 3.5 fl oz/A  | abamectin                             | 7       | 12         | Н         |  |
| 17       | Trigard 75WSP   | 2.66 oz/A            | cyromazine                            | 0       | 12         | Н         |  |
| 28       | Coragen 1.67SC  | 5.0 to 7.5 fl oz/A   | chlorantraniliprole - soil and foliar | 1       | 4          | L         |  |
| 28       | Exirel  | 13.5 to 20.5 fl oz/A | cyantraniliprole                      | 1       | 12         | Н         |  |
| 28       | Verimark  | 6.75 to 13.5 fl oz/A | cyantraniliprole                      | 1       | 4          | Н         |  |
| 28       | Harvanta 50SL   | 10.9 to 16.4 fl oz/A | cyclaniliprole                        | 1       | 4          | Н         |  |
| 28 + 6   | Minecto Pro*  | 5.5 to 10.0 fl oz/A  | cyantraniliprole + abamectin          | 7       | 12         | Н         |  |

## **Mites**

Mite infestations generally begin around field margins and grassy areas. **DO NOT mow or maintain these areas after midsummer** as this forces mites into the crop. Localized infestations can be spot treated. Begin treatment when 10-15 % of the crown leaves are infested early in the season, or when 50% of the terminal leaves are infested later in the season. Note: Continuous use of Sevin, or the pyrethroids may result in mite outbreaks.

| Apply or | ne of the following formula        | ntions:              |                               |         |         |           |
|----------|------------------------------------|----------------------|-------------------------------|---------|---------|-----------|
| Group    | Product Name<br>(*=Restricted Use) | Product Rate         | Active Ingredient(s)          | PHI (d) | REI (h) | Bee<br>TR |
| 6        | Agri-Mek SC*                       | 1.75 to 3.5 fl oz/A  | abamectin                     | 7       | 12      | Н         |
| 6 + 3A   | Athena*                            | 13.5 to 17.0 fl oz/A | avermectin B1 + bifenthrin    | 7       | 12      | Н         |
| 6 + 3A   | Gladiator*                         | 19.0 fl oz/A         | abamectin + zeta-cypermethrin | 7       | 12      | Н         |
| 10B      | Zeal Miticide                      | 2.0 to 3.0 oz/A      | etoxazole                     | 7       | 12      | L         |
| 10B      | Zeal SC                            | 4.0 to 6.0 fl oz/A   | etoxazole                     | 7       | 12      | L         |
| 20B      | Kanemite 15SC                      | 31.0 fl oz/A         | acequinocyl                   | 1       | 12      | L         |
| 21A      | Magister SC                        | 24.0 to 36.0 fl oz/A | fenazaquin                    | 3       | 12      | Н         |
| 21A      | Portal                             | 2.0 pt/A             | fenpyroximate                 | 3       | 12      | L         |
| 23       | Oberon 2SC                         | 7.0 to 8.5 fl oz/A   | spiromesifen                  | 7       | 12      | M         |
| 28 + 6   | Minecto Pro*                       | 5.5 to 10.0 fl oz/A  | cyantraniliprole + abamectin  | 7       | 12      | Н         |
| 20D      | Acramite 50WS                      | 0.75 to 1.0 lb/A     | bifenazate                    | 3       | 12      | M         |

## **Melonworms and Pickleworms**

|       | Apply one of the following formulations. If foliar materials are used, make one treatment prior to fruit set, and then treat weekly. If soil or drip applications are used, check the label for instructions on treatment frequency. |                              |   |     |    |   |  |  |  |  |
|-------|--|------------------------------|---|-----|----|---|--|--|--|--|
| Group | Product Name<br>(*=Restricted Use)   | *=Restricted Use) (d) (h) TR |   |     |    |   |  |  |  |  |
| 1A    | Lannate LV*  | 1.5 to 3.0 pt/A              | methomyl                                    | 1-3 | 48 | Н |  |  |  |  |
| 1A    | Sevin XLR Plus   | 0.5 to 1.0 qt/A              | carbaryl                                    | 3   | 12 | Н |  |  |  |  |
| 3A    | Pyrethroid insecticides registered   | d for use on Watermelor      | ns: see table at the end of Insect Control. |     |    |   |  |  |  |  |
| 5     | Entrust SC (OMRI)  | 4.0 to 8.0 fl oz/A           | spinosad                                    | 3   | 4  | M |  |  |  |  |
| 5     | Radiant SC   | 5.0 to 10.0 fl oz/A          | spinetoram                                  | 3   | 4  | M |  |  |  |  |
| 6     | Proclaim 5SG*  | 3.5 to 4.8 oz/A              | emamectin benzoate                          | 7   | 12 | Н |  |  |  |  |

Melonworms and Pickleworms - continued next page

## F. Watermelons

Melonworms and Pickleworms - continued

| 18      | Intrepid 2F              | 4.0 to 10.0 fl oz/A  | methoxyfenozide                    | 3  | 4  | L |
|---------|--------------------------|----------------------|------------------------------------|----|----|---|
| 22      | Avaunt 30WDG, Avaunt eVo | 2.5 to 6.0 oz/A      | indoxacarb                         | 3  | 12 | Н |
| 28      | Coragen 1.67SC           | 3.5 to 7.5 fl oz/A   | chlorantraniliprole - soil         | 1  | 4  | L |
| 28      | Coragen 1.67SC           | 2.0 to 3.5 fl oz/A   | chlorantraniliprole - foliar       | 1  | 4  | L |
| 28      | Exirel                   | 7.0 to 13.5 fl oz/A  | cyantraniliprole                   | 1  | 12 | Н |
| 28      | Verimark                 | 5.0 to 10.0 fl oz/A  | cyantraniliprole                   | 1  | 4  | Н |
| 28      | Harvanta 50SL            | 10.9 to 16.4 fl oz/A | cyclaniliprole                     | 1  | 4  | Н |
| 28 + 4A | Durivo                   | 10.0 to 13.0 fl oz/A | thiamethoxam + chlorantraniliprole | 30 | 12 | Н |
| 28 + 4A | Voliam Flexi             | 4.0 to 7.0 oz/A      | thiamethoxam + chlorantraniliprole | 1  | 12 | Н |
| 28 + 6  | Minecto Pro*             | 5.5 to 10.0 fl oz/A  | cyantraniliprole + abamectin       | 7  | 12 | Н |

**Rindworms** In addition to the above specified Lepidopteran pests, various species feed on rinds, including, but not limited to corn earworm, leafrollers, webworms, and beet armyworm. Proper pest identification is important because not all species that cause rind feeding damage are susceptible to pyrethroids.

| For Lepid | For Lepidopteran Rindworms, use one of the following formulations:                                 |                     |  |              |     |     |  |  |  |  |
|-----------|--|---------------------|--|--------------|-----|-----|--|--|--|--|
| Group     | Product Name   | Product Rate        | Active Ingredient(s)                     | PHI          | REI | Bee |  |  |  |  |
|           | (*=Restricted Use)   |                     |  | ( <b>d</b> ) | (h) | TR  |  |  |  |  |
| 3A        | Pyrethroid insecticides registered for use on Watermelons: see table at the end of Insect Control. |                     |  |              |     |     |  |  |  |  |
| 5         | Entrust SC (OMRI)  | 4.0 to 8.0 fl oz/A  | spinosad                                 | 3            | 4   | M   |  |  |  |  |
| 5         | Radiant SC   | 5.0 to 10.0 fl oz/A | spinetoram                               | 3            | 4   | M   |  |  |  |  |
| 18        | Intrepid 2F  | 4.0 to 10.0 fl oz/A | methoxyfenozide                          | 3            | 4   | L   |  |  |  |  |
| 28 + 3A   | Besiege*   | 6.0 to 9.0 fl oz/A  | chlorantraniliprole + lambda-cyhalothrin | 1            | 24  | Н   |  |  |  |  |

## **Thrips**

| Apply on        | Apply one of the following formulations:   |                            |  |     |     |     |  |  |  |  |
|-----------------|--|----------------------------|--|-----|-----|-----|--|--|--|--|
| Group           | Product Name   | Product Rate               | Active Ingredient(s)                             | PHI | REI | Bee |  |  |  |  |
|                 | (*=Restricted Use)   |                            |  | (d) | (h) | TR  |  |  |  |  |
| 3A <sup>1</sup> | Pyrethroid insecticides registered for use on Watermelons: see table at the end of Insect Control. |                            |  |     |     |     |  |  |  |  |
| 4A <sup>2</sup> | Neonicotinoid insecticides i   | egistered for use on Water | rmelons: see table at the end of Insect Control. |     |     |     |  |  |  |  |
| 5               | Entrust SC (OMRI)  | 6.0 to 8.0 fl oz/A         | spinosad   | 3   | 4   | M   |  |  |  |  |
| 5               | Radiant SC   | 6.0 to 10.0 fl oz/A        | spinetoram                                       | 3   | 4   | M   |  |  |  |  |
| 21A             | Torac  | 21.0 fl oz/A               | tolfenpyrad                                      | 1   | 12  | Н   |  |  |  |  |
| 28              | Harvanta 50SL  | 10.9 to 16.4 fl oz/A       | cyclaniliprole                                   | 1   | 4   | Н   |  |  |  |  |

<sup>&</sup>lt;sup>1</sup>Resistance concerns with western flower thrips

<sup>&</sup>lt;sup>2</sup>Resistance concerns with tobacco thrips

| Group 3A Pyrethro                  | Group 3A Pyrethroid Insecticides Registered for Use on Watermelons |   |            |            |           |  |  |  |  |  |
|------------------------------------|--|---|------------|------------|-----------|--|--|--|--|--|
| Apply one of the following f       | ormulations (check if the  | product label lists the insect you intend to spray; the | label is t | he law):   | :         |  |  |  |  |  |
| Product Name<br>(*=Restricted Use) | Product Rate   | Active Ingredient(s)                                    | PHI<br>(d) | REI<br>(h) | Bee<br>TR |  |  |  |  |  |
| Asana XL*                          | 5.8 to 9.6 fl oz/A   | esfenvalerate   | 3          | 12         | Н         |  |  |  |  |  |
| Baythroid XL*                      | 0.8 to 2.8 fl oz/A   | beta-cyfluthrin   | 0          | 12         | Н         |  |  |  |  |  |
| Brigade 2EC*                       | 2.6 to 6.4 fl oz/A   | bifenthrin  | 3          | 12         | Н         |  |  |  |  |  |
| Danitol 2.4EC*                     | 10.67 to 16.00 fl oz/A   | fenpropathrin   | 7          | 24         | Н         |  |  |  |  |  |
| Hero EW*                           | 4.0 to 10.3 fl oz/A  | zeta-cypermethrin + bifenthrin                          | 3          | 12         | Н         |  |  |  |  |  |
| Lambda-Cy 1EC*, others             | 2.56 to 3.84 fl oz/A   | lambda-cyhalothrin                                      | 1          | 24         | Н         |  |  |  |  |  |
| Mustang Maxx*                      | 1.28 to 4.0 fl oz/A  | zeta-cypermethrin                                       | 1          | 12         | Н         |  |  |  |  |  |
| Permethrin 3.2EC*, others          | 4.0 to 8.0 fl oz/A   | permethrin  | 0          | 12         | Н         |  |  |  |  |  |
| Tombstone*                         | 0.8 to 2.8 fl oz/A   | cyfluthrin  | 0          | 12         | Н         |  |  |  |  |  |
| Warrior II*                        | 1.28 to 1.92 fl oz/A   | lambda-cyhalothrin                                      | 1          | 24         | Н         |  |  |  |  |  |
| Combo products containing          | a pyrethroid   |   |            |            |           |  |  |  |  |  |
| Athena*                            | 7.0 to 17.0 fl oz/A  | bifenthrin + avermectin B1                              | 7          | 12         | Н         |  |  |  |  |  |
| Besiege*                           | 6.0 to 9.0 fl oz/A   | lambda-cyhalothrin + chlorantraniliprole (Group 28)     | 1          | 24         | Н         |  |  |  |  |  |
| Endigo ZC*                         | 4.0 to 4.5 fl oz/A   | lambda-cyhalothrin + thiamethoxam (Group 4A)            | 1          | 24         | Н         |  |  |  |  |  |
| Gladiator*                         | 19.0 fl oz/A   | zeta-cypermethrin + abamectin (Group 6)                 | 7          | 12         | Н         |  |  |  |  |  |
| Savoy EC*                          | 6.0 to 12.9 fl oz/A  | bifenthrin + acetamiprid (Group 4A)                     | 7          | 12         | Н         |  |  |  |  |  |

| Group 4A Neor           | nicotinoid Insect      | icides Registered for Use on Watermelon                          | ıs            |          |     |
|-------------------------|------------------------|--|---------------|----------|-----|
| Apply one of the follow | ving formulations (che | ck if the product label lists the insect you intend to spray; tl | ne label is t | he law): | 1   |
| Product Name            | Product Rate           | Active Ingredient(s)   | PHI           | REI      | Bee |
| (*=Restricted Use)      |                        |  | (d)           | (h)      | TR  |
| Admire Pro              | 7.0 to 10.5 fl oz/A    | imidacloprid - soil  | 21            | 12       | Н   |
| Assail 30SG             | 2.5 to 5.3 oz/A        | acetamiprid  | 0             | 12       | M   |
| Actara 25WDG            | 1.5 to 5.5 oz/A        | thiamethoxam   | 0             | 12       | Н   |
| Belay 2.13SC            | 9.0 to 12.0 fl oz/A    | clothianidin - soil/drip   | 21            | 12       | Н   |
| Belay 2.13SC            | 3.0 to 4.0 fl oz/A     | clothianidin - foliar (note: PHI: do not make application        | see note      | 12       | Н   |
| ·                       |                        | after 4 <sup>th</sup> true leaf has unfolded)                    |               |          |     |
| Platinum 75SG           | 1.66 to 3.67 oz/A      | thiamethoxam   | 30            | 12       | Н   |
| Scorpion 35SL           | 9.0 to 10.5 fl oz/A    | dinotefuran - soil/drip  | 21            | 12       | Н   |
| Scorpion 35SL           | 2.0 to 7.0 fl oz/A     | dinotefuran - foliar   | 1             | 12       | Н   |
| Venom 70SG              | 5.0 to 7.5 oz/A        | dinotefuran - soil/drip  | 21            | 12       | Н   |
| Venom 70SG              | 1.0 to 4.0 oz/A        | dinotefuran - foliar   | 1             | 12       | Н   |
| Combo products conta    | nining a neonicotinoid |  | •             |          |     |
| Durivo                  | 10.0 to 13.0 fl oz/A   | thiamethoxam + chlorantraniliprole (Group 28)                    | 30            | 12       | Н   |
| Endigo ZC*              | 4.0 to 4.5 fl oz/A     | thiamethoxam + lambda-cyhalothrin (Group 3A)                     | 1             | 24       | Н   |
| Savoy EC*               | 6.0 to 12.9 fl oz/A    | acetamiprid + bifenthrin (Group 3A)                              | 7             | 12       | Н   |
| Voliam Flexi            | 4.0 to 7.0 oz/A        | thiamethoxam + chlorantraniliprole (Group 28)                    | 1             | 12       | Н   |

## **Disease Control**

# THE LABEL IS THE LAW-see the Pesticide Use Disclaimer on the first page of chapter F. Recommended Fungicides

**Nematodes** See also sections E 1.5. Soil Fumigation and E 1.6. Nematode Control.

Use fumigants listed in section E 1.5., or apply one of the following:

| Code | Product Name       | Product Rate   | Active        | PHI          | REI | Bee |
|------|--------------------|--|---------------|--------------|-----|-----|
|      | (*=Restricted Use) |  | Ingredient(s) | ( <b>d</b> ) | (h) | TR  |
| 1A   | Vydate L*          | 1.0 to 2.0 gal/A Incorporate into top 2-4 inches of soil, OR     | oxamyl        | 1            | 48  | Н   |
|      |                    | 2.0 to 4.0 pt/A apply 2 w after planting and repeat 2-3 w later. |               |              |     |     |
| 7    | Velum Prime        | 6.5 to 6.84 fl oz/A  | fluopyram     | 0            | 12  |     |
|      | 4.16SC             |  |               |              |     |     |
|      | Nimitz 4EC         | 3.5 to 5.0 pt/A Incorporate or drip-apply 7 d before planting.   | fluensulfone  | n/a          | 12  | N   |

## **Seed Treatment**

Check with your seed company if seed has been treated with an insecticide and fungicide. For untreated seed, use a mixture of Thiram 480DP (4.5 fl oz/100 lb seed) and an approved commercially available insecticide.

## Damping-off caused by Phytophthora, Pythium, and Rhizoctonia

| Code   | Product Name  | Product Rate   | Active Ingredient(s)         | PHI | REI          | Bee |  |  |  |  |  |
|--------|---|--|------------------------------|-----|--------------|-----|--|--|--|--|--|
|        | (*=Restricted Use)  |  | _                            | (d) | ( <b>h</b> ) | TR  |  |  |  |  |  |
| Apply  | Apply one of the following at-planting (see label for application timing, methods, and restrictions): |  |                              |     |              |     |  |  |  |  |  |
| Phytoj | phthora and Pythium I   | Root Rot:  |                              |     |              |     |  |  |  |  |  |
| 4      | Ridomil Gold 4SL <sup>1</sup>   | 1.0 to 2.0 pt/A  | mefenoxam                    | 5   | 48           | N   |  |  |  |  |  |
| 4      | Ultra Flourish 2E <sup>1</sup>  | 2.0 to 4.0 pt/A  | mefenoxam                    | 5   | 48           | N   |  |  |  |  |  |
| 4      | MetaStar 2E AG <sup>1</sup>   | 4.0 to 8.0 pt/A  | metalaxyl                    | AP  | 48           | N   |  |  |  |  |  |
| Phytoj | phthora, Pythium, and   | Rhizoctonia Root Rot:  |                              |     |              |     |  |  |  |  |  |
| 4 +    | Uniform 3.66SE  | 0.34 fl oz/1000 ft row. Avoid direct seed contact,                                       | mefenoxam +                  | AP  | 0            | N   |  |  |  |  |  |
| 11     |   | which may cause delayed emergence.   | azoxystrobin                 |     |              |     |  |  |  |  |  |
| Rhizo  | ctonia root rot only:   |  |                              |     |              |     |  |  |  |  |  |
| 11     | azoxystrobin 2.08F  | 0.40 to 0.80 fl oz/1000 ft row   | azoxystrobin                 | 1   | 4            | N   |  |  |  |  |  |
| Pythiu | ım root rot only:   |  |                              |     |              |     |  |  |  |  |  |
| 28     | Previcur Flex 6F  | 1.2 pt/A in transplant water, drip irrigation, or direct spray at base of plant and soil | propamocarb<br>hydrochloride | 2   | 12           | N   |  |  |  |  |  |

 $<sup>\</sup>overline{}^{1}$ To determine the amount of Ridomil Gold, Ultra Flourish or MetaStar needed per acre, use the following calibration formula for changing from broadcast to band application: [Band width (ft) / row spacing (ft)] x broadcast rate (lb/A) = Amount needed lb/A.

## **Bacterial and Fungal Diseases**

Alternaria Leaf Blight

| Code      | Product Name  | Product Rate                 | Active Ingredient(s)              | PHI          | REI          | Bee |  |  |  |
|-----------|---|------------------------------|-----------------------------------|--------------|--------------|-----|--|--|--|
|           | (*=Restricted Use)  |                              | _                                 | ( <b>d</b> ) | ( <b>h</b> ) | TR  |  |  |  |
| Begin spi | Begin sprays when vines begin to run. ALTERNATE one of the following:                                   |                              |                                   |              |              |     |  |  |  |
| M03       | mancozeb 75DF   | 2.0 to 3.0 lb/A              | 2.0 to 3.0 lb/A mancozeb 5        |              | 24           | N   |  |  |  |
| M05       | chlorothalonil 6F   | 2.0 to 3.0 pt/A <sup>1</sup> | chlorothalonil                    | 0            | 12           | N   |  |  |  |
| WITH A    | WITH A TANK MIX of one of the following fungicides PLUS chlorothalonil 6F 2.0 to 3.0 pt/A every 14 days |                              |                                   |              |              |     |  |  |  |
| 3 + 9     | Inspire Super 2.82EW  | 16.0 to 20.0 fl oz/A         | difenoconazole + cyprodinil       | 7            | 12           |     |  |  |  |
| 3 + 11    | Topguard EQ 4.29SC <sup>2,3,4</sup>   | 5.0 to 8.0 fl oz/A           | flutriafol + azoxystrobin         | 1            | 12           |     |  |  |  |
| 3 + 11    | Quadris Top 1.67SC <sup>2,4</sup>   | 12.0 to 14.0 fl oz/A         | difenoconazole + azoxystrobin     | 1            | 12           |     |  |  |  |
| 3 + 7     | Aprovia Top 1.62EC  | 10.5 to 13.5 fl oz/A         | difenoconazole + benzovindiflupyr | 0            | 12           |     |  |  |  |
| 7 + 11    | Luna Sensation 4.25SC <sup>2,5</sup>  | 7.6 fl oz/A                  | fluopyram + trifloxystrobin       | 0            | 12           |     |  |  |  |
| 7 + 11    | Pristine 38WG <sup>6</sup>  | 12.5 to 18.5 oz/A            | boscalid + pyraclostrobin         | 0            | 12           |     |  |  |  |
| 7 + 11    | Merivon 2.09SC <sup>2,6</sup>   | 4 to 5.5 fl oz/A             | fluxapyroxad + pyraclostrobin     | 0            | 12           | N   |  |  |  |
| 11        | azoxystrobin 2.08F <sup>2,3,4</sup>   | 11.0 to 15.5 fl oz/ $A^3$    | azoxystrobin                      | 1            | 4            | N   |  |  |  |
| 11        | Cabrio 20EG <sup>2,6</sup>  | 12.0 to 16.0 oz/A            | pyraclostrobin                    | 0            | 12           | N   |  |  |  |
| 11        | Reason 500SC <sup>2</sup>   | 5.5 fl oz/A                  | fenamidone                        | 14           | 12           |     |  |  |  |

<sup>&</sup>lt;sup>1</sup>Low rate early in the season. <sup>2</sup>**Do not** use if resistance to FRAC code 11 fungicides exists in the area.

## **Angular Leaf Spot**

At first sign of disease, apply the labeled rates of fixed copper plus mancozeb. Repeat every 7 d. To minimize the spread of disease, avoid working in field while foliage is wet.

#### **Anthracnose**

Excellent resistance is available in some varieties and those should be used when possible. Begin fungicide applications when vines run or earlier if symptoms are detected. If resistance to FRAC code 11 (strobilurin) fungicides has been detected in the area, do not use azoxystrobin, Quadris Top, Merivon or Cabrio.

| Code   | Product Name                      | Product Rate                   | Active Ingredient(s)                  | PHI          | REI   | Bee |  |  |  |
|--|-----------------------------------|--------------------------------|---------------------------------------|--------------|-------|-----|--|--|--|
|  | (*=Restricted Use)                |                                |                                       | (d)          | (h)   | TR  |  |  |  |
| Under LIGHT or MODERATE disease pressure, ALTERNATE: |                                   |                                |                                       |              |       |     |  |  |  |
| M05  | chlorothalonil 6F                 | 1.5 to 2.0 pt/A                | chlorothalonil                        | 0            | 12    | N   |  |  |  |
|  |                                   | (low rate early in the season) |                                       |              |       |     |  |  |  |
| WITH a   | TANK MIX the following fu         | ngicide PLUS mancozeb 80 DI    | F 2.0 to 3.0 lb/A OR chlorothalonil 6 | F 2.0 to 3.0 | pt/A: |     |  |  |  |
| 1  | Topsin M WSB                      | 0.5 lb/A                       | 0.5 lb/A thiophanate-methyl           |              | 24    | N   |  |  |  |
| Under H  | IIGH disease pressure, TANI       | K-MIX one of the following fun | gicides WITH chlorothalonil 6F 2.0    | to 3.0 pt/A  | :     |     |  |  |  |
| 3 + 11   | Quadris Top 1.67SC <sup>1</sup>   | 12.0 to 14.0 fl oz/A           | difenoconazole + azoxystrobin         |              | 12    |     |  |  |  |
| 3 + 11   | Topguard EQ 4.29SC <sup>1,2</sup> | 5.0 to 8.0 fl oz/A             | flutriafol + azoxystrobin             | 1            | 12    |     |  |  |  |
| 7 + 11   | Merivon 2.09SC <sup>3</sup>       | 5.5 fl oz/A                    | fluxapyroxad + pyraclostrobin         | 0            | 12    | N   |  |  |  |
| 7 + 11   | Pristine 38WG <sup>3</sup>        | 18.5 oz/A                      | boscalid + pyraclostrobin             | 0            | 12    |     |  |  |  |
| 11   | azoxystrobin 2.08F <sup>1,2</sup> | 11.0 to 15.5 fl oz/A           | azoxystrobin                          | 1            | 4     | N   |  |  |  |
| 11   | Cabrio 20EG <sup>3</sup>          | 12.0 to 16.0 fl oz/A           | pyraclostrobin                        | 0            | 12    | N   |  |  |  |
| AND RO   | OTATE with a TANK MIX o           | f the following fungicide PLUS | mancozeb 75DF 2.0 to 3.0 lb/A OR      | •            |       | •   |  |  |  |
| chloroth   | alonil 6F 2.0 to 3.0 pt/A ever    | y 7 days:                      |                                       |              |       |     |  |  |  |
| 1  | Topsin M WSB                      | 0.5 lb/A                       | thiophanate-methyl 1                  |              | 24    | N   |  |  |  |

<sup>&</sup>lt;sup>1</sup>Do not apply near apples, see label.

#### **Bacterial Fruit Blotch (BFB)**

Obtain seed or seedlings that were tested and found to have "no evidence" of the pathogen, which will reduce the risk of BFB development. Practice good sanitation during transplant production. Segregate different seed lots in the transplant house to reduce the chance of cross contamination. Scout seedlings daily, have suspect plants tested and

<sup>&</sup>lt;sup>3</sup>Do not tank mix with crop oil concentrates, methylated spray oil, or silicon adjuvants. Do not tank mix with Malathion, Thiodan, Lannate, MPede, or Botran.

<sup>&</sup>lt;sup>4</sup>Do not apply near apples, see label.

<sup>&</sup>lt;sup>5</sup>A mild yellowing on leaf margins is sometimes seen following application of Luna Sensation in cucurbits.

<sup>&</sup>lt;sup>6</sup>Tank mixes of additives, adjuvants, and/or other products may result in crop injury.

<sup>&</sup>lt;sup>2</sup>Do not tank mix with crop oil concentrates, methylated spray oil, or silicon adjuvants. Do not tank mix with Malathion, Thiodan, Lannate, MPede, or Botran.

<sup>&</sup>lt;sup>3</sup>Tank mixes of additives, adjuvants, and/or other products may result in crop injury.

destroy all diseased plants. Use only transplants from houses in which there were no seedling symptoms of BFB. If BFB is detected after transplanting, always work infested fields at the end of the day. Rotate to allow 2 years between watermelon plantings and control volunteers during those years.

| Code      | Product Name  | Product Rate     | Active Ingredient(s) | PHI          | REI          | Bee |  |  |
|-----------|---|------------------|----------------------|--------------|--------------|-----|--|--|
|           | (*=Restricted Use)  |                  |                      | ( <b>d</b> ) | ( <b>h</b> ) | TR  |  |  |
| Apply or  | Apply one of the following fungicide schedules beginning before the first flower is open and continuing until 3 weeks after |                  |                      |              |              |     |  |  |
| flowering | flowering. Subsequent fruit sets must also be protected.  |                  |                      |              |              |     |  |  |
| M01       | copper (OMRI)   | at labeled rates | copper               | 0            | see label    | N   |  |  |
| P01       | Actigard 50WG (must apply 1 or 2 weeks  | 0.5 to 1.0 oz/A  | acibenzolar-S-methyl | 0            | 12           | N   |  |  |
|           | prior to flowering to be effective)   |                  | ·                    |              |              |     |  |  |

## **Downy Mildew**

Scout fields for disease incidence regularly. Begin targeted sprays when disease occurrence is predicted for the region (check the Cucurbit Downy Mildew Forecasting website at <a href="https://cdm.ipmpipe.org">https://cdm.ipmpipe.org</a>). Strains of Downy Mildew that infect one cucurbit crop may not affect watermelon. Unnecessary fungicide application can be avoided by not spraying until disease is predicted in the region on watermelon. Preventative applications are much more effective than applications made after detection. Materials with different Modes of Action (FRAC codes) should be alternated. The following are the most effective products.

| Code  | Product Name  | Product Rate                                     | Active Ingredient(s)               | PHI          | REI | Bee |  |  |  |  |
|---|---|--|------------------------------------|--------------|-----|-----|--|--|--|--|
|   | (*=Restricted Use)  |  |                                    | ( <b>d</b> ) | (h) | TR  |  |  |  |  |
| Sprays sh   | Sprays should be applied on a 7-day schedule when disease is forecast or present in the region. Under severe disease conditions |  |                                    |              |     |     |  |  |  |  |
| and cond  | ucive weather, spray inte   | rval may be reduced IF the label allov           | vs.                                |              |     |     |  |  |  |  |
| TANK-M  | IX one of these products  | WITH a protectant fungicide such as              | chlorothalonil 1.5 to 2.0 pt 6F/A: |              |     |     |  |  |  |  |
| 49 + 40   | Orondis Ultra 2.33SC  | 5.5 to 8.0 fl oz/A                               | oxathiapiprolin + mandipropamid    | 0            | 4   |     |  |  |  |  |
| 49+M05  | Orondis Opti <sup>1</sup>   | 1.75 to 2.5 pt/A                                 | oxathiapiprolin + chlorothalonil   | 0            | 12  |     |  |  |  |  |
| 21  | Ranman 400SC  | 2.10 to 2.75 fl oz/A ( <b>Do not apply</b>       | cyazofamid                         | 0            | 12  | L   |  |  |  |  |
|   |   | with copper; see label for details) <sup>2</sup> |                                    |              |     |     |  |  |  |  |
| Other materials for use in rotation as tank mix partners with a protectant: |   |  |                                    |              |     |     |  |  |  |  |
| 43  | Presidio 4SC  | 4.0 fl oz/A                                      | fluopicolide                       | 2            | 12  | L   |  |  |  |  |
| 28  | Previcur Flex 6F  | 1.2 pt/A   | propamocarb hydrochloride          | 2            | 12  | N   |  |  |  |  |
| 40 + 45   | Zampro 525SC  | 14.0 fl oz/A                                     | dimethomorph + ametoctradin        | 0            | 12  |     |  |  |  |  |
| 22  | Elumin 4SC  | 8.0 fl oz/A                                      | ethaboxam                          | 2            | 12  |     |  |  |  |  |
| M03+22  | Gavel 75DF  | 1.5 to 2.0 lb/A contains protectant              | mancozeb + zoxamide                | 5            | 48  |     |  |  |  |  |
| M05+22  | Zing! 4.9SC <sup>1</sup>  | 36.0 fl oz/A contains protectant                 | chlorothalonil + zoxamide          | 0            | 12  | N   |  |  |  |  |
| M05+27  | Ariston 42SC <sup>1</sup>   | 1.9 to 3.0 pt/A contains protectant              | chlorothalonil + cymoxanil         | 3            | 12  |     |  |  |  |  |
| 11 + 27   | Tanos 50DF  | 8.0 oz/A   | famoxadone + cymoxanil             | 3            | 12  |     |  |  |  |  |
| 27  | Curzate 60DF  | 3.2 to 5.0 oz/A                                  | cymoxanil                          | 3            | 12  | N   |  |  |  |  |
| 29  | Omega 500F  | 12.0 to 24.0 fl oz/A                             | fluazinam                          | 30           | 12  | N   |  |  |  |  |
| 40  | Forum 4.17SC  | 6.0 fl oz/A                                      | dimethomorph                       | 0            | 12  | N   |  |  |  |  |

<sup>&</sup>lt;sup>1</sup>Tank mixes of additives, adjuvants, and/or other products may result in crop injury.

#### **Fusarium Wilt**

Use a rotation of at least 5 years and resistant varieties when possible. Several newly released *seedless* varieties have resistance to Fusarium Wilt caused by race 1. However, their level of resistance is lower than that of resistant *seeded* varieties and race 2 also occurs in our region. Some *pollinizers* have good resistance to Fusarium Wilt caused by race 1.

| Code        | Product Name   | Product Rate                             | Active Ingredient(s) | PHI | REI | Bee |  |  |  |
|-------------|--|--|----------------------|-----|-----|-----|--|--|--|
|             | (*=Restricted Use)   |  |                      | (d) | (h) | TR  |  |  |  |
| Application | Application of Proline through drip irrigation or as a post-plant drench followed by two foliar applications may reduce Fusarium |  |                      |     |     |     |  |  |  |
| Wilt early  | season. NOTE: only one   | e soil application of Proline is allowed | l per season.        |     |     |     |  |  |  |
| 3           | Proline 480SC <sup>1</sup>   | 5.7 fl oz /A                             | prothioconazole      | 7   | 12  |     |  |  |  |
| 3           | Rhyme 2.08SC <sup>2,3</sup>  | 7.0 fl oz/A                              | flutriafol           | 0   | 12  |     |  |  |  |

<sup>&</sup>lt;sup>1</sup>Only one soil application of Proline is allowed per season.

<sup>&</sup>lt;sup>2</sup>Ranman should be tank mixed with an organosilicone surfactant when disease is severe, or a non-ionic surfactant or blend of organosilicone and non-ionic surfactant disease is moderate or light.

<sup>&</sup>lt;sup>2</sup>FIFRA 2(ee) label for chemigation of Rhyme to suppress Fusarium Wilt has been approved in DE, MD, PA, NJ. VA, and WV. See label for details.

<sup>&</sup>lt;sup>3</sup>Do not use organosilicone adjuvants, or crop oil concentrate surfactants. Under certain environmental conditions, may result in phytotoxicity symptoms. FMC recommends the grower and/or user test this product to determine its suitability for use in watermelon.

#### F. Watermelons

## **Gummy Stem Blight**

Fungicide solo products within the FRAC code 11 (Cabrio, azoxystrobin and Flint Extra 500SC) are not recommended in the mid-Atlantic region. Pristine or Luna Sensation, which contain both FRAC code 11 and 7 components should always be tank-mixed with a protectant fungicide to reduce the chances for resistance development (see Table E-8). When tank-mixing use at least the minimum labeled rate of each fungicide. Do not apply FRAC code 11 fungicides more than 4 times total per season.

| Code     | Product Name (*=Restricted Use)         | Product Rate                  | Active Ingredient(s)              | PHI<br>(d) | REI<br>(h) | Bee<br>TR |  |  |
|----------|---|-------------------------------|-----------------------------------|------------|------------|-----------|--|--|
| Begin sp | ,                                       | . Apply the following under L | OW disease pressure every 7 days: | (u)        | (11)       | II        |  |  |
| M05      | chlorothalonil 6F                       | 2.0 to 3.0 pt/A               | chlorothalonil                    | 0          | 12         | N         |  |  |
| Under H  | Under HIGH disease pressure, ALTERNATE: |                               |                                   |            |            |           |  |  |
| M05      | chlorothalonil 6F                       | 2.0 to 3.0 pt/A               | chlorothalonil                    | 0          | 12         | N         |  |  |
| WITH a   | TANK-MIX containing chlo                | rothalonil or mancozeb PLUS   | one of the following fungicides:  | •          |            | •         |  |  |
| 3        | Proline 480SC                           | 5.7 fl oz/A                   | prothioconazole                   | 7          | 12         |           |  |  |
| 3        | tebuconazole 3.6F <sup>1</sup>          | 8.0 fl oz/A <sup>1</sup>      | tebuconazole                      | 7          | 12         | N         |  |  |
| 3        | Rhyme 2.08SC <sup>2</sup>               | 5.0 to 7.0 fl oz/A            | flutriafol                        | 0          | 12         |           |  |  |
| 3 + 7    | Luna Experience 3.34SC <sup>3</sup>     | 10.0 to 17.0 fl oz/A          | tebuconazole + fluopyram          | 7          | 12         |           |  |  |
| 3 + 9    | Inspire Super 2.82EW                    | 16.0 to 20.0 fl oz/A          | difenoconazole + cyprodinil       | 7          | 12         |           |  |  |
| 3 + 7    | Aprovia Top 1.62EC                      | 10.5 to 13.5 fl oz/A          | difenoconazole + benzovindiflupyr | 0          | 12         |           |  |  |
| 7 + 11   | Merivon 2.09SC <sup>4</sup>             | 5.5 fl oz/A                   | fluxapyroxad + pyraclostrobin     | 0          | 12         | N         |  |  |
| 7 + 11   | Pristine 38WG <sup>4</sup>              | 12.5 to 18.5 oz/A             | boscalid + pyraclostrobin         | 0          | 12         |           |  |  |
| 9 + 12   | Switch 62.5WG                           | 11.0 to 14.0 oz/A             | cyprodinil + fludioxonil          | 1          | 12         | L         |  |  |
| 7 + 12   | Miravis Prime                           | 9.2 to 11.4 fl oz/A           | pydiflumetofen + fludioxonil      | 1          | 12         |           |  |  |

<sup>&</sup>lt;sup>1</sup>Note: reduced sensitivity of the pathogen to tebuconazole 3.6F has occurred in the Southern U.S.

## Phytophthora Crown and Fruit Rot

Multiple practices should be used to minimize the occurrence of this disease. Grow watermelons on raised beds and drain fields adequately so that water will not accumulate around the base of the plants. Rotate away from susceptible crops (cucurbits, peppers, lima beans and beans, eggplants, and tomatoes) for as long as possible. Apply pre-plant fumigants to suppress disease. When the vines begin to run, subsoil between rows to allow for faster drainage following rainfall. Fruit are susceptible at all growth stages and must be protected season-long.

| Code   | Product Name (*=Restricted Use)   | Product Rate  | Active Ingredient(s)  | PHI<br>(d) | REI<br>(h) | Bee<br>TR |  |  |  |
|--|---|---|---|------------|------------|-----------|--|--|--|
| Apply on   | Apply one of the following fungicides and tank mix with fixed copper at labeled rates when conditions favor disease |   |   |            |            |           |  |  |  |
| development (for suppression only). Materials with different modes of action (FRAC codes) should always be alternated to |   |   |   |            |            |           |  |  |  |
| reduce th  | e chances for fungicide r   | esistance development:  | -   |            |            |           |  |  |  |
| 49 + 40  | Orondis Ultra 2.33SC  | 5.5 to 8.0 fl oz/A  | oxathiapiprolin + mandipropamid   | 0          | 4          |           |  |  |  |
| 49+M05   | Orondis Opti <sup>1</sup>   | 1.75 to 2.5 pt/A  | oxathiapiprolin + chlorothalonil  | 0          | 12         |           |  |  |  |
| 40   | Revus 2.08F   | 8.0 fl oz/A   | mandipropamid   | 0          | 4          |           |  |  |  |
| 40 + 45  | Zampro 525SC  | 14.0 fl oz/A  | dimethomorph + ametoctradin   | 0          | 12         |           |  |  |  |
| 43   | Presidio 4SC <sup>2</sup>   | 4.0 fl oz/A   | fluopicolide  | 2          | 12         | L         |  |  |  |
| M03+22   | Gavel 75DF  | 1.5 to 2.0 lb/A   | mancozeb + zoxamide ( <b>note</b> : some cultivars are sensitive to mancozeb) | 5          | 48         |           |  |  |  |
| 21   | Ranman 400SC  | 2.75 fl oz/A ( <b>Do not apply</b> with copper, see label for details) <sup>2</sup> | cyazofamid  | 0          | 12         | L         |  |  |  |
| 40   | Forum 4.17SC  | 6.0 fl oz/A   | dimethomorph  | 0          | 12         | N         |  |  |  |
| 22   | Elumin 4SC  | 8 fl oz/A   | ethaboxam   | 2          | 12         |           |  |  |  |
| M05+22   | Zing! 4.9SC <sup>1</sup>  | 36.0 fl oz/A  | chlorothalonil + zoxamide   | 0          | 12         | N         |  |  |  |

<sup>&</sup>lt;sup>1</sup>Tank mixes of additives, adjuvants, and/or other products may result in crop injury.

<sup>&</sup>lt;sup>2</sup>Do not use organosilicone adjuvants, or crop oil concentrate surfactants. Under certain environmental conditions, may result in phytotoxicity symptoms. FMC recommends the grower and/or user test this product to determine its suitability for use in watermelon.

<sup>&</sup>lt;sup>3</sup>A mild yellowing on leaf margins is sometimes seen following application of Luna Experience in cucurbits.

<sup>&</sup>lt;sup>4</sup>Tank mixes of additives, adjuvants, and/or other products may result in crop injury.

<sup>&</sup>lt;sup>2</sup>Presidio may also be applied through the drip irrigation (see supplemental label).

<sup>&</sup>lt;sup>3</sup>Ranman should be tank mixed with an organosilicone surfactant when disease is severe, or a non-ionic surfactant or blend of organosilicone and non-ionic surfactant disease is moderate or light.

## Powdery mildew

Detection of Powdery mildew is more difficult in watermelons than in other cucurbits because sporulation is sparse and masked by leaf color. Look for chlorotic spots on the upper surface of young, fully expanded leaves, and then inspect the corresponding lower surface with a hand lens to confirm presence of the fungus.

The fungus that causes cucurbit Powdery Mildew can develop resistance to high risk fungicides. Resistance to strobilurin (FRAC code 11) and DMI (FRAC code 3) fungicides have been reported in the Eastern U.S. Proper fungicide resistance management should be followed. **Materials with different modes of action (FRAC codes) should always be alternated.** 

Powdery Mildew generally occurs from mid-July until the end of the season. Observe fields for its presence. mildew. If 1 lesion is found on the underside of 45 old leaves per acre, begin the following fungicide program:

| Code  | Product Name                        | Product Rate              | Active Ingredient(s)                | PHI          | REI | Bee |  |
|---|-------------------------------------|---------------------------|-------------------------------------|--------------|-----|-----|--|
|   | (*=Restricted Use)                  |                           |                                     | ( <b>d</b> ) | (h) | TR  |  |
| TANK N  | IIX one of these products wit       | h a protectant such as ch | nlorothalonil 6F 2.0 to 3.0 pt/A:   |              |     |     |  |
| 50  | Vivando 2.5SC <sup>1</sup>          | 15.4 fl oz/A              | metrafenone                         | 0            | 12  |     |  |
| 13  | Quintec 2.08SC                      | 4.0 to 6.0 fl oz/A        | quinoxyfen                          | 3            | 12  |     |  |
| 3 + 7   | Luna Experience 3.34SC <sup>2</sup> | 6.0 to 17.0 fl oz/A       | tebuconazole + fluopyram            | 7            | 12  |     |  |
| 7 + 11  | Luna Sensation 4.25SC <sup>2</sup>  | 4.0 to 7.6 fl oz/A        | fluopyram + trifloxystrobin         | 0            | 12  |     |  |
| AND ALTERNATE with a TANK MIX of one of the following and a protectant such as chlorothalonil 6F 2.0 to 3.0 pt/A: |                                     |                           |                                     |              |     |     |  |
| 3   | Proline 480SC                       | 5.7 fl oz/A               | prothioconazole                     | 7            | 12  |     |  |
| 3   | Procure 480SC                       | 4.0 to 8.0 fl oz/A        | triflumizole                        | 0            | 12  | N   |  |
| 3   | Rally 40WSP                         | 2.5 to 5.0 oz/A           | myclobutanil                        | 0            | 24  | N   |  |
| 3   | tebuconazole 3.6F                   | 4.0 to 6.0 fl oz/A        | tebuconazole                        | 7            | 12  | N   |  |
| 7   | Fontelis 1.67 SC                    | 12.0 to 16.0 fl oz/A      | penthiopyrad                        | 1            | 12  | L   |  |
| 3   | Rhyme 2.08SC <sup>3</sup>           | 5.0 to 7.0 fl oz/A        | flutriafol                          | 0            | 12  |     |  |
| 3 + 7   | Aprovia Top 1.62EC                  | 10.5 to 13.5 fl oz/A      | difenoconazole + benzovindiflupyr   | 0            | 12  |     |  |
| P05   | Regalia (OMRI)                      | 4.0 qt/A                  | Extract of Reynoutria sachalinensis | 0            | 4   |     |  |
| 39  | Magister 1.6SC <sup>4</sup>         | 24.0 to 36.0 fl oz/A      | fenazaquin                          | 3            | 12  | Н   |  |
| 7 + 12  | Miravis Prime                       | 9.2 to 11.4 fl oz/A       | pydiflumetofen + fludioxonil        | 1            | 12  |     |  |
| U06   | Torino 0.85SC                       | 3.4 fl oz/A               | cyflufenamid                        | 0            | 4   |     |  |

<sup>&</sup>lt;sup>1</sup>Do not mix Vivando with horticultural oils.

## Viruses (WMV, PRSV, ZYMV, and CMV)

The most prevalent virus in the mid-Atlantic region is WMV followed by PRSV, ZYMV, and CMV. Plant fields as far away from existing cucurbit plantings as possible to help reduce the chances of aphid transmission of viruses from existing fields to new fields.

<sup>&</sup>lt;sup>2</sup>A mild yellowing on leaf margins is sometimes seen following application of Luna Experience and Luna Sensation in cucurbits.

<sup>&</sup>lt;sup>3</sup>Do not use organosilicone adjuvants, or crop oil concentrate surfactants. Under certain environmental conditions, may result in phytotoxicity symptoms. FMC recommends the grower and/or user test this product to determine its suitability for use in watermelon.

<sup>&</sup>lt;sup>4</sup>Do not make more than one application per year of Magister.

## **G.** Resources

## 1. Vegetable Seed Sizes

## **Table G-1. Vegetable Seed Sizes**

Use this table to estimate your seed requirements. Varieties and seed lots can differ in seed size.

Check with your seed supplier and the label on the container for more precise information.

| Crop             | Seeds/Unit Weight  | Crop                                | Seeds/Unit Weight  |
|------------------|--------------------|-------------------------------------|--------------------|
| Asparagus        | 13,000-20,000/lb   | Mustard                             | 15,000-17,000/oz   |
| Beans: baby lima | 1,150-1,450/lb     | Okra                                | 450-550/oz         |
| Beans: Fordhook  | 440-550/lb         | Onions: bulb                        | 105,000-144,000/lb |
| Beans: snap      | 1,600-2,200/lb     | Onions: bunching                    | 180,000-200,000/lb |
| Beets            | 24,000-26,000/lb   | Parsnips                            | 7,500-12,000/oz    |
| Broccoli         | 8,500-9,000/oz     | Parsley                             | 240,000-288,000/lb |
| Brussels sprouts | 8,500-9,000/oz     | Peas                                | 1,440-2,580/lb     |
| Cabbage          | 8,500-9,000/oz     | Peppers                             | 4,000-4,700/oz     |
| Carrots          | 300,000-400,000/lb | Pumpkins                            | 1,900-3,200/lb     |
| Cauliflower      | 8,900-10,000/oz    | Radishes                            | 40,000-50,000/lb   |
| Celery           | 60,000-72,000/oz   | Rutabaga                            | 150,000-192,000/lb |
| Collards         | 7,500-8,500/oz     | Spinach                             | 25,000-50,000/lb   |
| Cucumbers        | 15,000-16,000/lb   | Squash: summer                      | 3,500-4,800/lb     |
| Eggplants        | 6,000-6,500/oz     | Squash: winter                      | 1,600-4,000/lb     |
| Endive, Escarole | 22,000-26,000/oz   | Sweet corn: normal, sugary enhanced | 1,800-2,500/lb     |
| Kale             | 7,500-8,900/oz     | Sweet corn: Super sweet (Sh)        | 3,000-5,000/lb     |
| Leeks            | 170,000-180,000/lb | Tomatoes: fresh                     | 10,000-11,400/oz   |
| Lettuce: head    | 20,000-25,000/oz   | Tomatoes: processing                | 160,000-190,000/lb |
| Lettuce: leaf    | 25,000-31,000/oz   | Watermelons: small seed             | 8,000-10,400/lb    |
| Muskmelons       | 16,000-19,000/lb   | Watermelons: large seed             | 3,200-4,800/lb     |

## 2. Plant Spacing and Populations

**Table G-2. Plant Spacing and Populations** 

This table lists plant population size (plants per acre) at different combinations of between- and in-row spacing.

| Between-<br>Row | •       | Spacing (in |         | (prants p | ,      |        |        | 101114110 |        |        |        | •      |        |
|-----------------|---------|-------------|---------|-----------|--------|--------|--------|-----------|--------|--------|--------|--------|--------|
| Spacing (inch)  | 2       | 4           | 6       | 8         | 10     | 12     | 14     | 16        | 18     | 24     | 30     | 36     | 48     |
| 7               | 448,046 | 224,023     | 149,349 | 112,011   | 89,609 | 74,674 | 64,006 |           |        |        |        |        |        |
| 12              | 261,360 | 130,680     | 87,120  | 65,340    | 52,272 | 43,560 | 37,337 | 32,670    | 29,040 | 21,780 | 17,424 | 14,520 | 10,890 |
| 18              | 174,240 | 87,120      | 58,080  | 43,560    | 34,848 | 29,040 | 24,891 | 21,780    | 19,360 | 14,520 | 11,616 | 9,680  | 7,260  |
| 21              | 149,349 | 74,674      | 49,783  | 37,337    | 29,870 | 24,891 | 21,336 | 18,669    | 16,594 | 12,446 | 9,957  | 8,297  | 6,223  |
| 24              | 130,680 | 65,340      | 43,560  | 32,670    | 26,136 | 21,780 | 18,669 | 16,335    | 14,520 | 10,890 | 8,712  | 7,260  | 5,445  |
| 30              | 104,544 | 52,272      | 34,848  | 26,136    | 20,909 | 17,424 | 14,935 | 13,068    | 11,616 | 8,712  | 6,970  | 5,808  | 4,356  |
| 36 (3 ft)       | 87,120  | 43,560      | 29,040  | 21,780    | 17,424 | 14,520 | 12,446 | 10,890    | 9,680  | 7,260  | 5,808  | 4,840  | 3,630  |
| 42 (3½ ft)      | 74,674  | 37,337      | 24,891  | 18,669    | 14,934 | 12,446 | 10,668 | 9,334     | 8,297  | 6,223  | 4,978  | 4,149  | 3,111  |
| 48 (4 ft)       | 65,340  | 32,670      | 21,780  | 16,335    | 13,068 | 10,890 | 9,334  | 8,167     | 7,260  | 5,445  | 4,356  | 3,630  | 2,722  |
| 60 (5 ft)       |         |             | 17,424  | 13,068    | 10,454 | 8,712  | 7,467  | 6,534     | 5,808  | 4,356  | 3,485  | 2,904  | 2,178  |
| 72 (6 ft)       |         |             | 14,520  | 10,890    | 8,712  | 7,260  | 6,223  | 5,445     | 4,840  | 3,630  | 2,904  | 2,420  | 1,815  |
| 84 (7 ft)       |         |             | 12,446  | 9,334     | 7,467  | 6,223  | 5,334  | 4,667     | 4,149  | 3,111  | 2,489  | 2,074  | 1,556  |
| 96 (8 ft)       |         |             | 10,890  | 8,167     | 6,534  | 5,445  | 4,667  | 4,084     | 3,630  | 2,722  | 2,178  | 1,815  | 1,361  |

## 3. Frequently Used Weights and Measures

Table G-3. Frequently Used Weights and Measures

Frequently Used Weights and Measures and Approximate Metric Equivalents

|      | Liq    | <sub>(</sub> uid | **     | Dry    |       |        |           |  |
|------|--------|------------------|--------|--------|-------|--------|-----------|--|
| Pint | Liters | Gallons          | Liters | Ounces | Grams | Pounds | Kilograms |  |
| 0.5  | 0.24   | 1                | 3.8    | 0.25   | 7.1   | 1      | 0.45      |  |
| 1.0  | 0.47   | 2                | 7.6    | 0.50   | 14.2  | 2      | 0.91      |  |
| 1.5  | 0.71   | 3                | 11.4   | 0.75   | 21.3  | 3      | 1.36      |  |
| 2.0  | 0.95   | 4                | 15.1   | 1.0    | 28.4  | 4      | 1.81      |  |
| 2.5  | 1.18   | 5                | 18.9   | 2.0    | 56.7  | 5      | 2.27      |  |
| 3.0  | 1.42   | 6                | 22.7   | 3.0    | 85.0  | 6      | 2.72      |  |
| 3.5  | 1.65   | 7                | 26.5   | 4.0    | 113.4 | 7      | 3.18      |  |
| 4.0  | 1.90   | 8                | 30.3   | 5.0    | 141.7 | 8      | 3.63      |  |
| 4.5  | 2.13   | 9                | 34.1   | 10.0   | 283.5 | 9      | 4.08      |  |
| 5.0  | 2.37   | 10               | 37.9   | 16.0   | 453.6 | 10     | 4.54      |  |

| Length                     | Area                                    |
|----------------------------|---|
| 1 inch = 2.54 centimeters  | 1 acre = $0.405$ hectares               |
| 1 foot = 30.48 centimeters | 1 square mile = 2.59 square kilometers  |
| 1  yard = 0.914  meters    | 1 square yard = 0.836 square meters     |
| 1 mile = 1.61 kilometers   | 1 square foot = 0.0929 square meters    |
|                            | 1 square inch = 6.45 square centimeters |

## 4. Making a Plant-Growing Mix

Many pre-mixed growing media products suitable for conventional and organic production are available commercially. A good, lightweight, disease-free, plant-growing material can also be made from a mixture of peat and vermiculite. A formula for a very simple mix for conventional production is given in Table R-4, but a preferred formulation is shown in Table R-5. If plants are to be grown in a mix longer than 8 weeks, use the formula in Table R-5. Organic growing media differ from conventional media because all components used must be allowable under organic production standards. When mixing your own formulation, it is important to verify with your certifier that the materials you are using will not compromise your certification. For more information on organic growing media including several formulations can be found in:

- Potting Media and Plant Propagation: https://extension.psu.edu/potting-media-and-plant-propagation
- Potting Mixes for Certified Organic Production: https://attra.ncat.org/attra-pub/viewhtml.php?id=47
- Organic Potting Mix Basics: http://www.extension.org/pages/20982/organic-potting-mix-basics

**Regardless of which formula is chosen, unless good mixing procedures are used, the results will be less than optimal**. For best mixing, use a horizontal-type paddle mixer that folds or blends the components, such as lime and fertilizer, evenly throughout the mix. With tilted or other types of mixers, the components tend to segregate or separate out, resulting in erratic performance of the mix.

## Good procedures to follow when preparing a mix are:

- 1. Use a respirator to prevent inhalation of dust when mixing peat, vermiculite and additives.
- **2.** For small quantities of mix preparation (1 cubic yard or less) place 4 to 5 inches of vermiculite in the bottom of a 5-gallon pail. Add all the additives (lime, fertilizer, etc.) to the vermiculite in the pail and mix thoroughly.
- 3. Fluff the recommended amount of peat. Start mixer and begin blending the peat.
- **4.** While blending, add water according to the dampness of the peat. You will need approximately 1 gallon of water per bushel of peat in the mix.
- **5.** While blending, slowly pour the additives, which you have already mixed thoroughly with a small amount of vermiculite, into the mixer and blend for 3 to 5 minutes.
- **6.** Add the recommended amount of vermiculite after the other ingredients and blend for 1 minute or less, depending on the consistency of the vermiculite. It should be mixed thoroughly without breaking down.
- 7. Use the mix for growing your plants soon after mixing. It is not a good practice to stockpile the mix in large piles for long periods of time.
- 8. Read all labels of the ingredients used and heed all warnings that may be marked on the labels or bags.

#### G. Resources

## Table G-4. Simple Plant-Growing Mix

This mix will only get the seedlings up. Supplemental fertilizing will be needed to grow plants to transplant size. About 3 weeks after seeding, begin liquid fertilizing the plants with a soluble fertilizer, such as a 20-20-20, at the rate of 2-3 tsp/gal water. This rate should be applied at least weekly. More frequent applications may be desirable. **Note:** Lettuce and cabbage transplants have been grown successfully on this mix diluted with an equal part of sand.

| Materials  | One Cubic Yard |   |
|--|----------------|---|
|  | (=22 Bushels)  | (2 Bushels)                               |
| Shredded sphagnum peat moss                                    | 11 bu          | 1 bu (10 gal)                             |
| No. 2, 3, or 4 domestic or African vermiculite <sup>1</sup> or | 11 bu          | 1 bu (10 gal)                             |
| horticultural grade (dust-screened)                            |                |   |
| Pulverized limestone   |                |   |
| - use <i>dolomitic</i> lime for mixes made                     | 10 lb          | 1 lb (1 <sup>1</sup> / <sub>4</sub> cups) |
| with <i>domestic</i> vermiculite                               |                |   |
| or   | or             | or  |
| - use <i>calcitic</i> lime mixes made with                     | 6 lb           | 9 oz (3/4 cup)                            |
| African vermiculite  |                |   |
| - Superphosphate (20% P <sub>2</sub> O <sub>5</sub> )          | 2½ lb          | 4 oz (½ cup)                              |
| or   | or             | or  |
| - Triple superphosphate (46% P <sub>2</sub> O <sub>5</sub> )   | 1¼ lb          | 2 oz (¼ cup)                              |
| Fertilizer (5-10-10)   | 5 lb           | 8 oz (1 cup)                              |

Vermiculite should be approximately pea sized and relatively free of fines and dust. Final mix should have a pH of 6.0-6.5.

#### Table G-5. Preferred Plant-Growing Mix

**Note**: Osmocote is a slow-release fertilizer. Use a formula that will release nutrients over a period of 8-9 months. **Mixes should be made just prior to seeding.** Plants grown in mixes containing Osmocote must be carefully watered, and the temperature must be carefully controlled prior to field planting. When using small cells, reduced Osmocote rates are suggested to control plant height.

| Materials  | One Cubic Yard                                |                             |  |
|--|---|-----------------------------|--|
|  | (=22 Bushels)                                 | (2 Bushels)                 |  |
| Shredded sphagnum peat moss                                    | 11 bu   | 1 bu (10 gal)               |  |
| No. 2, 3, or 4 domestic or African vermiculite <sup>1</sup> or | 11 bu   | 1 bu (10 gal)               |  |
| horticultural grade (dust-screened)                            |   |                             |  |
| Pulverized limestone   |   |                             |  |
| - use <i>dolomitic</i> lime for mixes made                     | 10 lb   | 1 lb (1¼ cups)              |  |
| with domestic vermiculite                                      |   |                             |  |
| or   | or  | or                          |  |
| - use <i>calcitic</i> lime mixes made with                     | 6 lb  | 9 oz (3/4 cup)              |  |
| African vermiculite  |   |                             |  |
| - Superphosphate (20% P <sub>2</sub> O <sub>5</sub> )          | 2½ lb   | 4 oz (½ cup)                |  |
| or   | or  | or                          |  |
| - Triple superphosphate (46% P <sub>2</sub> O <sub>5</sub> )   | 11/4 lb                                       | 2 oz (¼ cup)                |  |
| Sulfate or muriate of potash (50%-60% K <sub>2</sub> O)        | ½ lb  | 1 oz (2 tbs)                |  |
| Osmocote (18-6-12)   | 4 lb (tomatoes)                               | 6 oz (3/4 cup) (tomatoes)   |  |
|  | 8 lb (eggplants)                              | 12 oz (1½ cups) (eggplants) |  |
|  | 8 lb (peppers)                                | 12 oz (1½ cups) (peppers)   |  |
| Micronutrient mix  | Use according to manufacturer recommendations |                             |  |
| Wetting agent (such as Aqua-Gro granular)                      | 1½ pt   | 1 oz (4 tbs)                |  |

<sup>&</sup>lt;sup>1</sup>Vermiculite should be approximately pea-sized and relatively free of fines and dust. Final mix should have a pH of 6.0-6.5.